
LOGO GUIDELINES

INTERNAL USE ONLY



INTRODUCTION

The Industrial Scientific brand reflects a clean, modern, yet industrial look and feel. With simple text and a lot of white space, it creates breathing room which is pleasing to the eye. Large images are eye catching to draw you in and the minimal text provides a straightforward overview of our products. We make sure all pieces whether sales tools or technical documents, have a consistent look sticking to these brand standard guidelines. Using the Industrial Scientific blue as the dominant color, orange and gray are used as accent colors along with the secondary pallet for support.



INTRODUCTION

About Industrial Scientific Corporation

As a global leader in connected sensing technology, Industrial Scientific provides gas detection products, services, and software to keep workers safe in hazardous environments. To date, the company supports 3,000 iNet® customers and monitors more than 375,000 devices across 13,500 sites. Established in 1985 and headquartered in Pittsburgh, Pennsylvania, Industrial Scientific has more than 1,200 global employees across 21 countries committed to preserving human life and eliminating death on the job by the year 2050. Industrial Scientific is also the parent company to Intelex Technologies (www.intelex.com). For more information, visit www.indsci.com.

OUR VISION

Industrial Scientific people are dedicating their careers to eliminating death on the job, by the year 2050.

OUR MISSION

Preserving human life on, above, and below the earth. Delivering highest quality, best customer service— every transaction, every time.

OUR WAY

Humble, hungry and smart. Seek truth; speak truth. Serving others is our greatest joy.









SECTION 1.0

LOGO

Clear Space


The Industrial Scientific logo is best displayed when surrounded by a sufficiently large, clear space. This drawing defines the minimum area which must always be kept free from other graphic elements or text.

The height of the logo should be used as the distance from all other type and graphics on the page. The blue line indicates the proper distance for this size logo.

Preference for placement on any size page is the upper left corner or in the lower left or right corner.

NOTE: The logo should not be typed, recreated, or redrawn for any reason. You must use the original logo file.





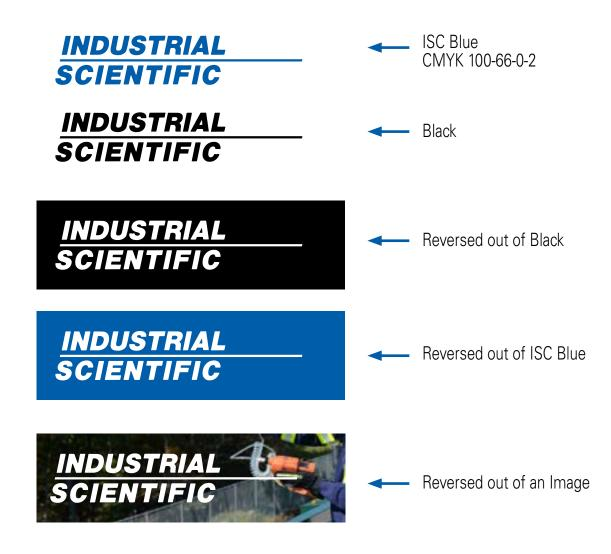
LOGO COLORS 1.2

Logos Colors

All possible color print reproduction versions of the Industrial Scientific logo are presented on this page.

The reproduction of the Industrial Scientific logo in color is the preferred option. Use the color versions of the logo wherever possible. However, in some cases, the logo may also be reproduced in black or white. If the Industrial Scientific logo is reversed out (negative), both elements of the logo—the name and the rule—are white. The logo can also be reversed out of an image or printed black on an image depending on the tonality of the background image. For product face plates and keypads a PMS 877 silver metalic can be used.

NOTE: It is not permitted to print or reproduce the Industrial Scientific logo in any other format than the originals provided.



PRODUCT LOGOS 1.3

Product Logos

Product logos are available in full color or white when needed. Use of the two color Ventis and Tango logos are instrument plates. White logos are for use of reversing the logo out of a solid color or image.

FILE LOCATION: PhotoLibrary - Logos - Product_Logos

Product Logo Only











Product Logo Only

























ACCESSORY LOGOS

Accessory Logos

Accessory logos are available in full color or white when needed. White logos are for use of reversing the logo out of a solid color or image.

FILE LOCATION: PhotoLibrary - Logos - Product_Logos



























TRADEMARKS 1.5

Product Trademarks

REGISTERED

iNet®

iNet® Exchange

iNet® Control

iNet® Now

Ventis® MX4

Ventis® Pro5

Ventis® Slide-on Pump

MX6 iBrid®

Radius® BZ1

SafeCore® Module

Tango® TX1

GasBadge® Pro

DualSense® Technology

iAssign® Technology

LENS® Wireless

RGX® Gateway

SmartWork®

TRADEMARK

DSX[™] Docking Station

V∙Cal™

T40 Rattler™

 $AlarmAmp^{\mathsf{TM}}$

Guaranteed for Life[™] Warranty

ActiveBlu[™] (pending)

Bump-N-Go™

TGX™ Gateway

SECTION 2.0

COLORS

ALL COLORS 2.1

lor Specifications									
lor Name	Pantone	CMYK Equivalent				RGB E	Equivale	nt	
ISC Blue	_	100c	66m	0y	2k	Or	93g	170b	_
ISC Orange	PMS 158C	2c	66m	100y	0k	239r	118g	34b	
ISC Grey	PMS 877C	48c	39m	39y	3k	139r	141g	141b	
Black	_	0c	0m	0y	100k	Or	0g	0b	
ISC Red	PMS 485C	5c	98m	100y	0k	226r	35g	26b	Secondary Colors
ISC Green	PMS 7482C	95c	8m	100y	1k	Or	157g	78b	_
ISC Neon Green	_	26c	0m	93y	0k	200r	230g	50b	_
ISC Light Blue	PMS 311C	69c	0m	12y	0k	Or	193g	222b	_
ISC Yellow	PMS 124C	7c	35m	100y	0k	237r	170g	0b	
ISC Dark Green	PMS 3435C	87c	45m	78y	49k	18r	71g	52b	Tertiarty Colors (Use only when extra colors are needed)
ISC Purple	PMS 267C	76c	97m	0y	0k	98r	38g	158b	colors are riceded)
ISC Brown	PMS 7519C	57c	60m	70y	40k	95r	75g	60b	

SECTION 3.0

TYPOGRAPHY

Typography - Printed

Use Univers if available for all printed materials.

Univers 45 Light

abcdefghijklmnopqrstuvwyxz

Use Univers 45 Light for body copy and headlines

Univers 47 Light Condensed

abcdefghijklmnopqrstuvwyxz

Use Univers 47 Light Condensed for body copy inside of charts

Univers 65 Bold

abcdefghijklmnopqrstuvwyxz

Use Univers 65 Bold for headlines

Univers 67 Bold Condensed

abcdefghijklmnopqrstuvwyxz

Use Univers 67 Bold Condensed for Headlines in charts

Univers 55 Roman

abcdefghijklmnopqrstuvwyxz

Use Univers 55 Roman for the ISC web address

Univers 75 Rlad

abcdefghijklmnopqrstuvwyxz

Use Univers 75 Black for headlines

Typography – Web

Use Roboto for the web approved font.

Roboto Light

abcdefghijklmnopqrstuvwyxz

Roboto Condensed Light

abcdefghijklmnopqrstuvwyxz

Roboto Bold

abcdefghijklmnopqrstuvwyxz

Roboto Condensed Bold

abcdefghijklmnopqrstuvwyxz

Roboto Regular

abcdefghijklmnopqrstuvwyxz

Roboto Black

abcdefghijklmnopqrstuvwyxz

ALTERNATIVE FONTS 3.3

Typography - Printed

Use Arial for cases when Univers or Helvetica is not availabe. Can be used for letterhead and PowerPoints.

Arial Regula

abcdefghijklmnopqrstuvwyxz

Use Arial Regular for PowerPoints and letterhead when Univers is not an option.

Arial Bold

abcdefghijklmnopqrstuvwyxz

Use Arial Bold for Titles in PowerPoints and letterhead when Univers is not an option.

SECTION 7.0

CONTACT

CONTACT INFORMATION

Corporate Headquarters

One Life Way | Pittsburgh, PA 15205, USA

Lobby/Walk-In 8:00am - 5:00pm EST, Mon - Fri

Phone Hours 1-800-DETECTS (338-3287) | 412-788-4353 8:00am - 8:00pm EST, Mon - Thurs 8:00am - 6:00pm EST, Friday

General

info@indsci.com

Marketing

corp-marketing@indsci.com

Join the conversation @IndSci

Watch training videos indsci

Follow Industrial Scientific @IndSci_Corp

See what's happening @industrial_scientific

Connect with us Industrial Scientific Get educational articles & submit questions www.indsci.com/the-monitor-blog

