#### **General Notice**

When using this document, keep the following in mind:

- 1. This document is confidential. By accepting this document you acknowledge that you are bound by the terms set forth in the nondisclosure and confidentiality agreement signed separately and in the possession of SEGA. If you have not signed such a nondisclosure agreement, please contact SEGA immediately and return this document to SEGA.
- 2. This document may include technical inaccuracies or typographical errors. Changes are periodically made to the information herein; these changes will be incorporated in new versions of the document. SEGA may make improvements and/or changes in the product(s) and/or the program(s) described in this document at any time.
- 3. No one is permitted to reproduce or duplicate, in any form, the whole or part of this document without SEGA'S written permission. Request for copies of this document and for technical information about SEGA products must be made to your authorized SEGA Technical Services representative.
- 4. No license is granted by implication or otherwise under any patents, copyrights, trademarks, or other intellectual property rights of SEGA Enterprises, Ltd., SEGA of America, Inc., or any third party.
- 5. Software, circuitry, and other examples described herein are meant merely to indicate the characteristics and performance of SEGA's products. SEGA assumes no responsibility for any intellectual property claims or other problems that may result from applications based on the examples described herein.
- 6. It is possible that this document may contain reference to, or information about, SEGA products (development hardware/software) or services that are not provided in countries other than Japan. Such references/information must not be construed to mean that SEGA intends to provide such SEGA products or services in countries other than Japan. Any reference of a SEGA licensed product/program in this document is not intended to state or imply that you can use only SEGA's licensed products/programs. Any functionally equivalent hardware/software can be used instead.
- 7. SEGA will not be held responsible for any damage to the user that may result from accidents or any other reasons during operation of the user's equipment, or programs according to this document.



# SATURN Demo-Demo File Loader Specifications

Library Version 1.20 2/5/1996

Doc. # ST-250-R1-031296

© 1995-96 SEGA. All Rights Reserved.

# **General Notice**

When using this document, keep the following in mind:

- 1. This document is confidential. By accepting this document you acknowledge that you are bound by the terms set forth in the non-disclosure and confidentiality agreement signed separately and /in the possession of SEGA. If you have not signed such a non-disclosure agreement, please contact SEGA immediately and return this document to SEGA.
- 2. This document may include technical inaccuracies or typographical errors. Changes are periodically made to the information herein; these changes will be incorporated in new versions of the document. SEGA may make improvements and/or changes in the product(s) and/or the program(s) described in this document at any time.
- 3. No one is permitted to reproduce or duplicate, in any form, the whole or part of this document without SEGA'S written permission. Request for copies of this document and for technical information about SEGA products must be made to your authorized SEGA Technical Services representative.
- 4. No license is granted by implication or otherwise under any patents, copyrights, trademarks, or other intellectual property rights of Sega Enterprises, Ltd., Sega of America, Inc., or any third party.
- 5. Software, circuitry, and other examples described herein are meant merely to indicate the characteristics and performance of SEGA's products. SEGA assumes no responsibility for any intellectual property claims or other problems that may result from applications based on the examples describe herein.
- 6. It is possible that this document may contain reference to, or information about, SEGA products (development hardware/ software) or services that are not provided in countries other than Japan. Such references/ information must not be construed to mean that SEGA intends to provide such SEGA products or services in countries other than Japan. Any reference of a SEGA licensed product/ program in this document is not intended to state or imply that you can use only SEGA's licensed products/programs. Any functionally equivalent hardware/software can be used instead.
- 7. SEGA will not be held responsible for any damage to the user that may result from accidents or any other reasons during operation of the user's equipment, or programs according to this document.

NOTE: A reader's comment/correction form is provided with this document. Please address comments to :

SEGA of America, Inc., Technical Publications Group 150 Shoreline Drive, Redwood City, CA 94065

SEGA may use or distribute whatever information you supply in any way it believes appropriate without incurring any obligation to you.





# **Reader Correction/Comment Sheet**

## Keep Us Updated!

If you should come across any incorrect or outdated information while reading through the attached document, or have any questions or comments, please let us know so that we can make the required changes in subsequent revisions of the document. Simply fill out all relevant information below and return this form to the Developer Technical Support Manager at the address below. Please make more copies of this form if more space is needed. Thank you for your cooperation!

General	Inform	nation		
	Your	Name:		Phone:
Docum	ent Nu	mber:	ST-250-R1-031296	Date:
Document Name: _			SATURN Demo-Demo File Loa	der Specifications Library Version 1.20
	· · · · ·			
Correct				
Chapter	Page	Correctio	n	

Send Your Corrections/Comments to:

Fax: 415.802.1717 Attention: Evelyn Merritt Developer Technical Support	Att De	GA OF AMERICA, INC. tention: Evelyn Merritt veloper Technical Support ) Shoreline Drive
E-Mail: dts@segaoa.com	Ree	dwood City, California 94065

# **Revision History**

#### • Release 1 (Version 1.11) 8/23/1995

Major improvements in all feature areas.

#### • Release 2 (Version 1.12) 12/06/1995

- Change in exit function initialization processing. Disabled interrupts. Eliminated halts of the slave CPU by the SMPC.
- Added exit function name SYS\_Exit.
- Added **Function Code 2**processing to the exit function (execute IP check and run unconditionally).
- Release 3 (Version 1.20) 2/5/1996
  - Changed reference area address for DemoDemo data from 60020CCH to 6000CCCH. Associated libraries were also modified for concurrence (GFS Ver. 2.10, SYS Ver. 2.10).
  - Added *copy to SYSTEM ID save area* processing in the Interface module. Changed memory map for Interface and Kernel modules.
  - Eliminated root directory file count limitation (previously limited to 254 files).
  - Eliminated the exit function and standardized on the SYS library function SYS\_Exit.
  - Added the FLD\_INIT\_DDS function macro to the interface module.



# **Table of Contents**

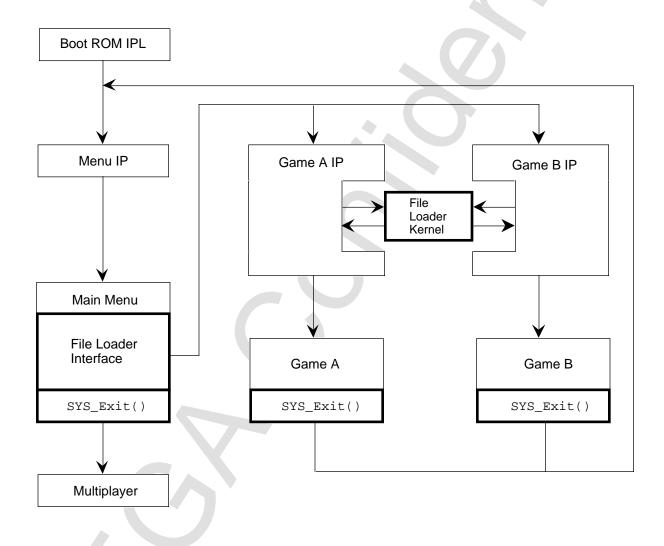
1.	Outline	
	1.1 System Configuration	6
	1.2 Functions and Features	7
2.	File Loader Specifications	8
	2.1 Interface	8
	2.2 Kernel	
3.	Exit Function Specifications	11
4.	Demo-Demo Software Disk Configuration	
5.	FLD File Overview	12
6.	Function Specifications	13
	6.1 File Loader (Interface)	13
	6.2 File Loader (Kernel)	14
	6.3 System Exit Function	14

# 1. Outline

This manual describes external specifications for the Demo-Demo File Loader.

# 1.1 System Configuration

The File Loader will be abbreviated as FLD in this manual. Library symbol: **FLD**(**F**ile Loa**D**er)



### Figure 1 Demo-Demo Software System Configuration

The Demo-Demo File Loader comprises a file loader that loads a game selected in the Demo-Demo Software (DDS) menu into work RAM, and an exit function (SYS\_Exit) that is called when exiting the game.

The File Loader is divided into a menu interface and a kernel that loads the first read file of the game.



#### **1.2 Functions and Features**

The use of the File Loader in the following way enables Multi-GFS and the exit function to be linked to game programs, so games can be developed without regard for whether they are product versions or Demo-Demo versions.

#### 1. Game Startup

Demo-Demo games are started up by the File Loader interface and kernel. Since the game IP is executed as is, initialization is the same as in the startup of a normal game. Therefore, the reliability of operation is improved.

#### 2. Multi-GFS Support

The files and directory structure used by each game are set up in a separate subdirectory for each game. It is therefore not necessary to consider filename conflicts between games, and the filenames used can be the same as those in the actual games.

Multi-GFS allows files in game subdirectories to be accessed without any modification to the product version program.

#### 3. Game Exit

Executing the exit function during Demo-Demo operation brings up the menu; execution during the operation of the game starts up the Multiplayer.

# 2. File Loader Specifications

#### 2.1 Interface

#### 1. Process

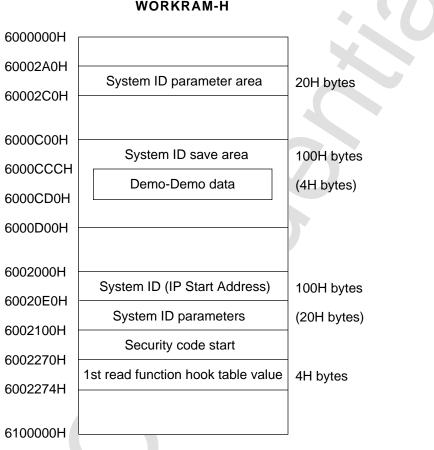
- (a) Load IP of game selected in menu to address 6002000H.
- (b) Copy the entire SYSTEM ID (100H bytes from 6002000H) to the SYSTEM ID save area (60000C00H).
- (c) Copy part of SYSTEM ID (20H bytes from 60020E0H) to the SYSTEM ID parameter area (60002A0H).
- (d) Load the Demo-Demo data into the SYSTEM ID save area (4 bytes from 6000CCCH). Specifically, rewrite the part of the SYSTEM ID save area shown in Figure 2.1. The Demo-Demo data is accessed by the Multi GFS, the SYS\_Exit function and the FLD kernel.
- (e) Load the File Loader kernel (FLD\_KNL.BIN) at 200000H.
- (f) Rewrite the first read function hook table (6002270H) value to the 200000H address.
- (g) Jump to the IP security code (6002100H) and start up the game.

		С	D	E	F
C0H	Game name	DDS	TNO	F	ID
	01H (indicates whether Demo-Demo is running) – Starting track number of the CD-DA track used – Game subdirectory file identifier –				

#### Figure 2.1 SYSTEM ID Rewrite



#### **Memory Map** 2.



WORKRAM-H

Figure 2.2 Interface Memory Map

#### 3. Notes

Execution of the IP sys\_init.obj from both the menu and game can cause the system to crash when the Multiplayer is started up from a game or the reset button is pressed.

To avoid this problem, the following should be observed:

- (a) Do not link sys\_init.obj to the menu IP.
- (b) Do not modify the following menu settings.
  - Cache mode
  - Sector length (CDC\_SetSctLen)

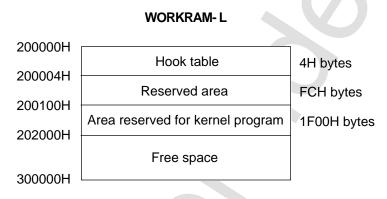
#### 2.2 Kernel

The File Loader kernel is called from the IP instead of the first read process routine in boot ROM (kernel filename: FLD\_KNL.BIN).

#### 1. Process

- (a) Re-register VBLANK-IN interrupt routine in the interrupt vector table (vector number 40). (Patch processing performed on sys\_sec.obj)
- (b) Move to game subdirectory. This subdirectory stores the selected game.
- (c) Load the first read file (file where fid is 2) and transfer to first read address.

#### 2. Memory Map



The pointer to the first read file load function is stored in the hook table. The first read file load function exists within the kernel program.

#### Figure 2.3 Kernel Memory Map

#### 3. Hook Table Placement

Assign the hook table to the initialization data section (SEGA\_D) and designate the memory area at link-time.



# 3. Exit Function Specifications

The exit function uses parameter values to perform one of the following exit processes: IP check and execution, Multiplayer user interface screen startup, infinite loop execution.

1. IP Check & Execution

The Demo-Demo IP is loaded and executed using a boot ROM service routine. The following initialization process is performed at that time (when operated as a standalone product, the Multiplayer is started up).

- (a) Disable interrupts (CPU status register, SCU interrupt mask register)
- (b) Change system clock to 26 MHz (halts the slave CPU) \*
- (c) CD subsystem soft reset
- (d) Set stack pointer to the default value (6002000H)
- \* An SMPC exit wait is not required (infinite loop may occur because of timing) Using the SMPC slave CPU halt command is not allowed.

#### **2.** Multiplayer Startup Start up the Multiplayer using the SYS\_EXECDMP function macro.

**3.** Infinite loop Execution Used for debugging.

# 4. Demo-Demo Software Disk Configuration

The configuration of the Demo-Demo software CD is shown in Table 4.1

Track	File	Description
CD ROM track	Menu program Menu data Game1_IP.BIN  FLD KNL.BIN	Place menu program, data and game IP's in the root directory.
	Game 1 Game 1 program Game 1 data Game 2 Game 2	Create a separate subdirectory for each game and program, and place programs and data.
CD-DA track		CD-DA files not used

Table 4.1	<b>Disk Configur</b>	ation
-----------	----------------------	-------

\* The maximum number of directory nesting levels including the root directory is 8. Therefore, the maximum number of levels that can be used by a game is 7.

## 5. FLD File Overview

1. Files required to use the FLD library

Table 5.1 Files required to use the FLD library

- \* The exit function is supplied as SYS\_Exit in the system program library sega\_sys.lib (ver. 2.10 and later).
- 2. Files required to create FLD library
- Table 5.2 Files required to create FLD library

3. SEGA libraries required to create FLD library

Table 5.3 SEGA libraries required to create FLD library

