

# SIGNALS AND SYSTEMS

HWEI P. HSU

The perfect aid for better grades!

Teaches effective problem solving

571 problems solved step-by-step

Ideal for independent study!



## SCHAUM'S OUTLINES OF

# Theory and Problems of Signals and Systems

Hwei P. Hsu, Ph.D.

Professor of Electrical Engineering Fairleigh Dickinson University

# SCHAUM'S OUTLINE SERIES

#### McGRAW-HILL

New York San Francisco Washington, D.C. Auckland Bogotá Caracas Lisbon London Madrid Mexico City Milan Montreal New Delhi San Juan Singapore Sydney Tokyo Toronto **HWEI P. HSU** is Professor of Electrical Engineering at Fairleigh Dickinson University. He received his B.S. from National Taiwan University and M.S. and Ph.D. from Case Institute of Technology. He has published several books which include *Schaum's Outline of Analog and Digital Communications*.

Schaum's Outline of Theory and Problems of

#### SIGNALS AND SYSTEMS

Copyright © 1995 by The McGraw-Hill Companies, Inc. All rights reserved. Printed in the United States of America. Except as permitted under the Copyright Act of 1976, no part of this publication may be reproduced or distributed in any form or by any means, or stored in a data base or retrieval system, without the prior written permission of the publisher.

4 5 6 7 8 9 10 11 12 13 14 15 16 17 18 19 20 BAW BAW 9 9

#### ISBN 0-07-030641-9

Sponsoring Editor: John Aliano

Production Supervisor: Leroy Young Editing Supervisor: Maureen Walker

#### Library of Congress Cataloging-in-Publication Data

Hsu, Hwei P. (Hwei Piao), date

Schaum's outline of theory and problems of signals and systems / Hwei P. Hsu.

p. cm.—(Schaum's outline series)

Includes index.

ISBN 0-07-030641-9

1. Signal theory (Telecommunication)—Problems, exercises, etc.

I. Title.

TK5102.92.H78 1995

621.382'23—dc20

94-44820

CIP





## **Preface**

The concepts and theory of signals and systems are needed in almost all electrical engineering fields and in many other engineering and scientific disciplines as well. They form the foundation for further studies in areas such as communication, signal processing, and control systems.

This book is intended to be used as a supplement to all textbooks on signals and systems or for self-study. It may also be used as a textbook in its own right. Each topic is introduced in a chapter with numerous solved problems. The solved problems constitute an integral part of the text.

Chapter 1 introduces the mathematical description and representation of both continuous-time and discrete-time signals and systems. Chapter 2 develops the fundamental input-output relationship for linear time-invariant (LTI) systems and explains the unit impulse response of the system and convolution operation. Chapters 3 and 4 explore the transform techniques for the analysis of LTI systems. The Laplace transform and its application to continuous-time LTI systems are considered in Chapter 3. Chapter 4 deals with the z-transform and its application to discrete-time LTI systems. The Fourier analysis of signals and systems is treated in Chapters 5 and 6. Chapter 5 considers the Fourier analysis of continuous-time signals and systems, while Chapter 6 deals with discrete-time signals and systems. The final chapter, Chapter 7, presents the state space or state variable concept and analysis for both discrete-time and continuous-time systems. In addition, background material on matrix analysis needed for Chapter 7 is included in Appendix A.

I am grateful to Professor Gordon Silverman of Manhattan College for his assistance, comments, and careful review of the manuscript. I also wish to thank the staff of the McGraw-Hill Schaum Series, especially John Aliano for his helpful comments and suggestions and Maureen Walker for her great care in preparing this book. Last, I am indebted to my wife, Daisy, whose understanding and constant support were necessary factors in the completion of this work.

HWEI P. HSU MONTVILLE. NEW JERSEY

## To the Student

To understand the material in this text, the reader is assumed to have a basic knowledge of calculus, along with some knowledge of differential equations and the first circuit course in electrical engineering.

This text covers both continuous-time and discrete-time signals and systems. If the course you are taking covers only continuous-time signals and systems, you may study parts of Chapters 1 and 2 covering the continuous-time case, Chapters 3 and 5, and the second part of Chapter 7. If the course you are taking covers only discrete-time signals and systems, you may study parts of Chapters 1 and 2 covering the discrete-time case, Chapters 4 and 6, and the first part of Chapter 7.

To really master a subject, a continuous interplay between skills and knowledge must take place. By studying and reviewing many solved problems and seeing how each problem is approached and how it is solved, you can learn the skills of solving problems easily and increase your store of necessary knowledge. Then, to test and reinforce your learned skills, it is imperative that you work out the supplementary problems (hints and answers are provided). I would like to emphasize that there is no short cut to learning except by "doing."

# **Contents**

Chapter 1. Signals and Systems	1
1.1 Introduction	1
1.2 Signals and Classification of Signals	1
1.3 Basic Continuous-Time Signals	6
1.4 Basic Discrete-Time Signals	12
1.5 Systems and Classification of Systems	16
Solved Problems	19
Chapter 2. Linear Time-Invariant Systems	56
2.1 Introduction	56
2.2 Response of a Continuous-Time LTI System and the Convolution Integral	56
2.3 Properties of Continuous-Time LTI Systems	58
2.4 Eigenfunctions of Continuous-Time LTI Systems	59
2.5 Systems Described by Differential Equations	60
2.6 Response of a Discrete-Time LTI System and Convolution Sum	61
2.7 Properties of Discrete-Time LTI Systems	63
	64
2.8 Eigenfunctions of Discrete-Time LTI Systems	
2.9 Systems Described by Difference Equations	65
Solved Problems	66
Chapter 3. Laplace Transform and Continuous-Time LTI Systems	110
3.1 Introduction	110
3.2 The Laplace Transform	110
3.3 Laplace Transforms of Some Common Signals	114
3.4 Properties of the Laplace Transform	114
3.5 The Inverse Laplace Transform	119
3.6 The System Function	121
3.7 The Unilateral Laplace Transform	124
Solved Problems	127
Chapter 4. The z-Transform and Discrete-Time LTI Systems	165
4.1 Introduction	165
4.2 The z-Transform	165
4.3 z-Transforms of Some Common Sequences	169
4.4 Properties of the z-Transform	171
4.5 The Inverse z-Transform	173
4.6 The System Function of Discrete-Time LTI Systems	175
4.7 The Unilateral z-Transform	177
Solved Problems	178
201.00 1100.011	170
Chapter 5. Fourier Analysis of Continuous-Time Signals and Systems	211
5.1 Introduction	211
5.2 Fourier Series Representation of Periodic Signals	211
5.3 The Fourier Transform	214
5.4 Properties of the Continuous-Time Fourier Transform	219

5.5 The Frequency Response of Continuous-Time LTI Systems	223
5.6 Filtering	227
5.7 Bandwidth	230
Solved Problems	231
Chapter 6. Fourier Analysis of Discrete-Time Signals and Systems	288
6.1 Introduction	288
6.2 Discrete Fourier Series	288
6.3 The Fourier Transform	291
6.4 Properties of the Fourier Transform	295
6.5 The Frequency Response of Discrete-Time LTI Systems	300
6.6 System Response to Sampled Continuous-Time Sinusoids	302
6.7 Simulation	303
6.8 The Discrete Fourier Transform	305
Solved Problems	308
Chapter 7. State Space Analysis	365
7.1 Introduction	365
7.2 The Concept of State	365
7.3 State Space Representation of Discrete-Time LTI Systems	366
7.4 State Space Representation of Continuous-Time LTI Systems	368
7.5 Solutions of State Equations for Discrete-Time LTI Systems	371
7.6 Solutions of State Equations for Continuous-Time LTI Systems	374
Solved Problems	377
Appendix A. Review of Matrix Theory	428
A.1 Matrix Notation and Operations	428
A.2 Transpose and Inverse	431
A.3 Linear Independence and Rank	432
A.4 Determinants	433
A.5 Eigenvalues and Eigenvectors	435
A.6 Diagonalization and Similarity Transformation	436
A.7 Functions of a Matrix	437
A.8 Differentiation and Integration of Matrices	444
Appendix B. Properties of Linear Time-Invariant Systems and Various Transforms	445
B.1 Continuous-Time LTI Systems	445
B.2 The Laplace Transform	445
B.3 The Fourier Transform	447
B.4 Discrete-Time LTI Systems	449
B.5 The z-Transform	449
B.6 The Discrete-Time Fourier Transform	451
B.7 The Discrete Fourier Transform	452
B.8 Fourier Series	453
B.9 Discrete Fourier Series	454
Appendix C. Review of Complex Numbers	455
C.1 Representation of Complex Numbers	455
C.2 Addition, Multiplication, and Division	456
C.3 The Complex Conjugate	456
C.4 Powers and Roots of Complex Numbers	456
Appendix D. Useful Mathematical Formulas	458
D.1 Summation Formulas	458
D.2 Euler's Formulas	458

D.3 Trigonometric Identities	458
D.4 Power Series Expansions	459
D.5 Exponential and Logarithmic Functions	459
D.6 Some Definite Integrals	460
Index	46.

# Signals and Systems

#### 1.1 INTRODUCTION

The concept and theory of signals and systems are needed in almost all electrical engineering fields and in many other engineering and scientific disciplines as well. In this chapter we introduce the mathematical description and representation of signals and systems and their classifications. We also define several important basic signals essential to our studies.

#### 1.2 SIGNALS AND CLASSIFICATION OF SIGNALS

A signal is a function representing a physical quantity or variable, and typically it contains information about the behavior or nature of the phenomenon. For instance, in a RC circuit the signal may represent the voltage across the capacitor or the current flowing in the resistor. Mathematically, a signal is represented as a function of an independent variable t. Usually t represents time. Thus, a signal is denoted by x(t).

#### A. Continuous-Time and Discrete-Time Signals:

A signal x(t) is a continuous-time signal if t is a continuous variable. If t is a discrete variable, that is, x(t) is defined at discrete times, then x(t) is a discrete-time signal. Since a discrete-time signal is defined at discrete times, a discrete-time signal is often identified as a sequence of numbers, denoted by  $\{x_n\}$  or x[n], where n = integer. Illustrations of a continuous-time signal x(t) and of a discrete-time signal x[n] are shown in Fig. 1-1.

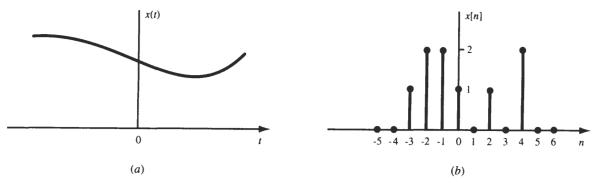


Fig. 1-1 Graphical representation of (a) continuous-time and (b) discrete-time signals.

A discrete-time signal x[n] may represent a phenomenon for which the independent variable is inherently discrete. For instance, the daily closing stock market average is by its nature a signal that evolves at discrete points in time (that is, at the close of each day). On the other hand a discrete-time signal x[n] may be obtained by sampling a continuous-time

signal x(t) such as

$$x(t_0), x(t_1), \ldots, x(t_n), \ldots$$

or in a shorter form as

$$x[0], x[1], \dots, x[n], \dots$$
  
 $x_0, x_1, \dots, x_n, \dots$ 

or

where we understand that

$$x_n = x[n] = x(t_n)$$

and  $x_n$ 's are called *samples* and the time interval between them is called the *sampling* interval. When the sampling intervals are equal (uniform sampling), then

$$x_n = x[n] = x(nT_s)$$

where the constant  $T_s$  is the sampling interval.

A discrete-time signal x[n] can be defined in two ways:

1. We can specify a rule for calculating the nth value of the sequence. For example,

$$x[n] = x_n = \left\{ \left(\frac{1}{2}\right)^n & n \ge 0 \\ 0 & n < 0 \right.$$
$$\left\{ x_n \right\} = \left\{ 1, \frac{1}{2}, \frac{1}{4}, \dots, \left(\frac{1}{2}\right)^n, \dots \right\}$$

or

2. We can also explicitly list the values of the sequence. For example, the sequence shown in Fig. 1-1(b) can be written as

$$\{x_n\} = \{\dots, 0, 0, 1, 2, 2, 1, 0, 1, 0, 2, 0, 0, \dots\}$$

$$\{x_n\} = \{1, 2, 2, 1, 0, 1, 0, 2\}$$

or

We use the arrow to denote the n = 0 term. We shall use the convention that if no arrow is indicated, then the first term corresponds to n = 0 and all the values of the sequence are zero for n < 0.

The sum and product of two sequences are defined as follows:

$$\begin{aligned} \{c_n\} &= \{a_n\} + \{b_n\} \longrightarrow c_n = a_n + b_n \\ \{c_n\} &= \{a_n\} \{b_n\} \longrightarrow c_n = a_n b_n \\ \{c_n\} &= \alpha \{a_n\} \longrightarrow c_n = \alpha a_n \qquad \alpha = \text{constant} \end{aligned}$$

#### B. Analog and Digital Signals:

If a continuous-time signal x(t) can take on any value in the continuous interval (a, b), where a may be  $-\infty$  and b may be  $+\infty$ , then the continuous-time signal x(t) is called an analog signal. If a discrete-time signal x[n] can take on only a finite number of distinct values, then we call this signal a digital signal.

#### C. Real and Complex Signals:

A signal x(t) is a *real* signal if its value is a real number, and a signal x(t) is a *complex* signal if its value is a complex number. A general complex signal x(t) is a function of the

form

$$x(t) = x_1(t) + jx_2(t)$$
 (1.1)

where  $x_1(t)$  and  $x_2(t)$  are real signals and  $j = \sqrt{-1}$ .

Note that in Eq. (1.1) t represents either a continuous or a discrete variable.

#### D. Deterministic and Random Signals:

Deterministic signals are those signals whose values are completely specified for any given time. Thus, a deterministic signal can be modeled by a known function of time t. Random signals are those signals that take random values at any given time and must be characterized statistically. Random signals will not be discussed in this text.

#### E. Even and Odd Signals:

A signal x(t) or x[n] is referred to as an even signal if

$$x(-t) = x(t)$$

$$x[-n] = x[n]$$
(1.2)

A signal x(t) or x[n] is referred to as an *odd* signal if

$$x(-t) = -x(t)$$

$$x[-n] = -x[n]$$
(1.3)

Examples of even and odd signals are shown in Fig. 1-2.

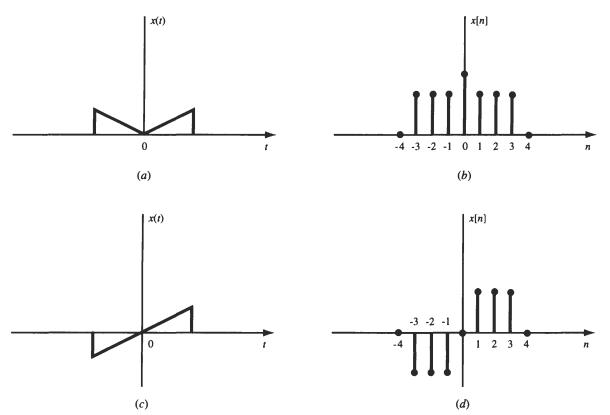


Fig. 1-2 Examples of even signals (a and b) and odd signals (c and d).

Any signal x(t) or x[n] can be expressed as a sum of two signals, one of which is even and one of which is odd. That is,

$$x(t) = x_e(t) + x_o(t) x[n] = x_e[n] + x_o[n]$$
 (1.4)

$$x_e(t) = \frac{1}{2} \{ x(t) + x(-t) \}$$
 even part of  $x(t)$   
 $x_e[n] = \frac{1}{2} \{ x[n] + x[-n] \}$  even part of  $x[n]$  (1.5)

$$x_o(t) = \frac{1}{2} \{ x(t) - x(-t) \}$$
 odd part of  $x(t)$   
 $x_o[n] = \frac{1}{2} \{ x[n] - x[-n] \}$  odd part of  $x[n]$  (1.6)

Note that the product of two even signals or of two odd signals is an even signal and that the product of an even signal and an odd signal is an odd signal (Prob. 1.7).

#### F. Periodic and Nonperiodic Signals:

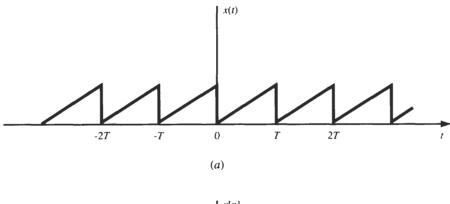
A continuous-time signal x(t) is said to be *periodic with period* T if there is a positive nonzero value of T for which

$$x(t+T) = x(t) \qquad \text{all } t \tag{1.7}$$

An example of such a signal is given in Fig. 1-3(a). From Eq. (1.7) or Fig. 1-3(a) it follows that

$$x(t+mT) = x(t) \tag{1.8}$$

for all t and any integer m. The fundamental period  $T_0$  of x(t) is the smallest positive value of T for which Eq. (1.7) holds. Note that this definition does not work for a constant



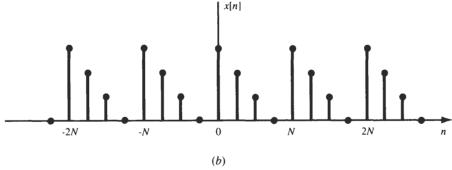


Fig. 1-3 Examples of periodic signals.

signal x(t) (known as a dc signal). For a constant signal x(t) the fundamental period is undefined since x(t) is periodic for any choice of T (and so there is no smallest positive value). Any continuous-time signal which is not periodic is called a *nonperiodic* (or aperiodic) signal.

Periodic discrete-time signals are defined analogously. A sequence (discrete-time signal) x[n] is periodic with period N if there is a positive integer N for which

$$x[n+N] = x[n] \qquad \text{all } n \tag{1.9}$$

An example of such a sequence is given in Fig. 1-3(b). From Eq. (1.9) and Fig. 1-3(b) it follows that

$$x[n+mN] = x[n] \tag{1.10}$$

for all n and any integer m. The fundamental period  $N_0$  of x[n] is the smallest positive integer N for which Eq. (1.9) holds. Any sequence which is not periodic is called a nonperiodic (or aperiodic) sequence.

Note that a sequence obtained by uniform sampling of a periodic continuous-time signal may not be periodic (Probs. 1.12 and 1.13). Note also that the sum of two continuous-time periodic signals may not be periodic but that the sum of two periodic sequences is always periodic (Probs. 1.14 and 1.15).

#### G. Energy and Power Signals:

Consider v(t) to be the voltage across a resistor R producing a current i(t). The instantaneous power p(t) per ohm is defined as

$$p(t) = \frac{v(t)i(t)}{R} = i^{2}(t)$$
 (1.11)

Total energy E and average power P on a per-ohm basis are

$$E = \int_{-\infty}^{\infty} i^2(t) dt \quad \text{joules}$$
 (1.12)

$$P = \lim_{T \to \infty} \frac{1}{T} \int_{-T/2}^{T/2} i^2(t) dt \quad \text{watts}$$
 (1.13)

For an arbitrary continuous-time signal x(t), the normalized energy content E of x(t) is defined as

$$E = \int_{-\infty}^{\infty} |x(t)|^2 dt \tag{1.14}$$

The normalized average power P of x(t) is defined as

$$P = \lim_{T \to \infty} \frac{1}{T} \int_{-T/2}^{T/2} |x(t)|^2 dt$$
 (1.15)

Similarly, for a discrete-time signal x[n], the normalized energy content E of x[n] is defined as

$$E = \sum_{n = -\infty}^{\infty} |x[n]|^2$$
 (1.16)

The normalized average power P of x[n] is defined as

$$P = \lim_{N \to \infty} \frac{1}{2N+1} \sum_{n=-N}^{N} |x[n]|^2$$
 (1.17)

Based on definitions (1.14) to (1.17), the following classes of signals are defined:

- 1. x(t) (or x[n]) is said to be an *energy* signal (or sequence) if and only if  $0 < E < \infty$ , and so P = 0.
- 2. x(t) (or x[n]) is said to be a *power* signal (or sequence) if and only if  $0 < P < \infty$ , thus implying that  $E = \infty$ .
- 3. Signals that satisfy neither property are referred to as neither energy signals nor power signals.

Note that a periodic signal is a power signal if its energy content per period is finite, and then the average power of this signal need only be calculated over a period (Prob. 1.18).

#### 1.3 BASIC CONTINUOUS-TIME SIGNALS

#### A. The Unit Step Function:

The unit step function u(t), also known as the Heaviside unit function, is defined as

$$u(t) = \begin{cases} 1 & t > 0 \\ 0 & t < 0 \end{cases}$$
 (1.18)

which is shown in Fig. 1-4(a). Note that it is discontinuous at t = 0 and that the value at t = 0 is undefined. Similarly, the shifted unit step function  $u(t - t_0)$  is defined as

$$u(t - t_0) = \begin{cases} 1 & t > t_0 \\ 0 & t < t_0 \end{cases}$$
 (1.19)

which is shown in Fig. 1-4(b).

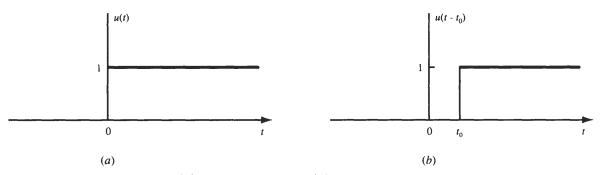


Fig. 1-4 (a) Unit step function; (b) shifted unit step function.

#### **B.** The Unit Impulse Function:

The unit impulse function  $\delta(t)$ , also known as the Dirac delta function, plays a central role in system analysis. Traditionally,  $\delta(t)$  is often defined as the limit of a suitably chosen conventional function having unity area over an infinitesimal time interval as shown in

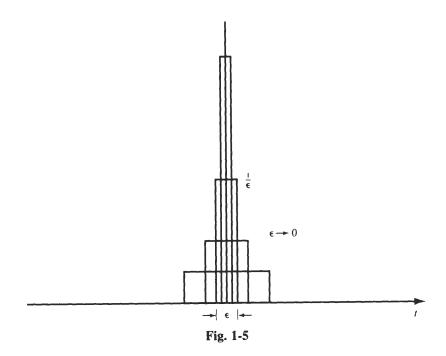


Fig. 1-5 and possesses the following properties:

$$\delta(t) = \begin{cases} 0 & t \neq 0 \\ \infty & t = 0 \end{cases}$$
$$\int_{-\infty}^{\varepsilon} \delta(t) dt = 1$$

But an ordinary function which is everywhere 0 except at a single point must have the integral 0 (in the Riemann integral sense). Thus,  $\delta(t)$  cannot be an ordinary function and mathematically it is defined by

$$\int_{-\infty}^{\infty} \phi(t)\delta(t) dt = \phi(0)$$
 (1.20)

where  $\phi(t)$  is any regular function continuous at t=0.

An alternative definition of  $\delta(t)$  is given by

$$\int_{a}^{b} \phi(t)\delta(t) dt = \begin{cases} \phi(0) & a < 0 < b \\ 0 & a < b < 0 \text{ or } 0 < a < b \end{cases}$$
undefined
$$a = 0 \text{ or } b = 0$$
(1.21)

Note that Eq. (1.20) or (1.21) is a symbolic expression and should not be considered an ordinary Riemann integral. In this sense,  $\delta(t)$  is often called a *generalized function* and  $\phi(t)$  is known as a *testing function*. A different class of testing functions will define a different generalized function (Prob. 1.24). Similarly, the delayed delta function  $\delta(t-t_0)$  is defined by

$$\int_{-\infty}^{\infty} \phi(t)\delta(t-t_0) dt = \phi(t_0)$$
 (1.22)

where  $\phi(t)$  is any regular function continuous at  $t = t_0$ . For convenience,  $\delta(t)$  and  $\delta(t - t_0)$  are depicted graphically as shown in Fig. 1-6.

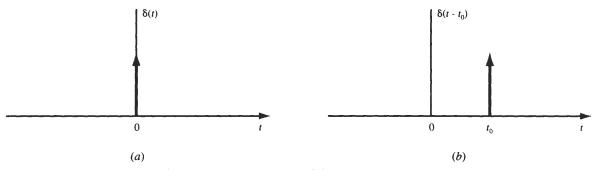


Fig. 1-6 (a) Unit impulse function; (b) shifted unit impulse function.

Some additional properties of  $\delta(t)$  are

$$\delta(at) = \frac{1}{|a|}\delta(t) \tag{1.23}$$

$$\delta(-t) = \delta(t) \tag{1.24}$$

$$x(t)\delta(t) = x(0)\delta(t) \tag{1.25}$$

if x(t) is continuous at t = 0.

$$x(t)\delta(t-t_0) = x(t_0)\delta(t-t_0)$$
 (1.26)

if x(t) is continuous at  $t = t_0$ .

Using Eqs. (1.22) and (1.24), any continuous-time signal x(t) can be expressed as

$$x(t) = \int_{-\infty}^{\infty} x(\tau)\delta(t-\tau) d\tau$$
 (1.27)

#### Generalized Derivatives:

If g(t) is a generalized function, its *n*th generalized derivative  $g^{(n)}(t) = d^n g(t)/dt^n$  is defined by the following relation:

$$\int_{-\infty}^{\infty} \phi(t) g^{(n)}(t) dt = (-1)^n \int_{-\infty}^{\infty} \phi^{(n)}(t) g(t) dt$$
 (1.28)

where  $\phi(t)$  is a testing function which can be differentiated an arbitrary number of times and vanishes outside some fixed interval and  $\phi^{(n)}(t)$  is the *n*th derivative of  $\phi(t)$ . Thus, by Eqs. (1.28) and (1.20) the derivative of  $\delta(t)$  can be defined as

$$\int_{-\infty}^{\infty} \phi(t)\delta'(t) dt = -\phi'(0)$$
 (1.29)

where  $\phi(t)$  is a testing function which is continuous at t = 0 and vanishes outside some fixed interval and  $\phi'(0) = d\phi(t)/dt|_{t=0}$ . Using Eq. (1.28), the derivative of u(t) can be shown to be  $\delta(t)$  (Prob. 1.28); that is,

$$\delta(t) = u'(t) = \frac{du(t)}{dt} \tag{1.30}$$

Then the unit step function u(t) can be expressed as

$$u(t) = \int_{-\infty}^{t} \delta(\tau) d\tau \tag{1.31}$$

Note that the unit step function u(t) is discontinuous at t = 0; therefore, the derivative of u(t) as shown in Eq. (1.30) is not the derivative of a function in the ordinary sense and should be considered a generalized derivative in the sense of a generalized function. From Eq. (1.31) we see that u(t) is undefined at t = 0 and

$$u(t) = \begin{cases} 1 & t > 0 \\ 0 & t < 0 \end{cases}$$

by Eq. (1.21) with  $\phi(t) = 1$ . This result is consistent with the definition (1.18) of u(t).

#### C. Complex Exponential Signals:

The complex exponential signal

$$x(t) = e^{j\omega_0 t} \tag{1.32}$$

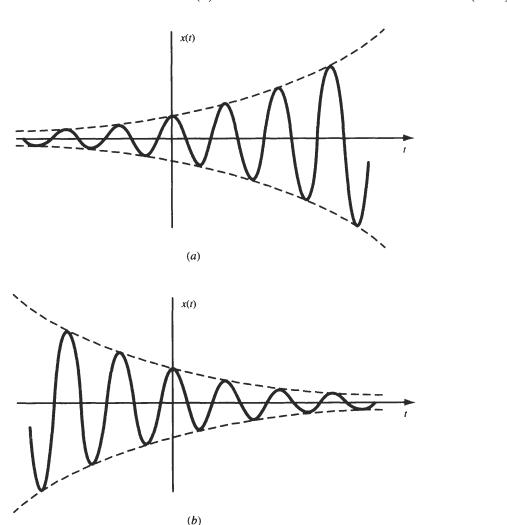


Fig. 1-7 (a) Exponentially increasing sinusoidal signal; (b) exponentially decreasing sinusoidal signal.

is an important example of a complex signal. Using Euler's formula, this signal can be defined as

$$x(t) = e^{j\omega_0 t} = \cos \omega_0 t + j \sin \omega_0 t \tag{1.33}$$

Thus, x(t) is a complex signal whose real part is  $\cos \omega_0 t$  and imaginary part is  $\sin \omega_0 t$ . An important property of the complex exponential signal x(t) in Eq. (1.32) is that it is periodic. The fundamental period  $T_0$  of x(t) is given by (Prob. 1.9)

$$T_0 = \frac{2\pi}{\omega_0} \tag{1.34}$$

Note that x(t) is periodic for any value of  $\omega_0$ .

#### General Complex Exponential Signals:

Let  $s = \sigma + i\omega$  be a complex number. We define x(t) as

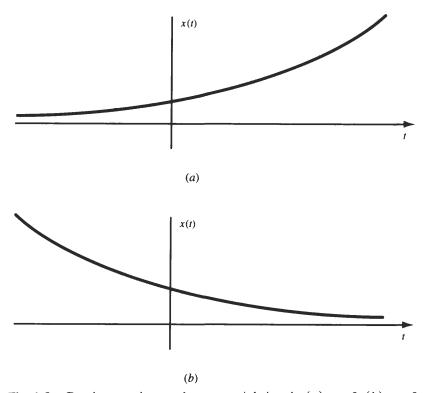
$$x(t) = e^{st} = e^{(\sigma + j\omega)t} = e^{\sigma t}(\cos \omega t + j\sin \omega t)$$
 (1.35)

Then signal x(t) in Eq. (1.35) is known as a general complex exponential signal whose real part  $e^{\sigma t}\cos \omega t$  and imaginary part  $e^{\sigma t}\sin \omega t$  are exponentially increasing ( $\sigma > 0$ ) or decreasing ( $\sigma < 0$ ) sinusoidal signals (Fig. 1-7).

#### Real Exponential Signals:

Note that if  $s = \sigma$  (a real number), then Eq. (1.35) reduces to a real exponential signal

$$x(t) = e^{\sigma t} \tag{1.36}$$



**Fig. 1-8** Continuous-time real exponential signals. (a)  $\sigma > 0$ ; (b)  $\sigma < 0$ .

As illustrated in Fig. 1-8, if  $\sigma > 0$ , then x(t) is a growing exponential; and if  $\sigma < 0$ , then x(t) is a decaying exponential.

#### D. Sinusoidal Signals:

A continuous-time sinusoidal signal can be expressed as

$$x(t) = A\cos(\omega_0 t + \theta) \tag{1.37}$$

where A is the amplitude (real),  $\omega_0$  is the radian frequency in radians per second, and  $\theta$  is the phase angle in radians. The sinusoidal signal x(t) is shown in Fig. 1-9, and it is periodic with fundamental period

$$T_0 = \frac{2\pi}{\omega_0} \tag{1.38}$$

The reciprocal of the fundamental period  $T_0$  is called the fundamental frequency  $f_0$ :

$$f_0 = \frac{1}{T_0} \quad \text{hertz (Hz)} \tag{1.39}$$

From Eqs. (1.38) and (1.39) we have

$$\omega_0 = 2\pi f_0 \tag{1.40}$$

which is called the *fundamental angular frequency*. Using Euler's formula, the sinusoidal signal in Eq. (1.37) can be expressed as

$$A\cos(\omega_0 t + \theta) = A\operatorname{Re}\left\{e^{j(\omega_0 t + \theta)}\right\} \tag{1.41}$$

where "Re" denotes "real part of." We also use the notation "Im" to denote "imaginary part of." Then

$$A\operatorname{Im}\left\{e^{j(\omega_{0}t+\theta)}\right\} = A\sin(\omega_{0}t+\theta) \tag{1.42}$$

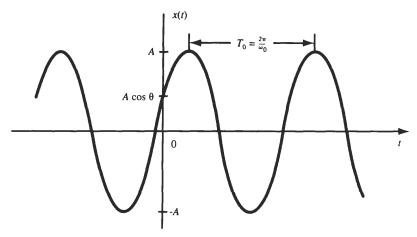


Fig. 1-9 Continuous-time sinusoidal signal.

#### 1.4 BASIC DISCRETE-TIME SIGNALS

#### A. The Unit Step Sequence:

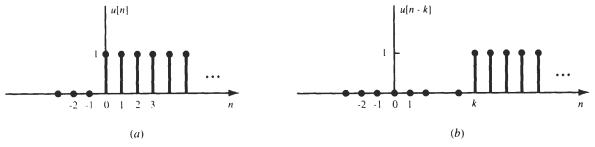
The *unit step* sequence u[n] is defined as

$$u[n] = \begin{cases} 1 & n \ge 0 \\ 0 & n < 0 \end{cases} \tag{1.43}$$

which is shown in Fig. 1-10(a). Note that the value of u[n] at n = 0 is defined [unlike the continuous-time step function u(t) at t = 0] and equals unity. Similarly, the shifted unit step sequence u[n - k] is defined as

$$u[n-k] = \begin{cases} 1 & n \ge k \\ 0 & n < k \end{cases}$$
 (1.44)

which is shown in Fig. 1-10(b).



**Fig. 1-10** (a) Unit step sequence; (b) shifted unit step sequence.

#### B. The Unit Impulse Sequence:

The unit impulse (or unit sample) sequence  $\delta[n]$  is defined as

$$\delta[n] = \begin{cases} 1 & n = 0 \\ 0 & n \neq 0 \end{cases} \tag{1.45}$$

which is shown in Fig. 1-11(a). Similarly, the shifted unit impulse (or sample) sequence  $\delta[n-k]$  is defined as

$$\delta[n-k] = \begin{cases} 1 & n=k \\ 0 & n\neq k \end{cases}$$
 (1.46)

which is shown in Fig. 1-11(b).

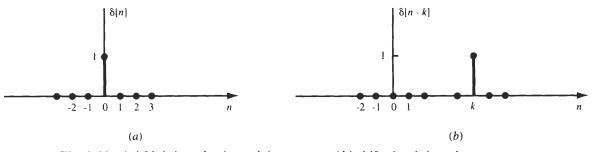


Fig. 1-11 (a) Unit impulse (sample) sequence; (b) shifted unit impulse sequence.

Unlike the continuous-time unit impulse function  $\delta(t)$ ,  $\delta[n]$  is defined without mathematical complication or difficulty. From definitions (1.45) and (1.46) it is readily seen that

$$x[n]\delta[n] = x[0]\delta[n] \tag{1.47}$$

$$x[n]\delta[n-k] = x[k]\delta[n-k] \tag{1.48}$$

which are the discrete-time counterparts of Eqs. (1.25) and (1.26), respectively. From definitions (1.43) to (1.46),  $\delta[n]$  and u[n] are related by

$$\delta[n] = u[n] - u[n-1] \tag{1.49}$$

$$u[n] = \sum_{k=-\infty}^{n} \delta[k] \tag{1.50}$$

which are the discrete-time counterparts of Eqs. (1.30) and (1.31), respectively.

Using definition (1.46), any sequence x[n] can be expressed as

$$x[n] = \sum_{k=-\infty}^{\infty} x[k]\delta[n-k]$$
 (1.51)

which corresponds to Eq. (1.27) in the continuous-time signal case.

#### C. Complex Exponential Sequences:

The complex exponential sequence is of the form

$$x[n] = e^{j\Omega_0 n} \tag{1.52}$$

Again, using Euler's formula, x[n] can be expressed as

$$x[n] = e^{j\Omega_0 n} = \cos \Omega_0 n + j \sin \Omega_0 n \tag{1.53}$$

Thus x[n] is a complex sequence whose real part is  $\cos \Omega_0 n$  and imaginary part is  $\sin \Omega_0 n$ .

# Periodicity of $e^{j\Omega_0 n}$ :

In order for  $e^{j\Omega_0 n}$  to be periodic with period N (>0),  $\Omega_0$  must satisfy the following condition (Prob. 1.11):

$$\frac{\Omega_0}{2\pi} = \frac{m}{N}$$
  $m = \text{positive integer}$  (1.54)

Thus the sequence  $e^{j\Omega_0 n}$  is not periodic for any value of  $\Omega_0$ . It is periodic only if  $\Omega_0/2\pi$  is a rational number. Note that this property is quite different from the property that the continuous-time signal  $e^{j\omega_0 t}$  is periodic for any value of  $\omega_0$ . Thus, if  $\Omega_0$  satisfies the periodicity condition in Eq. (1.54),  $\Omega_0 \neq 0$ , and N and m have no factors in common, then the fundamental period of the sequence x[n] in Eq. (1.52) is  $N_0$  given by

$$N_0 = m \left( \frac{2\pi}{\Omega_0} \right) \tag{1.55}$$

Another very important distinction between the discrete-time and continuous-time complex exponentials is that the signals  $e^{j\omega_0 t}$  are all distinct for distinct values of  $\omega_0$  but that this is not the case for the signals  $e^{j\Omega_0 n}$ .

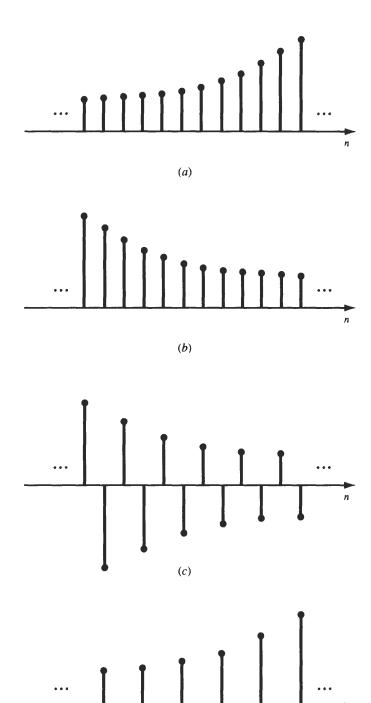


Fig. 1-12 Real exponential sequences. (a)  $\alpha > 1$ ; (b)  $1 > \alpha > 0$ ; (c)  $0 > \alpha > -1$ ; (d)  $\alpha < -1$ .

(d)

Consider the complex exponential sequence with frequency  $(\Omega_0 + 2\pi k)$ , where k is an integer:

$$e^{j(\Omega_0 + 2\pi k)n} = e^{j\Omega_0 n} e^{j2\pi kn} = e^{j\Omega_0 n}$$
 (1.56)

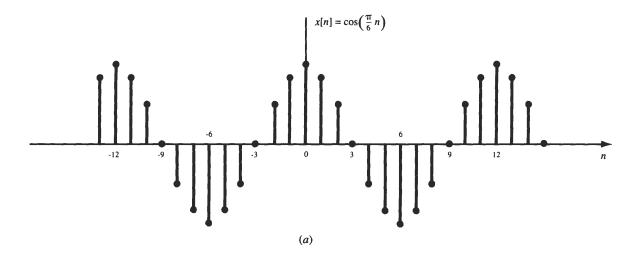
since  $e^{j2\pi kn}=1$ . From Eq. (1.56) we see that the complex exponential sequence at frequency  $\Omega_0$  is the same as that at frequencies  $(\Omega_0\pm 2\pi)$ ,  $(\Omega_0\pm 4\pi)$ , and so on. Therefore, in dealing with discrete-time exponentials, we need only consider an interval of length  $2\pi$  in which to choose  $\Omega_0$ . Usually, we will use the interval  $0 \le \Omega_0 < 2\pi$  or the interval  $-\pi \le \Omega_0 < \pi$ .

#### General Complex Exponential Sequences:

The most general complex exponential sequence is often defined as

$$x[n] = C\alpha^n \tag{1.57}$$

where C and  $\alpha$  are in general complex numbers. Note that Eq. (1.52) is the special case of Eq. (1.57) with C = 1 and  $\alpha = e^{j\Omega_0}$ .



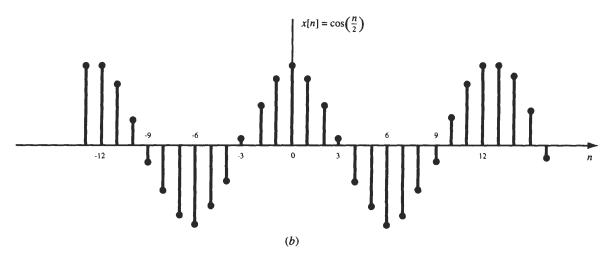


Fig. 1-13 Sinusoidal sequences. (a)  $x[n] = \cos(\pi n/6)$ ; (b)  $x[n] = \cos(\pi/2)$ .

ŧ,

#### Real Exponential Sequences:

If C and  $\alpha$  in Eq. (1.57) are both real, then x[n] is a real exponential sequence. Four distinct cases can be identified:  $\alpha > 1$ ,  $0 < \alpha < 1$ ,  $-1 < \alpha < 0$ , and  $\alpha < -1$ . These four real exponential sequences are shown in Fig. 1-12. Note that if  $\alpha = 1$ , x[n] is a constant sequence, whereas if  $\alpha = -1$ , x[n] alternates in value between +C and -C.

#### D. Sinusoidal Sequences:

A sinusoidal sequence can be expressed as

$$x[n] = A\cos(\Omega_0 n + \theta) \tag{1.58}$$

If n is dimensionless, then both  $\Omega_0$  and  $\theta$  have units of radians. Two examples of sinusoidal sequences are shown in Fig. 1-13. As before, the sinusoidal sequence in Eq. (1.58) can be expressed as

$$A\cos(\Omega_0 n + \theta) = A\operatorname{Re}\left\{e^{j(\Omega_0 n + \theta)}\right\} \tag{1.59}$$

As we observed in the case of the complex exponential sequence in Eq. (1.52), the same observations [Eqs. (1.54) and (1.56)] also hold for sinusoidal sequences. For instance, the sequence in Fig. 1-13(a) is periodic with fundamental period 12, but the sequence in Fig. 1-13(b) is not periodic.

#### 1.5 SYSTEMS AND CLASSIFICATION OF SYSTEMS

#### A. System Representation:

A system is a mathematical model of a physical process that relates the *input* (or excitation) signal to the output (or response) signal.

Let x and y be the input and output signals, respectively, of a system. Then the system is viewed as a *transformation* (or *mapping*) of x into y. This transformation is represented by the mathematical notation

$$y = \mathbf{T}x \tag{1.60}$$

where T is the *operator* representing some well-defined rule by which x is transformed into y. Relationship (1.60) is depicted as shown in Fig. 1-14(a). Multiple input and/or output signals are possible as shown in Fig. 1-14(b). We will restrict our attention for the most part in this text to the single-input, single-output case.

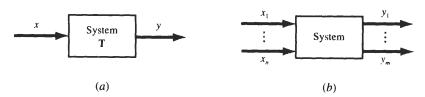


Fig. 1-14 System with single or multiple input and output signals.

#### B. Continuous-Time and Discrete-Time Systems:

If the input and output signals x and y are continuous-time signals, then the system is called a *continuous-time system* [Fig. 1-15(a)]. If the input and output signals are discrete-time signals or sequences, then the system is called a *discrete-time system* [Fig. 1-15(b)].

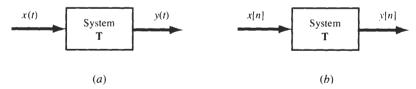


Fig. 1-15 (a) Continuous-time system; (b) discrete-time system.

#### C. Systems with Memory and without Memory

A system is said to be *memoryless* if the output at any time depends on only the input at that same time. Otherwise, the system is said to have *memory*. An example of a memoryless system is a resistor R with the input x(t) taken as the current and the voltage taken as the output y(t). The input-output relationship (Ohm's law) of a resistor is

$$y(t) = Rx(t) \tag{1.61}$$

An example of a system with memory is a capacitor C with the current as the input x(t) and the voltage as the output y(t); then

$$y(t) = \frac{1}{C} \int_{-\infty}^{t} x(\tau) d\tau \tag{1.62}$$

A second example of a system with memory is a discrete-time system whose input and output sequences are related by

$$y[n] = \sum_{k=-\infty}^{n} x[k]$$
 (1.63)

#### D. Causal and Noncausal Systems:

A system is called *causal* if its output y(t) at an arbitrary time  $t = t_0$  depends on only the input x(t) for  $t \le t_0$ . That is, the output of a causal system at the present time depends on only the present and/or past values of the input, not on its future values. Thus, in a causal system, it is not possible to obtain an output before an input is applied to the system. A system is called *noncausal* if it is not causal. Examples of noncausal systems are

$$y(t) = x(t+1) (1.64)$$

$$y[n] = x[-n] (1.65)$$

Note that all memoryless systems are causal, but not vice versa.

#### E. Linear Systems and Nonlinear Systems:

If the operator T in Eq. (1.60) satisfies the following two conditions, then T is called a *linear operator* and the system represented by a linear operator T is called a *linear system*:

#### 1. Additivity:

Given that  $\mathbf{T}x_1 = y_1$  and  $\mathbf{T}x_2 = y_2$ , then

$$\mathbf{T}\{x_1 + x_2\} = y_1 + y_2 \tag{1.66}$$

for any signals  $x_1$  and  $x_2$ .

#### 2. Homogeneity (or Scaling):

$$\mathbf{T}\{\alpha x\} = \alpha y \tag{1.67}$$

for any signals x and any scalar  $\alpha$ .

Any system that does not satisfy Eq. (1.66) and/or Eq. (1.67) is classified as a nonlinear system. Equations (1.66) and (1.67) can be combined into a single condition as

$$T\{\alpha_1 x_1 + \alpha_2 x_2\} = \alpha_1 y_1 + \alpha_2 y_2 \tag{1.68}$$

where  $\alpha_1$  and  $\alpha_2$  are arbitrary scalars. Equation (1.68) is known as the *superposition* property. Examples of linear systems are the resistor [Eq. (1.61)] and the capacitor [Eq. (1.62)]. Examples of nonlinear systems are

$$y = x^2 \tag{1.69}$$

$$y = \cos x \tag{1.70}$$

Note that a consequence of the homogeneity (or scaling) property [Eq. (1.67)] of linear systems is that a zero input yields a zero output. This follows readily by setting  $\alpha = 0$  in Eq. (1.67). This is another important property of linear systems.

#### F. Time-Invariant and Time-Varying Systems:

A system is called *time-invariant* if a time shift (delay or advance) in the input signal causes the same time shift in the output signal. Thus, for a continuous-time system, the system is time-invariant if

$$\mathbf{T}\{x(t-\tau)\} = y(t-\tau) \tag{1.71}$$

for any real value of  $\tau$ . For a discrete-time system, the system is time-invariant (or shift-invariant) if

$$T\{x[n-k]\} = y[n-k]$$
 (1.72)

for any integer k. A system which does not satisfy Eq. (1.71) (continuous-time system) or Eq. (1.72) (discrete-time system) is called a *time-varying* system. To check a system for time-invariance, we can compare the shifted output with the output produced by the shifted input (Probs. 1.33 to 1.39).

#### G. Linear Time-Invariant Systems

If the system is linear and also time-invariant, then it is called a *linear time-invariant* (LTI) system.

#### H. Stable Systems:

A system is bounded-input/bounded-output (BIBO) stable if for any bounded input x defined by

$$|x| \le k_1 \tag{1.73}$$

the corresponding output y is also bounded defined by

$$|y| \le k_2 \tag{1.74}$$

where  $k_1$  and  $k_2$  are finite real constants. Note that there are many other definitions of stability. (See Chap. 7.)

#### I. Feedback Systems:

A special class of systems of great importance consists of systems having *feedback*. In a *feedback system*, the output signal is fed back and added to the input to the system as shown in Fig. 1-16.

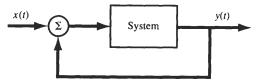


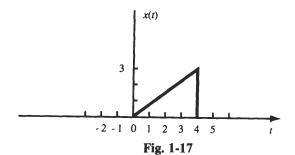
Fig. 1-16 Feedback system.

## **Solved Problems**

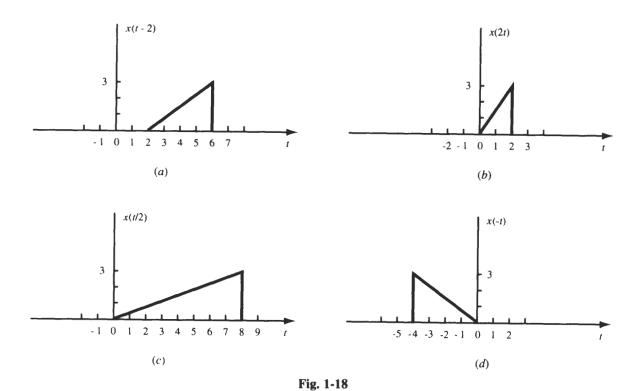
#### SIGNALS AND CLASSIFICATION OF SIGNALS

1.1. A continuous-time signal x(t) is shown in Fig. 1-17. Sketch and label each of the following signals.

(a) 
$$x(t-2)$$
; (b)  $x(2t)$ ; (c)  $x(t/2)$ ; (d)  $x(-t)$ 

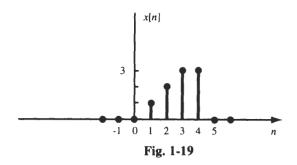


- (a) x(t-2) is sketched in Fig. 1-18(a).
- (b) x(2t) is sketched in Fig. 1-18(b).
- (c) x(t/2) is sketched in Fig. 1-18(c).
- (d) x(-t) is sketched in Fig. 1-18(d).

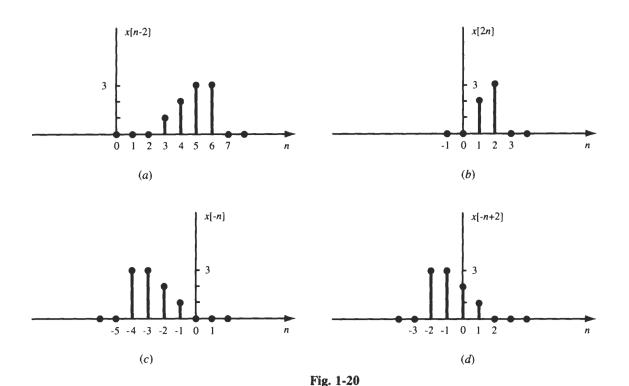


1.2. A discrete-time signal x[n] is shown in Fig. 1-19. Sketch and label each of the following signals.

(a) 
$$x[n-2]$$
; (b)  $x[2n]$ ; (c)  $x[-n]$ ; (d)  $x[-n+2]$ 



- (a) x[n-2] is sketched in Fig. 1-20(a).
- (b) x[2n] is sketched in Fig. 1-20(b).
- (c) x[-n] is sketched in Fig. 1-20(c).
- (d) x[-n+2] is sketched in Fig. 1-20(d).



#### 1.3. Given the continuous-time signal specified by

$$x(t) = \begin{cases} 1 - |t| & -1 \le t \le 1 \\ 0 & \text{otherwise} \end{cases}$$

determine the resultant discrete-time sequence obtained by uniform sampling of x(t) with a sampling interval of (a) 0.25 s, (b) 0.5 s, and (c) 1.0 s.

It is easier to take the graphical approach for this problem. The signal x(t) is plotted in Fig. 1-21(a). Figures 1-21(b) to (d) give plots of the resultant sampled sequences obtained for the three specified sampling intervals.

(a)  $T_s = 0.25$  s. From Fig. 1-21(b) we obtain

$$x[n] = \{\dots, 0, 0.25, 0.5, 0.75, 1, 0.75, 0.5, 0.25, 0, \dots\}$$

(b)  $T_s = 0.5$  s. From Fig. 1-21(c) we obtain

$$x[n] = \{\dots, 0, 0.5, 1, 0.5, 0, \dots\}$$

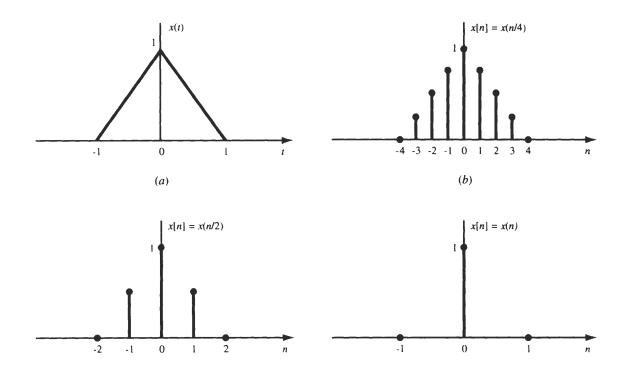


Fig. 1-21

(d)

(c)  $T_s = 1$  s. From Fig. 1-21(d) we obtain

(c)

$$x[n] = \{\ldots, 0, 1, 0, \ldots\} = \delta[n]$$

1.4. Using the discrete-time signals  $x_1[n]$  and  $x_2[n]$  shown in Fig. 1-22, represent each of the following signals by a graph and by a sequence of numbers.

(a) 
$$y_1[n] = x_1[n] + x_2[n]$$
; (b)  $y_2[n] = 2x_1[n]$ ; (c)  $y_3[n] = x_1[n]x_2[n]$ 

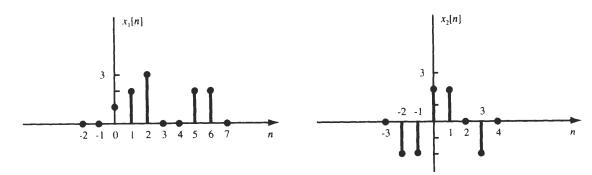


Fig. 1-22

(a)  $y_1[n]$  is sketched in Fig. 1-23(a). From Fig. 1-23(a) we obtain

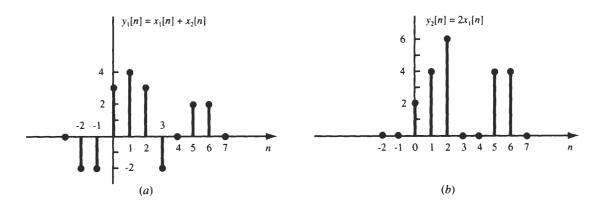
$$y_1[n] = \{..., 0, -2, -2, 3, 4, 3, -2, 0, 2, 2, 0, ...\}$$

(b)  $y_2[n]$  is sketched in Fig. 1-23(b). From Fig. 1-23(b) we obtain

$$y_2[n] = \{\dots, 0, 2, 4, 6, 0, 0, 4, 4, 0, \dots\}$$

(c)  $y_3[n]$  is sketched in Fig. 1-23(c). From Fig. 1-23(c) we obtain

$$y_3[n] = \{\ldots, 0, 2, 4, 0, \ldots\}$$



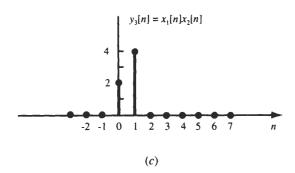


Fig. 1-23

1.5. Sketch and label the even and odd components of the signals shown in Fig. 1-24.

Using Eqs. (1.5) and (1.6), the even and odd components of the signals shown in Fig. 1-24 are sketched in Fig. 1-25.

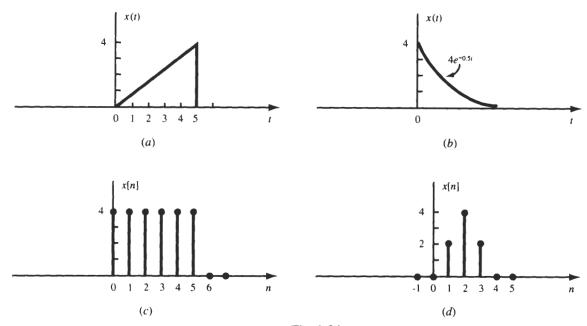


Fig. 1-24

**1.6.** Find the even and odd components of  $x(t) = e^{jt}$ .

Let  $x_e(t)$  and  $x_o(t)$  be the even and odd components of  $e^{jt}$ , respectively.

$$e^{jt} = x_e(t) + x_o(t)$$

From Eqs. (1.5) and (1.6) and using Euler's formula, we obtain

$$x_a(t) = \frac{1}{2}(e^{jt} + e^{-jt}) = \cos t$$

$$x_o(t) = \frac{1}{2}(e^{jt} - e^{-jt}) = j \sin t$$

1.7. Show that the product of two even signals or of two odd signals is an even signal and that the product of an even and an odd signal is an odd signal.

Let  $x(t) = x_1(t)x_2(t)$ . If  $x_1(t)$  and  $x_2(t)$  are both even, then

$$x(-t) = x_1(-t)x_2(-t) = x_1(t)x_2(t) = x(t)$$

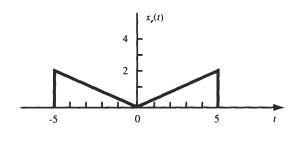
and x(t) is even. If  $x_1(t)$  and  $x_2(t)$  are both odd, then

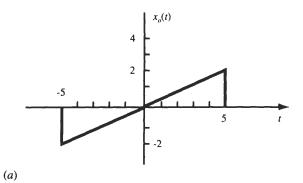
$$x(-t) = x_1(-t)x_2(-t) = -x_1(t)[-x_2(t)] = x_1(t)x_2(t) = x(t)$$

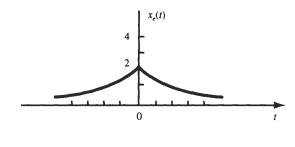
and x(t) is even. If  $x_1(t)$  is even and  $x_2(t)$  is odd, then

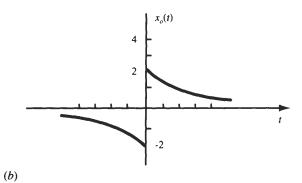
$$x(-t) = x_1(-t)x_2(-t) = x_1(t)[-x_2(t)] = -x_1(t)x_2(t) = -x(t)$$

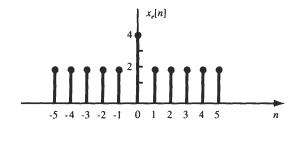
and x(t) is odd. Note that in the above proof, variable t represents either a continuous or a discrete variable.

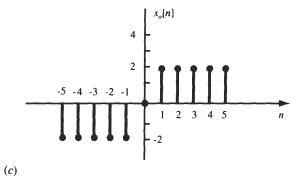


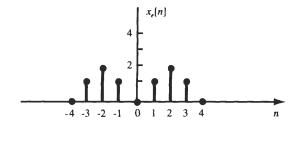


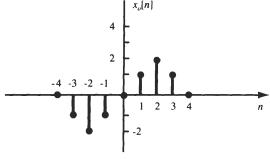












(d)

Fig. 1-25

#### 1.8. Show that

(a) If x(t) and x[n] are even, then

$$\int_{-a}^{a} x(t) dt = 2 \int_{0}^{a} x(t) dt$$
 (1.75a)

$$\sum_{n=-k}^{k} x[n] = x[0] + 2\sum_{n=1}^{k} x[n]$$
 (1.75b)

(b) If x(t) and x[n] are odd, then

$$x(0) = 0$$
 and  $x[0] = 0$  (1.76)

$$\int_{-a}^{a} x(t) dt = 0 \quad \text{and} \quad \sum_{n=-k}^{k} x[n] = 0$$
 (1.77)

(a) We can write

$$\int_{-a}^{a} x(t) dt = \int_{-a}^{0} x(t) dt + \int_{0}^{a} x(t) dt$$

Letting  $t = -\lambda$  in the first integral on the right-hand side, we get

$$\int_{-a}^{0} x(t) dt = \int_{a}^{0} x(-\lambda)(-d\lambda) = \int_{0}^{a} x(-\lambda) d\lambda$$

Since x(t) is even, that is,  $x(-\lambda) = x(\lambda)$ , we have

$$\int_0^a x(-\lambda) d\lambda = \int_0^a x(\lambda) d\lambda = \int_0^a x(t) dt$$

Hence,

$$\int_{-a}^{a} x(t) dt = \int_{0}^{a} x(t) dt + \int_{0}^{a} x(t) dt = 2 \int_{0}^{a} x(t) dt$$

Similarly,

$$\sum_{n=-k}^{k} x[n] = \sum_{n=-k}^{-1} x[n] + x[0] + \sum_{n=1}^{k} x[n]$$

Letting n = -m in the first term on the right-hand side, we get

$$\sum_{n=-k}^{-1} x[n] = \sum_{m=1}^{k} x[-m]$$

Since x[n] is even, that is, x[-m] = x[m], we have

$$\sum_{m=1}^{k} x[-m] = \sum_{m=1}^{k} x[m] = \sum_{n=1}^{k} x[n]$$

Hence,

$$\sum_{n=-k}^{k} x[n] = \sum_{n=1}^{k} x[n] + x[0] + \sum_{n=1}^{k} x[n] = x[0] + 2\sum_{n=1}^{k} x[n]$$

(b) Since x(t) and x[n] are odd, that is, x(-t) = -x(t) and x[-n] = -x[n], we have

$$x(-0) = -x(0)$$
 and  $x[-0] = -x[0]$ 

Hence,

$$x(-0) = x(0) = -x(0) \Rightarrow x(0) = 0$$
  
 $x[-0] = x[0] = -x[0] \Rightarrow x[0] = 0$ 

Similarly,

$$\int_{-a}^{a} x(t) dt = \int_{-a}^{0} x(t) dt + \int_{0}^{a} x(t) dt = \int_{0}^{a} x(-\lambda) d\lambda + \int_{0}^{a} x(t) dt$$
$$= -\int_{0}^{a} x(\lambda) d\lambda + \int_{0}^{a} x(t) dt = -\int_{0}^{a} x(t) dt + \int_{0}^{a} x(t) dt = 0$$

and

$$\sum_{n=-k}^{k} x[n] = \sum_{n=-k}^{-1} x[n] + x[0] + \sum_{n=1}^{k} x[n] = \sum_{m=1}^{k} x[-m] + x[0] + \sum_{n=1}^{k} x[n]$$

$$= -\sum_{m=1}^{k} x[m] + x[0] + \sum_{n=1}^{k} x[n] = -\sum_{n=1}^{k} x[n] + x[0] + \sum_{n=1}^{k} x[n]$$

$$= x[0] = 0$$

in view of Eq. (1.76).

#### 1.9. Show that the complex exponential signal

$$x(t) = e^{j\omega_0 t}$$

is periodic and that its fundamental period is  $2\pi/\omega_0$ .

By Eq. (1.7), x(t) will be periodic if

$$e^{j\omega_0(t+T)} = e^{j\omega_0t}$$

Since

$$e^{j\omega_0(t+T)} = e^{j\omega_0t}e^{j\omega_0T}$$

we must have

$$e^{j\omega_0 T} = 1 \tag{1.78}$$

If  $\omega_0 = 0$ , then x(t) = 1, which is periodic for any value of T. If  $\omega_0 \neq 0$ , Eq. (1.78) holds if

$$\omega_0 T = m2\pi$$
 or  $T = m\frac{2\pi}{\omega_0}$   $m = positive integer$ 

Thus, the fundamental period  $T_0$ , the smallest positive T, of x(t) is given by  $2\pi/\omega_0$ .

#### 1.10. Show that the sinusoidal signal

$$x(t) = \cos(\omega_0 t + \theta)$$

is periodic and that its fundamental period is  $2\pi/\omega_0$ .

The sinusoidal signal x(t) will be periodic if

$$\cos[\omega_0(t+T)+\theta] = \cos(\omega_0 t + \theta)$$

We note that

$$\cos[\omega_0(t+T)+\theta] = \cos[\omega_0 t + \theta + \omega_0 T] = \cos(\omega_0 t + \theta)$$

if

$$\omega_0 T = m2\pi$$
 or  $T = m\frac{2\pi}{\omega_0}$   $m = positive integer$ 

Thus, the fundamental period  $T_0$  of x(t) is given by  $2\pi/\omega_0$ .

#### 1.11. Show that the complex exponential sequence

$$x[n] = e^{j\Omega_0 n}$$

is periodic only if  $\Omega_0/2\pi$  is a rational number.

By Eq. (1.9), x[n] will be periodic if

$$\rho^{j\Omega_0(n+N)} = \rho^{j\Omega_0n}\rho^{j\Omega_0N} = \rho^{j\Omega_0n}$$

or

$$e^{j\Omega_0 N} = 1 \tag{1.79}$$

Equation (1.79) holds only if

$$\Omega_0 N = m2\pi$$
  $m = positive integer$ 

or

$$\frac{\Omega_0}{2\pi} = \frac{m}{N} = \text{rational number} \tag{1.80}$$

Thus, x[n] is periodic only if  $\Omega_0/2\pi$  is a rational number.

#### **1.12.** Let x(t) be the complex exponential signal

$$x(t) = e^{j\omega_0 t}$$

with radian frequency  $\omega_0$  and fundamental period  $T_0 = 2\pi/\omega_0$ . Consider the discrete-time sequence x[n] obtained by uniform sampling of x(t) with sampling interval  $T_s$ . That is,

$$x[n] = x(nT_s) = e^{j\omega_0 nT_s}$$

Find the condition on the value of  $T_s$  so that x[n] is periodic.

If x[n] is periodic with fundamental period  $N_0$ , then

$$e^{j\omega_0(n+N_0)T_s} = e^{j\omega_0nT_s}e^{j\omega_0N_0T_s} = e^{j\omega_0nT_s}$$

Thus, we must have

$$e^{j\omega_0 N_0 T_s} = 1 \Rightarrow \omega_0 N_0 T_s = \frac{2\pi}{T_0} N_0 T_s = m2\pi$$
  $m = \text{positive integer}$ 

or

$$\frac{T_s}{T_0} = \frac{m}{N_0} = \text{rational number} \tag{1.81}$$

Thus x[n] is periodic if the ratio  $T_s/T_0$  of the sampling interval and the fundamental period of x(t) is a rational number.

Note that the above condition is also true for sinusoidal signals  $x(t) = \cos(\omega_0 t + \theta)$ .

#### 1.13. Consider the sinusoidal signal

$$x(t) = \cos 15t$$

- (a) Find the value of sampling interval  $T_s$  such that  $x[n] = x(nT_s)$  is a periodic sequence.
- (b) Find the fundamental period of  $x[n] = x(nT_s)$  if  $T_s = 0.1\pi$  seconds.
- (a) The fundamental period of x(t) is  $T_0 = 2\pi/\omega_0 = 2\pi/15$ . By Eq. (1.81),  $x[n] = x(nT_s)$  is periodic if

$$\frac{T_s}{T_0} = \frac{T_s}{2\pi/15} = \frac{m}{N_0} \tag{1.82}$$

where m and  $N_0$  are positive integers. Thus, the required value of  $T_s$  is given by

$$T_{s} = \frac{m}{N_{0}} T_{0} = \frac{m}{N_{0}} \frac{2\pi}{15} \tag{1.83}$$

(b) Substituting  $T_s = 0.1\pi = \pi/10$  in Eq. (1.82), we have

$$\frac{T_s}{T_0} = \frac{\pi/10}{2\pi/15} = \frac{15}{20} = \frac{3}{4}$$

Thus,  $x[n] = x(nT_s)$  is periodic. By Eq. (1.82)

$$N_0 = m \frac{T_0}{T_s} = m \frac{4}{3}$$

The smallest positive integer  $N_0$  is obtained with m = 3. Thus, the fundamental period of  $x[n] = x(0.1\pi n)$  is  $N_0 = 4$ .

**1.14.** Let  $x_1(t)$  and  $x_2(t)$  be periodic signals with fundamental periods  $T_1$  and  $T_2$ , respectively. Under what conditions is the sum  $x(t) = x_1(t) + x_2(t)$  periodic, and what is the fundamental period of x(t) if it is periodic?

Since  $x_1(t)$  and  $x_2(t)$  are periodic with fundamental periods  $T_1$  and  $T_2$ , respectively, we have

$$x_1(t) = x_1(t+T_1) = x_1(t+mT_1)$$
  $m = positive integer$   
 $x_2(t) = x_2(t+T_2) = x_2(t+kT_2)$   $k = positive integer$ 

Thus,

$$x(t) = x_1(t + mT_1) + x_2(t + kT_2)$$

In order for x(t) to be periodic with period T, one needs

$$x(t+T) = x_1(t+T) + x_2(t+T) = x_1(t+mT_1) + x_2(t+kT_2)$$

Thus, we must have

$$mT_1 = kT_2 = T (1.84)$$

or

$$\frac{T_1}{T_2} = \frac{k}{m} = \text{rational number} \tag{1.85}$$

In other words, the sum of two periodic signals is periodic only if the ratio of their respective periods can be expressed as a rational number. Then the fundamental period is the least

common multiple of  $T_1$  and  $T_2$ , and it is given by Eq. (1.84) if the integers m and k are relative prime. If the ratio  $T_1/T_2$  is an irrational number, then the signals  $x_1(t)$  and  $x_2(t)$  do not have a common period and x(t) cannot be periodic.

1.15. Let  $x_1[n]$  and  $x_2[n]$  be periodic sequences with fundamental periods  $N_1$  and  $N_2$ , respectively. Under what conditions is the sum  $x[n] = x_1[n] + x_2[n]$  periodic, and what is the fundamental period of x[n] if it is periodic?

Since  $x_1[n]$  and  $x_2[n]$  are periodic with fundamental periods  $N_1$  and  $N_2$ , respectively, we have

$$x_1[n] = x_1[n + N_1] = x_1[n + mN_1]$$
  $m = \text{positive integer}$   
 $x_2[n] = x_2[n + N_2] = x_2[n + kN_2]$   $k = \text{positive integer}$ 

Thus,

$$x[n] = x_1[n + mN_1] + x_2[n + kN_2]$$

In order for x[n] to be periodic with period N, one needs

$$x[n+N] = x_1[n+N] + x_2[n+N] = x_1[n+mN_1] + x_2[n+kN_2]$$

Thus, we must have

$$mN_1 = kN_2 = N \tag{1.86}$$

Since we can always find integers m and k to satisfy Eq. (1.86), it follows that the sum of two periodic sequences is also periodic and its fundamental period is the least common multiple of  $N_1$  and  $N_2$ .

**1.16.** Determine whether or not each of the following signals is periodic. If a signal is periodic, determine its fundamental period.

(a) 
$$x(t) = \cos\left(t + \frac{\pi}{4}\right)$$
 (b)  $x(t) = \sin\frac{2\pi}{3}t$   
(c)  $x(t) = \cos\frac{\pi}{3}t + \sin\frac{\pi}{4}t$  (d)  $x(t) = \cos t + \sin\sqrt{2}t$   
(e)  $x(t) = \sin^2 t$  (f)  $x(t) = e^{i[(\pi/2)t - 1]}$   
(g)  $x[n] = e^{i(\pi/4)n}$  (h)  $x[n] = \cos\frac{1}{4}n$ 

(c) 
$$x(t) = \cos \frac{\pi}{3}t + \sin \frac{\pi}{4}t$$
 (d)  $x(t) = \cos t + \sin \sqrt{2}t$ 

(e) 
$$x(t) = \sin^2 t$$
 (f)  $x(t) = e^{i[(\pi/2)t - 1]}$ 

(g) 
$$x[n] = e^{j(\pi/4)n}$$
 (h)  $x[n] = \cos \frac{1}{4}n$ 

(i) 
$$x[n] = \cos \frac{\pi}{3}n + \sin \frac{\pi}{4}n$$
 (j)  $x[n] = \cos^2 \frac{\pi}{8}n$ 

(a) 
$$x(t) = \cos\left(t + \frac{\pi}{4}\right) = \cos\left(\omega_0 t + \frac{\pi}{4}\right) \longrightarrow \omega_0 = 1$$

x(t) is periodic with fundamental period  $T_0 = 2\pi/\omega_0 = 2\pi$ .

(b) 
$$x(t) = \sin \frac{2\pi}{3}t \longrightarrow \omega_0 = \frac{2\pi}{3}$$

x(t) is periodic with fundamental period  $T_0 = 2\pi/\omega_0 = 3$ .

(c) 
$$x(t) = \cos \frac{\pi}{3}t + \sin \frac{\pi}{4}t = x_1(t) + x_2(t)$$

where  $x_1(t) = \cos(\pi/3)t = \cos \omega_1 t$  is periodic with  $T_1 = 2\pi/\omega_1 = 6$  and  $x_2(t) =$  $\sin(\pi/4)t = \sin \omega_2 t$  is periodic with  $T_2 = 2\pi/\omega_2 = 8$ . Since  $T_1/T_2 = \frac{6}{8} = \frac{3}{4}$  is a rational number, x(t) is periodic with fundamental period  $T_0 = 4T_1 = 3T_2 = 24$ .

- (d)  $x(t) = \cos t + \sin \sqrt{2} t = x_1(t) + x_2(t)$ where  $x_1(t) = \cos t = \cos \omega_1 t$  is periodic with  $T_1 = 2\pi/\omega_1 = 2\pi$  and  $x_2(t) = \sin \sqrt{2} t = \sin \omega_2 t$  is periodic with  $T_2 = 2\pi/\omega_2 = \sqrt{2} \pi$ . Since  $T_1/T_2 = \sqrt{2}$  is an irrational number, x(t) is nonperiodic.
- (e) Using the trigonometric identity  $\sin^2 \theta = \frac{1}{2}(1 \cos 2\theta)$ , we can write

$$x(t) = \sin^2 t = \frac{1}{2} - \frac{1}{2}\cos 2t = x_1(t) + x_2(t)$$

where  $x_1(t) = \frac{1}{2}$  is a dc signal with an arbitrary period and  $x_2(t) = -\frac{1}{2}\cos 2t = -\frac{1}{2}\cos \omega_2 t$  is periodic with  $T_2 = 2\pi/\omega_2 = \pi$ . Thus, x(t) is periodic with fundamental period  $T_0 = \pi$ .

(f) 
$$x(t) = e^{j[(\pi/2)t - 1]} = e^{-j}e^{j(\pi/2)t} = e^{-j}e^{j\omega_0 t} \longrightarrow \omega_0 = \frac{\pi}{2}$$

x(t) is periodic with fundamental period  $T_0 = 2\pi/\omega_0 = 4$ .

(g) 
$$x[n] = e^{j(\pi/4)n} = e^{j\Omega_0 n} \longrightarrow \Omega_0 = \frac{\pi}{4}$$

Since  $\Omega_0/2\pi = \frac{1}{8}$  is a rational number, x[n] is periodic, and by Eq. (1.55) the fundamental period is  $N_0 = 8$ .

(h)  $x[n] = \cos \frac{1}{4}n = \cos \Omega_0 n \longrightarrow \Omega_0 = \frac{1}{4}$ 

Since  $\Omega_0/2\pi = 1/8\pi$  is not a rational number, x[n] is nonperiodic.

(i) 
$$x[n] = \cos \frac{\pi}{3}n + \sin \frac{\pi}{4}n = x_1[n] + x_2[n]$$

where

$$x_1[n] = \cos \frac{\pi}{3} n = \cos \Omega_1 n \longrightarrow \Omega_1 = \frac{\pi}{3}$$

$$x_2[n] = \sin\frac{\pi}{4}n = \cos\Omega_2 n \longrightarrow \Omega_2 = \frac{\pi}{4}$$

Since  $\Omega_1/2\pi = \frac{1}{6}$  (= rational number),  $x_1[n]$  is periodic with fundamental period  $N_1 = 6$ , and since  $\Omega_2/2\pi = \frac{1}{8}$  (= rational number),  $x_2[n]$  is periodic with fundamental period  $N_2 = 8$ . Thus, from the result of Prob. 1.15, x[n] is periodic and its fundamental period is given by the least common multiple of 6 and 8, that is,  $N_0 = 24$ .

(j) Using the trigonometric identity  $\cos^2 \theta = \frac{1}{2}(1 + \cos 2\theta)$ , we can write

$$x[n] = \cos^2 \frac{\pi}{8}n = \frac{1}{2} + \frac{1}{2}\cos \frac{\pi}{4}n = x_1[n] + x_2[n]$$

where  $x_1[n] = \frac{1}{2} = \frac{1}{2}(1)^n$  is periodic with fundamental period  $N_1 = 1$  and  $x_2[n] = \frac{1}{2}\cos(\pi/4)n = \frac{1}{2}\cos\Omega_2 n \longrightarrow \Omega_2 = \pi/4$ . Since  $\Omega_2/2\pi = \frac{1}{8}$  (= rational number),  $x_2[n]$  is periodic with fundamental period  $N_2 = 8$ . Thus, x[n] is periodic with fundamental period  $N_0 = 8$  (the least common multiple of  $N_1$  and  $N_2$ ).

**1.17.** Show that if x(t+T) = x(t), then

$$\int_{\alpha}^{\beta} x(t) dt = \int_{\alpha+T}^{\beta+T} x(t) dt \qquad (1.87)$$

$$\int_{0}^{T} x(t) dt = \int_{a}^{a+T} x(t) dt$$
 (1.88)

for any real  $\alpha$ ,  $\beta$ , and a.

If x(t + T) = x(t), then letting  $t = \tau - T$ , we have

$$x(\tau - T + T) = x(\tau) = x(\tau - T)$$

and

$$\int_{\alpha}^{\beta} x(t) dt = \int_{\alpha+T}^{\beta+T} x(\tau-T) d\tau = \int_{\alpha+T}^{\beta+T} x(\tau) d\tau = \int_{\alpha+T}^{\beta+T} x(t) dt$$

Next, the right-hand side of Eq. (1.88) can be written as

$$\int_{a}^{a+T} x(t) dt = \int_{a}^{0} x(t) dt + \int_{0}^{a+T} x(t) dt$$

By Eq. (1.87) we have

$$\int_{a}^{0} x(t) dt = \int_{a+T}^{T} x(t) dt$$

Thus,

$$\int_{a}^{a+T} x(t) dt = \int_{a+T}^{T} x(t) dt + \int_{0}^{a+T} x(t) dt$$
$$= \int_{0}^{a+T} x(t) dt + \int_{a+T}^{T} x(t) dt = \int_{0}^{T} x(t) dt$$

**1.18.** Show that if x(t) is periodic with fundamental period  $T_0$ , then the normalized average power P of x(t) defined by Eq. (1.15) is the same as the average power of x(t) over any interval of length  $T_0$ , that is,

$$P = \frac{1}{T_0} \int_0^{T_0} |x(t)|^2 dt \tag{1.89}$$

By Eq. (1.15)

$$P = \lim_{T \to \infty} \frac{1}{T} \int_{-T/2}^{T/2} |x(t)|^2 dt$$

Allowing the limit to be taken in a manner such that T is an integral multiple of the fundamental period,  $T = kT_0$ , the total normalized energy content of x(t) over an interval of length T is k times the normalized energy content over one period. Then

$$P = \lim_{k \to \infty} \left[ \frac{1}{kT_0} k \int_0^{T_0} |x(t)|^2 dt \right] = \frac{1}{T_0} \int_0^{T_0} |x(t)|^2 dt$$

1.19. The following equalities are used on many occasions in this text. Prove their validity.

$$(a) \quad \sum_{n=0}^{N-1} \alpha^n = \begin{cases} \frac{1-\alpha^N}{1-\alpha} & \alpha \neq 1\\ N & \alpha = 1 \end{cases}$$
 (1.90)

(b) 
$$\sum_{n=0}^{\infty} \alpha^n = \frac{1}{1-\alpha}$$
  $|\alpha| < 1$  (1.91)

(c) 
$$\sum_{n=k}^{\infty} \alpha^n = \frac{\alpha^k}{1-\alpha} \qquad |\alpha| < 1$$
 (1.92)

$$(d) \quad \sum_{n=0}^{\infty} n\alpha^n = \frac{\alpha}{\left(1-\alpha\right)^2} \qquad |\alpha| < 1 \tag{1.93}$$

(a) Let

$$S = \sum_{n=0}^{N-1} \alpha^n = 1 + \alpha + \alpha^2 + \dots + \alpha^{N-1}$$
 (1.94)

Then

$$\alpha S = \alpha \sum_{n=0}^{N-1} \alpha^n = \alpha + \alpha^2 + \alpha^3 + \dots + \alpha^N$$
 (1.95)

Subtracting Eq. (1.95) from Eq. (1.94), we obtain

$$(1-\alpha)S=1-\alpha^N$$

Hence if  $\alpha \neq 1$ , we have

$$S = \sum_{n=0}^{N-1} \alpha^n = \frac{1 - \alpha^N}{1 - \alpha}$$
 (1.96)

If  $\alpha = 1$ , then by Eq. (1.94)

$$\sum_{n=0}^{N-1} \alpha^n = 1 + 1 + 1 + \dots + 1 = N$$

(b) For  $|\alpha| < 1$ ,  $\lim_{N \to \infty} \alpha^N = 0$ . Then by Eq. (1.96) we obtain

$$\sum_{n=0}^{\infty} \alpha^n = \lim_{N \to \infty} \sum_{n=0}^{N-1} \alpha^n = \lim_{N \to \infty} \frac{1 - \alpha^N}{1 - \alpha} = \frac{1}{1 - \alpha}$$

(c) Using Eq. (1.91), we obtain

$$\sum_{n=k}^{\infty} \alpha^n = \alpha^k + \alpha^{k+1} + \alpha^{k+2} + \cdots$$

$$= \alpha^k (1 + \alpha + \alpha^2 + \cdots) = \alpha^k \sum_{n=0}^{\infty} \alpha^n = \frac{\alpha^k}{1 - \alpha}$$

(d) Taking the derivative of both sides of Eq. (1.91) with respect to  $\alpha$ , we have

$$\frac{d}{d\alpha}\left(\sum_{n=0}^{\infty}\alpha^{n}\right) = \frac{d}{d\alpha}\left(\frac{1}{1-\alpha}\right) = \frac{1}{\left(1-\alpha\right)^{2}}$$

and

$$\frac{d}{d\alpha}\left(\sum_{n=0}^{\infty}\alpha^{n}\right) = \sum_{n=0}^{\infty}\frac{d}{d\alpha}\alpha^{n} = \sum_{n=0}^{\infty}n\alpha^{n-1} = \frac{1}{\alpha}\sum_{n=0}^{\infty}n\alpha^{n}$$

Hence,

$$\frac{1}{\alpha} \sum_{n=0}^{\infty} n \alpha^n = \frac{1}{(1-\alpha)^2} \quad \text{or} \quad \sum_{n=0}^{\infty} n \alpha^n = \frac{\alpha}{(1-\alpha)^2}$$

1.20. Determine whether the following signals are energy signals, power signals, or neither.

(a) 
$$x(t) = e^{-at}u(t)$$
,  $a > 0$ 

(b) 
$$x(t) = A\cos(\omega_0 t + \theta)$$

(c) 
$$x(t) = tu(t)$$

(d) 
$$x[n] = (-0.5)^n u[n]$$

(e) 
$$x[n] = u[n]$$

$$(f) x[n] = 2e^{j3n}$$

(a) 
$$E = \int_{-\infty}^{\infty} |x(t)|^2 dt = \int_{0}^{\infty} e^{-2at} dt = \frac{1}{2a} < \infty$$

Thus, x(t) is an energy signal.

(b) The sinusoidal signal x(t) is periodic with  $T_0 = 2\pi/\omega_0$ . Then by the result from Prob. 1.18, the average power of x(t) is

$$P = \frac{1}{T_0} \int_0^{T_0} [x(t)]^2 dt = \frac{\omega_0}{2\pi} \int_0^{2\pi/\omega_0} A^2 \cos^2(\omega_0 t + \theta) dt$$
$$= \frac{A^2 \omega_0}{2\pi} \int_0^{2\pi/\omega_0} \frac{1}{2} [1 + \cos(2\omega_0 t + 2\theta)] dt = \frac{A^2}{2} < \infty$$

Thus, x(t) is a power signal. Note that periodic signals are, in general, power signals.

(c) 
$$E = \lim_{T \to \infty} \int_{-T/2}^{T/2} |x(t)|^2 dt = \lim_{T \to \infty} \int_0^{T/2} t^2 dt = \lim_{T \to \infty} \frac{(T/2)^3}{3} = \infty$$

$$P = \lim_{T \to \infty} \frac{1}{T} \int_{-T/2}^{T/2} |x(t)|^2 dt = \lim_{T \to \infty} \frac{1}{T} \int_0^{T/2} t^2 dt = \lim_{T \to \infty} \frac{1}{T} \frac{(T/2)^3}{3} = \infty$$

Thus, x(t) is neither an energy signal nor a power signal.

(d) By definition (1.16) and using Eq. (1.91), we obtain

$$E = \sum_{n = -\infty}^{\infty} |x[n]|^2 = \sum_{n = 0}^{\infty} 0.25^n = \frac{1}{1 - 0.25} = \frac{4}{3} < \infty$$

Thus, x[n] is an energy signal.

(e) By definition (1.17)

$$P = \lim_{N \to \infty} \frac{1}{2N+1} \sum_{n=-N}^{N} |x[n]|^{2}$$

$$= \lim_{N \to \infty} \frac{1}{2N+1} \sum_{n=0}^{N} 1^{2} = \lim_{N \to \infty} \frac{1}{2N+1} (N+1) = \frac{1}{2} < \infty$$

Thus, x[n] is a power signal.

(f) Since  $|x[n]| = |2e^{j3n}| = 2|e^{j3n}| = 2$ ,

$$P = \lim_{N \to \infty} \frac{1}{2N+1} \sum_{n=-N}^{N} |x[n]|^2 = \lim_{N \to \infty} \frac{1}{2N+1} \sum_{n=-N}^{N} 2^2$$
$$= \lim_{N \to \infty} \frac{1}{2N+1} 4(2N+1) = 4 < \infty$$

Thus, x[n] is a power signal.

#### **BASIC SIGNALS**

#### 1.21. Show that

$$u(-t) = \begin{cases} 0 & t > 0 \\ 1 & t < 0 \end{cases} \tag{1.97}$$

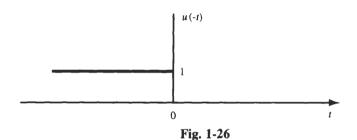
Let  $\tau = -t$ . Then by definition (1.18)

$$u(-t) = u(\tau) = \begin{cases} 1 & \tau > 0 \\ 0 & \tau < 0 \end{cases}$$

Since  $\tau > 0$  and  $\tau < 0$  imply, respectively, that t < 0 and t > 0, we obtain

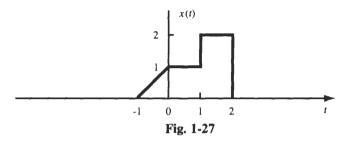
$$u(-t) = \begin{cases} 0 & t > 0 \\ 1 & t < 0 \end{cases}$$

which is shown in Fig. 1-26.



**1.22.** A continuous-time signal x(t) is shown in Fig. 1-27. Sketch and label each of the following signals.

(a) 
$$x(t)u(1-t)$$
; (b)  $x(t)[u(t)-u(t-1)]$ ; (c)  $x(t)\delta(t-\frac{3}{2})$ 



(a) By definition (1.19)

$$u(1-t) = \begin{cases} 1 & t < 1 \\ 0 & t > 1 \end{cases}$$

and x(t)u(1-t) is sketched in Fig. 1-28(a).

(b) By definitions (1.18) and (1.19)

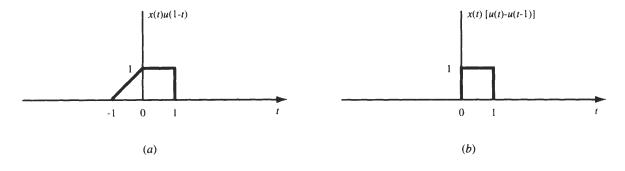
$$u(t) - u(t-1) = \begin{cases} 1 & 0 < t \le 1 \\ 0 & \text{otherwise} \end{cases}$$

and x(t)[u(t) - u(t-1)] is sketched in Fig. 1-28(b).

(c) By Eq. (1.26)

$$x(t)\delta(t-\frac{3}{2})=x(\frac{3}{2})\delta(t-\frac{3}{2})=2\delta(t-\frac{3}{2})$$

which is sketched in Fig. 1-28(c).



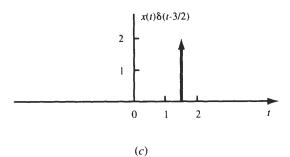
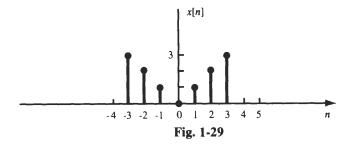


Fig. 1-28

1.23. A discrete-time signal x[n] is shown in Fig. 1-29. Sketch and label each of the following signals.

(a) 
$$x[n]u[1-n]$$
; (b)  $x[n]\{u[n+2]-u[n]\}$ ; (c)  $x[n]\delta[n-1]$ 



(a) By definition (1.44)

$$u[1-n] = \begin{cases} 1 & n \le 1 \\ 0 & n > 1 \end{cases}$$

and x[n]u[1-n] is sketched in Fig. 1-30(a).

(b) By definitions (1.43) and (1.44)

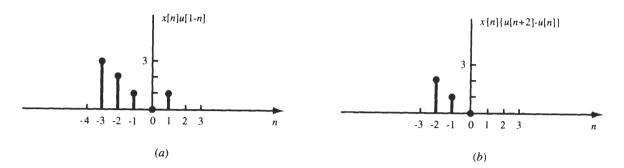
$$u[n+2] - u[n] = \begin{cases} 1 & -2 \le n < 0 \\ 0 & \text{otherwise} \end{cases}$$

and  $x[n]\{u[n+2]-u[n]\}$  is sketched in Fig. 1-30(b).

(c) By definition (1.48)

$$x[n]\delta[n-1] = x[1]\delta[n-1] = \delta[n-1] = \begin{cases} 1 & n=1 \\ 0 & n \neq 1 \end{cases}$$

which is sketched in Fig. 1-30(c).



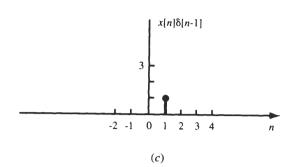


Fig. 1-30

**1.24.** The unit step function u(t) can be defined as a generalized function by the following relation:

$$\int_{-\infty}^{\infty} \phi(t)u(t) dt = \int_{0}^{\infty} \phi(t) dt \qquad (1.98)$$

where  $\phi(t)$  is a testing function which is integrable over  $0 < t < \infty$ . Using this definition, show that

$$u(t) = \begin{cases} 1 & t > 0 \\ 0 & t < 0 \end{cases}$$

Rewriting Eq. (1.98) as

$$\int_{-\infty}^{\infty} \phi(t)u(t) dt = \int_{-\infty}^{0} \phi(t)u(t) dt + \int_{0}^{\infty} \phi(t)u(t) dt = \int_{0}^{\infty} \phi(t) dt$$

we obtain

$$\int_{-\infty}^{0} \phi(t)u(t) dt = \int_{0}^{\infty} \phi(t)[1-u(t)] dt$$

This can be true only if

$$\int_{-\infty}^{0} \phi(t)u(t) dt = 0 \quad \text{and} \quad \int_{0}^{\infty} \phi(t)[1 - u(t)] dt = 0$$

These conditions imply that

$$\phi(t)u(t) = 0, t < 0$$
 and  $\phi(t)[1 - u(t)] = 0, t > 0$ 

Since  $\phi(t)$  is arbitrary, we have

$$u(t) = 0, t < 0$$
 and  $1 - u(t) = 0, t > 0$ 

that is,

$$u(t) = \begin{cases} 1 & t > 0 \\ 0 & t < 0 \end{cases}$$

**1.25.** Verify Eqs. (1.23) and (1.24), that is,

(a) 
$$\delta(at) = \frac{1}{|a|}\delta(t)$$
; (b)  $\delta(-t) = \delta(t)$ 

The proof will be based on the following equivalence property:

Let  $g_1(t)$  and  $g_2(t)$  be generalized functions. Then the equivalence property states that  $g_1(t) = g_2(t)$  if and only if

$$\int_{-\infty}^{\infty} \phi(t) g_1(t) dt = \int_{-\infty}^{\infty} \phi(t) g_2(t) dt$$
 (1.99)

for all suitably defined testing functions  $\phi(t)$ .

(a) With a change of variable,  $at = \tau$ , and hence  $t = \tau/a$ ,  $dt = (1/a) d\tau$ , we obtain the following equations:

If a > 0,

$$\int_{-\infty}^{\infty} \phi(t) \, \delta(at) \, dt = \frac{1}{a} \int_{-\infty}^{\infty} \phi\left(\frac{\tau}{a}\right) \delta(\tau) \, d\tau = \frac{1}{a} \phi\left(\frac{\tau}{a}\right) \bigg|_{\tau=0} = \frac{1}{|a|} \phi(0)$$

If a < 0,

$$\int_{-\infty}^{\infty} \phi(t) \delta(at) dt = \frac{1}{a} \int_{\infty}^{-\infty} \phi\left(\frac{\tau}{a}\right) \delta(\tau) d\tau = -\frac{1}{a} \int_{-\infty}^{\infty} \phi\left(\frac{\tau}{a}\right) \delta(\tau) d\tau$$
$$= -\frac{1}{a} \phi\left(\frac{\tau}{a}\right) \Big|_{\tau=0} = \frac{1}{|a|} \phi(0)$$

Thus, for any a

$$\int_{-\infty}^{\infty} \phi(t) \delta(at) dt = \frac{1}{|a|} \phi(0)$$

Now, using Eq. (1.20) for  $\phi(0)$ , we obtain

$$\int_{-\infty}^{\infty} \phi(t) \delta(at) dt = \frac{1}{|a|} \phi(0) = \frac{1}{|a|} \int_{-\infty}^{\infty} \phi(t) \delta(t) dt$$
$$= \int_{-\infty}^{\infty} \phi(t) \frac{1}{|a|} \delta(t) dt$$

for any  $\phi(t)$ . Then, by the equivalence property (1.99), we obtain

$$\delta(at) = \frac{1}{|a|}\delta(t)$$

(b) Setting a = -1 in the above equation, we obtain

$$\delta(-t) = \frac{1}{|-1|}\delta(t) = \delta(t)$$

which shows that  $\delta(t)$  is an even function.

**1.26.** (a) Verify Eq. (1.26):

$$x(t)\delta(t-t_0) = x(t_0)\delta(t-t_0)$$

if x(t) is continuous at  $t = t_0$ .

(b) Verify Eq. (1.25):

$$x(t)\delta(t) = x(0)\delta(t)$$

if x(t) is continuous at t = 0.

(a) If x(t) is continuous at  $t = t_0$ , then by definition (1.22) we have

$$\int_{-\infty}^{\infty} \phi(t) [x(t)\delta(t-t_0)] dt = \int_{-\infty}^{\infty} [\phi(t)x(t)] \delta(t-t_0) dt = \phi(t_0)x(t_0)$$

$$= x(t_0) \int_{-\infty}^{\infty} \phi(t) \delta(t-t_0) dt$$

$$= \int_{-\infty}^{\infty} \phi(t) [x(t_0)\delta(t-t_0)] dt$$

for all  $\phi(t)$  which are continuous at  $t = t_0$ . Hence, by the equivalence property (1.99) we conclude that

$$x(t)\delta(t-t_0)=x(t_0)\delta(t-t_0)$$

(b) Setting  $t_0 = 0$  in the above expression, we obtain

$$x(t)\delta(t) = x(0)\delta(t)$$

1.27. Show that

(a) 
$$t\delta(t) = 0$$

(b) 
$$\sin t \delta(t) = 0$$

(c) 
$$\cos t\delta(t-\pi) = -\delta(t-\pi)$$

Using Eqs. (1.25) and (1.26), we obtain

- (a)  $t\delta(t) = (0)\delta(t) = 0$
- (b)  $\sin t \delta(t) = (\sin 0)\delta(t) = (0)\delta(t) = 0$
- (c)  $\cos t\delta(t-\pi) = (\cos \pi)\delta(t-\pi) = (-1)\delta(t-\pi) = -\delta(t-\pi)$
- **1.28.** Verify Eq. (1.30):

$$\delta(t) = u'(t) = \frac{du(t)}{dt}$$

From Eq. (1.28) we have

$$\int_{-\infty}^{\infty} \phi(t) u'(t) dt = -\int_{-\infty}^{\infty} \phi'(t) u(t) dt$$
 (1.100)

where  $\phi(t)$  is a testing function which is continuous at t = 0 and vanishes outside some fixed interval. Thus,  $\phi'(t)$  exists and is integrable over  $0 < t < \infty$  and  $\phi(\infty) = 0$ . Then using Eq. (1.98) or definition (1.18), we have

$$\int_{-\infty}^{\infty} \phi(t)u'(t) dt = -\int_{0}^{\infty} \phi'(t) dt = -\phi(t) \Big|_{0}^{\infty} = -\left[\phi(\infty) - \phi(0)\right]$$
$$= \phi(0) = \int_{-\infty}^{\infty} \phi(t) \delta(t) dt$$

Since  $\phi(t)$  is arbitrary and by equivalence property (1.99), we conclude that

$$\delta(t) = u'(t) = \frac{du(t)}{dt}$$

**1.29.** Show that the following properties hold for the derivative of  $\delta(t)$ :

(a) 
$$\int_{-\infty}^{\infty} \phi(t)\delta'(t) dt = -\phi'(0) \qquad \text{where } \phi'(0) = \frac{d\phi(t)}{dt} \Big|_{t=0}$$
 (1.101)

$$(b) \quad t\delta'(t) = -\delta(t) \tag{1.102}$$

(a) Using Eqs. (1.28) and (1.20), we have

$$\int_{-\infty}^{\infty} \phi(t) \delta'(t) dt = -\int_{-\infty}^{\infty} \phi'(t) \delta(t) dt = -\phi'(0)$$

(b) Using Eqs. (1.101) and (1.20), we have

$$\int_{-\infty}^{\infty} \phi(t) [t\delta'(t)] dt = \int_{-\infty}^{\infty} [t\phi(t)] \delta'(t) dt = -\frac{d}{dt} [t\phi(t)] \Big|_{t=0}$$
$$= -[\phi(t) + t\phi'(t)]|_{t=0} = -\phi(0)$$
$$= -\int_{-\infty}^{\infty} \phi(t) \delta(t) dt = \int_{-\infty}^{\infty} \phi(t) [-\delta(t)] dt$$

Thus, by the equivalence property (1.99) we conclude that

$$t\delta'(t) = -\delta(t)$$

1.30. Evaluate the following integrals:

(a) 
$$\int_{-1}^{1} (3t^2 + 1)\delta(t) dt$$

$$(b) \quad \int_1^2 (3t^2+1)\delta(t)\,dt$$

(c) 
$$\int_{-\infty}^{\infty} (t^2 + \cos \pi t) \, \delta(t-1) \, dt$$

$$(d) \quad \int_{-\infty}^{\infty} e^{-t} \delta(2t-2) \, dt$$

(e) 
$$\int_{-\infty}^{\infty} e^{-t} \delta'(t) dt$$

(a) By Eq. (1.21), with a = -1 and b = 1, we have

$$\int_{-1}^{1} (3t^2 + 1) \delta(t) dt = (3t^2 + 1) \Big|_{t=0} = 1$$

(b) By Eq. (1.21), with a = 1 and b = 2, we have

$$\int_{1}^{2} (3t^{2} + 1)\delta(t) dt = 0$$

(c) By Eq. (1.22)

$$\int_{-\infty}^{\infty} (t^2 + \cos \pi t) \delta(t - 1) dt = (t^2 + \cos \pi t)|_{t=1}$$
$$= 1 + \cos \pi = 1 - 1 = 0$$

(d) Using Eqs. (1.22) and (1.23), we have

$$\int_{-\infty}^{\infty} e^{-t} \delta(2t - 2) dt = \int_{-\infty}^{\infty} e^{-t} \delta[2(t - 1)] dt$$

$$= \int_{-\infty}^{\infty} e^{-t} \frac{1}{|2|} \delta(t - 1) dt = \frac{1}{2} e^{-t} \Big|_{t = 1} = \frac{1}{2e}$$

(e) By Eq. (1.29)

$$\int_{-\infty}^{\infty} e^{-t} \delta'(t) dt = -\frac{d}{dt} (e^{-t}) \bigg|_{t=0} = e^{-t} |_{t=0} = 1$$

1.31. Find and sketch the first derivatives of the following signals:

(a) 
$$x(t) = u(t) - u(t-a), a > 0$$

(b) 
$$x(t) = t[u(t) - u(t-a)], a > 0$$

(c) 
$$x(t) = \operatorname{sgn} t = \begin{cases} 1 & t > 0 \\ -1 & t < 0 \end{cases}$$

(a) Using Eq. (1.30), we have

$$u'(t) = \delta(t)$$
 and  $u'(t-a) = \delta(t-a)$ 

Then

$$x'(t) = u'(t) - u'(t-a) = \delta(t) - \delta(t-a)$$

Signals x(t) and x'(t) are sketched in Fig. 1-31(a).

(b) Using the rule for differentiation of the product of two functions and the result from part (a), we have

$$x'(t) = [u(t) - u(t-a)] + t[\delta(t) - \delta(t-a)]$$

But by Eqs. (1.25) and (1.26)

$$t\delta(t) = (0)\delta(t) = 0$$
 and  $t\delta(t-a) = a\delta(t-a)$ 

Thus,

$$x'(t) = u(t) - u(t-a) - a\delta(t-a)$$

Signals x(t) and x'(t) are sketched in Fig. 1-31(b).

(c)  $x(t) = \operatorname{sgn} t$  can be rewritten as

$$x(t) = \operatorname{sgn} t = u(t) - u(-t)$$

Then using Eq. (1.30), we obtain

$$x'(t) = u'(t) - u'(-t) = \delta(t) - [-\delta(t)] = 2\delta(t)$$

Signals x(t) and x'(t) are sketched in Fig. 1-31(c).

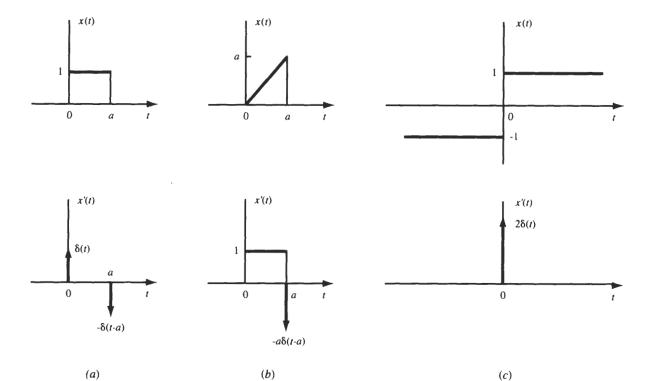


Fig. 1-31

#### SYSTEMS AND CLASSIFICATION OF SYSTEMS

- **1.32.** Consider the RC circuit shown in Fig. 1-32. Find the relationship between the input x(t) and the output y(t)
  - (a) If  $x(t) = v_s(t)$  and  $y(t) = v_c(t)$ .
  - (b) If  $x(t) = v_s(t)$  and y(t) = i(t).
  - (a) Applying Kirchhoff's voltage law to the RC circuit in Fig. 1-32, we obtain

$$v_c(t) = Ri(t) + v_c(t)$$
 (1.103)

The current i(t) and voltage  $v_c(t)$  are related by

$$i(t) = C\frac{dv_c(t)}{dt} \tag{1.104}$$

Letting  $v_s(t) = x(t)$  and  $v_c(t) = y(t)$  and substituting Eq. (1.04) into Eq. (1.103), we obtain

$$RC\frac{dy(t)}{dt} + y(t) = x(t)$$

or

$$\frac{dy(t)}{dt} + \frac{1}{RC}y(t) = \frac{1}{RC}x(t)$$
 (1.105)

Thus, the input-output relationship of the RC circuit is described by a first-order linear differential equation with constant coefficients.

(b) Integrating Eq. (1.104), we have

$$v_c(t) = \frac{1}{C} \int_{-\infty}^{t} i(\tau) \, d\tau \tag{1.106}$$

Substituting Eq. (1.106) into Eq. (1.103) and letting  $v_s(t) = x(t)$  and i(t) = y(t), we obtain

$$Ry(t) + \frac{1}{C} \int_{-\infty}^{t} y(\tau) d\tau = x(t)$$

or

$$y(t) + \frac{1}{RC} \int_{-\infty}^{t} y(\tau) d\tau = \frac{1}{R} x(t)$$

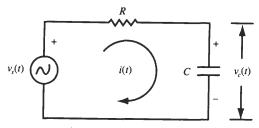


Fig. 1-32 RC circuit.

Differentiating both sides of the above equation with respect to t, we obtain

$$\frac{dy(t)}{dt} + \frac{1}{RC}y(t) = \frac{1}{R}\frac{dx(t)}{dt}$$
 (1.107)

Thus, the input-output relationship is described by another first-order linear differential equation with constant coefficients.

- **1.33.** Consider the capacitor shown in Fig. 1-33. Let input x(t) = i(t) and output  $y(t) = v_c(t)$ .
  - (a) Find the input-output relationship.
  - (b) Determine whether the system is (i) memoryless, (ii) causal, (iii) linear, (iv) time-invariant, or (v) stable.
  - (a) Assume the capacitance C is constant. The output voltage y(t) across the capacitor and the input current x(t) are related by [Eq. (1.106)]

$$y(t) = \mathbf{T}\{x(t)\} = \frac{1}{C} \int_{-\infty}^{t} x(\tau) d\tau$$
 (1.108)

- (b) (i) From Eq. (1.108) it is seen that the output y(t) depends on the past and the present values of the input. Thus, the system is not memoryless.
  - (ii) Since the output y(t) does not depend on the future values of the input, the system is causal.
  - (iii) Let  $x(t) = \alpha_1 x_1(t) + \alpha_2 x_2(t)$ . Then

$$y(t) = \mathbf{T}\{x(t)\} = \frac{1}{C} \int_{-\infty}^{t} \left[\alpha_1 x_1(\tau) + \alpha_2 x_2(\tau)\right] d\tau$$
$$= \alpha_1 \left[\frac{1}{C} \int_{-\infty}^{t} x_1(\tau) d\tau\right] + \alpha_2 \left[\frac{1}{C} \int_{-\infty}^{t} x_2(\tau) d\tau\right]$$
$$= \alpha_1 y_1(t) + \alpha_2 y_2(t)$$

Thus, the superposition property (1.68) is satisfied and the system is linear.

(iv) Let  $y_1(t)$  be the output produced by the shifted input current  $x_1(t) = x(t - t_0)$ . Then

$$y_{1}(t) = \mathbf{T}\{x(t-t_{0})\} = \frac{1}{C} \int_{-\infty}^{t} x(\tau-t_{0}) d\tau$$
$$= \frac{1}{C} \int_{-\infty}^{t-t_{0}} x(\lambda) d\lambda = y(t-t_{0})$$

Hence, the system is time-invariant.

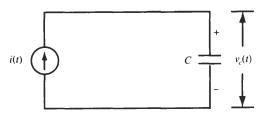


Fig. 1-33

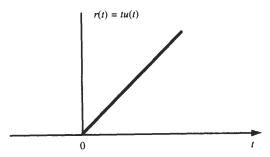


Fig. 1-34 Unit ramp function.

(v) Let  $x(t) = k_1 u(t)$ , with  $k_1 \neq 0$ . Then

$$y(t) = \frac{1}{C} \int_{-\infty}^{t} k_1 u(\tau) d\tau = \frac{k_1}{C} \int_{0}^{t} d\tau = \frac{k_1}{C} t u(t) = \frac{k_1}{C} r(t)$$
 (1.109)

where r(t) = tu(t) is known as the *unit ramp* function (Fig. 1-34). Since y(t) grows linearly in time without bound, the system is not BIBO stable.

- **1.34.** Consider the system shown in Fig. 1-35. Determine whether it is (a) memoryless, (b) causal, (c) linear, (d) time-invariant, or (e) stable.
  - (a) From Fig. 1-35 we have

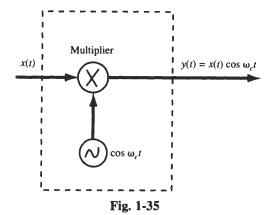
$$y(t) = \mathbf{T}\{x(t)\} = x(t)\cos\omega_c t$$

Since the value of the output y(t) depends on only the present values of the input x(t), the system is memoryless.

- (b) Since the output y(t) does not depend on the future values of the input x(t), the system is causal.
- (c) Let  $x(t) = \alpha_1 x(t) + \alpha_2 x(t)$ . Then

$$y(t) = \mathbf{T}\{x(t)\} = \left[\alpha_1 x_1(t) + \alpha_2 x_2(t)\right] \cos \omega_c t$$
$$= \alpha_1 x_1(t) \cos \omega_c t + \alpha_2 x_2(t) \cos \omega_c t$$
$$= \alpha_1 y_1(t) + \alpha_2 y_2(t)$$

Thus, the superposition property (1.68) is satisfied and the system is linear.



(d) Let  $y_1(t)$  be the output produced by the shifted input  $x_1(t) = x(t - t_0)$ . Then

$$y_1(t) = \mathbf{T}\{x(t-t_0)\} = x(t-t_0)\cos \omega_c t$$

But

$$y(t-t_0) = x(t-t_0)\cos \omega_c(t-t_0) \neq y_1(t)$$

Hence, the system is not time-invariant.

(e) Since  $|\cos \omega_c t| \le 1$ , we have

$$|y(t)| = |x(t)\cos\omega_c t| \le |x(t)|$$

Thus, if the input x(t) is bounded, then the output y(t) is also bounded and the system is BIBO stable.

1.35. A system has the input-output relation given by

$$y = T\{x\} = x^2 \tag{1.110}$$

Show that this system is nonlinear.

$$T\{x_1 + x_2\} = (x_1 + x_2)^2 = x_1^2 + x_2^2 + 2x_1x_2$$

$$\neq T\{x_1\} + T\{x_2\} = x_1^2 + x_2^2$$

Thus, the system is nonlinear.

- 1.36. The discrete-time system shown in Fig. 1-36 is known as the *unit delay* element. Determine whether the system is (a) memoryless, (b) causal, (c) linear, (d) time-invariant, or (e) stable.
  - (a) The system input-output relation is given by

$$y[n] = T\{x[n]\} = x[n-1]$$
 (1.111)

Since the output value at n depends on the input values at n-1, the system is not memoryless.

- (b) Since the output does not depend on the future input values, the system is causal.
- (c) Let  $x[n] = \alpha_1 x_1[n] + \alpha_2 x_2[n]$ . Then

$$y[n] = T\{\alpha_1 x_1[n] + \alpha_2 x_2[n]\} = \alpha_1 x_1[n-1] + \alpha_2 x_2[n-1]$$
  
=  $\alpha_1 y_1[n] + \alpha_2 y_2[n]$ 

Thus, the superposition property (1.68) is satisfied and the system is linear.

(d) Let  $y_1[n]$  be the response to  $x_1[n] = x[n - n_0]$ . Then

$$y_1[n] = \mathbf{T}\{x_1[n]\} = x_1[n-1] = x[n-1-n_0]$$
$$y[n-n_0] = x[n-n_0-1] = x[n-1-n_0] = y_1[n]$$

and

Hence, the system is time-invariant.

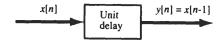


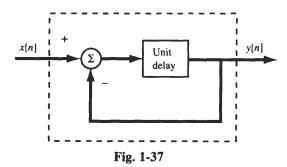
Fig. 1-36 Unit delay element

(e) Since

$$|y[n]| = |x[n-1]| \le k$$
 if  $|x[n]| \le k$  for all  $n$ 

the system is BIBO stable.

1.37. Find the input-output relation of the feedback system shown in Fig. 1-37.



From Fig. 1-37 the input to the unit delay element is x[n] - y[n]. Thus, the output y[n] of the unit delay element is [Eq. (1.111)]

$$y[n] = x[n-1] - y[n-1]$$

Rearranging, we obtain

$$y[n] + y[n-1] = x[n-1]$$
 (1.112)

Thus the input-output relation of the system is described by a first-order difference equation with constant coefficients.

**1.38.** A system has the input-output relation given by

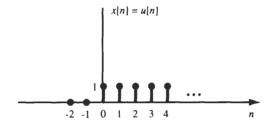
$$y[n] = T\{x[n]\} = nx[n]$$
 (1.113)

Determine whether the system is (a) memoryless, (b) causal, (c) linear, (d) time-invariant, or (e) stable.

- (a) Since the output value at n depends on only the input value at n, the system is memoryless.
- (b) Since the output does not depend on the future input values, the system is causal.
- (c) Let  $x[n] = \alpha_1 x_1[n] + \alpha_2 x_2[n]$ . Then

$$y[n] = T\{x[n]\} = n\{\alpha_1 x_1[n] + \alpha_2 x_2[n]\}$$
  
=  $\alpha_1 n x_1[n] + \alpha_2 n x_2[n] = \alpha_1 y_1[n] + \alpha_2 y_2[n]$ 

Thus, the superposition property (1.68) is satisfied and the system is linear.



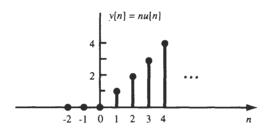


Fig. 1-38

(d) Let  $y_1[n]$  be the response to  $x_1[n] = x[n - n_0]$ . Then

$$y_1[n] = T\{x[n-n_0]\} = nx[n-n_0]$$
  
 $y[n-n_0] = (n-n_0)x[n-n_0] \neq y_1[n]$ 

But

Hence, the system is not time-invariant.

- (e) Let x[n] = u[n]. Then y[n] = nu[n]. Thus, the bounded unit step sequence produces an output sequence that grows without bound (Fig. 1-38) and the system is not BIBO stable.
- 1.39. A system has the input-output relation given by

$$y[n] = T\{x[n]\} = x[k_0n]$$
 (1.114)

where  $k_0$  is a positive integer. Is the system time-invariant?

Let  $y_1[n]$  be the response to  $x_1[n] = x[n - n_0]$ . Then

$$y_1[n] = T\{x_1[n]\} = x_1[k_0n] = x[k_0n - n_0]$$
  
 $y[n - n_0] = x[k_0(n - n_0)] \neq y_1[n]$ 

But

Hence, the system is not time-invariant unless  $k_0 = 1$ . Note that the system described by Eq. (1.114) is called a *compressor*. It creates the output sequence by selecting every  $k_0$ th sample of the input sequence. Thus, it is obvious that this system is time-varying.

**1.40.** Consider the system whose input-output relation is given by the linear equation

$$y = ax + b \tag{1.115}$$

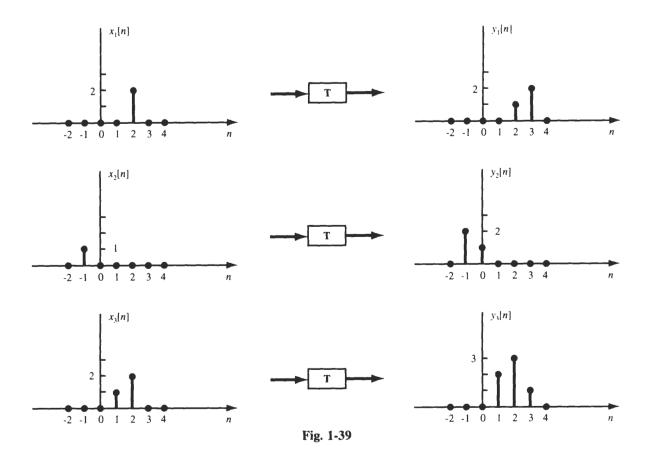
where x and y are the input and output of the system, respectively, and a and b are constants. Is this system linear?

If  $b \neq 0$ , then the system is not linear because x = 0 implies  $y = b \neq 0$ . If b = 0, then the system is linear.

**1.41.** The system represented by **T** in Fig. 1-39 is known to be time-invariant. When the inputs to the system are  $x_1[n]$ ,  $x_2[n]$ , and  $x_3[n]$ , the outputs of the system are  $y_1[n]$ ,  $y_2[n]$ , and  $y_3[n]$  as shown. Determine whether the system is linear.

From Fig. 1-39 it is seen that

$$x_3[n] = x_1[n] + x_2[n-2]$$



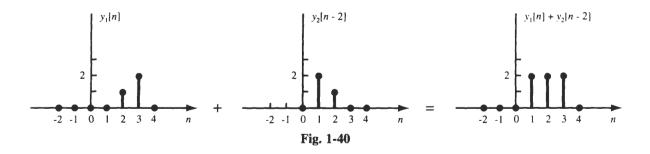
Thus, if T is linear, then

$$T\{x_3[n]\} = T\{x_1[n]\} + T\{x_2[n-2]\} = y_1[n] + y_2[n-2]$$

which is shown in Fig. 1-40. From Figs. 1-39 and 1-40 we see that

$$y_3[n] \neq y_1[n] + y_2[n-2]$$

Hence, the system is not linear.



**1.42.** Give an example of a system that satisfies the condition of additivity (1.66) but not the condition of homogeneity (1.67).

Consider a discrete-time system represented by an operator T such that

$$y[n] = T\{x[n]\} = x^*[n]$$
 (1.116)

where  $x^*[n]$  is the complex conjugate of x[n]. Then

$$T\{x_1[n] + x_2[n]\} = \{x_1[n] + x_2[n]\}^* = x_1^*[n] + x_2^*[n] = y_1[n] + y_2[n]$$

Next, if  $\alpha$  is any arbitrary complex-valued constant, then

$$T\{\alpha x[n]\} = \{\alpha x[n]\}^* = \alpha^* x^*[n] = \alpha^* y[n] \neq \alpha y[n]$$

Thus, the system is additive but not homogeneous.

- **1.43.** (a) Show that the causality for a continuous-time linear system is equivalent to the following statement: For any time  $t_0$  and any input x(t) with x(t) = 0 for  $t \le t_0$ , the output y(t) is zero for  $t \le t_0$ .
  - (b) Find a nonlinear system that is causal but does not satisfy this condition.
  - (c) Find a nonlinear system that satisfies this condition but is not causal.
  - (a) Since the system is linear, if x(t) = 0 for all t, then y(t) = 0 for all t. Thus, if the system is causal, then x(t) = 0 for  $t \le t_0$  implies that y(t) = 0 for  $t \le t_0$ . This is the necessary condition. That this condition is also sufficient is shown as follows: let  $x_1(t)$  and  $x_2(t)$  be two inputs of the system and let  $y_1(t)$  and  $y_2(t)$  be the corresponding outputs. If  $x_1(t) = x_2(t)$  for  $t \le t_0$ , or  $x(t) = x_1(t) x_2(t) = 0$  for  $t \le t_0$ , then  $y_1(t) = y_2(t)$  for  $t \le t_0$ , or  $y(t) = y_1(t) y_2(t) = 0$  for  $t \le t_0$ .
  - (b) Consider the system with the input-output relation

$$y(t) = x(t) + 1$$

This system is nonlinear (Prob. 1.40) and causal since the value of y(t) depends on only the present value of x(t). But with x(t) = 0 for  $t \le t_0$ , y(t) = 1 for  $t \le t_0$ .

(c) Consider the system with the input-output relation

$$y(t) = x(t)x(t+1)$$

It is obvious that this system is nonlinear (see Prob. 1.35) and noncausal since the value of y(t) at time t depends on the value of x(t+1) of the input at time t+1. Yet x(t)=0 for  $t \le t_0$  implies that y(t)=0 for  $t \le t_0$ .

1.44. Let T represent a continuous-time LTI system. Then show that

$$\mathbf{T}\{e^{st}\} = \lambda e^{st} \tag{1.117}$$

where s is a complex variable and  $\lambda$  is a complex constant.

Let y(t) be the output of the system with input  $x(t) = e^{st}$ . Then

$$\mathbf{T}\{e^{st}\} = y(t)$$

Since the system is time-invariant, we have

$$T\{e^{s(t+t_0)}\}=y(t+t_0)$$

for arbitrary real  $t_0$ . Since the system is linear, we have

$$\mathbf{T}\{e^{s(t+t_0)}\} = \mathbf{T}\{e^{st}e^{st_0}\} = e^{st_0}\mathbf{T}\{e^{st}\} = e^{st_0}y(t)$$

Hence,

$$y(t+t_0)=e^{st_0}y(t)$$

Setting t = 0, we obtain

$$y(t_0) = y(0)e^{st_0} (1.118)$$

Since  $t_0$  is arbitrary, by changing  $t_0$  to t, we can rewrite Eq. (1.118) as

 $y(t) = y(0)e^{st} = \lambda e^{st}$  $T\{e^{st}\} = \lambda e^{st}$ 

or

where  $\lambda = y(0)$ .

1.45. Let T represent a discrete-time LTI system. Then show that

$$\mathbf{T}\{z^n\} = \lambda z^n \tag{1.119}$$

where z is a complex variable and  $\lambda$  is a complex constant.

Let y[n] be the output of the system with input  $x[n] = z^n$ . Then

$$\mathbf{T}\{z^n\} = y[n]$$

Since the system is time-invariant, we have

$$T\{z^{n+n_0}\} = y[n+n_0]$$

for arbitrary integer  $n_0$ . Since the system is linear, we have

 $\mathbf{T}\{z^{n+n_0}\} = \mathbf{T}\{z^n z^{n_0}\} = z^{n_0} \mathbf{T}\{z^n\} = z^{n_0} y[n]$  $y[n+n_0] = z^{n_0} y[n]$ 

Hence,

Setting n = 0, we obtain

$$y[n_0] = y[0]z^{n_0} (1.120)$$

Since  $n_0$  is arbitrary, by changing  $n_0$  to n, we can rewrite Eq. (1.120) as

 $y[n] = y[0]z^n = \lambda z^n$  $T\{z^n\} = \lambda z^n$ 

or

where  $\lambda = y[0]$ .

In mathematical language, a function  $x(\cdot)$  satisfying the equation

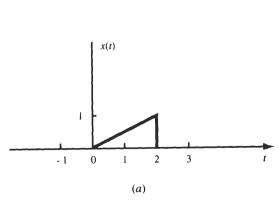
$$T\{x(\cdot)\} = \lambda x(\cdot) \tag{1.121}$$

is called an eigenfunction (or characteristic function) of the operator T, and the constant  $\lambda$  is called the eigenvalue (or characteristic value) corresponding to the eigenfunction  $x(\cdot)$ . Thus Eqs. (1.117) and (1.119) indicate that the complex exponential functions are eigenfunctions of any LTI system.

### **Supplementary Problems**

1.46. Express the signals shown in Fig. 1-41 in terms of unit step functions.

Ans. (a) 
$$x(t) = \frac{t}{2}[u(t) - u(t-2)]$$
  
(b)  $x(t) = u(t+1) + 2u(t) - u(t-1) - u(t-2) - u(t-3)$ 



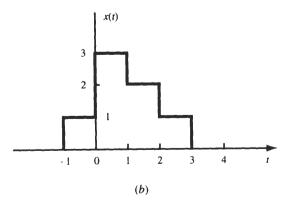


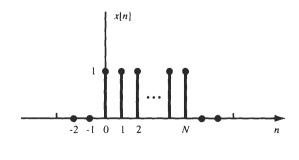
Fig. 1-41

1.47. Express the sequences shown in Fig. 1-42 in terms of unit step functions.

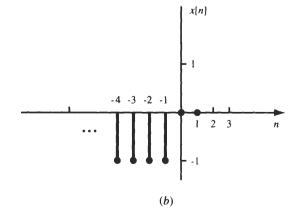
Ans. (a) 
$$x[n] = u[n] - u[n - (N+1)]$$

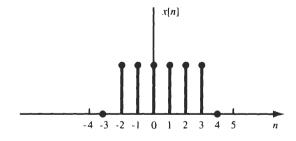
(b) 
$$x[n] = -u[-n-1]$$

(c) 
$$x[n] = u[n+2] - u[n-4]$$



(a)





(c) **Fig. 1-42** 

Determine the even and odd components of the following signals:

$$(a) \quad x(t) = u(t)$$

(b) 
$$x(t) = \sin\left(\omega_0 t + \frac{\pi}{4}\right)$$
  
(c)  $x[n] = e^{j(\Omega_0 n + \pi/2)}$ 

(c) 
$$x[n] = e^{j(\Omega_0 n + \pi/2)}$$

(d) 
$$x[n] = \delta[n]$$

Ans. (a) 
$$x_e(t) = \frac{1}{2}, x_o(t) = \frac{1}{2} \operatorname{sgn} t$$

(b) 
$$x_e(t) = \frac{1}{\sqrt{2}}\cos \omega_0 t, x_o(t) = \frac{1}{\sqrt{2}}\sin \omega_0 t$$

(c) 
$$x_e[n] = j \cos \Omega_0 n$$
,  $x_o[n] = -\sin \Omega_0 n$ 

(d) 
$$x_e[n] = \delta[n], x_o[n] = 0$$

**1.49.** Let x(t) be an arbitrary signal with even and odd parts denoted by  $x_e(t)$  and  $x_o(t)$ , respectively. Show that

$$\int_{-\infty}^{\infty} x^2(t) dt = \int_{-\infty}^{\infty} x_e^2(t) dt + \int_{-\infty}^{\infty} x_o^2(t) dt$$

Use the results from Prob. 1.7 and Eq. (1.77).

Let x[n] be an arbitrary sequence with even and odd parts denoted by  $x_e[n]$  and  $x_o[n]$ , respectively. Show that

$$\sum_{n=-\infty}^{\infty} x^{2}[n] = \sum_{n=-\infty}^{\infty} x_{e}^{2}[n] + \sum_{n=-\infty}^{\infty} x_{o}^{2}[n]$$

Use the results from Prob. 1.7 and Eq. (1.77).

Determine whether or not each of the following signals is periodic. If a signal is periodic, determine its fundamental period.

(a) 
$$x(t) = \cos\left(2t + \frac{\pi}{4}\right)$$

(b) 
$$x(t) = \cos^2 t$$

(c) 
$$x(t) = (\cos 2\pi t)u(t)$$

$$(d) \quad x(t) = e^{j\pi t}$$

(e) 
$$x[n] = e^{j[(n/4)-\pi]}$$

$$(f) \quad x[n] = \cos\left(\frac{\pi n^2}{8}\right)$$

$$(g) x[n] = \cos\left(\frac{n}{2}\right)\cos\left(\frac{\pi n}{4}\right)$$

(h) 
$$x[n] = \cos\left(\frac{\pi n}{4}\right) + \sin\left(\frac{\pi n}{8}\right) - 2\cos\left(\frac{\pi n}{2}\right)$$

Ans. (a) Periodic, period =  $\pi$  (b) Periodic, period =  $\pi$ 

(e) Nonperiodic 
$$(f)$$
 Periodic, period = 8

(g) Nonperiodic (h) Periodic, period = 
$$16$$

**1.52.** Show that if x[n] is periodic with period N, then

(a) 
$$\sum_{k=n_0}^n x[k] = \sum_{k=n_0+N}^{n+N} x[k];$$
 (b)  $\sum_{k=0}^N x[k] = \sum_{k=n_0}^{n_0+N} x[k]$ 

Hint: See Prob. 1.17.

- **1.53.** (a) What is  $\delta(2t)$ ?
  - (b) What is  $\delta[2n]$ ?

Ans. (a)  $\delta(2t) = \frac{1}{2}\delta(t)$ 

(b)  $\delta[2n] = \delta[n]$ 

1.54. Show that

$$\delta'(-t) = -\delta'(t)$$

Hint: Use Eqs. (1.101) and (1.99).

1.55. Evaluate the following integrals:

(a) 
$$\int_{0}^{t} (\cos \tau) u(\tau) d\tau$$

(b) 
$$\int_{-\infty}^{t} (\cos \tau) \, \delta(\tau) \, d\tau$$

(c) 
$$\int_{-\infty}^{\infty} (\cos t) u(t-1) \, \delta(t) \, dt$$

$$(d) \quad \int_0^{2\pi} t \sin \frac{t}{2} \delta(\pi - t) \, dt$$

Ans.  $(a) \sin t$ 

- (b) 1 for t > 0 and 0 for t < 0; not defined for t = 0
- (c) 0
- (d)  $\pi$

1.56. Consider a continuous-time system with the input-output relation

$$y(t) = \mathbf{T}\{x(t)\} = \frac{1}{T} \int_{t-T/2}^{t+T/2} x(\tau) d\tau$$

Determine whether this system is (a) linear, (b) time-invariant, (c) causal.

Ans. (a) Linear; (b) Time-invariant; (c) Noncausal

1.57. Consider a continuous-time system with the input-output relation

$$y(t) = \mathbf{T}\{x(t)\} = \sum_{k=-\infty}^{\infty} x(t) \,\delta(t - kT_s)$$

Determine whether this system is (a) linear, (b) time-invariant.

Ans. (a) Linear; (b) Time-varying

1.58. Consider a discrete-time system with the input-output relation

$$y[n] = \mathbf{T}\{x[n]\} = x^2[n]$$

Determine whether this system is (a) linear, (b) time-invariant.

Ans. (a) Nonlinear; (b) Time-invariant

**1.59.** Give an example of a system that satisfies the condition of homogeneity (1.67) but not the condition of additivity (1.66).

Ans. Consider the system described by

$$y(t) = \mathbf{T}\{x(t)\} = \left[\int_a^b [x(\tau)]^2 d\tau\right]^{1/2}$$

**1.60.** Give an example of a linear time-varying system such that with a periodic input the corresponding output is not periodic.

Ans. 
$$y[n] = T\{x[n]\} = nx[n]$$

**1.61.** A system is called *invertible* if we can determine its input signal x uniquely by observing its output signal y. This is illustrated in Fig. 1-43. Determine if each of the following systems is invertible. If the system is invertible, give the inverse system.



Fig. 1-43

- (a) y(t) = 2x(t)
- $(b) \quad y(t) = x^2(t)$
- (c)  $y(t) = \int_{-\infty}^{t} x(\tau) d\tau$
- $(d) \quad y[n] = \sum_{k=-\infty}^{n} x[k]$
- (e) y[n] = nx[n]
- Ans. (a) Invertible;  $x(t) = \frac{1}{2}y(t)$ 
  - (b) Not invertible
  - (c) Invertible;  $x(t) = \frac{dy(t)}{dt}$
  - (d) Invertible; x[n] = y[n] y[n-1]
  - (e) Not invertible

## **Linear Time-Invariant Systems**

#### 2.1 INTRODUCTION

Two most important attributes of systems are linearity and time-invariance. In this chapter we develop the fundamental input-output relationship for systems having these attributes. It will be shown that the input-output relationship for LTI systems is described in terms of a convolution operation. The importance of the convolution operation in LTI systems stems from the fact that knowledge of the response of an LTI system to the unit impulse input allows us to find its output to any input signals. Specifying the input-output relationships for LTI systems by differential and difference equations will also be discussed.

# 2.2 RESPONSE OF A CONTINUOUS-TIME LTI SYSTEM AND THE CONVOLUTION INTEGRAL

#### A. Impulse Response:

The *impulse response* h(t) of a continuous-time LTI system (represented by **T**) is defined to be the response of the system when the input is  $\delta(t)$ , that is,

$$h(t) = \mathbf{T}\{\delta(t)\}\tag{2.1}$$

#### B. Response to an Arbitrary Input:

From Eq. (1.27) the input x(t) can be expressed as

$$x(t) = \int_{-\infty}^{\infty} x(\tau) \, \delta(t - \tau) \, d\tau \tag{2.2}$$

Since the system is linear, the response y(t) of the system to an arbitrary input x(t) can be expressed as

$$y(t) = \mathbf{T}\{x(t)\} = \mathbf{T}\left\{\int_{-\infty}^{\infty} x(\tau) \,\delta(t-\tau) \,d\tau\right\}$$
$$= \int_{-\infty}^{\infty} x(\tau) \mathbf{T}\{\delta(t-\tau)\} \,d\tau \tag{2.3}$$

Since the system is time-invariant, we have

$$h(t-\tau) = \mathbf{T}\{\delta(t-\tau)\}\tag{2.4}$$

Substituting Eq. (2.4) into Eq. (2.3), we obtain

$$y(t) = \int_{-\infty}^{\infty} x(\tau)h(t-\tau) d\tau$$
 (2.5)

Equation (2.5) indicates that a continuous-time LTI system is completely characterized by its impulse response h(t).

#### C. Convolution Integral:

Equation (2.5) defines the *convolution* of two continuous-time signals x(t) and h(t) denoted by

$$y(t) = x(t) * h(t) = \int_{-\infty}^{\infty} x(\tau)h(t-\tau) d\tau$$
 (2.6)

Equation (2.6) is commonly called the *convolution integral*. Thus, we have the fundamental result that the output of any continuous-time LTI system is the convolution of the input x(t) with the impulse response h(t) of the system. Figure 2-1 illustrates the definition of the impulse response h(t) and the relationship of Eq. (2.6).

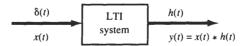


Fig. 2-1 Continuous-time LTI system.

#### D. Properties of the Convolution Integral:

The convolution integral has the following properties.

#### 1. Commutative:

$$x(t) * h(t) = h(t) * x(t)$$
 (2.7)

#### 2. Associative:

$$\{x(t) * h_1(t)\} * h_2(t) = x(t) * \{h_1(t) * h_2(t)\}$$
(2.8)

#### 3. Distributive:

$$x(t) * \{h_1(t)\} + h_2(t)\} = x(t) * h_1(t) + x(t) * h_2(t)$$
(2.9)

#### E. Convolution Integral Operation:

Applying the commutative property (2.7) of convolution to Eq. (2.6), we obtain

$$y(t) = h(t) * x(t) = \int_{-\infty}^{\infty} h(\tau)x(t-\tau) d\tau$$
 (2.10)

which may at times be easier to evaluate than Eq. (2.6). From Eq. (2.6) we observe that the convolution integral operation involves the following four steps:

- 1. The impulse response  $h(\tau)$  is time-reversed (that is, reflected about the origin) to obtain  $h(-\tau)$  and then shifted by t to form  $h(t-\tau) = h[-(\tau-t)]$  which is a function of  $\tau$  with parameter t.
- 2. The signal  $x(\tau)$  and  $h(t-\tau)$  are multiplied together for all values of  $\tau$  with t fixed at some value.

- 3. The product  $x(\tau)h(t-\tau)$  is integrated over all  $\tau$  to produce a single output value y(t).
- 4. Steps 1 to 3 are repeated as t varies over  $-\infty$  to  $\infty$  to produce the entire output y(t). Examples of the above convolution integral operation are given in Probs. 2.4 to 2.6.

#### F. Step Response:

The step response s(t) of a continuous-time LTI system (represented by **T**) is defined to be the response of the system when the input is u(t); that is,

$$s(t) = \mathbf{T}\{u(t)\}\tag{2.11}$$

In many applications, the step response s(t) is also a useful characterization of the system. The step response s(t) can be easily determined by Eq. (2.10); that is,

$$s(t) = h(t) * u(t) = \int_{-\infty}^{\infty} h(\tau)u(t-\tau) d\tau = \int_{-\infty}^{t} h(\tau) d\tau$$
 (2.12)

Thus, the step response s(t) can be obtained by integrating the impulse response h(t). Differentiating Eq. (2.12) with respect to t, we get

$$h(t) = s'(t) = \frac{ds(t)}{dt}$$
 (2.13)

Thus, the impulse response h(t) can be determined by differentiating the step response s(t).

#### 2.3 PROPERTIES OF CONTINUOUS-TIME LTI SYSTEMS

#### A. Systems with or without Memory:

Since the output y(t) of a memoryless system depends on only the present input x(t), then, if the system is also linear and time-invariant, this relationship can only be of the form

$$y(t) = Kx(t) \tag{2.14}$$

where K is a (gain) constant. Thus, the corresponding impulse response h(t) is simply

$$h(t) = K\delta(t) \tag{2.15}$$

Therefore, if  $h(t_0) \neq 0$  for  $t_0 \neq 0$ , the continuous-time LTI system has memory.

#### B. Causality:

As discussed in Sec. 1.5D, a causal system does not respond to an input event until that event actually occurs. Therefore, for a causal continuous-time LTI system, we have

$$h(t) = 0 t < 0 (2.16)$$

Applying the causality condition (2.16) to Eq. (2.10), the output of a causal continuous-time

LTI system is expressed as

$$y(t) = \int_0^\infty h(\tau)x(t-\tau) d\tau \tag{2.17}$$

Alternatively, applying the causality condition (2.16) to Eq. (2.6), we have

$$y(t) = \int_{-\infty}^{t} x(\tau)h(t-\tau) d\tau$$
 (2.18)

Equation (2.18) shows that the only values of the input x(t) used to evaluate the output y(t) are those for  $\tau \le t$ .

Based on the causality condition (2.16), any signal x(t) is called *causal* if

$$x(t) = 0 \qquad t < 0 \tag{2.19a}$$

and is called anticausal if

$$x(t) = 0 t > 0 (2.19b)$$

Then, from Eqs. (2.17), (2.18), and (2.19a), when the input x(t) is causal, the output y(t) of a causal continuous-time LTI system is given by

$$y(t) = \int_0^t h(\tau)x(t-\tau) d\tau = \int_0^t x(\tau)h(t-\tau) d\tau$$
 (2.20)

#### C. Stability:

The BIBO (bounded-input/bounded-output) stability of an LTI system (Sec. 1.5H) is readily ascertained from its impulse response. It can be shown (Prob. 2.13) that a continuous-time LTI system is BIBO stable if its impulse response is absolutely integrable, that is,

$$\int_{-\infty}^{\infty} |h(\tau)| \, d\tau < \infty \tag{2.21}$$

#### 2.4 EIGENFUNCTIONS OF CONTINUOUS-TIME LTI SYSTEMS

In Chap. 1 (Prob. 1.44) we saw that the eigenfunctions of continuous-time LTI systems represented by **T** are the complex exponentials  $e^{st}$ , with s a complex variable. That is,

$$\mathbf{T}\{e^{st}\} = \lambda e^{st} \tag{2.22}$$

where  $\lambda$  is the eigenvalue of **T** associated with  $e^{st}$ . Setting  $x(t) = e^{st}$  in Eq. (2.10), we have

$$y(t) = \mathbf{T}\{e^{st}\} = \int_{-\infty}^{\infty} h(\tau) e^{s(t-\tau)} d\tau = \left[\int_{-\infty}^{\infty} h(\tau) e^{-s\tau} d\tau\right] e^{st}$$
$$= H(s) e^{st} = \lambda e^{st}$$
(2.23)

where

$$\lambda = H(s) = \int_{-\infty}^{\infty} h(\tau) e^{-s\tau} d\tau \qquad (2.24)$$

Thus, the eigenvalue of a continuous-time LTI system associated with the eigenfunction  $e^{st}$  is given by H(s) which is a complex constant whose value is determined by the value of s via Eq. (2.24). Note from Eq. (2.23) that y(0) = H(s) (see Prob. 1.44).

The above results underlie the definitions of the Laplace transform and Fourier transform which will be discussed in Chaps. 3 and 5.

#### 2.5 SYSTEMS DESCRIBED BY DIFFERENTIAL EQUATIONS

#### A. Linear Constant-Coefficient Differential Equations:

A general Nth-order linear constant-coefficient differential equation is given by

$$\sum_{k=0}^{N} a_k \frac{d^k y(t)}{dt^k} = \sum_{k=0}^{M} b_k \frac{d^k x(t)}{dt^k}$$
 (2.25)

where coefficients  $a_k$  and  $b_k$  are real constants. The order N refers to the highest derivative of y(t) in Eq. (2.25). Such differential equations play a central role in describing the input-output relationships of a wide variety of electrical, mechanical, chemical, and biological systems. For instance, in the RC circuit considered in Prob. 1.32, the input  $x(t) = v_s(t)$  and the output  $y(t) = v_c(t)$  are related by a first-order constant-coefficient differential equation [Eq. (1.105)]

$$\frac{dy(t)}{dt} + \frac{1}{RC}y(t) = \frac{1}{RC}x(t)$$

The general solution of Eq. (2.25) for a particular input x(t) is given by

$$y(t) = y_p(t) + y_h(t)$$
 (2.26)

where  $y_p(t)$  is a particular solution satisfying Eq. (2.25) and  $y_h(t)$  is a homogeneous solution (or complementary solution) satisfying the homogeneous differential equation

$$\sum_{k=0}^{N} a_k \frac{d^k y_h(t)}{dt^k} = 0 {(2.27)}$$

The exact form of  $y_h(t)$  is determined by N auxiliary conditions. Note that Eq. (2.25) does not completely specify the output y(t) in terms of the input x(t) unless auxiliary conditions are specified. In general, a set of auxiliary conditions are the values of

$$y(t), \frac{dy(t)}{dt}, \dots, \frac{d^{N-1}y(t)}{dt^{N-1}}$$

at some point in time.

#### **B.** Linearity:

The system specified by Eq. (2.25) will be linear only if all of the auxiliary conditions are zero (see Prob. 2.21). If the auxiliary conditions are not zero, then the response y(t) of a system can be expressed as

$$y(t) = y_{zi}(t) + y_{zs}(t)$$
 (2.28)

where  $y_{zi}(t)$ , called the *zero-input response*, is the response to the auxiliary conditions, and  $y_{zs}(t)$ , called the *zero-state response*, is the response of a linear system with zero auxiliary conditions. This is illustrated in Fig. 2-2.

Note that  $y_{zi}(t) \neq y_h(t)$  and  $y_{zs}(t) \neq y_p(t)$  and that in general  $y_{zi}(t)$  contains  $y_h(t)$  and  $y_{zs}(t)$  contains both  $y_h(t)$  and  $y_p(t)$  (see Prob. 2.20).

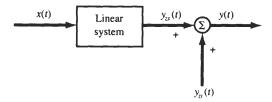


Fig. 2-2 Zero-state and zero-input responses.

#### C. Causality:

In order for the linear system described by Eq. (2.25) to be causal we must assume the condition of *initial rest* (or an *initially relaxed condition*). That is, if x(t) = 0 for  $t \le t_0$ , then assume y(t) = 0 for  $t \le t_0$  (see Prob. 1.43). Thus, the response for  $t > t_0$  can be calculated from Eq. (2.25) with the initial conditions

$$y(t_0) = \frac{dy(t_0)}{dt} - \dots = \frac{d^{N-1}y(t_0)}{dt^{N-1}} = 0$$
$$\frac{d^k y(t_0)}{dt^k} = \frac{d^k y(t)}{dt^k} \Big|_{t=t_0}.$$

where

Clearly, at initial rest  $y_{zi}(t) = 0$ .

#### D. Time-Invariance:

For a linear causal system, initial rest also implies time-invariance (Prob. 2.22).

#### E. Impulse Response:

The impulse response h(t) of the continuous-time LTI system described by Eq. (2.25) satisfies the differential equation

$$\sum_{k=0}^{N} a_k \frac{d^k h(t)}{dt^k} = \sum_{k=0}^{M} b_k \frac{d^k \delta(t)}{dt^k}$$
 (2.29)

with the initial rest condition. Examples of finding impulse responses are given in Probs. 2.23 to 2.25. In later chapters, we will find the impulse response by using transform techniques.

#### 2.6 RESPONSE OF A DISCRETE-TIME LTI SYSTEM AND CONVOLUTION SUM

#### A. Impulse Response:

The impulse response (or unit sample response) h[n] of a discrete-time LTI system (represented by T) is defined to be the response of the system when the input is  $\delta[n]$ , that is,

$$h[n] = T\{\delta[n]\} \tag{2.30}$$

# B. Response to an Arbitrary Input:

From Eq. (1.51) the input x[n] can be expressed as

$$x[n] = \sum_{k=-\infty}^{\infty} x[k] \delta[n-k]$$
 (2.31)

Since the system is linear, the response y[n] of the system to an arbitrary input x[n] can be expressed as

$$y[n] = \mathbf{T}\{x[n]\} = \mathbf{T}\left\{\sum_{k=-\infty}^{\infty} x[k] \,\delta[n-k]\right\}$$
$$= \sum_{k=-\infty}^{\infty} x[k] \mathbf{T}\{\delta[n-k]\}$$
(2.32)

Since the system is time-invariant, we have

$$h[n-k] = \mathbf{T}\{\delta[n-k]\}\tag{2.33}$$

Substituting Eq. (2.33) into Eq. (2.32), we obtain

$$y[n] = \sum_{k=-\infty}^{\infty} x[k]h[n-k]$$
 (2.34)

Equation (2.34) indicates that a discrete-time LTI system is completely characterized by its impulse response h[n].

### C. Convolution Sum:

Equation (2.34) defines the *convolution* of two sequences x[n] and h[n] denoted by

$$y[n] = x[n] * h[n] = \sum_{k=-\infty}^{\infty} x[k]h[n-k]$$
 (2.35)

Equation (2.35) is commonly called the *convolution sum*. Thus, again, we have the fundamental result that the output of any discrete-time LTI system is the convolution of the input x[n] with the impulse response h[n] of the system.

Figure 2-3 illustrates the definition of the impulse response h[n] and the relationship of Eq. (2.35).

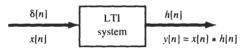


Fig. 2-3 Discrete-time LTI system.

### D. Properties of the Convolution Sum:

The following properties of the convolution sum are analogous to the convolution integral properties shown in Sec. 2.3.

### 1. Commutative:

$$x[n] * h[n] = h[n] * x[n]$$
 (2.36)

### 2. Associative:

$$\{x[n] * h_1[n]\} * h_2[n] = x[n] * \{h_1[n] * h_2[n]\}$$
(2.37)

### 3. Distributive:

$$x[n] * \{h_1[n]\} + h_2[n]\} = x[n] * h_1[n] + x[n] * h_2[n]$$
 (2.38)

### E. Convolution Sum Operation:

Again, applying the commutative property (2.36) of the convolution sum to Eq. (2.35), we obtain

$$y[n] = h[n] * x[n] = \sum_{k=-\infty}^{\infty} h[k] x[n-k]$$
 (2.39)

which may at times be easier to evaluate than Eq. (2.35). Similar to the continuous-time case, the convolution sum [Eq. (2.35)] operation involves the following four steps:

- 1. The impulse response h[k] is time-reversed (that is, reflected about the origin) to obtain h[-k] and then shifted by n to form h[n-k] = h[-(k-n)] which is a function of k with parameter n.
- 2. Two sequences x[k] and h[n-k] are multiplied together for all values of k with n fixed at some value.
- 3. The product x[k]h[n-k] is summed over all k to produce a single output sample v[n].
- 4. Steps 1 to 3 are repeated as n varies over  $-\infty$  to  $\infty$  to produce the entire output y[n]. Examples of the above convolution sum operation are given in Probs. 2.28 and 2.30.

# F. Step Response:

The step response s[n] of a discrete-time LTI system with the impulse response h[n] is readily obtained from Eq. (2.39) as

$$s[n] = h[n] * u[n] = \sum_{k = -\infty}^{\infty} h[k] u[n - k] = \sum_{k = -\infty}^{n} h[k]$$
 (2.40)

From Eq. (2.40) we have

$$h[n] = s[n] - s[n-1]$$
 (2.41)

Equations (2.40) and (2.41) are the discrete-time counterparts of Eqs. (2.12) and (2.13), respectively.

# 2.7 PROPERTIES OF DISCRETE-TIME LTI SYSTEMS

### A. Systems with or without Memory:

Since the output y[n] of a memoryless system depends on only the present input x[n], then, if the system is also linear and time-invariant, this relationship can only be of the

form

$$y[n] = Kx[n] \tag{2.42}$$

where K is a (gain) constant. Thus, the corresponding impulse response is simply

$$h[n] = K\delta[n] \tag{2.43}$$

Therefore, if  $h[n_0] \neq 0$  for  $n_0 \neq 0$ , the discrete-time LTI system has memory.

### **B.** Causality:

Similar to the continuous-time case, the causality condition for a discrete-time LTI system is

$$h[n] = 0 n < 0 (2.44)$$

Applying the causality condition (2.44) to Eq. (2.39), the output of a causal discrete-time LTI system is expressed as

$$y[n] = \sum_{k=0}^{\infty} h[k]x[n-k]$$
 (2.45)

Alternatively, applying the causality condition (2.44) to Eq. (2.35), we have

$$y[n] = \sum_{k=-\infty}^{n} x[k]h[n-k]$$
 (2.46)

Equation (2.46) shows that the only values of the input x[n] used to evaluate the output y[n] are those for  $k \le n$ .

As in the continuous-time case, we say that any sequence x[n] is called *causal* if

$$x[n] = 0 \qquad n < 0 \tag{2.47a}$$

and is called anticausal if

$$x[n] = 0 \qquad n \ge 0 \tag{2.47b}$$

Then, when the input x[n] is causal, the output y[n] of a causal discrete-time LTI system is given by

$$y[n] = \sum_{k=0}^{n} h[k]x[n-k] = \sum_{k=0}^{n} x[k]h[n-k]$$
 (2.48)

### C. Stability:

It can be shown (Prob. 2.37) that a discrete-time LTI system is BIBO stable if its impulse response is absolutely summable, that is,

$$\sum_{k=-\infty}^{\infty} |h[k]| < \infty \tag{2.49}$$

### 2.8 EIGENFUNCTIONS OF DISCRETE-TIME LTI SYSTEMS

In Chap. 1 (Prob. 1.45) we saw that the eigenfunctions of discrete-time LTI systems represented by T are the complex exponentials  $z^n$ , with z a complex variable. That is,

$$\mathbf{T}\{z^n\} = \lambda z^n \tag{2.50}$$

where  $\lambda$  is the eigenvalue of T associated with  $z^n$ . Setting  $x[n] = z^n$  in Eq. (2.39), we have

$$y[n] = \mathbf{T}\{z^n\} = \sum_{k=-\infty}^{\infty} h[k] z^{n-k} = \left[\sum_{k=-\infty}^{\infty} h[k] z^{-k}\right] z^n$$
$$= H(z) z^n = \lambda z^n \tag{2.51}$$

where

$$\lambda = H(z) = \sum_{k = -\infty}^{\infty} h[k] z^{-k}$$
 (2.52)

Thus, the eigenvalue of a discrete-time LTI system associated with the eigenfunction  $z^n$  is given by H(z) which is a complex constant whose value is determined by the value of z via Eq. (2.52). Note from Eq. (2.51) that y[0] = H(z) (see Prob. 1.45).

The above results underlie the definitions of the z-transform and discrete-time Fourier transform which will be discussed in Chaps. 4 and 6.

## 2.9 SYSTEMS DESCRIBED BY DIFFERENCE EQUATIONS

The role of differential equations in describing continuous-time systems is played by difference equations for discrete-time systems.

# A. Linear Constant-Coefficient Difference Equations:

The discrete-time counterpart of the general differential equation (2.25) is the Nth-order linear constant-coefficient difference equation given by

$$\sum_{k=0}^{N} a_k y[n-k] = \sum_{k=0}^{M} b_k x[n-k]$$
 (2.53)

where coefficients  $a_k$  and  $b_k$  are real constants. The order N refers to the largest delay of y[n] in Eq. (2.53). An example of the class of linear constant-coefficient difference equations is given in Chap. 1 (Prob. 1.37). Analogous to the continuous-time case, the solution of Eq. (2.53) and all properties of systems, such as linearity, causality, and time-invariance, can be developed following an approach that directly parallels the discussion for differential equations. Again we emphasize that the system described by Eq. (2.53) will be causal and LTI if the system is initially at rest.

#### **B.** Recursive Formulation:

An alternate and simpler approach is available for the solution of Eq. (2.53). Rearranging Eq. (2.53) in the form

$$y[n] = \frac{1}{a_0} \left\{ \sum_{k=0}^{M} b_k x[n-k] - \sum_{k=1}^{N} a_k y[n-k] \right\}$$
 (2.54)

we obtain a formula to compute the output at time n in terms of the present input and the previous values of the input and output. From Eq. (2.54) we see that the need for auxiliary conditions is obvious and that to calculate y[n] starting at  $n = n_0$ , we must be given the values of  $y[n_0 - 1]$ ,  $y[n_0 - 2]$ , ...,  $y[n_0 - N]$  as well as the input x[n] for  $n \ge n_0 - M$ . The general form of Eq. (2.54) is called a recursive equation since it specifies a recursive procedure for determining the output in terms of the input and previous outputs. In the

special case when N = 0, from Eq. (2.53) we have

$$y[n] = \frac{1}{a_0} \left\{ \sum_{k=0}^{M} b_k x[n-k] \right\}$$
 (2.55)

which is a nonrecursive equation since previous output values are not required to compute the present output. Thus, in this case, auxiliary conditions are not needed to determine y[n].

## C. Impulse Response:

Unlike the continuous-time case, the impulse response h[n] of a discrete-time LTI system described by Eq. (2.53) or, equivalently, by Eq. (2.54) can be determined easily as

$$h[n] = \frac{1}{a_0} \left\{ \sum_{k=0}^{M} b_k \, \delta[n-k] - \sum_{k=1}^{N} a_k h[n-k] \right\}$$
 (2.56)

For the system described by Eq. (2.55) the impulse response h[n] is given by

$$h[n] = \frac{1}{a_0} \sum_{k=0}^{M} b_k \, \delta[n-k] = \begin{cases} b_n/a_0 & 0 \le n \le M \\ 0 & \text{otherwise} \end{cases}$$
 (2.57)

Note that the impulse response for this system has finite terms; that is, it is nonzero for only a finite time duration. Because of this property, the system specified by Eq. (2.55) is known as a *finite impulse response* (FIR) system. On the other hand, a system whose impulse response is nonzero for an infinite time duration is said to be an *infinite impulse response* (IIR) system. Examples of finding impulse responses are given in Probs. 2.44 and 2.45. In Chap. 4, we will find the impulse response by using transform techniques.

# **Solved Problems**

### RESPONSES OF A CONTINUOUS-TIME LTI SYSTEM AND CONVOLUTION

- **2.1.** Verify Eqs. (2.7) and (2.8), that is,
  - (a) x(t) \* h(t) = h(t) \* x(t)
  - (b)  $\{x(t) * h_1(t)\} * h_2(t) = x(t) * \{h_1(t) * h_2(t)\}$
  - (a) By definition (2.6)

$$x(t) * h(t) = \int_{-\infty}^{\infty} x(\tau)h(t-\tau) d\tau$$

By changing the variable  $t - \tau = \lambda$ , we have

$$x(t) * h(t) = \int_{-\infty}^{\infty} x(t - \lambda)h(\lambda) d\lambda = \int_{-\infty}^{\infty} h(\lambda)x(t - \lambda) d\lambda = h(t) * x(t)$$

(b) Let  $x(t) * h_1(t) = f_1(t)$  and  $h_1(t) * h_2(t) = f_2(t)$ . Then

$$f_1(t) = \int_{-\infty}^{\infty} x(\tau) h_1(t-\tau) d\tau$$

and

$$\{x(t) * h_1(t)\} * h_2(t) = f_1(t) * h_2(t) = \int_{-\infty}^{\infty} f_1(\sigma) h_2(t - \sigma) d\sigma$$

$$= \int_{-\infty}^{\infty} \left[ \int_{-\infty}^{\infty} x(\tau) h_1(\sigma - \tau) d\tau \right] h_2(t - \sigma) d\sigma$$

Substituting  $\lambda = \sigma - \tau$  and interchanging the order of integration, we have

$$\left\{x(t) * h_1(t)\right\} * h_2(t) = \int_{-\infty}^{\infty} x(\tau) \left[\int_{-\infty}^{\infty} h_1(\lambda) h_2(t - \tau - \lambda) d\lambda\right] d\tau$$

Now, since

$$f_2(t) = \int_{-\infty}^{\infty} h_1(\lambda) h_2(t - \lambda) d\lambda$$

we have

$$f_2(t-\tau) = \int_{-\infty}^{\infty} h_1(\lambda) h_2(t-\tau-\lambda) d\lambda$$

Thus,

$$\{x(t) * h_1(t)\} * h_2(t) = \int_{-\infty}^{\infty} x(\tau) f_2(t-\tau) d\tau$$
$$= x(t) * f_2(t) = x(t) * \{h_1(t) * h_2(t)\}$$

# 2.2. Show that

$$(a) \quad x(t) * \delta(t) = x(t) \tag{2.58}$$

(b) 
$$x(t) * \delta(t - t_0) = x(t - t_0)$$
 (2.59)

(c) 
$$x(t) * u(t) = \int_{-\infty}^{t} x(\tau) d\tau$$
 (2.60)

(d) 
$$x(t) * u(t - t_0) = \int_{-\infty}^{t - t_0} x(\tau) d\tau$$
 (2.61)

(a) By definition (2.6) and Eq. (1.22) we have

$$x(t) * \delta(t) = \int_{-\infty}^{\infty} x(\tau) \, \delta(t-\tau) \, d\tau = x(\tau)|_{\tau=t} = x(t)$$

(b) By Eqs. (2.7) and (1.22) we have

$$x(t) * \delta(t - t_0) = \delta(t - t_0) * x(t) = \int_{-\infty}^{\infty} \delta(\tau - t_0) x(t - \tau) d\tau$$
$$= x(t - \tau)|_{\tau = t_0} = x(t - t_0)$$

(c) By Eqs. (2.6) and (1.19) we have

$$x(t) * u(t) = \int_{-\infty}^{\infty} x(\tau)u(t-\tau) d\tau = \int_{-\infty}^{t} x(\tau) d\tau$$
since  $u(t-\tau) = \begin{cases} 1 & \tau < t \\ 0 & \tau > t \end{cases}$ .

(d) In a similar manner, we have

$$x(t) * u(t - t_0) = \int_{-\infty}^{\infty} x(\tau)u(t - \tau - t_0) d\tau = \int_{-\infty}^{t - t_0} x(\tau) d\tau$$

since 
$$u(t-\tau-t_0) = \begin{cases} 1 & \tau < t-t_0 \\ 0 & \tau > t-t_0 \end{cases}$$

**2.3.** Let y(t) = x(t) \* h(t). Then show that

$$x(t-t_1)*h(t-t_2) = y(t-t_1-t_2)$$
 (2.62)

By Eq. (2.6) we have

$$y(t) = x(t) * h(t) = \int_{-\infty}^{\infty} x(\tau)h(t-\tau) d\tau$$
 (2.63a)

and

$$x(t-t_1) * h(t-t_2) = \int_{-\infty}^{\infty} x(\tau - t_1) h(t-\tau - t_2) d\tau$$
 (2.63b)

Let  $\tau - t_1 = \lambda$ . Then  $\tau = \lambda + t_1$  and Eq. (2.63b) becomes

$$x(t-t_1) * h(t-t_2) = \int_{-\infty}^{\infty} x(\lambda) h(t-t_1-t_2-\lambda) d\lambda$$
 (2.63c)

Comparing Eqs. (2.63a) and (2.63c), we see that replacing t in Eq. (2.63a) by  $t - t_1 - t_2$ , we obtain Eq. (2.63c). Thus, we conclude that

$$x(t-t_1)*h(t-t_2) = y(t-t_1-t_2)$$

**2.4.** The input x(t) and the impulse response h(t) of a continuous time LTI system are given by

$$x(t) = u(t)$$
  $h(t) = e^{-\alpha t}u(t), \alpha > 0$ 

- (a) Compute the output y(t) by Eq. (2.6).
- (b) Compute the output y(t) by Eq. (2.10).
- (a) By Eq. (2.6)

$$y(t) = x(t) * h(t) = \int_{-\infty}^{\infty} x(\tau)h(t-\tau) d\tau$$

Functions  $x(\tau)$  and  $h(t-\tau)$  are shown in Fig. 2-4(a) for t<0 and t>0. From Fig. 2-4(a) we see that for t<0,  $x(\tau)$  and  $h(t-\tau)$  do not overlap, while for t>0, they overlap from  $\tau=0$  to  $\tau=t$ . Hence, for t<0, y(t)=0. For t>0, we have

$$y(t) = \int_0^t e^{-\alpha(t-\tau)} d\tau = e^{-\alpha t} \int_0^t e^{\alpha \tau} d\tau$$
$$= e^{-\alpha t} \frac{1}{\alpha} (e^{\alpha t} - 1) = \frac{1}{\alpha} (1 - e^{-\alpha t})$$

Thus, we can write the output y(t) as

$$y(t) = \frac{1}{\alpha} (1 - e^{-\alpha t}) u(t)$$
 (2.64)

(b) By Eq. (2.10)

$$y(t) = h(t) * x(t) = \int_{-\infty}^{\infty} h(\tau) x(t - \tau) d\tau$$

Functions  $h(\tau)$  and  $x(t-\tau)$  are shown in Fig. 2-4(b) for t<0 and t>0. Again from Fig. 2-4(b) we see that for t<0,  $h(\tau)$  and  $x(t-\tau)$  do not overlap, while for t>0, they overlap from  $\tau=0$  to  $\tau=t$ . Hence, for t<0, y(t)=0. For t>0, we have

$$y(t) = \int_0^t e^{-\alpha \tau} d\tau = \frac{1}{\alpha} (1 - e^{-\alpha t})$$

Thus, we can write the output y(t) as

$$y(t) = \frac{1}{\alpha} (1 - e^{-\alpha t}) u(t)$$
 (2.65)

which is the same as Eq. (2.64).

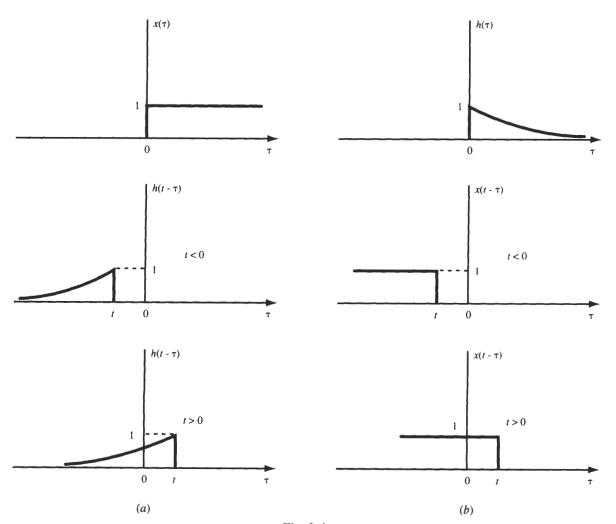


Fig. 2-4

2.5. Compute the output y(t) for a continuous-time LTI system whose impulse response h(t) and the input x(t) are given by

$$h(t) = e^{-\alpha t}u(t)$$
  $x(t) = e^{\alpha t}u(-t)$   $\alpha > 0$ 

By Eq. (2.6)

$$y(t) = x(t) * h(t) = \int_{-\infty}^{\infty} x(\tau)h(t-\tau) d\tau$$

Functions  $x(\tau)$  and  $h(t-\tau)$  are shown in Fig. 2-5(a) for t<0 and t>0. From Fig. 2-5(a) we see that for t<0,  $x(\tau)$  and  $h(t-\tau)$  overlap from  $\tau=-\infty$  to  $\tau=t$ , while for t>0, they overlap from  $\tau=-\infty$  to  $\tau=0$ . Hence, for t<0, we have

$$y(t) = \int_{-\infty}^{t} e^{\alpha \tau} e^{-\alpha(t-\tau)} d\tau = e^{-\alpha t} \int_{-\infty}^{t} e^{2\alpha \tau} d\tau = \frac{1}{2\alpha} e^{\alpha t}$$
 (2.66a)

For t > 0, we have

(a)

$$y(t) = \int_{-\infty}^{0} e^{\alpha \tau} e^{-\alpha(t-\tau)} d\tau = e^{-\alpha t} \int_{-\infty}^{0} e^{2\alpha \tau} d\tau = \frac{1}{2\alpha} e^{-\alpha t}$$
 (2.66b)

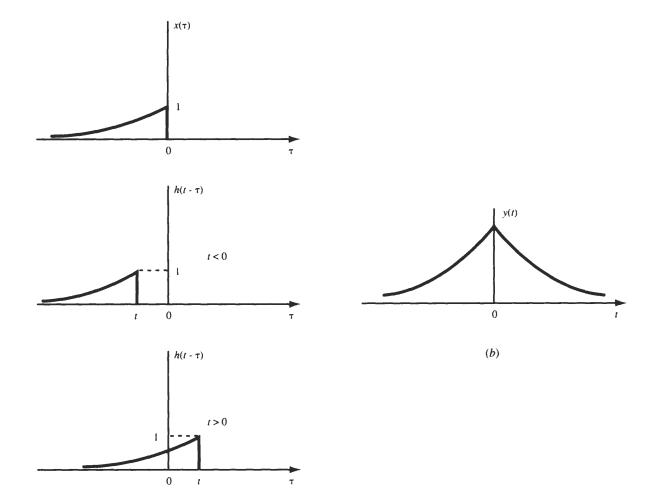


Fig. 2-5

Combining Eqs. (2.66a) and (2.66b), we can write y(t) as

$$y(t) = \frac{1}{2\alpha} e^{-\alpha|t|} \qquad \alpha > 0$$
 (2.67)

which is shown in Fig. 2-5(b).

**2.6.** Evaluate y(t) = x(t) \* h(t), where x(t) and h(t) are shown in Fig. 2-6, (a) by an analytical technique, and (b) by a graphical method.

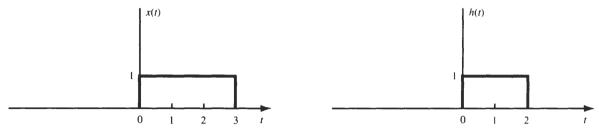


Fig. 2-6

(a) We first express x(t) and h(t) in functional form:

$$x(t) = u(t) - u(t-3)$$
  $h(t) = u(t) - u(t-2)$ 

Then, by Eq. (2.6) we have

$$y(t) = x(t) * h(t) = \int_{-\infty}^{\infty} x(\tau)h(t-\tau) d\tau$$

$$= \int_{-\infty}^{\infty} [u(\tau) - u(\tau - 3)][u(t-\tau) - u(t-\tau - 2)] d\tau$$

$$= \int_{-\infty}^{\infty} u(\tau)u(t-\tau) d\tau - \int_{-\infty}^{\infty} u(\tau)u(t-2-\tau) d\tau$$

$$- \int_{-\infty}^{\infty} u(\tau - 3)u(t-\tau) d\tau + \int_{-\infty}^{\infty} u(\tau - 3)u(t-2-\tau) d\tau$$
Since
$$u(\tau)u(t-\tau) = \begin{cases} 1 & 0 < \tau < t, t > 0 \\ 0 & \text{otherwise} \end{cases}$$

$$u(\tau)u(t-2-\tau) = \begin{cases} 1 & 0 < \tau < t, t > 2 \\ 0 & \text{otherwise} \end{cases}$$

$$u(\tau - 3)u(t-\tau) = \begin{cases} 1 & 3 < \tau < t, t > 3 \\ 0 & \text{otherwise} \end{cases}$$

$$u(\tau - 3)u(t-2-\tau) = \begin{cases} 1 & 3 < \tau < t, t > 3 \\ 0 & \text{otherwise} \end{cases}$$

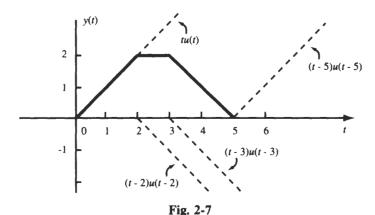
we can express y(t) as

$$y(t) = \left(\int_0^t d\tau\right) u(t) - \left(\int_0^{t-2} d\tau\right) u(t-2)$$

$$-\left(\int_3^t d\tau\right) u(t-3) + \left(\int_3^{t-2} d\tau\right) u(t-5)$$

$$= tu(t) - (t-2)u(t-2) - (t-3)u(t-3) + (t-5)u(t-5)$$

which is plotted in Fig. 2-7.



(b) Functions  $h(\tau)$ ,  $x(\tau)$  and  $h(t-\tau)$ ,  $x(\tau)h(t-\tau)$  for different values of t are sketched in Fig. 2-8. From Fig. 2-8 we see that  $x(\tau)$  and  $h(t-\tau)$  do not overlap for t<0 and t>5, and hence y(t)=0 for t<0 and t>5. For the other intervals,  $x(\tau)$  and  $h(t-\tau)$  overlap. Thus, computing the area under the rectangular pulses for these intervals, we obtain

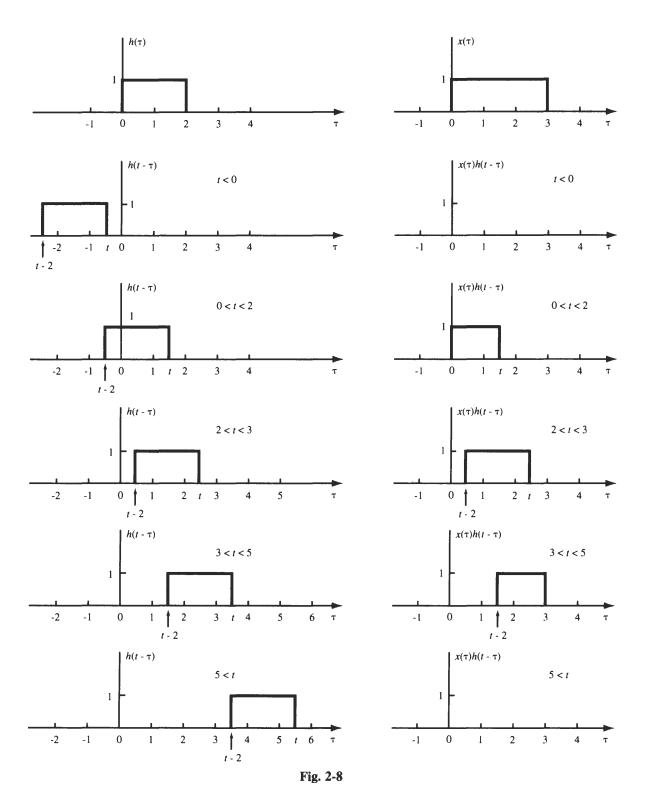
$$y(t) = \begin{cases} 0 & t < 0 \\ t & 0 < t \le 2 \\ 2 & 2 < t \le 3 \\ 5 - t & 3 < t \le 5 \\ 0 & 5 < t \end{cases}$$

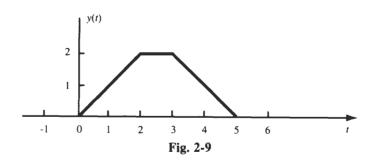
which is plotted in Fig. 2-9.

2.7. Let h(t) be the triangular pulse shown in Fig. 2-10(a) and let x(t) be the unit impulse train [Fig. 2-10(b)] expressed as

$$x(t) = \delta_T(t) = \sum_{n = -\infty}^{\infty} \delta(t - nT)$$
 (2.68)

Determine and sketch y(t) = h(t) \* x(t) for the following values of T: (a) T = 3, (b) T = 2, (c) T = 1.5.





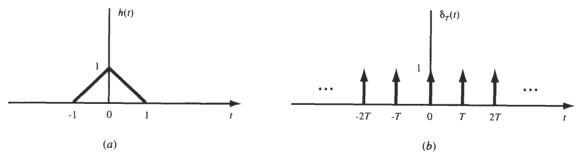


Fig. 2-10

Using Eqs. (2.59) and (2.9), we obtain

$$y(t) = h(t) * \delta_{T}(t) = h(t) * \left[ \sum_{n = -\infty}^{\infty} \delta(t - nT) \right]$$
$$= \sum_{n = -\infty}^{\infty} h(t) * \delta(t - nT) = \sum_{n = -\infty}^{\infty} h(t - nT)$$
(2.69)

(a) For T = 3, Eq. (2.69) becomes

$$y(t) = \sum_{n=-\infty}^{\infty} h(t-3n)$$

which is sketched in Fig. 2-11(a).

(b) For T = 2, Eq. (2.69) becomes

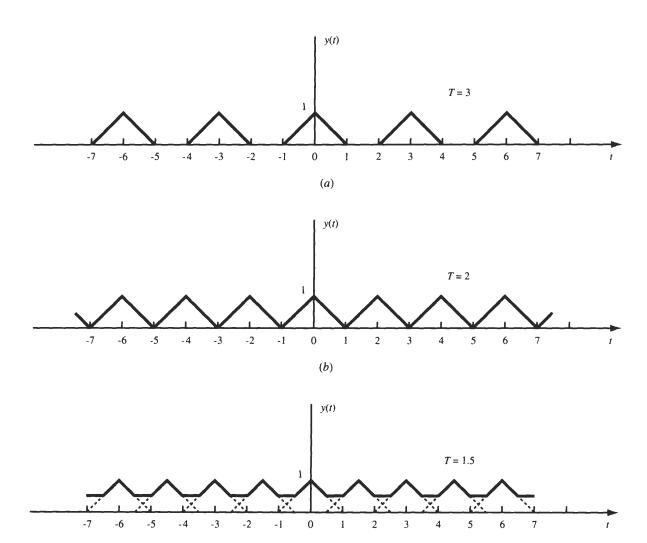
$$y(t) = \sum_{n=-\infty}^{\infty} h(t-2n)$$

which is sketched in Fig. 2-11(b).

(c) For T = 1.5, Eq. (2.69) becomes

$$y(t) = \sum_{n=-\infty}^{\infty} h(t-1.5n)$$

which is sketched in Fig. 2-11(c). Note that when T < 2, the triangular pulses are no longer separated and they overlap.



(c) Fig. 2-11

**2.8.** If  $x_1(t)$  and  $x_2(t)$  are both periodic signals with a common period  $T_0$ , the convolution of  $x_1(t)$  and  $x_2(t)$  does not converge. In this case, we define the *periodic convolution* of  $x_1(t)$  and  $x_2(t)$  as

$$f(t) = x_1(t) \otimes x_2(t) = \int_0^{T_0} x_1(\tau) x_2(t-\tau) d\tau$$
 (2.70)

- (a) Show that f(t) is periodic with period  $T_0$ .
- (b) Show that

$$f(t) = \int_{a}^{a+T_0} x_1(\tau) x_2(t-\tau) d\tau$$
 (2.71)

for any a.

(c) Compute and sketch the periodic convolution of the square-wave signal x(t) shown in Fig. 2-12 with itself.

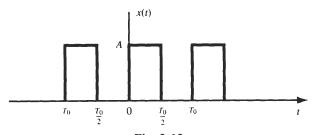
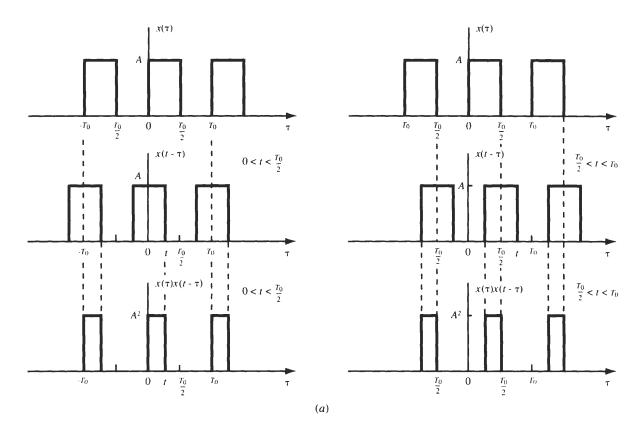


Fig. 2-12



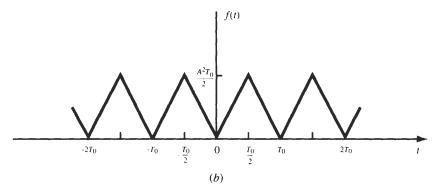


Fig. 2-13

(a) Since  $x_2(t)$  is periodic with period  $T_0$ , we have

$$x_2(t+T_0-\tau) = x_2(t-\tau)$$

Then from Eq. (2.70) we have

$$f(t+T_0) = \int_0^{T_0} x_1(\tau) x_2(t+T_0-\tau) d\tau$$
$$= \int_0^{T_0} x_1(\tau) x_2(t-\tau) d\tau = f(t)$$

Thus, f(t) is periodic with period  $T_0$ .

(b) Since both  $x_1(\tau)$  and  $x_2(\tau)$  are periodic with the same period  $T_0$ ,  $x_1(\tau)x_2(t-\tau)$  is also periodic with period  $T_0$ . Then using property (1.88) (Prob. 1.17), we obtain

$$f(t) = \int_0^{T_0} x_1(\tau) x_2(t-\tau) d\tau = \int_a^{a+T_0} x_1(\tau) x_2(t-\tau) d\tau$$

for an arbitrary a.

(c) We evaluate the periodic convolution graphically. Signals  $x(\tau)$ ,  $x(t-\tau)$ , and  $x(\tau)x(t-\tau)$  are sketched in Fig. 2-13(a), from which we obtain

$$f(t) = \begin{cases} A^2 t & 0 < t \le T_0/2 \\ -A^2 (t - T_0) & T_0/2 < t \le T_0 \end{cases} \text{ and } f(t + T_0) = f(t)$$

which is plotted in Fig. 2-13(b).

## PROPERTIES OF CONTINUOUS-TIME LTI SYSTEMS

- **2.9.** The signals in Figs. 2-14(a) and (b) are the input x(t) and the output y(t), respectively, of a certain continuous-time LTI system. Sketch the output to the following inputs: (a) x(t-2); (b)  $\frac{1}{2}x(t)$ .
  - (a) Since the system is time-invariant, the output will be y(t-2) which is sketched in Fig. 2-14(c).
  - (b) Since the system is linear, the output will be  $\frac{1}{2}y(t)$  which is sketched in Fig. 2-14(d).
- 2.10. Consider a continuous-time LTI system whose step response is given by

$$s(t) = e^{-t}u(t)$$

Determine and sketch the output of this system to the input x(t) shown in Fig. 2-15(a).

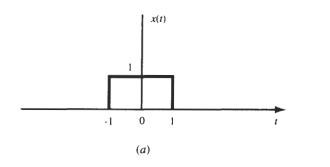
From Fig. 2-15(a) the input x(t) can be expressed as

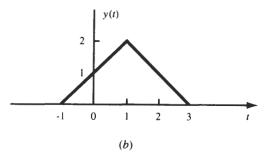
$$x(t) = u(t-1) - u(t-3)$$

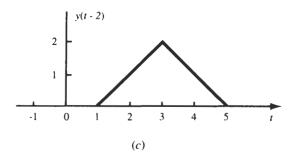
Since the system is linear and time-invariant, the output y(t) is given by

$$y(t) = s(t-1) - s(t-3)$$
  
=  $e^{-(t-1)}u(t-1) - e^{-(t-3)}u(t-3)$ 

which is sketched in Fig. 2-15(b).







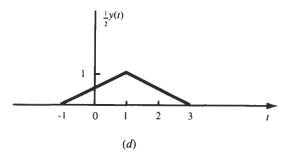
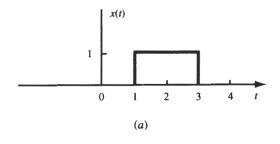


Fig. 2-14



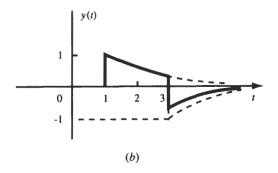


Fig. 2-15

2.11. Consider a continuous-time LTI system described by (see Prob. 1.56)

$$y(t) = \mathbf{T}\{x(t)\} = \frac{1}{T} \int_{t-T/2}^{t+T/2} x(\tau) d\tau$$
 (2.72)

- (a) Find and sketch the impulse response h(t) of the system.
- (b) Is this system causal?
- (a) Equation (2.72) can be rewritten as

$$y(t) = \frac{1}{T} \int_{-\infty}^{t+T/2} x(\tau) d\tau - \frac{1}{T} \int_{-\infty}^{t-T/2} x(\tau) d\tau$$
 (2.73)

Using Eqs. (2.61) and (2.9), Eq. (2.73) can be expressed as

$$y(t) = \frac{1}{T}x(t) * u\left(t + \frac{T}{2}\right) - \frac{1}{T}x(t) * u\left(t - \frac{T}{2}\right)$$

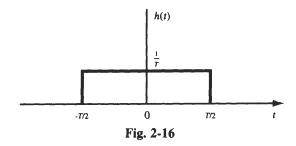
$$= x(t) * \frac{1}{T}\left[u\left(t + \frac{T}{2}\right) - u\left(t - \frac{T}{2}\right)\right] = x(t) * h(t)$$
(2.74)

Thus, we obtain

$$h(t) = \frac{1}{T} \left[ u \left( t + \frac{T}{2} \right) - u \left( t - \frac{T}{2} \right) \right] = \begin{cases} 1/T & -T/2 < t \le T/2 \\ 0 & \text{otherwise} \end{cases}$$
 (2.75)

which is sketched in Fig. 2-16.

(b) From Fig. 2-16 or Eq. (2.75) we see that  $h(t) \neq 0$  for t < 0. Hence, the system is not causal.



**2.12.** Let y(t) be the output of a continuous-time LTI system with input x(t). Find the output of the system if the input is x'(t), where x'(t) is the first derivative of x(t).

From Eq. (2.10)

$$y(t) = h(t) * x(t) = \int_{-\infty}^{\infty} h(\tau)x(t-\tau) d\tau$$

Differentiating both sides of the above convolution integral with respect to t, we obtain

$$y'(t) = \frac{d}{dt} \left[ \int_{-\infty}^{\infty} h(\tau) x(t-\tau) d\tau \right] = \int_{-\infty}^{\infty} \frac{d}{dt} \left[ h(\tau) x(t-\tau) d\tau \right]$$
$$= \int_{-\infty}^{\infty} h(\tau) x'(t-\tau) d\tau = h(t) * x'(t)$$
(2.76)

which indicates that y'(t) is the output of the system when the input is x'(t).

**2.13.** Verify the BIBO stability condition [Eq. (2.21)] for continuous-time LTI systems.

Assume that the input x(t) of a continuous-time LTI system is bounded, that is,

$$|x(t)| \le k_1 \qquad \text{all } t \tag{2.77}$$

Then, using Eq. (2.10), we have

$$|y(t)| = \left| \int_{-\infty}^{\infty} h(\tau) x(t-\tau) d\tau \right| \le \int_{-\infty}^{\infty} |h(\tau) x(t-\tau)| d\tau$$
$$= \int_{-\infty}^{\infty} |h(\tau)| |x(t-\tau)| d\tau \le k_1 \int_{-\infty}^{\infty} |h(\tau)| d\tau$$

since  $|x(t-\tau)| \le k_1$  from Eq. (2.77). Therefore, if the impulse response is absolutely integrable, that is,

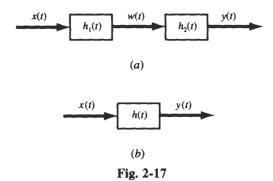
$$\int_{-\infty}^{\infty} |h(\tau)| d\tau = K < \infty$$

then  $|y(t)| \le k_1 K = k_2$  and the system is BIBO stable.

**2.14.** The system shown in Fig. 2-17(a) is formed by connecting two systems in cascade. The impulse responses of the systems are given by  $h_1(t)$  and  $h_2(t)$ , respectively, and

$$h_1(t) = e^{-2t}u(t)$$
  $h_2(t) = 2e^{-t}u(t)$ 

- (a) Find the impulse response h(t) of the overall system shown in Fig. 2-17(b).
- (b) Determine if the overall system is BIBO stable.



(a) Let w(t) be the output of the first system. By Eq. (2.6)

$$w(t) = x(t) * h_1(t) (2.78)$$

Then we have

$$y(t) = w(t) * h_2(t) = [x(t) * h_1(t)] * h_2(t)$$
(2.79)

But by the associativity property of convolution (2.8), Eq. (2.79) can be rewritten as

$$y(t) = x(t) * [h_1(t) * h_2(t)] = x(t) * h(t)$$
(2.80)

Therefore, the impulse response of the overall system is given by

$$h(t) = h_1(t) * h_2(t)$$
 (2.81)

Thus, with the given  $h_1(t)$  and  $h_2(t)$ , we have

$$h(t) = \int_{-\infty}^{\infty} h_1(\tau) h_2(t-\tau) d\tau = \int_{-\infty}^{\infty} e^{-2\tau} u(\tau) 2e^{-(t-\tau)} u(t-\tau) d\tau$$

$$= 2e^{-t} \int_{-\infty}^{\infty} e^{-\tau} u(\tau) u(t-\tau) d\tau = 2e^{-t} \left[ \int_{0}^{t} e^{-\tau} d\tau \right] u(t)$$

$$= 2(e^{-t} - e^{-2t}) u(t)$$

(b) Using the above h(t), we have

$$\int_{-\infty}^{\infty} |h(\tau)| d\tau = 2 \int_{0}^{\infty} (e^{-\tau} - e^{-2\tau}) d\tau = 2 \left[ \int_{0}^{\infty} e^{-\tau} d\tau - \int_{0}^{\infty} e^{-2\tau} d\tau \right]$$
$$= 2(1 - \frac{1}{2}) = 1 < \infty$$

Thus, the system is BIBO stable.

### EIGENFUNCTIONS OF CONTINUOUS-TIME LTI SYSTEMS

2.15. Consider a continuous-time LTI system with the input-output relation given by

$$y(t) = \int_{-\infty}^{t} e^{-(t-\tau)} x(\tau) d\tau$$
 (2.82)

- (a) Find the impulse response h(t) of this system.
- (b) Show that the complex exponential function  $e^{st}$  is an eigenfunction of the system.
- (c) Find the eigenvalue of the system corresponding to  $e^{st}$  by using the impulse response h(t) obtained in part (a).
- (a) From Eq. (2.82), definition (2.1), and Eq. (1.21) we get

$$h(t) = \int_{-\infty}^{t} e^{-(t-\tau)} \delta(\tau) d\tau = e^{-(t-\tau)}|_{\tau=0} = e^{-t} \qquad t > 0$$

$$h(t) = e^{-t} u(t) \qquad (2.83)$$

(b) Let  $x(t) = e^{st}$ . Then

Thus,

$$y(t) = \int_{-\infty}^{t} e^{-(t-\tau)} e^{s\tau} d\tau = e^{-t} \int_{-\infty}^{t} e^{(s+1)\tau} d\tau$$

$$= \frac{1}{s+1} e^{st} = \lambda e^{st} \quad \text{if Re } s > -1$$
(2.84)

Thus, by definition (2.22)  $e^{st}$  is the eigenfunction of the system and the associated eigenvalue is

$$\lambda = \frac{1}{s+1} \tag{2.85}$$

(c) Using Eqs. (2.24) and (2.83), the eigenvalue associated with  $e^{st}$  is given by

$$\lambda = H(s) = \int_{-\infty}^{\infty} h(\tau) e^{-s\tau} d\tau = \int_{-\infty}^{\infty} e^{-\tau} u(\tau) e^{-s\tau} d\tau$$
$$= \int_{0}^{\infty} e^{-(s+1)\tau} d\tau = \frac{1}{s+1} \quad \text{if Re } s > -1$$

which is the same as Eq. (2.85).

**2.16.** Consider the continuous-time LTI system described by

$$y(t) = \frac{1}{T} \int_{t-T/2}^{t+T/2} x(\tau) d\tau$$
 (2.86)

- (a) Find the eigenvalue of the system corresponding to the eigenfunction  $e^{st}$ .
- (b) Repeat part (a) by using the impulse function h(t) of the system.
- (a) Substituting  $x(\tau) = e^{s\tau}$  in Eq. (2.86), we obtain

$$y(t) = \frac{1}{T} \int_{t-T/2}^{t+T/2} e^{s\tau} d\tau$$
$$= \frac{1}{sT} (e^{sT/2} - e^{-sT/2}) e^{st} = \lambda e^{st}$$

Thus, the eigenvalue of the system corresponding to  $e^{st}$  is

$$\lambda = \frac{1}{sT} (e^{sT/2} - e^{-sT/2}) \tag{2.87}$$

(b) From Eq. (2.75) in Prob. 2.11 we have

$$h(t) = \frac{1}{T} \left[ u \left( t + \frac{T}{2} \right) - u \left( t - \frac{T}{2} \right) \right] = \begin{cases} 1/T & -T/2 < t \le T/2 \\ 0 & \text{otherwise} \end{cases}$$

Using Eq. (2.24), the eigenvalue H(s) corresponding to  $e^{st}$  is given by

$$H(s) = \int_{-\infty}^{\infty} h(\tau) e^{-s\tau} d\tau = \frac{1}{T} \int_{-T/2}^{T/2} e^{-s\tau} d\tau = \frac{1}{sT} \left( e^{sT/2} - e^{-sT/2} \right)$$

which is the same as Eq. (2.87).

2.17. Consider a stable continuous-time LTI system with impulse response h(t) that is real and even. Show that  $\cos \omega t$  and  $\sin \omega t$  are eigenfunctions of this system with the same real eigenvalue.

By setting  $s = j\omega$  in Eqs. (2.23) and (2.24), we see that  $e^{j\omega t}$  is an eigenfunction of a continuous-time LTI system and the corresponding eigenvalue is

$$\lambda = H(j\omega) = \int_{-\infty}^{\infty} h(\tau) e^{-j\omega\tau} d\tau \qquad (2.88)$$

Since the system is stable, that is,

$$\int_{-\infty}^{\infty} |h(\tau)| \, d\tau < \infty$$

then

$$\int_{-\infty}^{\infty} |h(\tau)| e^{-j\omega\tau} |d\tau| = \int_{-\infty}^{\infty} |h(\tau)| |e^{-j\omega\tau}| d\tau = \int_{-\infty}^{\infty} |h(\tau)| d\tau < \infty$$

since  $|e^{-j\omega\tau}| = 1$ . Thus,  $H(j\omega)$  converges for any  $\omega$ . Using Euler's formula, we have

$$H(j\omega) = \int_{-\infty}^{\infty} h(\tau) e^{-j\omega\tau} d\tau = \int_{-\infty}^{\infty} h(\tau) (\cos \omega \tau - j \sin \omega \tau) d\tau$$
$$= \int_{-\infty}^{\infty} h(\tau) \cos \omega \tau d\tau - j \int_{-\infty}^{\infty} h(\tau) \sin \omega \tau d\tau \qquad (2.89)$$

Since  $\cos \omega \tau$  is an even function of  $\tau$  and  $\sin \omega \tau$  is an odd function of  $\tau$ , and if h(t) is real and even, then  $h(\tau)\cos \omega \tau$  is even and  $h(\tau)\sin \omega \tau$  is odd. Then by Eqs. (1.75a) and (1.77), Eq. (2.89) becomes

$$H(j\omega) = 2\int_0^\infty h(\tau)\cos\omega\tau \,d\tau \tag{2.90}$$

Since  $\cos \omega \tau$  is an even function of  $\omega$ , changing  $\omega$  to  $-\omega$  in Eq. (2.90) and changing j to -j in Eq. (2.89), we have

$$H(-j\omega) = H(j\omega)^* = 2\int_0^\infty h(\tau)\cos(-\omega\tau) d\tau$$
$$= 2\int_0^\infty h(\tau)\cos\omega\tau d\tau = H(j\omega)$$
(2.91)

Thus, we see that the eigenvalue  $H(j\omega)$  corresponding to the eigenfunction  $e^{j\omega t}$  is real. Let the system be represented by T. Then by Eqs. (2.23), (2.24), and (2.91) we have

$$T\{e^{j\omega t}\} = H(j\omega) e^{j\omega t}$$
 (2.92a)

$$T\{e^{-j\omega t}\} = H(-j\omega) e^{-j\omega t} = H(j\omega) e^{-j\omega t}$$
(2.92b)

Now, since T is linear, we get

$$\mathbf{T}\{\cos\omega t\} = \mathbf{T}\left\{\frac{1}{2}(e^{j\omega t} + e^{-j\omega t})\right\} = \frac{1}{2}\mathbf{T}\{e^{j\omega t}\} + \frac{1}{2}\mathbf{T}\{e^{-j\omega t}\}$$
$$= H(j\omega)\left\{\frac{1}{2}(e^{j\omega t} + e^{-j\omega t})\right\} = H(j\omega)\cos\omega t \tag{2.93a}$$

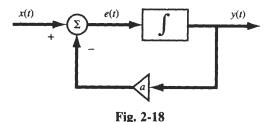
and

$$\mathbf{T}\{\sin \omega t\} = \mathbf{T}\left\{\frac{1}{2j}(e^{j\omega t} - e^{-j\omega t})\right\} = \frac{1}{2j}\mathbf{T}\{e^{j\omega t}\} - \frac{1}{2j}\mathbf{T}\{e^{-j\omega t}\}$$
$$= H(j\omega)\left\{\frac{1}{2j}(e^{j\omega t} - e^{-j\omega t})\right\} = H(j\omega)\sin \omega t \tag{2.93b}$$

Thus, from Eqs. (2.93a) and (2.93b) we see that  $\cos \omega t$  and  $\sin \omega t$  are the eigenfunctions of the system with the same real eigenvalue  $H(j\omega)$  given by Eq. (2.88) or (2.90).

# SYSTEMS DESCRIBED BY DIFFERENTIAL EQUATIONS

**2.18.** The continuous-time system shown in Fig. 2-18 consists of one integrator and one scalar multiplier. Write a differential equation that relates the output y(t) and the input x(t).



Let the input of the integrator shown in Fig. 2-18 be denoted by e(t). Then the input-output relation of the integrator is given by

$$y(t) = \int_{-\infty}^{t} e(\tau) d\tau \tag{2.94}$$

Differentiating both sides of Eq. (2.94) with respect to t, we obtain

$$\frac{dy(t)}{dt} = e(t) \tag{2.95}$$

Next, from Fig. 2-18 the input e(t) to the integrator is given by

$$e(t) = x(t) - ay(t)$$
 (2.96)

Substituting Eq. (2.96) into Eq. (2.95), we get

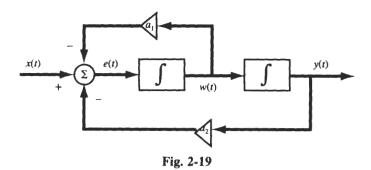
$$\frac{dy(t)}{dt} = x(t) - ay(t)$$

$$\frac{dy(t)}{dt} + ay(t) = x(t)$$
(2.97)

or

which is the required first-order linear differential equation.

**2.19.** The continuous-time system shown in Fig. 2-19 consists of two integrators and two scalar multipliers. Write a differential equation that relates the output y(t) and the input x(t).



Let e(t) and w(t) be the input and the output of the first integrator in Fig. 2-19, respectively. Using Eq. (2.95), the input to the first integrator is given by

$$e(t) = \frac{dw(t)}{dt} = -a_1 w(t) - a_2 y(t) + x(t)$$
 (2.98)

Since w(t) is the input to the second integrator in Fig. 2-19, we have

$$w(t) = \frac{dy(t)}{dt} \tag{2.99}$$

Substituting Eq. (2.99) into Eq. (2.98), we get

$$\frac{d^2y(t)}{dt^2} = -a_1 \frac{dy(t)}{dt} - a_2y(t) + x(t)$$

$$\frac{d^2y(t)}{dt^2} + a_1 \frac{dy(t)}{dt} + a_2y(t) = x(t)$$
(2.100)

or

which is the required second-order linear differential equation.

Note that, in general, the order of a continuous-time LTI system consisting of the interconnection of integrators and scalar multipliers is equal to the number of integrators in the system.

**2.20.** Consider a continuous-time system whose input x(t) and output y(t) are related by

$$\frac{dy(t)}{dt} + ay(t) = x(t) \tag{2.101}$$

where a is a constant.

(a) Find y(t) with the auxiliary condition  $y(0) = y_0$  and

$$x(t) = Ke^{-bt}u(t) \tag{2.102}$$

- (b) Express y(t) in terms of the zero-input and zero-state responses.
- (a) Let

$$y(t) = y_p(t) + y_h(t)$$

where  $y_p(t)$  is the particular solution satisfying Eq. (2.101) and  $y_h(t)$  is the homogeneous solution which satisfies

$$\frac{dy_h(t)}{dt} + ay_h(t) = 0 (2.103)$$

Assume that

$$y_p(t) = Ae^{-bt}$$
  $t > 0$  (2.104)

Substituting Eq. (2.104) into Eq. (2.101), we obtain

$$-bAe^{-bt} + aAe^{-bt} = Ke^{-bt}$$

from which we obtain A = K/(a - b), and

$$y_p(t) = \frac{K}{a-b}e^{-bt}$$
  $t > 0$  (2.105)

To obtain  $y_h(t)$ , we assume

$$v_{L}(t) = Be^{st}$$

Substituting this into Eq. (2.103) gives

$$sBe^{st} + aBe^{st} = (s+a)Be^{st} = 0$$

from which we have s = -a and

$$y_h(t) = Be^{-at}$$

Combining  $y_p(t)$  and  $y_h(t)$ , we get

$$y(t) = Be^{-at} + \frac{K}{a-b}e^{-bt} \qquad t > 0$$
 (2.106)

From Eq. (2.106) and the auxiliary condition  $y(0) = y_0$ , we obtain

$$B = y_0 - \frac{K}{a - b}$$

Thus, Eq. (2.106) becomes

$$y(t) = \left(y_0 - \frac{K}{a - b}\right)e^{-at} + \frac{K}{a - b}e^{-bt} \qquad t > 0$$
 (2.107)

For t < 0, we have x(t) = 0, and Eq. (2.101) becomes Eq. (2.103). Hence,

$$y(t) = Be^{-at} \qquad t < 0$$

From the auxiliary condition  $y(0) = y_0$  we obtain

$$y(t) = y_0 e^{-at} t < 0 (2.108)$$

(b) Combining Eqs. (2.107) and (2.108), y(t) can be expressed in terms of  $y_{zi}(t)$  (zero-input response) and  $y_{zs}(t)$  (zero-state response) as

$$y(t) = y_0 e^{-at} + \frac{K}{a - b} (e^{-bt} - e^{-at}) u(t)$$
  
=  $y_0(t) + y_0(t)$  (2.109)

where

$$y_{ij}(t) = y_0 e^{-at} (2.110a)$$

$$y_{zs}(t) = \frac{K}{a-b} \left( e^{-bt} - e^{-at} \right) u(t)$$
 (2.110b)

- **2.21.** Consider the system in Prob. 2.20.
  - (a) Show that the system is not linear if  $y(0) = y_0 \neq 0$ .
  - (b) Show that the system is linear if y(0) = 0.
  - (a) Recall that a linear system has the property that zero input produces zero output (Sec. 1.5E). However, if we let K = 0 in Eq. (2.102), we have x(t) = 0, but from Eq. (2.109) we see that

$$y(t) = y_0 e^{-at} \neq 0 \qquad y_0 \neq 0$$

Thus, this system is nonlinear if  $y(0) = y_0 \neq 0$ .

(b) If y(0) = 0, the system is linear. This is shown as follows. Let  $x_1(t)$  and  $x_2(t)$  be two input signals and let  $y_1(t)$  and  $y_2(t)$  be the corresponding outputs. That is,

$$\frac{dy_1(t)}{dt} + ay_1(t) = x_1(t) \tag{2.111}$$

$$\frac{dy_2(t)}{dt} + ay_2(t) = x_2(t) \tag{2.112}$$

with the auxiliary conditions

$$y_1(0) = y_2(0) = 0$$
 (2.113)

Consider

$$x(t) = \alpha_1 x_1(t) + \alpha_2 x_2(t)$$

where  $\alpha_1$  and  $\alpha_2$  are any complex numbers. Multiplying Eq. (2.111) by  $\alpha_1$  and Eq. (2.112) by  $\alpha_2$  and adding, we see that

$$y(t) = \alpha_1 y_1(t) + \alpha_2 y_2(t)$$

satisfies the differential equation

$$\frac{dy(t)}{dt} + ay(t) = x(t)$$

and also, from Eq. (2.113)

$$y(0) = \alpha_1 y_1(0) + \alpha_2 y_2(0) = 0$$

Therefore, y(t) is the output corresponding to x(t), and thus the system is linear.

**2.22.** Consider the system in Prob. 2.20. Show that the initial rest condition y(0) = 0 also implies that the system is time-invariant.

Let  $y_1(t)$  be the response to an input  $x_1(t)$  and

$$x_1(t) = 0 t \le 0 (2.114)$$

Then

$$\frac{dy_1(t)}{dt} + ay_1(t) = x_1(t) \tag{2.115}$$

and

$$y_1(0) = 0 (2.116)$$

Now, let  $y_2(t)$  be the response to the shifted input  $x_2(t) = x_1(t - \tau)$ . From Eq. (2.114) we have

$$x_2(t) = 0 \qquad t \le \tau \tag{2.117}$$

Then  $y_2(t)$  must satisfy

$$\frac{dy_2(t)}{dt} + ay_2(t) = x_2(t) \tag{2.118}$$

and

$$y_2(\tau) = 0 (2.119)$$

Now, from Eq. (2.115) we have

$$\frac{dy_1(t-\tau)}{dt} + ay_1(t-\tau) = x_1(t-\tau) = x_2(t)$$

If we let  $y_2(t) = y_1(t - \tau)$ , then by Eq. (2.116) we have

$$y_2(\tau) = y_1(\tau - \tau) = y_1(0) = 0$$

Thus, Eqs. (2.118) and (2.119) are satisfied and we conclude that the system is time-invariant.

**2.23.** Consider the system in Prob. 2.20. Find the impulse response h(t) of the system.

The impulse response h(t) should satisfy the differential equation

$$\frac{dh(t)}{dt} + ah(t) = \delta(t) \tag{2.120}$$

The homogeneous solution  $h_h(t)$  to Eq. (2.120) satisfies

$$\frac{dh_h(t)}{dt} + ah_h(t) = 0 \tag{2.121}$$

To obtain  $h_h(t)$  we assume

$$h_h(t) = ce^{st}$$

Substituting this into Eq. (2.121) gives

$$sce^{st} + ace^{st} = (s+a)ce^{st} = 0$$

from which we have s = -a and

$$h_h(t) = ce^{-at}u(t)$$
 (2.122)

We predict that the particular solution  $h_p(t)$  is zero since  $h_p(t)$  cannot contain  $\delta(t)$ . Otherwise, h(t) would have a derivative of  $\delta(t)$  that is not part of the right-hand side of Eq. (2.120). Thus,

$$h(t) = ce^{-at}u(t) \tag{2.123}$$

To find the constant c, substituting Eq. (2.123) into Eq. (2.120), we obtain

$$\frac{d}{dt}\left[ce^{-at}u(t)\right] + ace^{-at}u(t) = \delta(t)$$

or

$$-ace^{-at}u(t)+ce^{-at}\frac{du(t)}{dt}+ace^{-at}u(t)=\delta(t)$$

Using Eqs. (1.25) and (1.30), the above equation becomes

$$ce^{-at}\frac{du(t)}{dt} = ce^{-at}\delta(t) = c\delta(t) = \delta(t)$$

so that c = 1. Thus, the impulse response is given by

$$h(t) = e^{-at}u(t)$$
 (2.124)

- **2.24.** Consider the system in Prob. 2.20 with y(0) = 0.
  - (a) Find the step response s(t) of the system without using the impulse response h(t).
  - (b) Find the step response s(t) with the impulse response h(t) obtained in Prob. 2.23.
  - (c) Find the impulse response h(t) from s(t).
  - (a) In Prob. 2.20

$$x(t) = Ke^{-bt}u(t)$$

Setting K = 1, b = 0, we obtain x(t) = u(t) and then y(t) = s(t). Thus, setting K = 1, b = 0, and  $y(0) = y_0 = 0$  in Eq. (2.109), we obtain the step response

$$s(t) = \frac{1}{a}(1 - e^{-at})u(t) \tag{2.125}$$

(b) Using Eqs. (2.12) and (2.124) in Prob. 2.23, the step response s(t) is given by

$$s(t) = \int_{-\infty}^{t} h(\tau) d\tau = \int_{-\infty}^{t} e^{-a\tau} u(\tau) d\tau$$
$$= \left[ \int_{0}^{t} e^{-a\tau} d\tau \right] u(t) = \frac{1}{a} (1 - e^{-at}) u(t)$$

which is the same as Eq. (2.125).

(c) Using Eqs. (2.13) and (2.125), the impulse response h(t) is given by

$$h(t) = s'(t) = \frac{d}{dt} \left[ \frac{1}{a} (1 - e^{-at}) u(t) \right]$$
$$= e^{-at} u(t) + \frac{1}{a} (1 - e^{-at}) u'(t)$$

Using Eqs. (1.25) and (1.30), we have

$$\frac{1}{a}(1 - e^{-at})u'(t) = \frac{1}{a}(1 - e^{-at})\delta(t) = \frac{1}{a}(1 - 1)\delta(t) = 0$$

Thus,

$$h(t) = e^{-at}u(t)$$

which is the same as Eq. (1.124).

# 2.25. Consider the system described by

$$y'(t) + 2y(t) = x(t) + x'(t)$$
 (2.126)

Find the impulse response h(t) of the system.

The impulse response h(t) should satisfy the differential equation

$$h'(t) + 2h(t) = \delta(t) + \delta'(t)$$
 (2.127)

The homogeneous solution  $h_h(t)$  to Eq. (2.127) is [see Prob. 2.23 and Eq. (2.122)]

$$h_h(t) = c_1 e^{-2t} u(t)$$

Assuming the particular solution  $h_p(t)$  of the form

$$h_p(t) = c_2 \delta(t)$$

the general solution is

$$h(t) = c_1 e^{-2t} u(t) + c_2 \delta(t)$$
 (2.128)

The delta function  $\delta(t)$  must be present so that h'(t) contributes  $\delta'(t)$  to the left-hand side of Eq. (1.127). Substituting Eq. (2.128) into Eq. (2.127), we obtain

$$-2c_1e^{-2t}u(t) + c_1e^{-2t}u'(t) + c_2\delta'(t) + 2c_1e^{-2t}u(t) + 2c_2\delta(t)$$
  
=  $\delta(t) + \delta'(t)$ 

Again, using Eqs. (1.25) and (1.30), we have

$$(c_1 + 2c_2)\delta(t) + c_2\delta'(t) = \delta(t) + \delta'(t)$$

Equating coefficients of  $\delta(t)$  and  $\delta'(t)$ , we obtain

$$c_1 + 2c_2 = 1$$
  $c_2 = 1$ 

from which we have  $c_1 = -1$  and  $c_2 = 1$ . Substituting these values in Eq. (2.128), we obtain

$$h(t) = -e^{-2t}u(t) + \delta(t)$$
 (2.129)

### RESPONSES OF A DISCRETE-TIME LTI SYSTEM AND CONVOLUTION

## **2.26.** Verify Eqs. (2.36) and (2.37), that is,

- (a) x[n]\*h[n] = h[n]\*x[n]
- (b)  $\{x[n] * h_1[n]\} * h_2[n] = x[n] * \{h_1[n] * h_2[n]\}$
- (a) By definition (2.35)

$$x[n] * h[n] = \sum_{k=-\infty}^{\infty} x[k]h[n-k]$$

By changing the variable n - k = m, we have

$$x[n]*h[n] = \sum_{m=-\infty}^{\infty} x[n-m]h[m] = \sum_{m=-\infty}^{\infty} h[m]x[n-m] = h[n]*x[n]$$

(b) Let  $x[n] * h_1[n] = f_1[n]$  and  $h_1[n] * h_2[n] = f_2[n]$ . Then

$$f_1[n] = \sum_{k=-\infty}^{\infty} x[k]h_1[n-k]$$

and

$$\{x[n] * h_1[n]\} * h_2[n] = f_1[n] * h_2[n] = \sum_{m=-\infty}^{\infty} f_1[m] h_2[n-m]$$

$$= \sum_{m=-\infty}^{\infty} \left[ \sum_{k=-\infty}^{\infty} x[k] h_1[m-k] \right] h_2[n-m]$$

Substituting r = m - k and interchanging the order of summation, we have

$${x[n]*h_1[n]}*h_2[n] = \sum_{k=-\infty}^{\infty} x[k] \left(\sum_{r=-\infty}^{\infty} h_1[r]h_2[n-k-r]\right)$$

Now, since

$$f_2[n] = \sum_{r=-\infty}^{\infty} h_1[r]h_2[n-r]$$

we have

$$f_2[n-k] = \sum_{r=-\infty}^{\infty} h_1[r]h_2[n-k-r]$$

Thus,

$$\{x[n] * h_1[n]\} * h_2[n] = \sum_{k=-\infty}^{\infty} x[k] f_2[n-k]$$

$$= x[n] * f_2[n] = x[n] * \{h_1[n] * h_2[n]\}$$

### 2.27. Show that

(a) 
$$x[n] * \delta[n] = x[n]$$
 (2.130)

(b) 
$$x[n] * \delta[n - n_0] = x[n - n_0]$$
 (2.131)

(c) 
$$x[n] * u[n] = \sum_{k=-\infty}^{n} x[k]$$
 (2.132)

(d) 
$$x[n] * u[n - n_0] = \sum_{k = -\infty}^{n - n_0} x[k]$$
 (2.133)

(a) By Eq. (2.35) and property (1.46) of  $\delta[n-k]$  we have

$$x[n] * \delta[n] = \sum_{k=-\infty}^{\infty} x[k] \delta[n-k] = x[n]$$

(b) Similarly, we have

$$x[n] * \delta[n - n_0] = \sum_{k = -\infty}^{\infty} x[k] \delta[n - k - n_0] = x[n - n_0]$$

(c) By Eq. (2.35) and definition (1.44) of u[n-k] we have

$$x[n] * u[n] = \sum_{k=-\infty}^{\infty} x[k]u[n-k] = \sum_{k=-\infty}^{n} x[k]$$

(d) In a similar manner, we have

$$x[n] * u[n - n_0] = \sum_{k = -\infty}^{\infty} x[k]u[n - k - n_0] = \sum_{k = -\infty}^{n - n_0} x[k]$$

**2.28.** The input x[n] and the impulse response h[n] of a discrete-time LTI system are given by

$$x[n] = u[n]$$
  $h[n] = \alpha^n u[n]$   $0 < \alpha < 1$ 

- (a) Compute the output y[n] by Eq. (2.35).
- (b) Compute the output y[n] by Eq. (2.39).
- (a) By Eq. (2.35) we have

$$y[n] = x[n] * h[n] = \sum_{k=-\infty}^{\infty} x[k]h[n-k]$$

Sequences x[k] and h[n-k] are shown in Fig. 2-20(a) for n < 0 and n > 0. From Fig. 2-20(a) we see that for n < 0, x[k] and h[n-k] do not overlap, while for  $n \ge 0$ , they overlap from k = 0 to k = n. Hence, for n < 0, y[n] = 0. For  $n \ge 0$ , we have

$$y[n] = \sum_{k=0}^{n} \alpha^{n-k}$$

Changing the variable of summation k to m = n - k and using Eq. (1.90), we have

$$y[n] = \sum_{m=n}^{0} \alpha^{m} = \sum_{m=0}^{n} \alpha^{m} = \frac{1 - \alpha^{n+1}}{1 - \alpha}$$

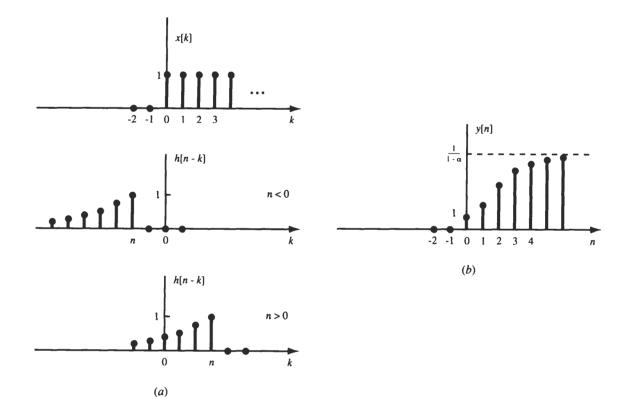


Fig. 2-20

Thus, we can write the output y[n] as

$$y[n] = \left(\frac{1 - \alpha^{n+1}}{1 - \alpha}\right) u[n] \tag{2.134}$$

which is sketched in Fig. 2-20(b).

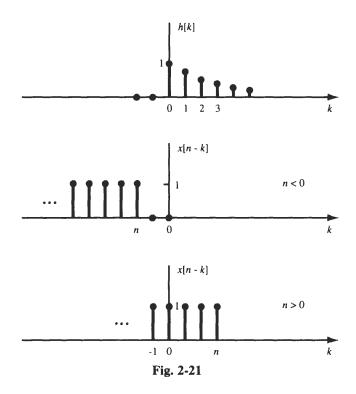
(b) By Eq. (2.39)

$$y[n] = h[n] * x[n] = \sum_{k=-\infty}^{\infty} h[k]x[n-k]$$

Sequences h[k] and x[n-k] are shown in Fig. 2-21 for n < 0 and n > 0. Again from Fig. 2-21 we see that for n < 0, h[k] and x[n-k] do not overlap, while for  $n \ge 0$ , they overlap from k = 0 to k = n. Hence, for n < 0, y[n] = 0. For  $n \ge 0$ , we have

$$y[n] = \sum_{k=0}^{n} \alpha^{k} = \frac{1 - \alpha^{n+1}}{1 - \alpha}$$

Thus, we obtain the same result as shown in Eq. (2.134).



# **2.29.** Compute y[n] = x[n] \* h[n], where

(a) 
$$x[n] = \alpha^n u[n], h[n] = \beta^n u[n]$$

(b) 
$$x[n] = \alpha^n u[n], h[n] = \alpha^{-n} u[-n], 0 < \alpha < 1$$

(a) From Eq. (2.35) we have

$$y[n] = \sum_{k=-\infty}^{\infty} x[k]h[n-k] = \sum_{k=-\infty}^{\infty} \alpha^{k}u[k]\beta^{n-k}u[n-k]$$
$$= \sum_{k=-\infty}^{\infty} \alpha^{k}\beta^{n-k}u[k]u[n-k]$$
$$u[k]u[n-k] = \begin{cases} 1 & 0 \le k \le n \\ 0 & \text{otherwise} \end{cases}$$

Since

we have

$$y[n] = \sum_{k=0}^{n} \alpha^{k} \beta^{n-k} = \beta^{n} \sum_{k=0}^{n} \left(\frac{\alpha}{\beta}\right)^{k} \qquad n \ge 0$$

Using Eq. (1.90), we obtain

$$y[n] = \begin{cases} \beta^n \frac{1 - (\alpha/\beta)^{n+1}}{1 - (\alpha/\beta)} u[n] & \alpha \neq \beta \\ \beta^n (n+1) u[n] & \alpha = \beta \end{cases}$$
 (2.135a)

or

$$y[n] = \begin{cases} \frac{1}{\beta - \alpha} (\beta^{n+1} - \alpha^{n+1}) u[n] & \alpha \neq \beta \\ \beta^{n} (n+1) u[n] & \alpha = \beta \end{cases}$$
 (2.135b)

(b)

$$y[n] = \sum_{k=-\infty}^{\infty} x[k]h[n-k] = \sum_{k=-\infty}^{\infty} \alpha^k u[k]\alpha^{-(n-k)}u[-(n-k)]$$
$$= \sum_{k=-\infty}^{\infty} \alpha^{-n}\alpha^{2k}u[k]u[k-n]$$

For  $n \leq 0$ , we have

$$u[k]u[k-n] = \begin{cases} 1 & 0 \le k \\ 0 & \text{otherwise} \end{cases}$$

Thus, using Eq. (1.91), we have

$$y[n] = \alpha^{-n} \sum_{k=0}^{\infty} \alpha^{2k} = \alpha^{-n} \sum_{k=0}^{\infty} (\alpha^2)^k = \frac{\alpha^{-n}}{1 - \alpha^2} \qquad n \le 0$$
 (2.136a)

For  $n \ge 0$ , we have

$$u[k]u[k-n] = \begin{cases} 1 & n \le k \\ 0 & \text{otherwise} \end{cases}$$

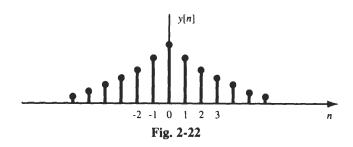
Thus, using Eq. (1.92), we have

$$y[n] = \alpha^{-n} \sum_{k=n}^{\infty} (\alpha^2)^k = \alpha^{-n} \frac{\alpha^{2n}}{1 - \alpha^2} = \frac{\alpha^n}{1 - \alpha^2} \qquad n \ge 0$$
 (2.136b)

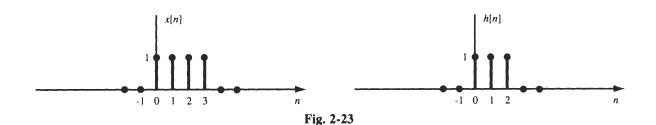
Combining Eqs. (2.136a) and (2.136b), we obtain

$$y[n] = \frac{\alpha^{|n|}}{1 - \alpha^2} \qquad \text{all } n \qquad (2.137)$$

which is sketched in Fig. 2-22.



**2.30.** Evaluate y[n] = x[n] \* h[n], where x[n] and h[n] are shown in Fig. 2-23, (a) by an analytical technique, and (b) by a graphical method.



(a) Note that x[n] and h[n] can be expressed as

$$x[n] = \delta[n] + \delta[n-1] + \delta[n-2] + \delta[n-3]$$
  
$$h[n] = \delta[n] + \delta[n-1] + \delta[n-2]$$

Now, using Eqs. (2.38), (2.130), and (2.131), we have

$$x[n]*h[n] = x[n]*\{\delta[n] + \delta[n-1] + \delta[n-2]\}$$

$$= x[n]*\delta[n] + x[n]*\delta[n-1] + x[n]*\delta[n-2]\}$$

$$= x[n] + x[n-1] + x[n-2]$$
Thus,
$$y[n] = \delta[n] + \delta[n-1] + \delta[n-2] + \delta[n-3]$$

$$+ \delta[n-1] + \delta[n-2] + \delta[n-3] + \delta[n-4]$$

$$+ \delta[n-2] + \delta[n-3] + \delta[n-4] + \delta[n-5]$$
or
$$y[n] = \delta[n] + 2\delta[n-1] + 3\delta[n-2] + 3\delta[n-3] + 2\delta[n-4] + \delta[n-5]$$
or
$$y[n] = \{1, 2, 3, 3, 2, 1\}$$

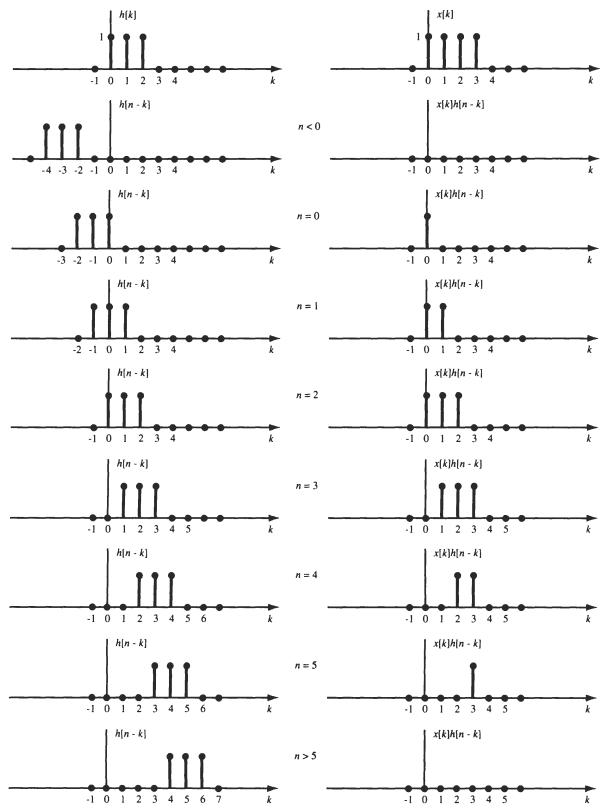


Fig. 2-24

(b) Sequences h[k], x[k] and h[n-k], x[k]h[n-k] for different values of n are sketched in Fig. 2-24. From Fig. 2-24 we see that x[k] and h[n-k] do not overlap for n < 0 and n > 5, and hence y[n] = 0 for n < 0 and n > 5. For  $0 \le n \le 5$ , x[k] and h[n - k] overlap. Thus, summing x[k]h[n-k] for  $0 \le n \le 5$ , we obtain

$$y[0] = 1$$

$$y[1] = 2$$
  $y[2] = 3$   $y[3] = 3$   $y[4] = 2$   $y[5] = 1$ 

$$y[2] = 3$$

$$y[3] = 3$$

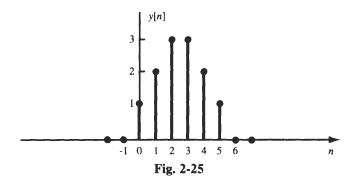
$$y[4] = 2$$

$$y[5] = 1$$

or

$$y[n] = \{1, 2, 3, 3, 2, 1\}$$

which is plotted in Fig. 2-25.



**2.31.** If  $x_1[n]$  and  $x_2[n]$  are both periodic sequences with common period N, the convolution of  $x_1[n]$  and  $x_2[n]$  does not converge. In this case, we define the *periodic* convolution of  $x_1[n]$  and  $x_2[n]$  as

$$f[n] = x_1[n] \otimes x_2[n] = \sum_{k=0}^{N-1} x_1[k] x_2[n-k]$$
 (2.138)

Show that f[n] is periodic with period N.

Since  $x_2[n]$  is periodic with period N, we have

$$x_2[(n-k)+N] = x_2[n-k]$$

Then from Eq. (2.138) we have

$$f[n+N] = \sum_{k=0}^{N-1} x_1[k] x_2[n+N-k] = \sum_{k=0}^{N-1} x_1[k] x_2[(n-k)+N]$$
$$= \sum_{k=0}^{N-1} x_1[k] x_2[(n-k)] = f[n]$$

Thus, f[n] is periodic with period N.

**2.32.** The step response s[n] of a discrete-time LTI system is given by

$$s[n] = \alpha^n u[n] \qquad 0 < \alpha < 1$$

Find the impulse response h[n] of the system.

From Eq. (2.41) the impulse response h[n] is given by

$$h[n] = s[n] - s[n-1] = \alpha^{n}u[n] - \alpha^{n-1}u[n-1]$$

$$= \{\delta[n] + \alpha^{n}u[n-1]\} - \alpha^{n-1}u[n-1]$$

$$= \delta[n] - (1-\alpha)\alpha^{n-1}u[n-1]$$

### PROPERTIES OF DISCRETE-TIME LTI SYSTEMS

**2.33.** Show that if the input x[n] to a discrete-time LTI system is periodic with period N, then the output y[n] is also periodic with period N.

Let h[n] be the impulse response of the system. Then by Eq. (2.39) we have

$$y[n] = \sum_{k=-\infty}^{\infty} h[k]x[n-k]$$

Let n = m + N. Then

$$y[m+N] = \sum_{k=-\infty}^{\infty} h[k]x[m+N-k] = \sum_{k=-\infty}^{\infty} h[k]x[(m-k)+N]$$

Since x[n] is periodic with period N, we have

$$x[(m-k)+N] = x[m-k]$$

Thus,

$$y[m+N] = \sum_{k=-\infty}^{\infty} h[k]x[m-k] = y[m]$$

which indicates that the output y[n] is periodic with period N.

**2.34.** The impulse response h[n] of a discrete-time LTI system is shown in Fig. 2-26(a). Determine and sketch the output y[n] of this system to the input x[n] shown in Fig. 2-26(b) without using the convolution technique.

From Fig. 2-26(b) we can express x[n] as

$$x[n] = \delta[n-2] - \delta[n-4]$$

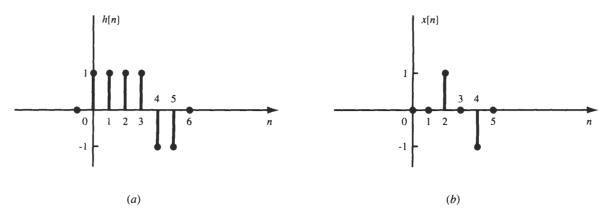


Fig. 2-26

Since the system is linear and time-invariant and by the definition of the impulse response, we see that the output y[n] is given by

$$y[n] = h[n-2] - h[n-4]$$

which is sketched in Fig. 2-27.

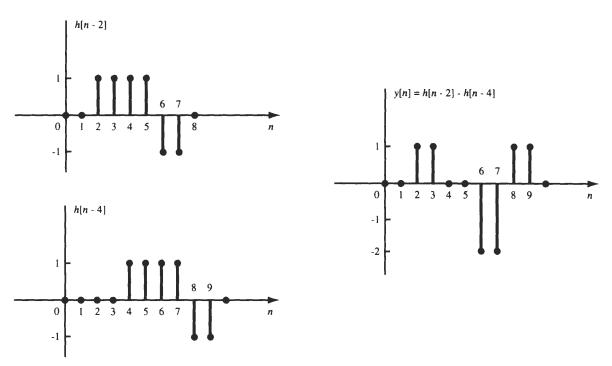


Fig. 2-27

**2.35.** A discrete-time system is causal if for every choice of  $n_0$  the value of the output sequence y[n] at  $n = n_0$  depends on only the values of the input sequence x[n] for  $n \le n_0$  (see Sec. 1.5D). From this definition derive the causality condition (2.44) for a discrete-time LTI system, that is,

$$h[n] = 0 \qquad n < 0$$

From Eq. (2.39) we have

$$y[n] = \sum_{k=-\infty}^{\infty} h[k]x[n-k]$$

$$= \sum_{k=-\infty}^{-1} h[k]x[n-k] + \sum_{k=0}^{\infty} h[k]x[n-k]$$
 (2.139)

Note that the first summation represents a weighted sum of future values of x[n]. Thus, if the system is causal, then

$$\sum_{k=-\infty}^{-1} h[k]x[n-k] = 0$$

This can be true only if

$$h[n] = 0 \qquad n < 0$$

Now if h[n] = 0 for n < 0, then Eq. (2.139) becomes

$$y[n] = \sum_{k=0}^{\infty} h[k]x[n-k]$$

which indicates that the value of the output y[n] depends on only the past and the present input values.

**2.36.** Consider a discrete-time LTI system whose input x[n] and output y[n] are related by

$$y[n] = \sum_{k=-\infty}^{n} 2^{k-n} x[k+1]$$

Is the system causal?

By definition (2.30) and Eq. (1.48) the impulse response h[n] of the system is given by

$$h[n] = \sum_{k=-\infty}^{n} 2^{k-n} \delta[k+1] = \sum_{k=-\infty}^{n} 2^{-(n+1)} \delta[k+1] = 2^{-(n+1)} \sum_{k=-\infty}^{n} \delta[k+1]$$

By changing the variable k + 1 = m and by Eq. (1.50) we obtain

$$h[n] = 2^{-(n+1)} \sum_{m=-\infty}^{n+1} \delta[m] = 2^{-(n+1)} u[n+1]$$
 (2.140)

From Eq. (2.140) we have  $h[-1] = u[0] = 1 \neq 0$ . Thus, the system is not causal.

**2.37.** Verify the BIBO stability condition [Eq. (2.49)] for discrete-time LTI systems.

Assume that the input x[n] of a discrete-time LTI system is bounded, that is,

$$|x[n]| \le k, \qquad \text{all } n \tag{2.141}$$

Then, using Eq. (2.35), we have

$$|y[n]| = \left| \sum_{k=-\infty}^{\infty} h[k] x[n-k] \right| \le \sum_{k=-\infty}^{\infty} |h[k]| |x[n-k]| \le k_1 \sum_{k=-\infty}^{\infty} |h[k]|$$

Since  $|x[n-k)| \le k_1$  from Eq. (2.141). Therefore, if the impulse response is absolutely summable, that is,

$$\sum_{k=-\infty}^{\infty} |h[k]| = K < \infty$$

we have

$$|y[n]| \le k_1 K = k_2 < \infty$$

and the system is BIBO stable.

**2.38.** Consider a discrete-time LTI system with impulse response h[n] given by

$$h[n] = \alpha^n u[n]$$

- (a) Is this system causal?
- (b) Is this system BIBO stable?

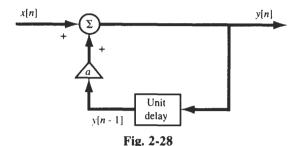
- (a) Since h[n] = 0 for n < 0, the system is causal.
- (b) Using Eq. (1.91) (Prob. 1.19), we have

$$\sum_{k=-\infty}^{\infty} |h[k]| = \sum_{k=-\infty}^{\infty} |\alpha^k u[n]| = \sum_{k=0}^{\infty} |\alpha|^k = \frac{1}{1-|\alpha|} \qquad |\alpha| < 1$$

Therefore, the system is BIBO stable if  $|\alpha| < 1$  and unstable if  $|\alpha| \ge 1$ .

# SYSTEMS DESCRIBED BY DIFFERENCE EQUATIONS

**2.39.** The discrete-time system shown in Fig. 2-28 consists of one unit delay element and one scalar multiplier. Write a difference equation that relates the output y[n] and the input x[n].



In Fig. 2-28 the output of the unit delay element is y(n-1). Thus, from Fig. 2-28 we see that

$$y[n] = ay[n-1] + x[n]$$
 (2.142)

or

$$y[n] - ay[n-1] = x[n]$$
 (2.143)

which is the required first-order linear difference equation.

**2.40.** The discrete-time system shown in Fig. 2-29 consists of two unit delay elements and two scalar multipliers. Write a difference equation that relates the output y[n] and the input x[n].

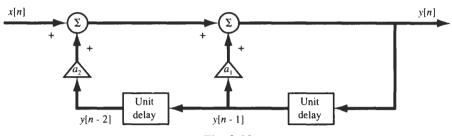


Fig. 2-29

In Fig. 2-29 the output of the first (from the right) unit delay element is y[n-1] and the output of the second (from the right) unit delay element is y[n-2]. Thus, from Fig. 2-29 we see that

$$y[n] = a_1 y[n-1] + a_2 y[n-2] + x[n]$$
 (2.144)

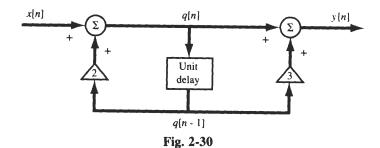
or

$$y[n] - a_1 y[n-1] - a_2 y[n-2] = x[n]$$
 (2.145)

which is the required second-order linear difference equation.

Note that, in general, the order of a discrete-time LTI system consisting of the interconnection of unit delay elements and scalar multipliers is equal to the number of unit delay elements in the system.

**2.41.** Consider the discrete-time system in Fig. 2-30. Write a difference equation that relates the output y[n] and the input x[n].



Let the input to the unit delay element be q[n]. Then from Fig. 2-30 we see that

$$q[n] = 2q[n-1] + x[n]$$
 (2.146a)

$$y[n] = q[n] + 3q[n-1]$$
 (2.146b)

Solving Eqs. (2.146a) and (2.146b) for q[n] and q[n-1] in terms of x[n] and y[n], we obtain

$$q[n] = \frac{2}{5}y[n] + \frac{3}{5}x[n]$$
 (2.147a)

$$q[n-1] = \frac{1}{5}y[n] - \frac{1}{5}x[n] \tag{2.147b}$$

Changing n to (n-1) in Eq. (2.147a), we have

$$q[n-1] = \frac{2}{5}y[n-1] + \frac{3}{5}x[n-1]$$
 (2.147c)

Thus, equating Eq. (2.147b) and (Eq. (2.147c), we have

$$\frac{1}{5}y[n] - \frac{1}{5}x[n] = \frac{2}{5}y[n-1] + \frac{3}{5}x[n-1]$$

Multiplying both sides of the above equation by 5 and rearranging terms, we obtain

$$y[n] - 2y[n-1] = x[n] + 3x[n-1]$$
 (2.148)

which is the required difference equation.

**2.42.** Consider a discrete-time system whose input x[n] and output y[n] are related by

$$y[n] - ay[n-1] = x[n]$$
 (2.149)

where a is a constant. Find y[n] with the auxiliary condition  $y[-1] = y_{-1}$  and

$$x[n] = Kb^n u[n] \tag{2.150}$$

Let

$$y[n] = y_p[n] + y_h[n]$$

where  $y_p[n]$  is the particular solution satisfying Eq. (2.149) and  $y_h[n]$  is the homogeneous solution which satisfies

$$y[n] - ay[n-1] = 0 (2.151)$$

Assume that

$$y_p[n] = Ab^n \qquad n \ge 0 \tag{2.152}$$

Substituting Eq. (2.152) into Eq. (2.149), we obtain

$$Ab^n - aAb^{n-1} = Kb^n$$

from which we obtain A = Kb/(b-a), and

$$y_p[n] = \frac{K}{b-a}b^{n+1} \qquad n \ge 0$$
 (2.153)

To obtain  $y_h[n]$ , we assume

$$y_h[n] = Bz^n$$

Substituting this into Eq. (2.151) gives

$$Bz^{n} - aBz^{n-1} = (z - a)Bz^{n-1} = 0$$

from which we have z = a and

$$y_h[n] = Ba^n \tag{2.154}$$

Combining  $y_p[n]$  and  $y_h[n]$ , we get

$$y[n] = Ba^{n} + \frac{K}{b-a}b^{n+1} \qquad n \ge 0$$
 (2.155)

In order to determine B in Eq. (2.155) we need the value of y[0]. Setting n = 0 in Eqs. (2.149) and (2.150), we have

$$y[0] - ay[-1] = y[0] - ay_{-1} = x[0] = K$$
$$y[0] = K + ay_{-1}$$
(2.156)

or

Setting n = 0 in Eq. (2.155), we obtain

$$y[0] = B + K \frac{b}{b - a} \tag{2.157}$$

Therefore, equating Eqs. (2.156) and (2.157), we have

$$K + ay_{-1} = B + K \frac{b}{b - a}$$

from which we obtain

$$B = ay_{-1} - K \frac{a}{b - a}$$

Hence, Eq. (2.155) becomes

$$y[n] = y_{-1}a^{n+1} + K\frac{b^{n+1} - a^{n+1}}{b - a} \qquad n \ge 0$$
 (2.158)

For n < 0, we have x[n] = 0, and Eq. (2.149) becomes Eq. (2.151). Hence,

$$y[n] = Ba^n \tag{2.159}$$

From the auxiliary condition  $y[-1] = y_{-1}$ , we have

$$y[-1] = y_{-1} = Ba^{-1}$$

from which we obtain  $B = y_{-1}a$ . Thus,

$$y[n] = y_{-1}a^{n+1}$$
  $n < 0$  (2.160)

Combining Eqs. (2.158) and (2.160), y[n] can be expressed as

$$y[n] = y_{-1}a^{n+1} + K\frac{b^{n+1} - a^{n+1}}{b - a}u[n]$$
 (2.161)

Note that as in the continuous-time case (Probs. 2.21 and 2.22), the system described by Eq. (2.149) is not linear if  $y[-1] \neq 0$ . The system is causal and time-invariant if it is initially at rest, that is, y[-1] = 0. Note also that Eq. (2.149) can be solved recursively (see Prob. 2.43).

**2.43.** Consider the discrete-time system in Prob. 2.42. Find the output y[n] when  $x[n] = K\delta[n]$  and  $y[-1] = y_{-1} = \alpha$ .

We can solve Eq. (2.149) for successive values of y[n] for  $n \ge 0$  as follows: rearrange Eq. (2.149) as

$$y[n] = ay[n-1] + x[n]$$
 (2.162)

Then

$$y[0] = ay[-1] + x[0] = a\alpha + K$$

$$y[1] = ay[0] + x[1] = a(a\alpha + K)$$

$$y[2] = ay[1] + x[2] = a^{2}(a\alpha + K)$$

$$\vdots$$

$$y[n] = ay[n-1] + x[n] = a^{n}(a\alpha + K) = a^{n+1}\alpha + a^{n}K$$
(2.163)

Similarly, we can also determine y[n] for n < 0 by rearranging Eq. (2.149) as

$$y[n-1] = \frac{1}{a} \{ y[n] - x[n] \}$$
 (2.164)

Then

$$y[-1] = \alpha$$

$$y[-2] = \frac{1}{a} \{ y[-1] - x[-1] \} = \frac{1}{a} \alpha = a^{-1} \alpha$$

$$y[-3] = \frac{1}{a} \{ y[-2] - x[-2] \} = a^{-2} \alpha$$

$$\vdots$$

$$y[-n] = \frac{1}{a} \{ y[-n+1] - x[-n+1] \} = a^{-n+1} \alpha$$
 (2.165)

Combining Eqs. (2.163) and (2.165), we obtain

$$y[n] = a^{n+1}\alpha + Ka^nu[n]$$
 (2.166)

- 2.44. Consider the discrete-time system in Prob. 2.43 for an initially at rest condition.
  - (a) Find in impulse response h[n] of the system.
  - (b) Find the step response s[n] of the system.
  - (c) Find the impulse response h[n] from the result of part (b).
  - (a) Setting K = 1 and  $y[-1] = \alpha = 0$  in Eq. (2.166), we obtain

$$h[n] = a^n u[n] \tag{2.167}$$

(b) Setting K = 1, b = 1, and  $y[-1] = y_{-1} = 0$  in Eq. (2.161), we obtain

$$s[n] = \left(\frac{1 - a^{n+1}}{1 - a}\right) u[n] \tag{2.168}$$

(c) From Eqs. (2.41) and (2.168) the impulse response h[n] is given by

$$h[n] = s[n] - s[n-1] = \left(\frac{1-a^{n+1}}{1-a}\right)u[n] - \left(\frac{1-a^n}{1-a}\right)u[n-1]$$

When n = 0,

$$h[0] = \left(\frac{1-a}{1-a}\right)u[0] = 1$$

When  $n \ge 1$ ,

$$h[n] = \frac{1}{1-a} \left[ 1 - a^{n+1} - (1-a^n) \right] = \frac{a^n (1-a)}{1-a} = a^n$$

Thus,

$$h[n] = a^n u[n]$$

which is the same as Eq. (2.167).

- **2.45.** Find the impulse response h[n] for each of the causal LTI discrete-time systems satisfying the following difference equations and indicate whether each system is a FIR or an IIR system.
  - (a) y[n] = x[n] 2x[n-2] + x[n-3]
  - (b) v[n] + 2v[n-1] = x[n] + x[n-1]
  - (c)  $y[n] \frac{1}{2}y[n-2] = 2x[n] x[n-2]$
  - (a) By definition (2.56)

$$h[n] = \delta[n] - 2\delta[n-2] + \delta[n-3]$$

or

$$h[n] = \{1,0,-2,1\}$$

Since h[n] has only four terms, the system is a FIR system.

(b) 
$$h[n] = -2h[n-1] + \delta[n] + \delta[n-1]$$
  
Since the system is causal,  $h[-1] = 0$ . Then
$$h[0] = -2h[-1] + \delta[0] + \delta[-1] = \delta[0] = 1$$

$$h[1] = -2h[0] + \delta[1] + \delta[0] = -2 + 1 = -1$$

$$h[2] = -2h[1] + \delta[2] + \delta[1] = -2(-1) = 2$$

$$h[3] = -2h[2] + \delta[3] + \delta[2] = -2(2) = -2^2$$

$$\vdots$$

$$h[n] = -2h[n-1] + \delta[n] + \delta[n-1] = (-1)^n 2^{n-1}$$
Hence,
$$h[n] = \delta[n] + (-1)^n 2^{n-1} u[n-1]$$

Since h[n] has infinite terms, the system is an IIR system.

(c) 
$$h[n] = \frac{1}{2}h[n-2] + 2\delta[n] - \delta[n-2]$$
  
Since the system is causal,  $h[-2] = h[-1] = 0$ . Then
$$h[0] = \frac{1}{2}h[-2] + 2\delta[0] - \delta[-2] = 2\delta[0] = 2$$

$$h[1] = \frac{1}{2}h[-1] + 2\delta[1] - \delta[-1] = 0$$

$$h[2] = \frac{1}{2}h[0] + 2\delta[2] - \delta[0] = \frac{1}{2}(2) - 1 = 0$$

$$h[3] = \frac{1}{2}h[1] + 2\delta[3] - \delta[1] = 0$$

$$\vdots$$

Hence,

Hence.

$$h[n] = 2\delta[n]$$

Since h[n] has only one term, the system is a FIR system.

# **Supplementary Problems**

**2.46.** Compute the convolution y(t) = x(t) \* h(t) of the following pair of signals:

(a) 
$$x(t) = \begin{cases} 1 & -a < t \le a \\ 0 & \text{otherwise} \end{cases}$$
,  $h(t) = \begin{cases} 1 & -a < t \le a \\ 0 & \text{otherwise} \end{cases}$   
(b)  $x(t) = \begin{cases} t & 0 < t \le T \\ 0 & \text{otherwise} \end{cases}$ ,  $h(t) = \begin{cases} 1 & 0 < t \le 2T \\ 0 & \text{otherwise} \end{cases}$   
(c)  $x(t) = u(t-1), h(t) = e^{-3t}u(t)$   
Ans. (a)  $y(t) = \begin{cases} 2a - |t| & |t| < 2a \\ 0 & |t| \ge 2a \end{cases}$   
(b)  $y(t) = \begin{cases} 0 & t < 0 \\ \frac{1}{2}t^2 & 0 < t \le T \\ -\frac{1}{2}t^2 + 2T - \frac{5}{2}T^2 & 2T < t \le 3T \\ 0 & 3T < t \end{cases}$ 

(c) 
$$\frac{1}{2}(1-e^{-3(t-1)})u(t-1)$$

- **2.47.** Compute the convolution sum y[n] = x[n] \* h[n] of the following pairs of sequences:
  - (a)  $x[n] = u[n], h[n] = 2^n u[-n]$
  - (b)  $x[n] = u[n] u[n N], h[n] = \alpha^n u[n], 0 < \alpha < 1$
  - (c)  $x[n] = (\frac{1}{2})^n u[n], h[n] = \delta[n] \frac{1}{2}\delta[n-1]$

Ans. (a) 
$$y[n] = \begin{cases} 2^{1-n} & n \le 0 \\ 2 & n > 0 \end{cases}$$
  
(b)  $y[n] = \begin{cases} 0 & n < 0 \\ \frac{1-\alpha^{n+1}}{1-\alpha} & 0 \le n \le N-1 \\ \alpha^{n-N+1} \left(\frac{1-\alpha^N}{1-\alpha}\right) & N-1 < n \end{cases}$   
(c)  $y[n] = \delta[n]$ 

**2.48.** Show that if y(t) = x(t) \* h(t), then

$$y'(t) = x'(t) * h(t) = x(t) * h'(t)$$

*Hint*: Differentiate Eqs. (2.6) and (2.10) with respect to t.

2.49. Show that

$$x(t) * \delta'(t) = x'(t)$$

Hint: Use the result from Prob. 2.48 and Eq. (2.58).

**2.50.** Let y[n] = x[n] \* h[n]. Then show that

$$x[n-n_1]*h[n-n_2]=y[n-n_1-n_2]$$

Hint: See Prob. 2.3.

**2.51.** Show that

$$x_1[n] \otimes x_2[n] = \sum_{k=n_0}^{n_0+N-1} x_1[k] x_2[n-k]$$

for an arbitrary starting point  $n_0$ .

Hint: See Probs. 2.31 and 2.8.

**2.52.** The step response s(t) of a continuous-time LTI system is given by

$$s(t) = [\cos \omega_0 t] u(t)$$

Find the impulse response h(t) of the system.

Ans. 
$$h(t) = \delta(t) - \omega_0 [\sin \omega_0 t] u(t)$$

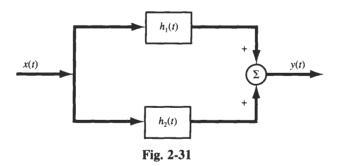
**2.53.** The system shown in Fig. 2-31 is formed by connection two systems *in parallel*. The impulse responses of the systems are given by

$$h_1(t) = e^{-2t}u(t)$$
 and  $h_2(t) = 2e^{-t}u(t)$ 

- (a) Find the impulse response h(t) of the overall system.
- (b) Is the overall system stable?

Ans. (a) 
$$h(t) = (e^{-2t} + 2e^{-t})u(t)$$

(b) Yes



**2.54.** Consider an integrator whose input x(t) and output y(t) are related by

$$y(t) = \int_{-\infty}^{t} x(\tau) \, d\tau$$

- (a) Find the impulse response h(t) of the integrator.
- (b) Is the integrator stable?

Ans. (a) 
$$h(t) = u(t)$$

(b) No

**2.55.** Consider a discrete-time LTI system with impulse response h[n] given by

$$h[n] = \delta[n-1]$$

Is this system memoryless?

Ans. No, the system has memory.

**2.56.** The impulse response of a discrete-time LTI system is given by

$$h[n] = \left(\frac{1}{2}\right)^n u[n]$$

Let y[n] be the output of the system with the input

$$x[n] = 2\delta[n] + \delta[n-3]$$

Find y[1] and y[4].

Ans. 
$$y[1] = 1$$
 and  $y[4] = \frac{5}{8}$ .

**2.57.** Consider a discrete-time LTI system with impulse response h[n] given by

$$h[n] = \left(-\frac{1}{2}\right)^n u[n-1]$$

- (a) Is the system causal?
- (b) Is the system stable?

Ans. (a) Yes; (b) Yes

**2.58.** Consider the *RLC* circuit shown in Fig. 2-32. Find the differential equation relating the output current y(t) and the input voltage x(t).

Ans. 
$$\frac{d^2y(t)}{dt^2} + \frac{R}{L}\frac{dy(t)}{dt} + \frac{1}{LC}y(t) = \frac{1}{L}\frac{dx(t)}{dt}$$

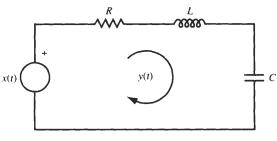
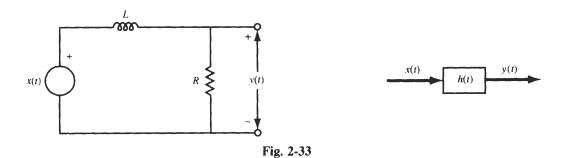


Fig. 2-32

- 2.59. Consider the RL circuit shown in Fig. 2-33.
  - (a) Find the differential equation relating the output voltage y(t) across R and the input voltage x(t).
  - (b) Find the impulse response h(t) of the circuit.
  - (c) Find the step response s(t) of the circuit.

Ans. (a) 
$$\frac{dy(t)}{dt} + \frac{R}{L}y(t) = \frac{R}{L}x(t)$$
  
(b)  $h(t) = \frac{R}{L}e^{-(R/L)t}u(t)$   
(c)  $s(t) = [1 - e^{-(R/L)t}]u(t)$ 



**2.60.** Consider the system in Prob. 2.20. Find the output y(t) if  $x(t) = e^{-at}u(t)$  and y(0) = 0.

Ans. 
$$te^{-at}u(t)$$

2.61. Is the system described by the differential equation

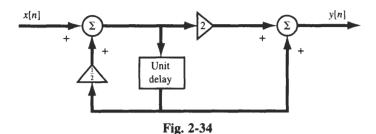
$$\frac{dy(t)}{dt} + 5y(t) + 2 = x(t)$$

linear?

Ans. No, it is nonlinear.

2.62. Write the input-output equation for the system shown in Fig. 2-34.

Ans. 
$$2y[n] - y[n-1] = 4x[n] + 2x[n-1]$$



2.63. Consider a discrete-time LTI system with impulse response

$$h[n] = \begin{cases} 1 & n = 0, 1 \\ 0 & \text{otherwise} \end{cases}$$

Find the input-output relationship of the system.

Ans. 
$$y[n] = x[n] + x[n-1]$$

**2.64.** Consider a discrete-time system whose input x[n] and output y[n] are related by

$$y[n] - \frac{1}{2}y[n-1] = x[n]$$

with y[-1] = 0. Find the output y[n] for the following inputs:

- (a)  $x[n] = (\frac{1}{3})^n u[n];$
- (b)  $x[n] = (\frac{1}{2})^n u[n]$

Ans. (a) 
$$y[n] = 6[(\frac{1}{2})^{n+1} - (\frac{1}{3})^{n+1}]u[n]$$
  
(b)  $y[n] = (n+1)(\frac{1}{2})^n u[n]$ 

**2.65.** Consider the system in Prob. 2.42. Find the eigenfunction and the corresponding eigenvalue of the system.

Ans. 
$$z^n, \lambda = \frac{z}{z-a}$$

# Laplace Transform and Continuous-Time LTI Systems

#### 3.1 INTRODUCTION

A basic result from Chapter 2 is that the response of an LTI system is given by convolution of the input and the impulse response of the system. In this chapter and the following one we present an alternative representation for signals and LTI systems. In this chapter, the Laplace transform is introduced to represent continuous-time signals in the s-domain (s is a complex variable), and the concept of the system function for a continuous-time LTI system is described. Many useful insights into the properties of continuous-time LTI systems, as well as the study of many problems involving LTI systems, can be provided by application of the Laplace transform technique.

#### 3.2 THE LAPLACE TRANSFORM

In Sec. 2.4 we saw that for a continuous-time LTI system with impulse response h(t), the output y(t) of the system to the complex exponential input of the form  $e^{st}$  is

$$y(t) = T\{e^{st}\} = H(s)e^{st}$$
 (3.1)

where

$$H(s) = \int_{-\infty}^{\infty} h(t)e^{-st} dt$$
 (3.2)

#### A. Definition:

The function H(s) in Eq. (3.2) is referred to as the Laplace transform of h(t). For a general continuous-time signal x(t), the Laplace transform X(s) is defined as

$$X(s) = \int_{-\infty}^{\infty} x(t)e^{-st} dt$$
 (3.3)

The variable s is generally complex-valued and is expressed as

$$s = \sigma + i\omega \tag{3.4}$$

The Laplace transform defined in Eq. (3.3) is often called the *bilateral* (or *two-sided*) Laplace transform in contrast to the *unilateral* (or *one-sided*) Laplace transform, which is defined as

$$X_{I}(s) = \int_{0^{-}}^{\infty} x(t)e^{-st} dt$$
 (3.5)

where  $0^- = \lim_{\varepsilon \to 0} (0 - \varepsilon)$ . Clearly the bilateral and unilateral transforms are equivalent only if x(t) = 0 for t < 0. The unilateral Laplace transform is discussed in Sec. 3.8. We will omit the word "bilateral" except where it is needed to avoid ambiguity.

Equation (3.3) is sometimes considered an operator that transforms a signal x(t) into a function X(s) symbolically represented by

$$X(s) = \mathcal{L}\{x(t)\}\tag{3.6}$$

and the signal x(t) and its Laplace transform X(s) are said to form a Laplace transform pair denoted as

$$x(t) \longleftrightarrow X(s) \tag{3.7}$$

#### B. The Region of Convergence:

The range of values of the complex variables s for which the Laplace transform converges is called the *region of convergence* (ROC). To illustrate the Laplace transform and the associated ROC let us consider some examples.

#### **EXAMPLE 3.1.** Consider the signal

$$x(t) = e^{-at}u(t) \qquad a \text{ real} \tag{3.8}$$

Then by Eq. (3.3) the Laplace transform of x(t) is

$$X(s) = \int_{-\infty}^{\infty} e^{-at} u(t) e^{-st} dt = \int_{0^{+}}^{\infty} e^{-(s+a)t} dt$$

$$= -\frac{1}{s+a} e^{-(s+a)t} \Big|_{0^{+}}^{\infty} = \frac{1}{s+a} \qquad \text{Re}(s) > -a$$
(3.9)

because  $\lim_{t\to\infty} e^{-(s+a)t} = 0$  only if Re(s+a) > 0 or Re(s) > -a.

Thus, the ROC for this example is specified in Eq. (3.9) as Re(s) > -a and is displayed in the complex plane as shown in Fig. 3-1 by the shaded area to the right of the line Re(s) = -a. In Laplace transform applications, the complex plane is commonly referred to as the s-plane. The horizontal and vertical axes are sometimes referred to as the  $\sigma$ -axis and the  $j\omega$ -axis, respectively.

#### **EXAMPLE 3.2.** Consider the signal

$$x(t) = -e^{-at}u(-t) \qquad a \text{ real} \tag{3.10}$$

Its Laplace transform X(s) is given by (Prob. 3.1)

$$X(s) = \frac{1}{s+a} \qquad \text{Re}(s) < -a \tag{3.11}$$

Thus, the ROC for this example is specified in Eq. (3.11) as Re(s) < -a and is displayed in the complex plane as shown in Fig. 3-2 by the shaded area to the left of the line Re(s) = -a. Comparing Eqs. (3.9) and (3.11), we see that the algebraic expressions for X(s) for these two different signals are identical except for the ROCs. Therefore, in order for the Laplace transform to be unique for each signal x(t), the ROC must be specified as part of the transform.

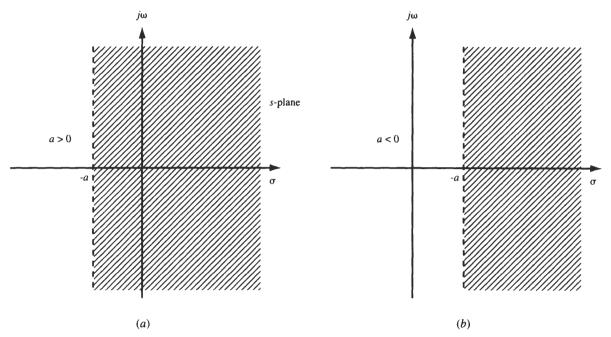


Fig. 3-1 ROC for Example 3.1.

#### C. Poles and Zeros of X(s):

Usually, X(s) will be a rational function in s, that is,

$$X(s) = \frac{a_0 s^m + a_1 s^{m-1} + \dots + a_m}{b_0 s^n + b_1 s^{n-1} + \dots + b_n} = \frac{a_0}{b_0} \frac{(s - z_1) \cdots (s - z_m)}{(s - p_1) \cdots (s - p_n)}$$
(3.12)

The coefficients  $a_k$  and  $b_k$  are real constants, and m and n are positive integers. The X(s) is called a *proper* rational function if n > m, and an *improper* rational function if  $n \le m$ . The roots of the numerator polynomial,  $z_k$ , are called the *zeros* of X(s) because X(s) = 0 for those values of s. Similarly, the roots of the denominator polynomial,  $p_k$ , are called the *poles* of X(s) because X(s) is infinite for those values of s. Therefore, the poles of X(s) lie outside the ROC since X(s) does not converge at the poles, by definition. The zeros, on the other hand, may lie inside or outside the ROC. Except for a scale factor  $a_0/b_0$ , X(s) can be completely specified by its zeros and poles. Thus, a very compact representation of X(s) in the s-plane is to show the locations of poles and zeros in addition to the ROC.

Traditionally, an " $\times$ " is used to indicate each pole location and an " $\circ$ " is used to indicate each zero. This is illustrated in Fig. 3-3 for X(s) given by

$$X(s) = \frac{2s+4}{s^2+4s+3} = 2\frac{s+2}{(s+1)(s+3)}$$
 Re(s) > -1

Note that X(s) has one zero at s = -2 and two poles at s = -1 and s = -3 with scale factor 2.

#### D. Properties of the ROC:

As we saw in Examples 3.1 and 3.2, the ROC of X(s) depends on the nature of x(t). The properties of the ROC are summarized below. We assume that X(s) is a rational function of s.

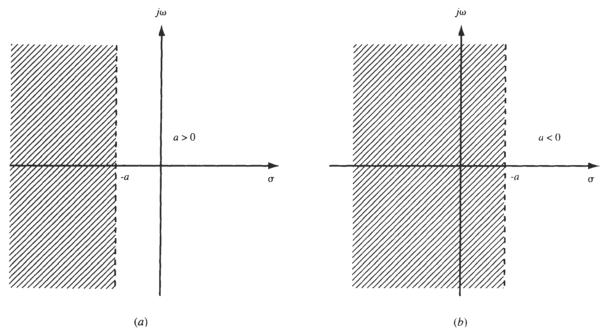
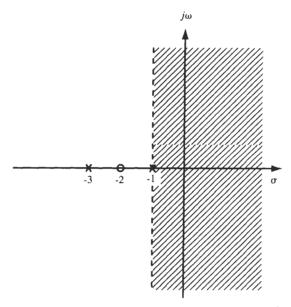


Fig. 3-2 ROC for Example 3.2.



**Fig. 3-3** s-plane representation of  $X(s) = (2s + 4)/(s^2 + 4s + 3)$ .

Property 1: The ROC does not contain any poles.

**Property 2:** If x(t) is a *finite-duration* signal, that is, x(t) = 0 except in a finite interval  $t_1 \le t \le t_2$   $(-\infty < t_1 \text{ and } t_2 < \infty)$ , then the ROC is the entire s-plane except possibly s = 0 or  $s = \infty$ .

**Property 3:** If x(t) is a right-sided signal, that is, x(t) = 0 for  $t < t_1 < \infty$ , then the ROC is of the form

$$Re(s) > \sigma_{max}$$

where  $\sigma_{\text{max}}$  equals the maximum real part of any of the poles of X(s). Thus, the ROC is a half-plane to the right of the vertical line  $\text{Re}(s) = \sigma_{\text{max}}$  in the s-plane and thus to the right of all of the poles of X(s).

**Property 4:** If x(t) is a *left-sided* signal, that is, x(t) = 0 for  $t > t_2 > -\infty$ , then the ROC is of the form

$$Re(s) < \sigma_{min}$$

where  $\sigma_{\min}$  equals the minimum real part of any of the poles of X(s). Thus, the ROC is a half-plane to the left of the vertical line  $\operatorname{Re}(s) = \sigma_{\min}$  in the s-plane and thus to the left of all of the poles of X(s).

**Property 5:** If x(t) is a two-sided signal, that is, x(t) is an infinite-duration signal that is neither right-sided nor left-sided, then the ROC is of the form

$$\sigma_1 < \text{Re}(s) < \sigma_2$$

where  $\sigma_1$  and  $\sigma_2$  are the real parts of the two poles of X(s). Thus, the ROC is a vertical strip in the s-plane between the vertical lines  $Re(s) = \sigma_1$  and  $Re(s) = \sigma_2$ .

Note that Property 1 follows immediately from the definition of poles; that is, X(s) is infinite at a pole. For verification of the other properties see Probs. 3.2 to 3.7.

#### 3.3 LAPLACE TRANSFORMS OF SOME COMMON SIGNALS

#### A. Unit Impulse Function $\delta(t)$ :

Using Eqs. (3.3) and (1.20), we obtain

$$\mathscr{L}[\delta(t)] = \int_{-\infty}^{\infty} \delta(t)e^{-st} dt = 1 \qquad \text{all } s$$
 (3.13)

## B. Unit Step Function u(t):

$$\mathscr{L}[u(t)] = \int_{-\infty}^{\infty} u(t)e^{-st} dt = \int_{0^{+}}^{\infty} e^{-st} dt$$

$$= -\frac{1}{s}e^{-st}\Big|_{0^{+}}^{\infty} = \frac{1}{s} \qquad \text{Re}(s) > 0$$
(3.14)

where  $0^+ = \lim_{\varepsilon \to 0} (0 + \varepsilon)$ .

#### C. Laplace Transform Pairs for Common Signals:

The Laplace transforms of some common signals are tabulated in Table 3-1. Instead of having to reevaluate the transform of a given signal, we can simply refer to such a table and read out the desired transform.

#### 3.4 PROPERTIES OF THE LAPLACE TRANSFORM

Basic properties of the Laplace transform are presented in the following. Verification of these properties is given in Probs. 3.8 to 3.16.

$\overline{x(t)}$	X(s)	ROC
$\delta(t)$	1	All s
u(t)	$\frac{1}{s}$	Re(s) > 0
-u(-t)	$\frac{1}{s}$	Re(s) < 0
tu(t)	$\frac{1}{s^2}$	Re(s) > 0
$t^k u(t)$	$\frac{k!}{s^{k+1}}$	Re(s) > 0
$e^{-at}u(t)$	$\frac{1}{s+a}$	Re(s) > -Re(a)
$-e^{-at}u(-t)$	$\frac{1}{s+a}$	Re(s) < -Re(a)
$te^{-at}u(t)$	$\frac{1}{\left(s+a\right)^{2}}$	Re(s) > -Re(a)
$-te^{-at}u(-t)$	$\frac{1}{\left(s+a\right)^{2}}$	Re(s) < -Re(a)
$\cos \omega_0 t u(t)$	$\frac{s}{s^2 + \omega_0^2}$	Re(s) > 0
$\sin \omega_0 t u(t)$	$\frac{\omega_0}{s^2 + \omega_0^2}$	Re(s) > 0
$e^{-at}\cos\omega_0 t u(t)$	$\frac{s+a}{\left(s+a\right)^2+\omega_0^2}$	Re(s) > -Re(a)
$e^{-at}\sin\omega_0 t u(t)$	$\frac{\omega_0}{\left(s+a\right)^2+\omega_0^2}$	Re(s) > -Re(a)

Table 3-1 Some Laplace Transforms Pairs

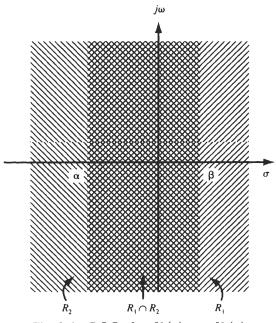
# A. Linearity:

If

$$x_2(t) \longleftrightarrow X_2(s) \qquad \text{ROC} = R_2$$
 Then 
$$a_1 x_1(t) + a_2 x_2(t) \longleftrightarrow a_1 X_1(s) + a_2 X_2(s) \qquad R' \supset R_1 \cap R_2 \qquad (3.15)$$

 $x_1(t) \longleftrightarrow X_1(s)$  ROC =  $R_1$ 

The set notation  $A \supset B$  means that set A contains set B, while  $A \cap B$  denotes the intersection of sets A and B, that is, the set containing all elements in both A and B. Thus, Eq. (3.15) indicates that the ROC of the resultant Laplace transform is at least as large as the region in common between  $R_1$  and  $R_2$ . Usually we have simply  $R' = R_1 \cap R_2$ . This is illustrated in Fig. 3-4.



**Fig. 3-4** ROC of  $a_1 X_1(s) + a_2 X_2(s)$ .

# B. Time Shifting:

If

$$x(t) \longleftrightarrow X(s)$$
 ROC = R  
 $x(t - t_0) \longleftrightarrow e^{-st_0}X(s)$  R' = R (3.16)

then

Equation (3.16) indicates that the ROCs before and after the time-shift operation are the same.

# C. Shifting in the s-Domain:

If

$$x(t) \longleftrightarrow X(s)$$
 ROC = R  
 $e^{s_0 t} x(t) \longleftrightarrow X(s - s_0)$   $R' = R + \text{Re}(s_0)$  (3.17)

then

Equation (3.17) indicates that the ROC associated with  $X(s - s_0)$  is that of X(s) shifted by Re( $s_0$ ). This is illustrated in Fig. 3-5.

## D. Time Scaling:

If

$$x(t) \longleftrightarrow X(s)$$
 ROC = R  
 $x(at) \longleftrightarrow \frac{1}{|a|} X\left(\frac{s}{a}\right)$  R' = aR (3.18)

then

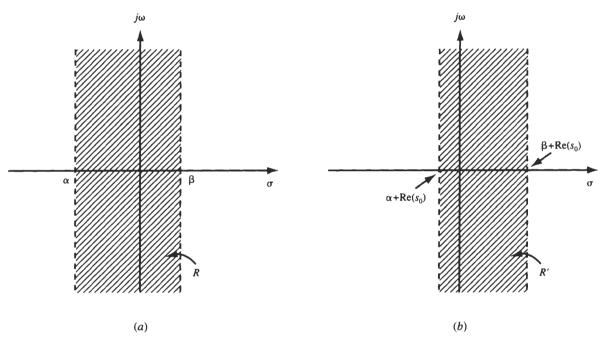


Fig. 3-5 Effect on the ROC of shifting in the s-domain. (a) ROC of X(s); (b) ROC of  $X(s - s_0)$ .

Equation (3.18) indicates that scaling the time variable t by the factor a causes an inverse scaling of the variable s by 1/a as well as an amplitude scaling of X(s/a) by 1/|a|. The corresponding effect on the ROC is illustrated in Fig. 3-6.

 $x(t) \longleftrightarrow X(s)$  ROC = R

# E. Time Reversal:

If

Fig. 3-6 Effect on the ROC of time scaling. (a) ROC of X(s); (b) ROC of X(s/a).

then 
$$x(-t) \longleftrightarrow X(-s)$$
  $R' = -R$  (3.19)

Thus, time reversal of x(t) produces a reversal of both the  $\sigma$ - and  $j\omega$ -axes in the s-plane. Equation (3.19) is readily obtained by setting a = -1 in Eq. (3.18).

#### F. Differentiation in the Time Domain:

If

$$x(t) \longleftrightarrow X(s) \qquad \text{ROC} = R$$

$$\frac{dx(t)}{dt} \longleftrightarrow sX(s) \qquad R' \supset R \qquad (3.20)$$

then

Equation (3.20) shows that the effect of differentiation in the time domain is multiplication of the corresponding Laplace transform by s. The associated ROC is unchanged unless there is a pole-zero cancellation at s = 0.

#### G. Differentiation in the s-Domain:

If

$$x(t) \longleftrightarrow X(s)$$
 ROC = R  
 $-tx(t) \longleftrightarrow \frac{dX(s)}{ds}$   $R' = R$  (3.21)

then

# H. Integration in the Time Domain:

If

$$x(t) \longleftrightarrow X(s) \qquad \text{ROC} = R$$

$$\int_{-\infty}^{t} x(\tau) d\tau \longleftrightarrow \frac{1}{s} X(s) \qquad R' = R \cap \{\text{Re}(s) > 0\} \qquad (3.22)$$

then

Equation (3.22) shows that the Laplace transform operation corresponding to time-domain integration is multiplication by 1/s, and this is expected since integration is the inverse operation of differentiation. The form of R' follows from the possible introduction of an additional pole at s=0 by the multiplication by 1/s.

#### I. Convolution:

If

$$x_1(t) \longleftrightarrow X_1(s)$$
 ROC =  $R_1$   
 $x_2(t) \longleftrightarrow X_2(s)$  ROC =  $R_2$ 

Property	Signal	Transform	ROC
	x(t)	X(s)	R
	$x_1(t)$	$X_{l}(s)$	$R_1$
	$x_2(t)$	$X_2(s)$	$R_2$
Linearity	$a_1 x_1(t) + a_2 x_2(t)$	$a_1 X_1(s) + a_2 X_2(s)$	$R' \supset R_1 \cap R_2$
Time shifting	$x(t-t_0)$	$e^{-st_0}X(s)$	R' = R
Shifting in s	$e^{s_0t}x(t)$	$X(s-s_0)$	$R' = R + \text{Re}(s_0)$
Time scaling	x(at)	$\frac{1}{ a }X(s)$	R' = aR
Time reversal	x(-t)	X(-s)	R' = -R
Differentiation in t	$\frac{dx(t)}{dt}$	sX(s)	$R'\supset R$
Differentiation in s	-tx(t)	$\frac{dX(s)}{ds}$	R' = R
Integration	$\int_{-\infty}^{\prime} x(\tau) d\tau$	$\frac{1}{s}X(s)$	$R'\supset R\cap \{\operatorname{Re}(s)>0\}$
Convolution	$x_1(t) * x_2(t)$	$X_1(s)X_2(s)$	$R' \supset R_1 \cap R_2$

Table 3-2 Properties of the Laplace Transform

then 
$$x_1(t) * x_2(t) \longleftrightarrow X_1(s) X_2(s)$$
  $R' \supset R_1 \cap R_2$  (3.23)

This convolution property plays a central role in the analysis and design of continuous-time LTI systems.

Table 3-2 summarizes the properties of the Laplace transform presented in this section.

#### 3.5 THE INVERSE LAPLACE TRANSFORM

Inversion of the Laplace transform to find the signal x(t) from its Laplace transform X(s) is called the *inverse* Laplace transform, symbolically denoted as

$$x(t) = \mathcal{L}^{-1}\{X(s)\}\tag{3.24}$$

#### A. Inversion Formula:

There is a procedure that is applicable to all classes of transform functions that involves the evaluation of a line integral in complex s-plane; that is,

$$x(t) = \frac{1}{2\pi i} \int_{c-j\infty}^{c+j\infty} X(s)e^{st} ds$$
 (3.25)

In this integral, the real c is to be selected such that if the ROC of X(s) is  $\sigma_1 < \text{Re}(s) < \sigma_2$ , then  $\sigma_1 < c < \sigma_2$ . The evaluation of this inverse Laplace transform integral requires an understanding of complex variable theory.

# B. Use of Tables of Laplace Transform Pairs:

In the second method for the inversion of X(s), we attempt to express X(s) as a sum

$$X(s) = X_1(s) + \cdots + X_n(s)$$
 (3.26)

where  $X_1(s), \ldots, X_n(s)$  are functions with known inverse transforms  $x_1(t), \ldots, x_n(t)$ . From the linearity property (3.15) it follows that

$$x(t) = x_1(t) + \dots + x_n(t)$$
 (3.27)

#### C. Partial-Fraction Expansion:

If X(s) is a rational function, that is, of the form

$$X(s) = \frac{N(s)}{D(s)} = k \frac{(s - z_1) \cdots (s - z_m)}{(s - p_1) \cdots (s - p_n)}$$
(3.28)

a simple technique based on partial-fraction expansion can be used for the inversion of X(s).

(a) When X(s) is a proper rational function, that is, when m < n:

#### 1. Simple Pole Case:

If all poles of X(s), that is, all zeros of D(s), are simple (or distinct), then X(s) can be written as

$$X(s) = \frac{c_1}{s - p_1} + \dots + \frac{c_n}{s - p_n}$$
 (3.29)

where coefficients  $c_k$  are given by

$$c_k = (s - p_k)X(s)|_{s = p_k}$$
 (3.30)

#### 2. Multiple Pole Case:

If D(s) has multiple roots, that is, if it contains factors of the form  $(s - p_i)^r$ , we say that  $p_i$  is the multiple pole of X(s) with multiplicity r. Then the expansion of X(s) will consist of terms of the form

$$\frac{\lambda_1}{s-p_i} + \frac{\lambda_2}{\left(s-p_i\right)^2} + \dots + \frac{\lambda_r}{\left(s-p_i\right)^r} \tag{3.31}$$

where

$$\lambda_{r-k} = \frac{1}{k!} \frac{d^k}{ds^k} [(s - p_i)^r X(s)] \Big|_{s=p_i}$$
 (3.32)

(b) When X(s) is an improper rational function, that is, when  $m \ge n$ :

If  $m \ge n$ , by long division we can write X(s) in the form

$$X(s) = \frac{N(s)}{D(s)} = Q(s) + \frac{R(s)}{D(s)}$$
 (3.33)

where N(s) and D(s) are the numerator and denominator polynomials in s, respectively, of X(s), the quotient Q(s) is a polynomial in s with degree m-n, and the remainder R(s)

is a polynomial in s with degree strictly less than n. The inverse Laplace transform of X(s) can then be computed by determining the inverse Laplace transform of Q(s) and the inverse Laplace transform of R(s)/D(s). Since R(s)/D(s) is proper, the inverse Laplace transform of R(s)/D(s) can be computed by first expanding into partial fractions as given above. The inverse Laplace transform of Q(s) can be computed by using the transform pair

$$\frac{d^k \delta(t)}{dt^k} \longleftrightarrow s^k \qquad k = 1, 2, 3, \dots \tag{3.34}$$

#### 3.6 THE SYSTEM FUNCTION

#### A. The System Function:

In Sec. 2.2 we showed that the output y(t) of a continuous-time LTI system equals the convolution of the input x(t) with the impulse response h(t); that is,

$$y(t) = x(t) * h(t)$$
 (3.35)

Applying the convolution property (3.23), we obtain

$$Y(s) = X(s)H(s) \tag{3.36}$$

where Y(s), X(s), and H(s) are the Laplace transforms of y(t), x(t), and h(t), respectively. Equation (3.36) can be expressed as

$$H(s) = \frac{Y(s)}{X(s)} \tag{3.37}$$

The Laplace transform H(s) of h(t) is referred to as the system function (or the transfer function) of the system. By Eq. (3.37), the system function H(s) can also be defined as the ratio of the Laplace transforms of the output y(t) and the input x(t). The system function H(s) completely characterizes the system because the impulse response h(t) completely characterizes the system. Figure 3-7 illustrates the relationship of Eqs. (3.35) and (3.36).

# B. Characterization of LTI Systems:

Many properties of continuous-time LTI systems can be closely associated with the characteristics of H(s) in the s-plane and in particular with the pole locations and the ROC.

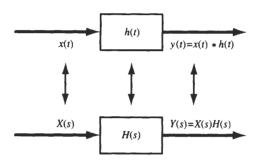


Fig. 3-7 Impulse response and system function.

# 1. Causality:

For a causal continuous-time LTI system, we have

$$h(t) = 0 \qquad t < 0$$

Since h(t) is a right-sided signal, the corresponding requirement on H(s) is that the ROC of H(s) must be of the form

$$Re(s) > \sigma_{max}$$

That is, the ROC is the region in the s-plane to the right of all of the system poles. Similarly, if the system is anticausal, then

$$h(t) = 0 \qquad t > 0$$

and h(t) is left-sided. Thus, the ROC of H(s) must be of the form

$$Re(s) < \sigma_{min}$$

That is, the ROC is the region in the s-plane to the left of all of the system poles.

#### 2. Stability:

In Sec. 2.3 we stated that a continuous-time LTI system is BIBO stable if and only if [Eq. (2.21)]

$$\int_{-\infty}^{\infty} |h(t)| dt < \infty$$

The corresponding requirement on H(s) is that the ROC of H(s) contains the  $j\omega$ -axis (that is,  $s = j\omega$ ) (Prob. 3.26).

#### 3. Causal and Stable Systems:

If the system is both causal and stable, then all the poles of H(s) must lie in the left half of the s-plane; that is, they all have negative real parts because the ROC is of the form  $Re(s) > \sigma_{max}$ , and since the  $j\omega$  axis is included in the ROC, we must have  $\sigma_{max} < 0$ .

# C. System Function for LTI Systems Described by Linear Constant-Coefficient Differential Equations:

In Sec. 2.5 we considered a continuous-time LTI system for which input x(t) and output y(t) satisfy the general linear constant-coefficient differential equation of the form

$$\sum_{k=0}^{N} a_k \frac{d^k y(t)}{dt^k} = \sum_{k=0}^{M} b_k \frac{d^k x(t)}{dt^k}$$
 (3.38)

Applying the Laplace transform and using the differentiation property (3.20) of the Laplace transform, we obtain

$$\sum_{k=0}^{N} a_{k} s^{k} Y(s) = \sum_{k=0}^{M} b_{k} s^{k} X(s)$$

$$Y(s) \sum_{k=0}^{N} a_k s^k = X(s) \sum_{k=0}^{M} b_k s^k$$
 (3.39)

Thus,

$$H(s) = \frac{Y(s)}{X(s)} = \frac{\sum_{k=0}^{M} b_k s^k}{\sum_{k=0}^{N} a_k s^k}$$
(3.40)

Hence, H(s) is always rational. Note that the ROC of H(s) is not specified by Eq. (3.40) but must be inferred with additional requirements on the system such as the causality or the stability.

#### D. Systems Interconnection:

For two LTI systems [with  $h_1(t)$  and  $h_2(t)$ , respectively] in cascade [Fig. 3-8(a)], the overall impulse response h(t) is given by [Eq. (2.81), Prob. 2.14]

$$h(t) = h_1(t) * h_2(t)$$

Thus, the corresponding system functions are related by the product

$$H(s) = H_1(s)H_2(s)$$
 (3.41)

This relationship is illustrated in Fig. 3-8(b).

Similarly, the impulse response of a parallel combination of two LTI systems [Fig. 3-9(a)] is given by (Prob. 2.53)

$$h(t) = h_1(t) + h_2(t)$$

Thus,

$$H(s) = H_1(s) + H_2(s)$$
 (3.42)

This relationship is illustrated in Fig. 3-9(b).

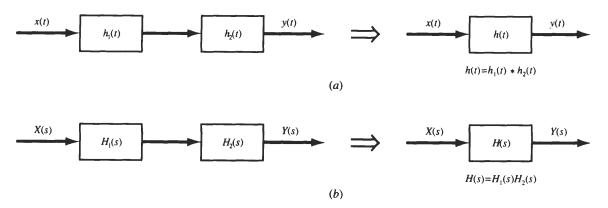


Fig. 3-8 Two systems in cascade. (a) Time-domain representation; (b) s-domain representation.

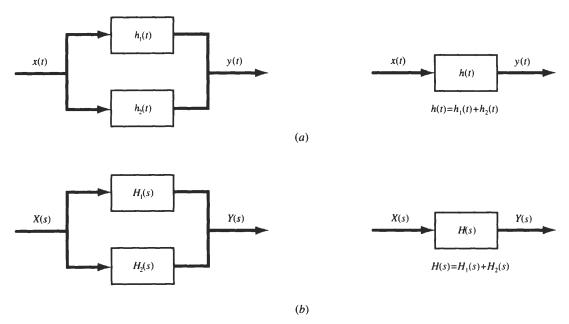


Fig. 3-9 Two systems in parallel. (a) Time-domain representation; (b) s-domain representation.

#### 3.7 THE UNILATERAL LAPLACE TRANSFORM

#### A. Definitions:

The unilateral (or one-sided) Laplace transform  $X_I(s)$  of a signal x(t) is defined as [Eq. (3.5)]

$$X_{I}(s) = \int_{0^{-}}^{\infty} x(t)e^{-st} dt$$
 (3.43)

The lower limit of integration is chosen to be  $0^-$  (rather than 0 or  $0^+$ ) to permit x(t) to include  $\delta(t)$  or its derivatives. Thus, we note immediately that the integration from  $0^-$  to  $0^+$  is zero except when there is an impulse function or its derivative at the origin. The unilateral Laplace transform ignores x(t) for t < 0. Since x(t) in Eq. (3.43) is a right-sided signal, the ROC of  $X_I(s)$  is always of the form  $\text{Re}(s) > \sigma_{\text{max}}$ , that is, a right half-plane in the s-plane.

#### **B.** Basic Properties:

Most of the properties of the unilateral Laplace transform are the same as for the bilateral transform. The unilateral Laplace transform is useful for calculating the response of a causal system to a causal input when the system is described by a linear constant-coefficient differential equation with nonzero initial conditions. The basic properties of the unilateral Laplace transform that are useful in this application are the time-differentiation and time-integration properties which are different from those of the bilateral transform. They are presented in the following.

#### 1. Differentiation in the Time Domain:

$$\frac{dx(t)}{dt} \longleftrightarrow sX_{t}(s) - x(0^{-}) \tag{3.44}$$

provided that  $\lim_{t\to\infty} x(t)e^{-st} = 0$ . Repeated application of this property yields

$$\frac{d^2x(t)}{dt^2} \longleftrightarrow s^2 X_I(s) - sx(0^-) - x'(0^-) \tag{3.45}$$

$$\frac{d^n x(t)}{dt^n} \longleftrightarrow s^n X_I(s) - s^{n-1} x(0^-) - s^{n-2} x'(0^-) - \dots - x^{(n-1)}(0^-) \tag{3.46}$$

where

$$x^{(r)}(0^-) = \frac{d^r x(t)}{dt^r} \bigg|_{t=0^-}$$

#### 2. Integration in the Time Domain:

$$\int_{0^{-}}^{t} x(\tau) d\tau \longleftrightarrow \frac{1}{s} X_{I}(s) \tag{3.47}$$

$$\int_{-\infty}^{t} x(\tau) d\tau \longleftrightarrow \frac{1}{s} X_{I}(s) + \frac{1}{s} \int_{-\infty}^{0^{-}} x(\tau) d\tau \tag{3.48}$$

#### C. System Function:

Note that with the unilateral Laplace transform, the system function H(s) = Y(s)/X(s) is defined under the condition that the LTI system is relaxed, that is, all initial conditions are zero.

#### D. Transform Circuits:

The solution for signals in an electric circuit can be found without writing integrodifferential equations if the circuit operations and signals are represented with their Laplace transform equivalents. [In this subsection the Laplace transform means the unilateral Laplace transform and we drop the subscript I in  $X_I(s)$ .] We refer to a circuit produced from these equivalents as a transform circuit. In order to use this technique, we require the Laplace transform models for individual circuit elements. These models are developed in the following discussion and are shown in Fig. 3-10. Applications of this transform model technique to electric circuits problems are illustrated in Probs. 3.40 to 3.42.

# 1. Signal Sources:

$$v(t) \longleftrightarrow V(s)$$
  $i(t) \longleftrightarrow I(s)$ 

where v(t) and i(t) are the voltage and current source signals, respectively.

#### 2. Resistance R:

$$v(t) = Ri(t) \longleftrightarrow V(s) = RI(s) \tag{3.49}$$

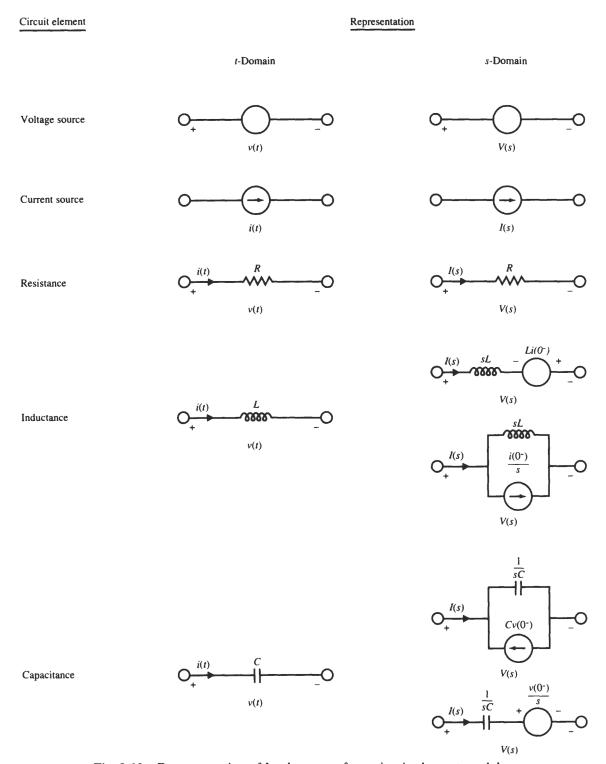


Fig. 3-10 Representation of Laplace transform circuit-element models.

#### 3. Inductance L:

$$v(t) = L\frac{di(t)}{dt} \longleftrightarrow V(s) = sLI(s) - Li(0^{-})$$
(3.50)

The second model of the inductance L in Fig. 3-10 is obtained by rewriting Eq. (3.50) as

$$i(t) \longleftrightarrow I(s) = \frac{1}{sL}V(s) + \frac{1}{s}i(0^{-}) \tag{3.51}$$

# 4. Capacitance C:

$$i(t) = C\frac{dv(t)}{dt} \longleftrightarrow I(s) = sCV(s) - Cv(0^{-})$$
(3.52)

The second model of the capacitance C in Fig. 3-10 is obtained by rewriting Eq. (3.52) as

$$v(t) \longleftrightarrow V(s) = \frac{1}{sC}I(s) + \frac{1}{s}v(0^{-}) \tag{3.53}$$

# **Solved Problems**

#### LAPLACE TRANSFORM

#### 3.1. Find the Laplace transform of

- $(a) \quad x(t) = -e^{-at}u(-t)$
- (b)  $x(t) = e^{at}u(-t)$
- (a) From Eq. (3.3)

$$X(s) = -\int_{-\infty}^{\infty} e^{-at} u(-t) e^{-st} dt = -\int_{-\infty}^{0^{-}} e^{-(s+a)t} dt$$
$$= \frac{1}{s+a} e^{-(s+a)t} \Big|_{-\infty}^{0^{-}} = \frac{1}{s+a} \qquad \text{Re}(s) < -a$$

Thus, we obtain

$$-e^{-at}u(-t) \longleftrightarrow \frac{1}{s+a}$$
  $\operatorname{Re}(s) < -a$  (3.54)

(b) Similarly,

$$X(s) = \int_{-\infty}^{\infty} e^{at} u(-t) e^{-st} dt = \int_{-\infty}^{0} e^{-(s-a)t} dt$$
$$= -\frac{1}{s-a} e^{-(s-a)t} \Big|_{0}^{0} = -\frac{1}{s-a} \qquad \text{Re}(s) < a$$

Thus, we obtain

$$e^{at}u(-t) \longleftrightarrow -\frac{1}{s-a}$$
  $\operatorname{Re}(s) < a$  (3.55)

# **3.2.** A finite-duration signal x(t) is defined as

$$x(t) \begin{cases} \neq 0 & t_1 \le t \le t_2 \\ = 0 & \text{otherwise} \end{cases}$$

where  $t_1$  and  $t_2$  are finite values. Show that if X(s) converges for at least one value of s, then the ROC of X(s) is the entire s-plane.

Assume that X(s) converges at  $s = \sigma_0$ ; then by Eq. (3.3)

$$|X(s)| \le \int_{-\infty}^{\infty} |x(t)e^{-st}| dt = \int_{t_1}^{t_2} |x(t)|e^{-\sigma_0 t} dt < \infty$$

Let  $Re(s) = \sigma_1 > \sigma_0$ . Then

$$\int_{-\infty}^{\infty} |x(t)e^{-(\sigma_1+j\omega)t}| dt = \int_{t_1}^{t_2} |x(t)|e^{-\sigma_1 t} dt$$
$$= \int_{t_1}^{t_2} |x(t)|e^{-\sigma_0 t}e^{-(\sigma_1-\sigma_0)t} dt$$

Since  $(\sigma_1 - \sigma_0) > 0$ ,  $e^{-(\sigma_1 - \sigma_0)t}$  is a decaying exponential. Then over the interval where  $x(t) \neq 0$ , the maximum value of this exponential is  $e^{-(\sigma_1 - \sigma_0)t_1}$ , and we can write

$$\int_{t_1}^{t_2} |x(t)| e^{-\sigma_1 t} dt < e^{-(\sigma_1 - \sigma_0)t_1} \int_{t_1}^{t_2} |x(t)| e^{-\sigma_0 t} dt < \infty$$
 (3.56)

Thus, X(s) converges for  $Re(s) = \sigma_1 > \sigma_0$ . By a similar argument, if  $\sigma_1 < \sigma_0$ , then

$$\int_{t_1}^{t_2} |x(t)| e^{-\sigma_1 t} dt < e^{-(\sigma_1 - \sigma_0)t_2} \int_{t_1}^{t_2} |x(t)| e^{-\sigma_0 t} dt < \infty$$
 (3.57)

and again X(s) converges for  $Re(s) = \sigma_1 < \sigma_0$ . Thus, the ROC of X(s) includes the entire s-plane.

#### 3.3. Let

$$x(t) = \begin{cases} e^{-at} & 0 \le t \le T \\ 0 & \text{otherwise} \end{cases}$$

Find the Laplace transform of x(t).

By Eq. (3.3)

$$X(s) = \int_0^T e^{-at} e^{-st} dt = \int_0^T e^{-(s+a)t} dt$$

$$= -\frac{1}{s+a} e^{-(s+a)t} \Big|_0^T = \frac{1}{s+a} \left[ 1 - e^{-(s+a)T} \right]$$
(3.58)

Since x(t) is a finite-duration signal, the ROC of X(s) is the entire s-plane. Note that from Eq. (3.58) it appears that X(s) does not converge at s = -a. But this is not the case. Setting

s = -a in the integral in Eq. (3.58), we have

$$X(-a) = \int_0^T e^{-(a+a)t} dt = \int_0^T dt = T$$

The same result can be obtained by applying L'Hospital's rule to Eq. (3.58).

3.4. Show that if x(t) is a right-sided signal and X(s) converges for some value of s, then the ROC of X(s) is of the form

$$Re(s) > \sigma_{max}$$

where  $\sigma_{\max}$  equals the maximum real part of any of the poles of X(s).

Consider a right-sided signal x(t) so that

$$x(t) = 0 \qquad t < t_1$$

and X(s) converges for  $Re(s) = \sigma_0$ . Then

$$|X(s)| \le \int_{-\infty}^{\infty} |x(t)e^{-st}| dt = \int_{-\infty}^{\infty} |x(t)|e^{-\sigma_0 t} dt$$
$$= \int_{t_1}^{\infty} |x(t)|e^{-\sigma_0 t} dt < \infty$$

Let  $Re(s) = \sigma_1 > \sigma_0$ . Then

$$\int_{t_1}^{\infty} |x(t)| e^{-\sigma_1 t} dt = \int_{t_1}^{\infty} |x(t)| e^{-\sigma_0 t} e^{-(\sigma_1 - \sigma_0)t} dt$$

$$< e^{-(\sigma_1 - \sigma_0)t_1} \int_{t_1}^{\infty} |x(t)| e^{-\sigma_0 t} dt < \infty$$

Thus, X(s) converges for  $Re(s) = \sigma_1$  and the ROC of X(s) is of the form  $Re(s) > \sigma_0$ . Since the ROC of X(s) cannot include any poles of X(s), we conclude that it is of the form

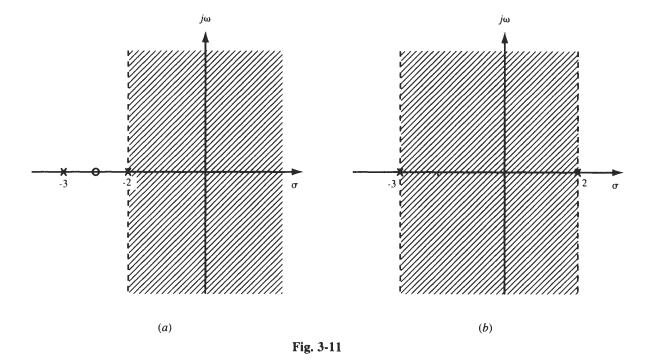
$$Re(s) > \sigma_{max}$$

where  $\sigma_{\text{max}}$  equals the maximum real part of any of the poles of X(s).

- **3.5.** Find the Laplace transform X(s) and sketch the pole-zero plot with the ROC for the following signals x(t):
  - (a)  $x(t) = e^{-2t}u(t) + e^{-3t}u(t)$
  - (b)  $x(t) = e^{-3t}u(t) + e^{2t}u(-t)$
  - (c)  $x(t) = e^{2t}u(t) + e^{-3t}u(-t)$
  - (a) From Table 3-1

$$e^{-2t}u(t) \longleftrightarrow \frac{1}{s+2} \qquad \operatorname{Re}(s) > -2$$
 (3.59)

$$e^{-3t}u(t) \longleftrightarrow \frac{1}{s+3}$$
  $\operatorname{Re}(s) > -3$  (3.60)



We see that the ROCs in Eqs. (3.59) and (3.60) overlap, and thus,

$$X(s) = \frac{1}{s+2} + \frac{1}{s+3} = \frac{2(s+\frac{5}{2})}{(s+2)(s+3)} \qquad \text{Re}(s) > -2$$
 (3.61)

From Eq. (3.61) we see that X(s) has one zero at  $s = -\frac{5}{2}$  and two poles at s = -2 and s = -3 and that the ROC is Re(s) > -2, as sketched in Fig. 3-11(a).

#### (b) From Table 3-1

$$e^{-3t}u(t) \longleftrightarrow \frac{1}{s+3}$$
  $\operatorname{Re}(s) > -3$  (3.62)

$$e^{2t}u(-t)\longleftrightarrow -\frac{1}{s-2}$$
 Re(s) < 2 (3.63)

We see that the ROCs in Eqs. (3.62) and (3.63) overlap, and thus,

$$X(s) = \frac{1}{s+3} - \frac{1}{s-2} = \frac{-5}{(s-2)(s+3)} \qquad -3 < \text{Re}(s) < 2 \qquad (3.64)$$

From Eq. (3.64) we see that X(s) has no zeros and two poles at s = 2 and s = -3 and that the ROC is -3 < Re(s) < 2, as sketched in Fig. 3-11(b).

#### (c) From Table 3-1

$$e^{2t}u(t) \longleftrightarrow \frac{1}{s-2}$$
  $\operatorname{Re}(s) > 2$  (3.65)

$$e^{-3t}u(-t) \longleftrightarrow -\frac{1}{s+3}$$
  $\operatorname{Re}(s) < -3$  (3.66)

We see that the ROCs in Eqs. (3.65) and (3.66) do not overlap and that there is no common ROC; thus, x(t) has no transform X(s).

# **3.6.** Let

$$x(t) = e^{-a|t|}$$

Find X(s) and sketch the zero-pole plot and the ROC for a > 0 and a < 0.

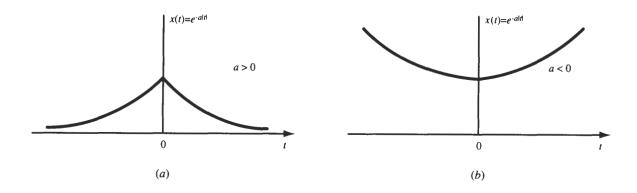
The signal x(t) is sketched in Figs. 3-12(a) and (b) for both a > 0 and a < 0. Since x(t) is a two-sided signal, we can express it as

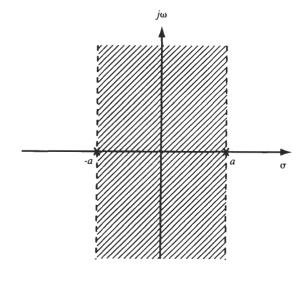
$$x(t) = e^{-at}u(t) + e^{at}u(-t)$$
 (3.67)

Note that x(t) is continuous at t = 0 and  $x(0^-) = x(0) = x(0^+) = 1$ . From Table 3-1

$$e^{-at}u(t) \longleftrightarrow \frac{1}{s+a}$$
  $\operatorname{Re}(s) > -a$  (3.68)

$$e^{at}u(-t) \longleftrightarrow -\frac{1}{s-a}$$
  $\operatorname{Re}(s) < a$  (3.69)





(c) Fig. 3-12

If a > 0, we see that the ROCs in Eqs. (3.68) and (3.69) overlap, and thus,

$$X(s) = \frac{1}{s+a} - \frac{1}{s-a} = \frac{-2a}{s^2 - a^2} \qquad -a < \text{Re}(s) < a$$
 (3.70)

From Eq. (3.70) we see that X(s) has no zeros and two poles at s = a and s = -a and that the ROC is -a < Re(s) < a, as sketched in Fig. 3-12(c). If a < 0, we see that the ROCs in Eqs. (3.68) and (3.69) do not overlap and that there is no common ROC; thus, x(t) has no transform X(s).

#### PROPERTIES OF THE LAPLACE TRANSFORM

**3.7.** Verify the time-shifting property (3.16), that is,

$$x(t-t_0) \longleftrightarrow e^{-st_0}X(s)$$
  $R' = R$ 

By definition (3.3)

$$\mathscr{L}\left\{x(t-t_0)\right\} = \int_{-\infty}^{\infty} x(t-t_0)e^{-st} dt$$

By the change of variables  $\tau = t - t_0$  we obtain

$$\mathcal{L}\left\{x(t-t_0)\right\} = \int_{-\infty}^{\infty} x(\tau)e^{-s(\tau+t_0)} d\tau$$
$$= e^{-st_0} \int_{-\infty}^{\infty} x(\tau)e^{-s\tau} d\tau = e^{-st_0}X(s)$$

with the same ROC as for X(s) itself. Hence,

$$x(t-t_0) \longleftrightarrow e^{-st_0}X(s)$$
  $R'=R$ 

where R and R' are the ROCs before and after the time-shift operation.

**3.8.** Verify the time-scaling property (3.18), that is,

$$x(at) \longleftrightarrow \frac{1}{|a|} X\left(\frac{s}{a}\right)$$
  $R' = aR$ 

By definition (3.3)

$$\mathscr{L}\{x(at)\} = \int_{-\infty}^{\infty} x(at)e^{-st} dt$$

By the change of variables  $\tau = at$  with a > 0, we have

$$\mathscr{L}\{x(at)\} = \frac{1}{a} \int_{-\infty}^{\infty} x(\tau) e^{-(s/a)\tau} d\tau = \frac{1}{a} X\left(\frac{s}{a}\right) \qquad R' = aR$$

Note that because of the scaling s/a in the transform, the ROC of X(s/a) is aR. With a < 0, we have

$$\mathcal{L}\lbrace x(at)\rbrace = \frac{1}{a} \int_{-\infty}^{-\infty} x(\tau) e^{-(s/a)\tau} d\tau$$
$$= -\frac{1}{a} \int_{-\infty}^{\infty} x(\tau) e^{-(s/a)\tau} d\tau = -\frac{1}{a} X\left(\frac{s}{a}\right) \qquad R' = aR$$

Thus, combining the two results for a > 0 and a < 0, we can write these relationships as

$$x(at) \longleftrightarrow \frac{1}{|a|} X\left(\frac{s}{a}\right)$$
  $R' = aR$ 

- 3.9. Find the Laplace transform and the associated ROC for each of the following signals:
  - (a)  $x(t) = \delta(t t_0)$
  - $(b) \quad x(t) = u(t t_0)$
  - (c)  $x(t) = e^{-2t}[u(t) u(t-5)]$
  - (d)  $x(t) = \sum_{k=0}^{\infty} \delta(t kT)$
  - (e)  $x(t) = \delta(at + b)$ , a, b real constants
  - (a) Using Eqs. (3.13) and (3.16), we obtain

$$\delta(t - t_0) \longleftrightarrow e^{-st_0}$$
 all  $s$  (3.71)

(b) Using Eqs. (3.14) and (3.16), we obtain

$$u(t - t_0) \longleftrightarrow \frac{e^{-st_0}}{s} \qquad \text{Re}(s) > 0 \tag{3.72}$$

(c) Rewriting x(t) as

$$x(t) = e^{-2t} [u(t) - u(t-5)] = e^{-2t} u(t) - e^{-2t} u(t-5)$$
$$= e^{-2t} u(t) - e^{-10} e^{-2(t-5)} u(t-5)$$

Then, from Table 3-1 and using Eq. (3.16), we obtain

$$X(s) = \frac{1}{s+2} - e^{-10}e^{-5s} \frac{1}{s+2} = \frac{1}{s+2} (1 - e^{-5(s+2)}) \qquad \text{Re}(s) > -2$$

(d) Using Eqs. (3.71) and (1.99), we obtain

$$X(s) = \sum_{k=0}^{\infty} e^{-skT} = \sum_{k=0}^{\infty} (e^{-sT})^k = \frac{1}{1 - e^{-sT}} \qquad \text{Re}(s) > 0 \qquad (3.73)$$

(e) Let

$$f(t) = \delta(at)$$

Then from Eqs. (3.13) and (3.18) we have

$$f(t) = \delta(at) \longleftrightarrow F(s) = \frac{1}{|a|}$$
 all  $s$  (3.74)

Now

$$x(t) = \delta(at + b) = \delta\left[a\left(t + \frac{b}{a}\right)\right] = f\left(t + \frac{b}{a}\right)$$

Using Eqs. (3.16) and (3.74), we obtain

$$X(s) = e^{sb/a}F(s) = \frac{1}{|a|}e^{sb/a}$$
 all  $s$  (3.75)

**3.10.** Verify the time differentiation property (3.20), that is,

$$\frac{dx(t)}{dt} \longleftrightarrow sX(s) \qquad R' \supset R$$

From Eq. (3.24) the inverse Laplace transform is given by

$$x(t) = \frac{1}{2\pi i} \int_{c-j\infty}^{c+j\infty} X(s) e^{st} ds$$
 (3.76)

Differentiating both sides of the above expression with respect to t, we obtain

$$\frac{dx(t)}{dt} = \frac{1}{2\pi i} \int_{c-j\infty}^{c+j\infty} sX(s)e^{st} ds \qquad (3.77)$$

Comparing Eq. (3.77) with Eq. (3.76), we conclude that dx(t)/dt is the inverse Laplace transform of sX(s). Thus,

$$\frac{dx(t)}{dt} \longleftrightarrow sX(s) \qquad R' \supset R$$

Note that the associated ROC is unchanged unless a pole-zero cancellation exists at s = 0.

**3.11.** Verify the differentiation in s property (3.21), that is,

$$-tx(t) \longleftrightarrow \frac{dX(s)}{ds} \qquad R' = R$$

From definition (3.3)

$$X(s) = \int_{-\infty}^{\infty} x(t)e^{-st} dt$$

Differentiating both sides of the above expression with respect to s, we have

$$\frac{dX(s)}{ds} = \int_{-\infty}^{\infty} (-t)x(t)e^{-st} dt = \int_{-\infty}^{\infty} [-tx(t)]e^{-st} dt$$

Thus, we conclude that

$$-tx(t) \longleftrightarrow \frac{dX(s)}{ds}$$
  $R' = R$ 

**3.12.** Verify the integration property (3.22), that is,

$$\int_{-\infty}^{t} x(\tau) d\tau \longleftrightarrow \frac{1}{s} X(s) \qquad R' = R \cap \{ \operatorname{Re}(s) > 0 \}$$

Let

$$f(t) = \int_{-\infty}^{t} x(\tau) d\tau \longleftrightarrow F(s)$$
$$x(t) = \frac{df(t)}{dt}$$

Then

Applying the differentiation property (3.20), we obtain

$$X(s) = sF(s)$$

Thus,

$$F(s) = \frac{1}{s}X(s) \qquad R' = R \cap \{\operatorname{Re}(s) > 0\}$$

The form of the ROC R' follows from the possible introduction of an additional pole at s=0 by the multiplying by 1/s.

- **3.13.** Using the various Laplace transform properties, derive the Laplace transforms of the following signals from the Laplace transform of u(t).
  - (a)  $\delta(t)$

(b)  $\delta'(t)$ 

(c) tu(t)

- $(d) e^{-at}u(t)$
- (e)  $te^{-at}u(t)$
- $(f) \cos \omega_0 t u(t)$
- (g)  $e^{-at}\cos\omega_0 tu(t)$
- (a) From Eq. (3.14) we have

$$u(t) \longleftrightarrow \frac{1}{s}$$
 for Re(s) > 0

From Eq. (1.30) we have

$$\delta(t) = \frac{du(t)}{dt}$$

Thus, using the time-differentiation property (3.20), we obtain

$$\delta(t) \longleftrightarrow s \frac{1}{s} = 1$$
 all s

(b) Again applying the time-differentiation property (3.20) to the result from part (a), we obtain

$$\delta'(t) \longleftrightarrow s$$
 all  $s$  (3.78)

(c) Using the differentiation in s property (3.21), we obtain

$$tu(t) \longleftrightarrow -\frac{d}{ds} \left(\frac{1}{s}\right) = \frac{1}{s^2} \qquad \text{Re}(s) > 0$$
 (3.79)

(d) Using the shifting in the s-domain property (3.17), we have

$$e^{-at}u(t) \longleftrightarrow \frac{1}{s+a}$$
  $\operatorname{Re}(s) > -a$ 

(e) From the result from part (c) and using the differentiation in s property (3.21), we obtain

$$te^{-at}u(t) \longleftrightarrow -\frac{d}{ds}\left(\frac{1}{s+a}\right) = \frac{1}{\left(s+a\right)^2} \qquad \text{Re}(s) > -a \qquad (3.80)$$

(f) From Euler's formula we can write

$$\cos \omega_0 t u(t) = \frac{1}{2} (e^{j\omega_0 t} + e^{-j\omega_0 t}) u(t) = \frac{1}{2} e^{j\omega_0 t} u(t) + \frac{1}{2} e^{-t\omega_0 t} u(t)$$

Using the linearity property (3.15) and the shifting in the s-domain property (3.17), we obtain

$$\cos \omega_0 t u(t) \longleftrightarrow \frac{1}{2} \frac{1}{s - j\omega_0} + \frac{1}{2} \frac{1}{s + j\omega_0} = \frac{s}{s^2 + \omega_0^2} \qquad \text{Re}(s) > 0 \qquad (3.81)$$

(g) Applying the shifting in the s-domain property (3.17) to the result from part (f), we obtain

$$e^{-at}\cos\omega_0 tu(t) \longleftrightarrow \frac{s+a}{(s+a)^2 + \omega_0^2} \qquad \text{Re}(s) > -a$$
 (3.82)

**3.14.** Verify the convolution property (3.23), that is,

$$x_1(t) * x_2(t) \longleftrightarrow X_1(s)X_2(s)$$
  $R' \supset R_1 \cap R_2$ 

Let

$$y(t) = x_1(t) * x_2(t) = \int_{-\infty}^{\infty} x_1(\tau) x_2(t-\tau) d\tau$$

Then, by definition (3.3)

$$Y(s) = \int_{-\infty}^{\infty} \left[ \int_{-\infty}^{\infty} x_1(\tau) x_2(t-\tau) d\tau \right] e^{-st} dt$$
$$= \int_{-\infty}^{\infty} x_1(\tau) \left[ \int_{-\infty}^{\infty} x_2(t-\tau) e^{-st} dt \right] d\tau$$

Noting that the bracketed term in the last expression is the Laplace transform of the shifted signal  $x_2(t-\tau)$ , by Eq. (3.16) we have

$$Y(s) = \int_{-\infty}^{\infty} x(\tau) e^{-s\tau} X_2(s) d\tau$$
$$= \left[ \int_{-\infty}^{\infty} x(\tau) e^{-s\tau} d\tau \right] X_2(s) = X_1(s) X_2(s)$$

with an ROC that contains the intersection of the ROC of  $X_1(s)$  and  $X_2(s)$ . If a zero of one transform cancels a pole of the other, the ROC of Y(s) may be larger. Thus, we conclude that

$$x_1(t) * x_2(t) \longleftrightarrow X_1(s) X_2(s)$$
  $R' \supset R_1 \cap R_2$ 

**3.15.** Using the convolution property (3.23), verify Eq. (3.22), that is,

$$\int_{-\infty}^{t} x(\tau) d\tau \longleftrightarrow \frac{1}{s} X(s) \qquad R' = R \cap \{ \operatorname{Re}(s) > 0 \}$$

We can write [Eq. (2.60), Prob. 2.2]

$$\int_{-\infty}^{t} x(\tau) d\tau = x(t) * u(t)$$
 (3.83)

From Eq. (3.14)

$$u(t) \longleftrightarrow \frac{1}{s}$$
  $\operatorname{Re}(s) > 0$ 

and thus, from the convolution property (3.23) we obtain

$$x(t) * u(t) \longleftrightarrow \frac{1}{s}X(s)$$

with the ROC that includes the intersection of the ROC of X(s) and the ROC of the Laplace transform of u(t). Thus,

$$\int_{-\infty}^{t} x(\tau) d\tau \longleftrightarrow \frac{1}{s} X(s) \qquad R' = R \cap \{ \operatorname{Re}(s) > 0 \}$$

#### INVERSE LAPLACE TRANSFORM

**3.16.** Find the inverse Laplace transform of the following X(s):

(a) 
$$X(s) = \frac{1}{s+1}$$
, Re(s) > -1

(b) 
$$X(s) = \frac{1}{s+1}$$
,  $Re(s) < -1$ 

(c) 
$$X(s) = \frac{s}{s^2 + 4}$$
, Re(s) > 0

(d) 
$$X(s) = \frac{s+1}{(s+1)^2+4}$$
,  $Re(s) > -1$ 

(a) From Table 3-1 we obtain

$$x(t) = e^{-t}u(t)$$

(b) From Table 3-1 we obtain

$$x(t) = -e^{-t}u(-t)$$

(c) From Table 3-1 we obtain

$$x(t) = \cos 2tu(t)$$

(d) From Table 3-1 we obtain

$$s(t) = e^{-t} \cos 2t u(t)$$

**3.17.** Find the inverse Laplace transform of the following X(s):

(a) 
$$X(s) = \frac{2s+4}{s^2+4s+3}$$
, Re(s) > -1

(b) 
$$X(s) = \frac{2s+4}{s^2+4s+3}$$
, Re(s) < -3

(c) 
$$X(s) = \frac{2s+4}{s^2+4s+3}$$
,  $-3 < \text{Re}(s) < -1$ 

Expanding by partial fractions, we have

$$X(s) = \frac{2s+4}{s^2+4s+3} = 2\frac{s+2}{(s+1)(s+3)} = \frac{c_1}{s+1} + \frac{c_2}{s+3}$$

Using Eq. (3.30), we obtain

$$c_1 = (s+1)X(s)|_{s=-1} = 2\frac{s+2}{s+3}|_{s=-1} = 1$$

$$c_2 = (s+3)X(s)|_{s=-3} = 2\frac{s+2}{s+1}|_{s=-3} = 1$$

Hence,

$$X(s) = \frac{1}{s+1} + \frac{1}{s+3}$$

(a) The ROC of X(s) is Re(s) > -1. Thus, x(t) is a right-sided signal and from Table 3-1 we obtain

$$x(t) = e^{-t}u(t) + e^{-3t}u(t) = (e^{-t} + e^{-3t})u(t)$$

(b) The ROC of X(s) is Re(s) < -3. Thus, x(t) is a left-sided signal and from Table 3-1 we obtain

$$x(t) = -e^{-t}u(-t) - e^{-3t}u(-t) = -(e^{-t} + e^{-3t})u(-t)$$

(c) The ROC of X(s) is -3 < Re(s) < -1. Thus, x(t) is a double-sided signal and from Table 3-1 we obtain

$$x(t) = -e^{-t}u(-t) + e^{-3t}u(t)$$

3.18. Find the inverse Laplace transform of

$$X(s) = \frac{5s + 13}{s(s^2 + 4s + 13)} \qquad \text{Re}(s) > 0$$

We can write

$$s^{2} + 4s + 13 = (s+2)^{2} + 9 = (s+2-j3)(s+2+j3)$$

Then

$$X(s) = \frac{5s+13}{s(s^2+4s+13)} = \frac{5s+13}{s(s+2-j3)(s+2+j3)}$$
$$= \frac{c_1}{s} + \frac{c_2}{s-(-2+j3)} + \frac{c_3}{s-(-2-j3)}$$

where

$$c_{1} = sX(s)|_{s=0} = \frac{5s+13}{s^{2}+4s+13}|_{s=0} = 1$$

$$c_{2} = (s+2-j3)X(s)|_{s=-2+j3} = \frac{5s+13}{s(s+2+j3)}|_{s=-2+j3} = -\frac{1}{2}(1+j)$$

$$c_{3} = (s+2+j3)X(s)|_{s=-2-j3} = \frac{5s+13}{s(s+2-j3)}|_{s=-2-j3} = -\frac{1}{2}(1-j)$$

Thus.

$$X(s) = \frac{1}{s} - \frac{1}{2} (1+j) \frac{1}{s - (-2+j3)} - \frac{1}{2} (1-j) \frac{1}{s - (-2-j3)}$$

The ROC of X(s) is Re(s) > 0. Thus, X(t) is a right-sided signal and from Table 3-1 we obtain

$$x(t) = u(t) - \frac{1}{2}(1+j)e^{(-2+j3)t}u(t) - \frac{1}{2}(1-j)e^{(-2-j3)t}u(t)$$

Inserting the identity

$$e^{(-2 \pm j3)t} = e^{-2t}e^{\pm j3t} = e^{-2t}(\cos 3t \pm j\sin 3t)$$

into the above expression, after simple computations we obtain

$$x(t) = u(t) - e^{-2t}(\cos 3t - \sin 3t)u(t)$$
  
=  $\left[1 - e^{-2t}(\cos 3t - \sin 3t)\right]u(t)$ 

Alternate Solution:

We can write X(s) as

$$X(s) = \frac{5s+13}{s(s^2+4s+13)} = \frac{c_1}{s} + \frac{c_2s+c_3}{s^2+4s+13}$$

As before, by Eq. (3.30) we obtain

$$c_1 = sX(s)|_{s=0} = \frac{5s+13}{s^2+4s+13}|_{s=0} = 1$$

Then we have

$$\frac{c_2s + c_3}{s^2 + 4s + 13} = \frac{5s + 13}{s(s^2 + 4s + 13)} - \frac{1}{s} = \frac{-s + 1}{s^2 + 4s + 13}$$

Thus,

$$X(s) = \frac{1}{s} - \frac{s-1}{s^2 + 4s + 13} = \frac{1}{s} - \frac{s+2-3}{(s+2)^2 + 9}$$
$$= \frac{1}{s} - \frac{s+2}{(s+2)^2 + 3^2} + \frac{3}{(s+2)^2 + 3^2}$$

Then from Table 3-1 we obtain

$$x(t) = u(t) - e^{-2t} \cos 3tu(t) + e^{-2t} \sin 3tu(t)$$
  
=  $\left[1 - e^{-2t} (\cos 3t - \sin 3t)\right] u(t)$ 

# **3.19.** Find the inverse Laplace transform of

$$X(s) = \frac{s^2 + 2s + 5}{(s+3)(s+5)^2} \qquad \text{Re}(s) > -3$$

We see that X(s) has one simple pole at s=-3 and one multiple pole at s=-5 with multiplicity 2. Then by Eqs. (3.29) and (3.31) we have

$$X(s) = \frac{c_1}{s+3} + \frac{\lambda_1}{s+5} + \frac{\lambda_2}{(s+5)^2}$$
 (3.84)

By Eqs. (3.30) and (3.32) we have

$$c_{1} = (s+3)X(s)|_{s=-3} = \frac{s^{2} + 2s + 5}{(s+5)^{2}}\Big|_{s=-3} = 2$$

$$\lambda_{2} = (s+5)^{2}X(s)|_{s=-5} = \frac{s^{2} + 2s + 5}{s+3}\Big|_{s=-5} = -10$$

$$\lambda_{1} = \frac{d}{ds}\Big[(s+5)^{2}X(s)\Big]\Big|_{s=-5} = \frac{d}{ds}\left[\frac{s^{2} + 2s + 5}{s+3}\right]\Big|_{s=-5}$$

$$= \frac{s^{2} + 6s + 1}{(s+3)^{2}}\Big|_{s=-5} = -1$$

Hence,

$$X(s) = \frac{2}{s+3} - \frac{1}{s+5} - \frac{10}{(s+5)^2}$$

The ROC of X(s) is Re(s) > -3. Thus, x(t) is a right-sided signal and from Table 3-1 we obtain

$$x(t) = 2e^{-3t}u(t) - e^{-5t}u(t) - 10te^{-5t}u(t)$$
$$= \left[2e^{-3t} - e^{-5t} - 10te^{-5t}\right]u(t)$$

Note that there is a simpler way of finding  $\lambda_1$  without resorting to differentiation. This is shown as follows: First find  $c_1$  and  $\lambda_2$  according to the regular procedure. Then substituting the values of  $c_1$  and  $\lambda_2$  into Eq. (3.84), we obtain

$$\frac{s^2 + 2s + 5}{(s+3)(s+5)^2} = \frac{2}{s+3} + \frac{\lambda_1}{s+5} - \frac{10}{(s+5)^2}$$

Setting s = 0 on both sides of the above expression, we have

$$\frac{5}{75} = \frac{2}{3} + \frac{\lambda_1}{5} - \frac{10}{25}$$

from which we obtain  $\lambda_1 = -1$ .

**3.20.** Find the inverse Laplace transform of the following X(s):

(a) 
$$X(s) = \frac{2s+1}{s+2}$$
, Re(s) > -2

(b) 
$$X(s) = \frac{s^2 + 6s + 7}{s^2 + 3s + 2}$$
, Re(s) > -1

(c) 
$$X(s) = \frac{s^3 + 2s^2 + 6}{s^2 + 3s}$$
, Re(s) > 0

(a) 
$$X(s) = \frac{2s+1}{s+2} = \frac{2(s+2)-3}{s+2} = 2 - \frac{3}{s+2}$$

Since the ROC of X(s) is Re(s) > -2, x(t) is a right-sided signal and from Table 3-1 we obtain

$$x(t) = 2\delta(t) - 3e^{-2t}u(t)$$

(b) Performing long division, we have

$$X(s) = \frac{s^2 + 6s + 7}{s^2 + 3s + 2} = 1 + \frac{3s + 5}{s^2 + 3s + 2} = 1 + \frac{3s + 5}{(s + 1)(s + 2)}$$

Let

$$X_1(s) = \frac{3s+5}{(s+1)(s+2)} = \frac{c_1}{s+1} + \frac{c_2}{s+2}$$

where

$$c_1 = (s+1)X_1(s)|_{s=-1} = \frac{3s+5}{s+2}|_{s=-1} = 2$$

$$c_2 = (s+2)X_1(s)|_{s=-2} = \frac{3s+5}{s+1}|_{s=-2} = 1$$

Hence,

$$X(s) = 1 + \frac{2}{s+1} + \frac{1}{s+2}$$

The ROC of X(s) is Re(s) > -1. Thus, x(t) is a right-sided signal and from Table 3-1 we obtain

$$x(t) = \delta(t) + (2e^{-t} + e^{-2t})u(t)$$

(c) Proceeding similarly, we obtain

$$X(s) = \frac{s^3 + 2s^2 + 6}{s^2 + 3s} = s - 1 + \frac{3s + 6}{s(s+3)}$$

Let

$$X_1(s) = \frac{3s+6}{s(s+3)} = \frac{c_1}{s} + \frac{c_2}{s+3}$$

where

$$c_1 = sX_1(s)|_{s=0} = \frac{3s+6}{s+3}|_{s=0} = 2$$

$$c_2 = (s+3)X_1(s)|_{s=-3} = \frac{3s+6}{s}|_{s=-3} = 1$$

Hence,

$$X(s) = s - 1 + \frac{2}{s} + \frac{1}{s+3}$$

The ROC of X(s) is Re(s) > 0. Thus, x(t) is a right-sided signal and from Table 3-1 and Eq. (3.78) we obtain

$$x(t) = \delta'(t) - \delta(t) + (2 + e^{-3t})u(t)$$

Note that all X(s) in this problem are improper fractions and that x(t) contains  $\delta(t)$  or its derivatives.

3.21. Find the inverse Laplace transform of

$$X(s) = \frac{2 + 2se^{-2s} + 4e^{-4s}}{s^2 + 4s + 3} \qquad \text{Re}(s) > -1$$

We see that X(s) is a sum

$$X(s) = X_1(s) + X_2(s)e^{-2s} + X_3(s)e^{-4s}$$

where

$$X_1(s) = \frac{2}{s^2 + 4s + 3}$$
  $X_2(s) = \frac{2s}{s^2 + 4s + 3}$   $X_3(s) = \frac{4}{s^2 + 4s + 3}$ 

If

$$x_1(t) \longleftrightarrow X_1(s)$$
  $x_2(t) \longleftrightarrow X_2(s)$   $x_3(t) \longleftrightarrow X_3(s)$ 

then by the linearity property (3.15) and the time-shifting property (3.16) we obtain

$$x(t) = x_1(t) + x_2(t-2) + x_3(t-4)$$
 (3.85)

Next, using partial-fraction expansions and from Table 3-1, we obtain

$$X_{1}(s) = \frac{1}{s+1} - \frac{1}{s+3} \longleftrightarrow x_{1}(t) = (e^{-t} - e^{-3t})u(t)$$

$$X_{2}(s) = \frac{-1}{s+1} + \frac{3}{s+3} \longleftrightarrow x_{2}(t) = (-e^{-t} + 3e^{-3t})u(t)$$

$$X_{3}(s) = \frac{2}{s+1} - \frac{2}{s+3} \longleftrightarrow x_{3}(t) = 2(e^{-t} - e^{-3t})u(t)$$

Thus, by Eq. (3.85) we have

$$x(t) = (e^{-t} - e^{-3t})u(t) + [-e^{-(t-2)} + 3e^{-3(t-2)}]u(t-2)$$
$$+ 2[e^{-(t-4)} - e^{-3(t-4)}]u(t-4)$$

**3.22.** Using the differentiation in s property (3.21), find the inverse Laplace transform of

$$X(s) = \frac{1}{(s+a)^2} \qquad \text{Re}(s) > -a$$

We have

$$-\frac{d}{ds}\left(\frac{1}{s+a}\right) = \frac{1}{\left(s+a\right)^2}$$

and from Eq. (3.9) we have

$$e^{-at}u(t) \longleftrightarrow \frac{1}{s+a}$$
  $\operatorname{Re}(s) > -a$ 

Thus, using the differentiation in s property (3.21), we obtain

$$x(t) = te^{-at}u(t)$$

#### SYSTEM FUNCTION

- **3.23.** Find the system function H(s) and the impulse response h(t) of the RC circuit in Fig. 1-32 (Prob. 1.32).
  - (a) Let

$$x(t) = v_s(t) \qquad y(t) = v_c(t)$$

In this case, the RC circuit is described by [Eq. (1.105)]

$$\frac{dy(t)}{dt} + \frac{1}{RC}y(t) = \frac{1}{RC}x(t)$$

Taking the Laplace transform of the above equation, we obtain

$$sY(s) + \frac{1}{RC}Y(s) = \frac{1}{RC}X(s)$$

or

$$\left(s + \frac{1}{RC}\right)Y(s) = \frac{1}{RC}X(s)$$

Hence, by Eq. (3.37) the system function H(s) is

$$H(s) = \frac{Y(s)}{X(s)} = \frac{1/RC}{s+1/RC} = \frac{1}{RC} \frac{1}{s+1/RC}$$

Since the system is causal, taking the inverse Laplace transform of H(s), the impulse response h(t) is

$$h(t) = \mathcal{L}^{-1}{H(s)} = \frac{1}{RC}e^{-t/RC}u(t)$$

(b) Let

$$x(t) = v_s(t)$$
  $y(t) = i(t)$ 

In this case, the RC circuit is described by [Eq. (1.107)]

$$\frac{dy(t)}{dt} + \frac{1}{RC}y(t) = \frac{1}{R}\frac{dx(t)}{dt}$$

Taking the Laplace transform of the above equation, we have

$$sY(s) + \frac{1}{RC}Y(s) = \frac{1}{R}sX(s)$$

or

$$\left(s + \frac{1}{RC}\right)Y(s) = \frac{1}{R}sX(s)$$

Hence, the system function H(s) is

$$H(s) = \frac{Y(s)}{X(s)} = \frac{s/R}{s+1/RC} = \frac{1}{R} \frac{s}{s+1/RC}$$

In this case, the system function H(s) is an improper fraction and can be rewritten as

$$H(s) = \frac{1}{R} \frac{s + 1/RC - 1/RC}{s + 1/RC} = \frac{1}{R} - \frac{1}{R^2C} \frac{1}{s + 1/RC}$$

Since the system is causal, taking the inverse Laplace transform of H(s), the impulse response h(t) is

$$h(t) = \mathcal{L}^{-1}\{H(s)\} = \frac{1}{R}\delta(t) - \frac{1}{R^2C}e^{-t/RC}u(t)$$

Note that we obtained different system functions depending on the different sets of input and output.

**3.24.** Using the Laplace transform, redo Prob. 2.5.

From Prob. 2.5 we have

$$h(t) = e^{-\alpha t}u(t)$$
  $x(t) = e^{\alpha t}u(-t)$   $\alpha > 0$ 

Using Table 3-1, we have

$$H(s) = \frac{1}{s+\alpha}$$
  $\operatorname{Re}(s) > -\alpha$ 

$$X(s) = -\frac{1}{s-\alpha}$$
 Re(s) <  $\alpha$ 

Thus,

$$Y(s) = X(s)H(s) = -\frac{1}{(s+\alpha)(s-\alpha)} = -\frac{1}{s^2 - \alpha^2} \qquad -\alpha < \operatorname{Re}(s) < \alpha$$

and from Table 3-1 (or Prob. 3.6) the output is

$$y(t) = \frac{1}{2\alpha}e^{-\alpha|t|}$$

which is the same as Eq. (2.67).

- **3.25.** The output y(t) of a continuous-time LTI system is found to be  $2e^{-3t}u(t)$  when the input x(t) is u(t).
  - (a) Find the impulse response h(t) of the system.
  - (b) Find the output y(t) when the input x(t) is  $e^{-t}u(t)$ .

(a) 
$$x(t) = u(t), y(t) = 2e^{-3t}u(t)$$

Taking the Laplace transforms of x(t) and y(t), we obtain

$$X(s) = \frac{1}{s} \qquad \text{Re}(s) > 0$$

$$Y(s) = \frac{2}{s+3} \qquad \text{Re}(s) > -3$$

Hence, the system function H(s) is

$$H(s) = \frac{Y(s)}{X(s)} = \frac{2s}{s+3} \qquad \text{Re}(s) > -3$$

Rewriting H(s) as

$$H(s) = \frac{2s}{s+3} = \frac{2(s+3)-6}{s+3} = 2 - \frac{6}{s+3}$$
 Re(s) > -3

and taking the inverse Laplace transform of H(s), we have

$$h(t) = 2\delta(t) - 6e^{-3t}u(t)$$

Note that h(t) is equal to the derivative of  $2e^{-3t}u(t)$  which is the step response s(t) of the system [see Eq. (2.13)].

(b) 
$$x(t) = e^{-t}u(t) \longleftrightarrow \frac{1}{s+1} \qquad \text{Re}(s) > -1$$

Thus,

$$Y(s) = X(s)H(s) = \frac{2s}{(s+1)(s+3)}$$
 Re(s) > -1

Using partial-fraction expansions, we get

$$Y(s) = -\frac{1}{s+1} + \frac{3}{s+3}$$

Taking the inverse Laplace transform of Y(s), we obtain

$$y(t) = (-e^{-t} + 3e^{-3t})u(t)$$

**3.26.** If a continuous-time LTI system is BIBO stable, then show that the ROC of its system function H(s) must contain the imaginary axis, that is,  $s = j\omega$ .

A continuous-time LTI system is BIBO stable if and only if its impulse response h(t) is absolutely integrable, that is [Eq. (2.21)],

$$\int_{-\infty}^{\infty} |h(t)| dt < \infty$$

By Eq. (3.3)

$$H(s) = \int_{-\infty}^{\infty} h(t)e^{-st} dt$$

Let  $s = j\omega$ . Then

$$|H(j\omega)| = \left| \int_{-\infty}^{\infty} h(t)e^{-j\omega t} dt \right| \le \int_{-\infty}^{\infty} |h(t)e^{-j\omega t}| dt = \int_{-\infty}^{\infty} |h(t)| dt < \infty$$

Therefore, we see that if the system is stable, then H(s) converges for  $s = j\omega$ . That is, for a stable continuous-time LTI system, the ROC of H(s) must contain the imaginary axis  $s = j\omega$ .

- **3.27.** Using the Laplace transfer, redo Prob. 2.14.
  - (a) Using Eqs. (3.36) and (3.41), we have

$$Y(s) = X(s)H_1(s)H_2(s) = X(s)H(s)$$

where  $H(s) = H_1(s)H_2(s)$  is the system function of the overall system. Now from Table 3-1 we have

$$h_1(t) = e^{-2t}u(t) \longleftrightarrow H_1(s) = \frac{1}{s+2} \qquad \text{Re}(s) > -2$$

$$h_2(t) = 2e^{-t}u(t) \longleftrightarrow H_2(s) = \frac{2}{s+1} \qquad \text{Re}(s) > -1$$

s

$$H(s) = H_1(s)H_2(s) = \frac{2}{(s+1)(s+2)} = \frac{2}{s+1} - \frac{2}{s+2}$$
 Re(s) > -1

Taking the inverse Laplace transfer of H(s), we get

$$h(t) = 2(e^{-t} - e^{-2t})u(t)$$

- (b) Since the ROC of H(s), Re(s) > -1, contains the  $j\omega$ -axis, the overall system is stable.
- **3.28.** Using the Laplace transform, redo Prob. 2.23.

The system is described by

Hence,

$$\frac{dy(t)}{dt} + ay(t) = x(t)$$

Taking the Laplace transform of the above equation, we obtain

$$sY(s) + aY(s) = X(s)$$
 or  $(s+a)Y(s) = X(s)$ 

Hence, the system function H(s) is

$$H(s) = \frac{Y(s)}{X(s)} = \frac{1}{s+a}$$

Assuming the system is causal and taking the inverse Laplace transform of H(s), the impulse response h(t) is

$$h(t) = e^{-at}u(t)$$

which is the same as Eq. (2.124).

**3.29.** Using the Laplace transform, redo Prob. 2.25.

The system is described by

$$y'(t) + 2y(t) = x(t) + x'(t)$$

Taking the Laplace transform of the above equation, we get

$$sY(s) + 2Y(s) = X(s) + sX(s)$$

or (s+2)Y(s) = (s+1)X(s)

Hence, the system function H(s) is

$$H(s) = \frac{Y(s)}{X(s)} = \frac{s+1}{s+2} = \frac{s+2-1}{s+2} = 1 - \frac{1}{s+2}$$

Assuming the system is causal and taking the inverse Laplace transform of H(s), the impulse response h(t) is

$$h(t) = \delta(t) - e^{-2t}u(t)$$

**3.30.** Consider a continuous-time LTI system for which the input x(t) and output y(t) are related by

$$y''(t) + y'(t) - 2y(t) = x(t)$$
(3.86)

- (a) Find the system function H(s).
- (b) Determine the impulse response h(t) for each of the following three cases: (i) the system is causal, (ii) the system is stable, (iii) the system is neither causal nor stable.
- (a) Taking the Laplace transform of Eq. (3.86), we have

$$s^{2}Y(s) + sY(s) - 2Y(s) = X(s)$$
$$(s^{2} + s - 2)Y(s) = X(s)$$

or

Hence, the system function H(s) is

$$H(s) = \frac{Y(s)}{X(s)} = \frac{1}{s^2 + s - 2} = \frac{1}{(s+2)(s-1)}$$

(b) Using partial-fraction expansions, we get

$$H(s) = \frac{1}{(s+2)(s-1)} = -\frac{1}{3} \frac{1}{s+2} + \frac{1}{3} \frac{1}{s-1}$$

(i) If the system is causal, then h(t) is causal (that is, a right-sided signal) and the ROC of H(s) is Re(s) > 1. Then from Table 3-1 we get

$$h(t) = -\frac{1}{3}(e^{-2t} - e^t)u(t)$$

(ii) If the system is stable, then the ROC of H(s) must contain the  $j\omega$ -axis. Consequently the ROC of H(s) is -2 < Re(s) < 1. Thus, h(t) is two-sided and from Table 3-1 we get

$$h(t) = -\frac{1}{3}e^{-2t}u(t) - \frac{1}{3}e^{t}u(-t)$$

(iii) If the system is neither causal nor stable, then the ROC of H(s) is Re(s) < -2. Then h(t) is noncausal (that is, a left-sided signal) and from Table 3-1 we get

$$h(t) = \frac{1}{3}e^{-2t}u(-t) - \frac{1}{3}e^{t}u(-t)$$

**3.31.** The feedback interconnection of two causal subsystems with system functions F(s) and G(s) is depicted in Fig. 3-13. Find the overall system function H(s) for this feedback system.

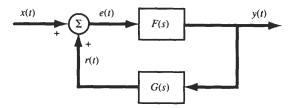


Fig. 3-13 Feedback system.

Let 
$$x(t) \longleftrightarrow X(s)$$
  $y(t) \longleftrightarrow Y(s)$   $r(t) \longleftrightarrow R(s)$   $e(t) \longleftrightarrow E(s)$ 

Then,

$$Y(s) = E(s)F(s) \tag{3.87}$$

$$R(s) = Y(s)G(s) \tag{3.88}$$

Since

$$e(t) = x(t) + r(t)$$

we have

$$E(s) = X(s) + R(s)$$
 (3.89)

Substituting Eq. (3.88) into Eq. (3.89) and then substituting the result into Eq. (3.87), we obtain

$$Y(s) = [X(s) + Y(s)G(s)]F(s)$$

or

$$[1 - F(s)G(s)]Y(s) = F(s)X(s)$$

Thus, the overall system function is

$$H(s) = \frac{Y(s)}{X(s)} = \frac{F(s)}{1 - F(s)G(s)}$$
(3.90)

### UNILATERAL LAPLACE TRANSFORM

**3.32.** Verify Eqs. (3.44) and (3.45), that is,

(a) 
$$\frac{dx(t)}{dt} \longleftrightarrow sX_I(s) - x(0^-)$$

(b) 
$$\frac{d^2x(t)}{dt^2} \longleftrightarrow s^2X_I(s) - sx(0^-) - x'(0^-)$$

(a) Using Eq. (3.43) and integrating by parts, we obtain

$$\mathcal{L}_{t}\left\{\frac{dx(t)}{dt}\right\} = \int_{0^{-}}^{\infty} \frac{dx(t)}{dt} e^{-st} dt$$

$$= x(t)e^{-st}\Big|_{0^{-}}^{\infty} + s \int_{0^{-}}^{\infty} x(t)e^{-st} dt$$

$$= -x(0^{-}) + sX_{t}(s) \qquad \text{Re}(s) > 0$$

Thus, we have

$$\frac{dx(t)}{dt} \longleftrightarrow sX_I(s) - x(0^-)$$

(b) Applying the above property to signal x'(t) = dx(t)/dt, we obtain

$$\frac{d^2x(t)}{dt^2} = \frac{d}{dt}\frac{dx(t)}{dt} \longleftrightarrow s[sX_I(s) - x(0^-)] - x'(0^-)$$
$$= s^2X_I(s) - sx(0^-) - x'(0^-)$$

Note that Eq. (3.46) can be obtained by continued application of the above procedure.

**3.33.** Verify Eqs. (3.47) and (3.48), that is,

(a) 
$$\int_{0^{-}}^{t} x(\tau) d\tau \longleftrightarrow \frac{1}{s} X_{I}(s)$$

(b) 
$$\int_{-\infty}^{t} x(\tau) d\tau \longleftrightarrow \frac{1}{s} X_{I}(s) + \frac{1}{s} \int_{-\infty}^{0} x(\tau) d\tau$$

(a) Let 
$$g(t) = \int_{0^{-}}^{t} x(\tau) d\tau$$

Then 
$$\frac{dg(t)}{dt} = x(t) \quad \text{and} \quad g(0^{-}) = 0$$

Now if

$$g(t) \longleftrightarrow G_I(s)$$

then by Eq. (3.44)

$$X_I(s) = sG_I(s) - g(0^-) = sG_I(s)$$

Thus,

$$G_I(s) = \frac{1}{s} X_I(s)$$

or

$$\int_{0^{-}}^{t} x(\tau) d\tau \longleftrightarrow \frac{1}{s} X_{I}(s)$$

(b) We can write

$$\int_{-\infty}^{t} x(\tau) d\tau = \int_{-\infty}^{0^{-}} x(\tau) d\tau + \int_{0^{-}}^{t} x(\tau) d\tau$$

Note that the first term on the right-hand side is a constant. Thus, taking the unilateral Laplace transform of the above equation and using Eq. (3.47), we get

$$\int_{-\infty}^{t} x(\tau) d\tau \longleftrightarrow \frac{1}{s} X_{I}(s) + \frac{1}{s} \int_{-\infty}^{0} x(\tau) d\tau$$

- **3.34.** (a) Show that the bilateral Laplace transform of x(t) can be computed from two unilateral Laplace transforms.
  - (b) Using the result obtained in part (a), find the bilateral Laplace transform of  $e^{-2|t|}$

The bilateral Laplace transform of x(t) defined in Eq. (3.3) can be expressed as (a)

$$X(s) = \int_{-\infty}^{\infty} x(t)e^{-st} dt = \int_{-\infty}^{0^{-}} x(t)e^{-st} dt + \int_{0^{-}}^{\infty} x(t)e^{-st} dt$$
$$= \int_{0^{-}}^{\infty} x(-t)e^{st} dt + \int_{0^{-}}^{\infty} x(t)e^{-st} dt$$
(3.91)

Now

$$\int_{0^{-}}^{\infty} x(t)e^{-st} dt = X_I(s) \qquad \text{Re}(s) > \sigma^+ \qquad (3.92)$$

Next, let

$$\mathcal{L}_{I}\{x(-t)\} = X_{I}^{-}(s) = \int_{0^{-}}^{\infty} x(-t)e^{-st} dt \qquad \text{Re}(s) > \sigma^{-}$$
 (3.93)

Then 
$$\int_0^\infty x(-t)e^{st} dt = \int_0^\infty x(-t)e^{-(-s)t} dt = X_I^-(-s) \qquad \text{Re}(s) < \sigma^- \qquad (3.94)$$

Thus, substituting Eqs. (3.92) and (3.94) into Eq. (3.91), we obtain

$$X(s) = X_I(s) + X_I^-(-s)$$
  $\sigma^+ < \text{Re}(s) < \sigma^-$  (3.95)

$$x(t) = e^{-2|t|}$$

(1)  $x(t) = e^{-2t}$  for t > 0, which gives

$$\mathcal{L}_{I}\lbrace x(t)\rbrace = X_{I}(s) = \frac{1}{s+2} \qquad \text{Re}(s) > -2$$

(2)  $x(t) = e^{2t}$  for t < 0. Then  $x(-t) = e^{-2t}$  for t > 0, which gives

$$\mathcal{L}_{I}\{x(-t)\} = X_{I}^{-}(s) = \frac{1}{s+2}$$
 Re(s) > -2

Thus,

$$X_I^-(-s) = \frac{1}{-s+2} = -\frac{1}{s-2}$$
 Re(s) < 2

(3) According to Eq. (3.95), we have

$$X(s) = X_{I}(s) + X_{I}^{-}(-s) = \frac{1}{s+2} - \frac{1}{s-2}$$

$$= -\frac{4}{s^{2}-4} \qquad -2 < \operatorname{Re}(s) < 2 \qquad (3.96)$$

which is equal to Eq. (3.70), with a = 2, in Prob. 3.6.

#### 3.35. Show that

(a) 
$$x(0^+) = \lim_{s \to \infty} sX_I(s)$$
 (3.97)

(a) 
$$x(0^+) = \lim_{s \to \infty} sX_I(s)$$
 (3.97)  
(b)  $\lim_{t \to \infty} x(t) = \lim_{s \to 0} sX_I(s)$  (3.98)

Equation (3.97) is called the *initial value theorem*, while Eq. (3.98) is called the *final* value theorem for the unilateral Laplace transform.

(a) Using Eq. (3.44), we have

$$sX_{I}(s) - x(0^{-}) = \int_{0^{-}}^{\infty} \frac{dx(t)}{dt} e^{-st} dt$$

$$= \int_{0^{-}}^{0^{+}} \frac{dx(t)}{dt} e^{-st} dt + \int_{0^{+}}^{\infty} \frac{dx(t)}{dt} e^{-st} dt$$

$$= x(t)|_{0^{-}}^{0^{+}} + \int_{0^{+}}^{\infty} \frac{dx(t)}{dt} e^{-st} dt$$

$$= x(0^{+}) - x(0^{-}) + \int_{0^{+}}^{\infty} \frac{dx(t)}{dt} e^{-st} dt$$

Thus,

$$sX_{I}(s) = x(0^{+}) + \int_{0^{+}}^{\infty} \frac{dx(t)}{dt} e^{-st} dt$$
and
$$\lim_{s \to \infty} sX_{I}(s) = x(0^{+}) + \lim_{s \to \infty} \int_{0^{+}}^{\infty} \frac{dx(t)}{dt} e^{-st} dt$$

$$= x(0^{+}) + \int_{0^{+}}^{\infty} \frac{dx(t)}{dt} \left( \lim_{s \to \infty} e^{-st} \right) dt = x(0^{+})$$

since  $\lim_{s\to\infty} e^{-st} = 0$ .

(b) Again using Eq. (3.44), we have

$$\lim_{s \to 0} [sX_{I}(s) - x(0^{-})] = \lim_{s \to 0} \int_{0^{-}}^{\infty} \frac{dx(t)}{dt} e^{-st} dt$$

$$= \int_{0^{-}}^{\infty} \frac{dx(t)}{dt} \left( \lim_{s \to 0} e^{-st} \right) dt$$

$$= \int_{0^{-}}^{\infty} \frac{dx(t)}{dt} dt = x(t)|_{0^{-}}^{\infty}$$

$$= \lim_{t \to \infty} x(t) - x(0^{-})$$

$$\lim_{s \to 0} [sX_{I}(s) - x(0^{-})] = \lim_{s \to 0} [sX_{I}(s)] - x(0^{-})$$

Since

we conclude that

$$\lim_{t\to\infty} x(t) = \lim_{s\to 0} sX_I(s)$$

**3.36.** The unilateral Laplace transform is sometimes defined as

$$\mathcal{L}_{+}\{x(t)\} = X_{I}^{+}(s) = \int_{0^{+}}^{\infty} x(t)e^{-st} dt$$
 (3.99)

with  $0^+$  as the lower limit. (This definition is sometimes referred to as the  $0^+$  definition.)

(a) Show that

$$\mathcal{L}_{+}\left\{\frac{dx(t)}{dt}\right\} = sX_{I}^{+}(s) - x(0^{+}) \qquad \text{Re}(s) > 0 \qquad (3.100)$$

(b) Show that

$$\mathcal{L}_{+}\{u(t)\} = \frac{1}{s} \tag{3.101}$$

$$\mathcal{L}_{+}\{\delta(t)\} = 0 \tag{3.102}$$

(a) Let x(t) have unilateral Laplace transform  $X_I^+(s)$ . Using Eq. (3.99) and integrating by parts, we obtain

$$\mathcal{L}_{+}\left\{\frac{dx(t)}{dt}\right\} = \int_{0^{+}}^{\infty} \frac{dx(t)}{dt} e^{-st} dt$$

$$= x(t)e^{-st}\Big|_{0^{+}}^{\infty} + s \int_{0^{+}}^{\infty} x(t)e^{-st} dt$$

$$= -x(0^{+}) + sX_{L}^{+}(s) \qquad \text{Re}(s) > 0$$

Thus, we have

$$\frac{dx(t)}{dt} \longleftrightarrow sX_I^+(s) - x(0^+)$$

(b) By definition (3.99)

$$\mathcal{L}_{+}\{u(t)\} = \int_{0^{+}}^{\infty} u(t)e^{-st} dt = \int_{0^{+}}^{\infty} e^{-st} dt$$
$$= -\frac{1}{s}e^{-st}\Big|_{0^{+}}^{\infty} = \frac{1}{s} \qquad \text{Re}(s) > 0$$

From Eq. (1.30) we have

$$\delta(t) = \frac{du(t)}{dt} \tag{3.103}$$

Taking the  $0^+$  unilateral Laplace transform of Eq. (3.103) and using Eq. (3.100), we obtain

$$\mathcal{L}_{+}\{\delta(t)\} = s\frac{1}{s} - u(0^{+}) = 1 - 1 = 0$$

This is consistent with Eq. (1.21); that is,

$$\mathcal{L}_{+}\{\delta(t)\} = \int_{0^{+}}^{\infty} \delta(t) e^{-st} dt = 0$$

Note that taking the 0" unilateral Laplace transform of Eq. (3.103) and using Eq. (3.44), we obtain

$$\mathcal{L}_{-}\{\delta(t)\} = s\frac{1}{s} - u(0^{-}) = 1 - 0 = 1$$

#### APPLICATION OF UNILATERAL LAPLACE TRANSFORM

**3.37.** Using the unilateral Laplace transform, redo Prob. 2.20.

The system is described by

$$y'(t) + ay(t) = x(t)$$
 (3.104)

with  $y(0) = y_0$  and  $x(t) = Ke^{-bt}u(t)$ .

Assume that  $y(0) = y(0^{-})$ . Let

$$y(t) \longleftrightarrow Y_I(s)$$

Then from Eq. (3.44)

$$y'(t) \longleftrightarrow sY_I(s) - y(0^-) = sY_I(s) - y_0$$

From Table 3-1 we have

$$x(t) \longleftrightarrow X_I(s) = \frac{K}{s+b}$$
 Re(s) > -b

Taking the unilateral Laplace transform of Eq. (3.104), we obtain

$$[sY_I(s) - y_0] + aY_I(s) = \frac{K}{s+b}$$

or

$$(s+a)Y_I(s) = y_0 + \frac{K}{s+b}$$

Thus,

$$Y_I(s) = \frac{y_0}{s+a} + \frac{K}{(s+a)(s+b)}$$

Using partial-fraction expansions, we obtain

$$Y_I(s) = \frac{y_0}{s+a} + \frac{K}{a-b} \left( \frac{1}{s+b} - \frac{1}{s+a} \right)$$

Taking the inverse Laplace transform of  $Y_i(s)$ , we obtain

$$y(t) = \left[ y_0 e^{-at} + \frac{K}{a-b} \left( e^{-bt} - e^{-at} \right) \right] u(t)$$

which is the same as Eq. (2.107). Noting that  $y(0^+) = y(0) = y(0^-) = y_0$ , we write y(t) as

$$y(t) = y_0 e^{-at} + \frac{K}{a-b} (e^{-bt} - e^{-at})$$
  $t \ge 0$ 

#### 3.38. Solve the second-order linear differential equation

$$y''(t) + 5y'(t) + 6y(t) = x(t)$$
 (3.105)

with the initial conditions y(0) = 2, y'(0) = 1, and  $x(t) = e^{-t}u(t)$ .

Assume that  $y(0) = y(0^{-})$  and  $y'(0) = y'(0^{-})$ . Let

$$y(t) \longleftrightarrow Y_I(s)$$

Then from Eqs. (3.44) and (3.45)

$$y'(t) \longleftrightarrow sY_I(s) - y(0^-) = sY_I(s) - 2$$
  
 $y''(t) \longleftrightarrow s^2Y_I(s) - sy(0^-) - y'(0^-) = s^2Y_I(s) - 2s - 1$ 

From Table 3-1 we have

$$x(t) \longleftrightarrow X_I(s) = \frac{1}{s+1}$$

Taking the unilateral Laplace transform of Eq. (3.105), we obtain

$$[s^{2}Y_{I}(s) - 2s - 1] + 5[sY_{I}(s) - 2] + 6Y_{I}(s) = \frac{1}{s+1}$$
$$(s^{2} + 5s + 6)Y_{I}(s) = \frac{1}{s+1} + 2s + 11 = \frac{2s^{2} + 13s + 12}{s+1}$$

or

Thus.

$$Y_I(s) = \frac{2s^2 + 13s + 12}{(s+1)(s^2 + 5s + 6)} = \frac{2s^2 + 13s + 12}{(s+1)(s+2)(s+3)}$$

Using partial-fraction expansions, we obtain

$$Y_I(s) = \frac{1}{2} \frac{1}{s+1} + 6 \frac{1}{s+2} - \frac{9}{2} \frac{1}{s+3}$$

Taking the inverse Laplace transform of  $Y_i(s)$ , we have

$$y(t) = \left(\frac{1}{2}e^{-t} + 6e^{-2t} - \frac{9}{2}e^{-3t}\right)u(t)$$

Notice that  $y(0^+) = 2 = y(0)$  and  $y'(0^+) = 1 = y'(0)$ ; and we can write y(t) as

$$y(t) = \frac{1}{2}e^{-t} + 6e^{-2t} - \frac{9}{2}e^{-3t}$$
  $t \ge 0$ 

- **3.39.** Consider the RC circuit shown in Fig. 3-14(a). The switch is closed at t = 0. Assume that there is an initial voltage on the capacitor and  $v_c(0^-) = v_0$ .
  - (a) Find the current i(t).
  - (b) Find the voltage across the capacitor  $v_c(t)$ .

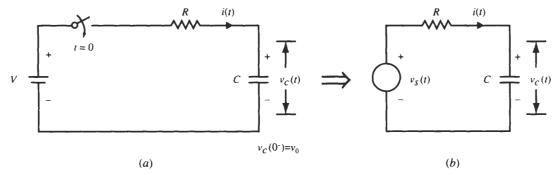


Fig. 3-14 RC circuit.

(a) With the switching action, the circuit shown in Fig. 3-14(a) can be represented by the circuit shown in Fig. 3-14(b) with  $v_s(t) = Vu(t)$ . When the current i(t) is the output and the input is  $v_s(t)$ , the differential equation governing the circuit is

$$Ri(t) + \frac{1}{C} \int_{-\infty}^{t} i(\tau) \, d\tau = v_s(t)$$
 (3.106)

Taking the unilateral Laplace transform of Eq. (3.106) and using Eq. (3.48), we obtain

$$RI(s) + \frac{1}{C} \left[ \frac{1}{s} I(s) + \frac{1}{s} \int_{-\infty}^{0^{-}} i(\tau) d\tau \right] = \frac{V}{s}$$
 (3.107)

where 
$$I(s) = \mathscr{L}_I\{i(t)\}$$
 Now 
$$v_c(t) = \frac{1}{C} \int_{-\infty}^t i(\tau) d\tau$$
 and 
$$v_c(0^-) = \frac{1}{C} \int_{-\infty}^{0^-} i(\tau) d\tau = v_0$$

Hence, Eq. (3.107) reduces to

$$\left(R + \frac{1}{Cs}\right)I(s) + \frac{v_0}{s} = \frac{V}{s}$$

Solving for I(s), we obtain

$$I(s) = \frac{V - v_0}{s} \frac{1}{R + 1/Cs} = \frac{V - v_0}{R} \frac{1}{s + 1/RC}$$

Taking the inverse Laplace transform of I(s), we get

$$i(t) = \frac{V - v_0}{R} e^{-t/RC} u(t)$$

(b) When  $v_c(t)$  is the output and the input is  $v_s(t)$ , the differential equation governing the circuit is

$$\frac{dv_c(t)}{dt} + \frac{1}{RC}v_c(t) = \frac{1}{RC}v_s(t)$$
 (3.108)

Taking the unilateral Laplace transform of Eq. (3.108) and using Eq. (3.44), we obtain

$$sV_c(s) - v_c(0^-) + \frac{1}{RC}V_c(s) = \frac{1}{RC}\frac{V}{s}$$
$$\left(s + \frac{1}{RC}\right)V_c(s) = \frac{1}{RC}\frac{V}{s} + v_0$$

or

Solving for  $V_c(s)$ , we have

$$V_c(s) = \frac{V}{RC} \frac{1}{s(s+1/RC)} + \frac{v_0}{s+1/RC}$$
$$= V\left(\frac{1}{s} - \frac{1}{s+1/RC}\right) + \frac{v_0}{s+1/RC}$$

Taking the inverse Laplace transform of  $V_c(s)$ , we obtain

$$v_c(t) = V[1 - e^{-t/RC}]u(t) + v_0e^{-t/RC}u(t)$$

Note that  $v_c(0^+) = v_0 = v_c(0^-)$ . Thus, we write  $v_c(t)$  as

$$v_c(t) = V(1 - e^{-t/RC}) + v_0 e^{-t/RC}$$
  $t \ge 0$ 

- **3.40.** Using the transform network technique, redo Prob. 3.39.
  - (a) Using Fig. 3-10, the transform network corresponding to Fig. 3-14 is constructed as shown in Fig. 3-15.

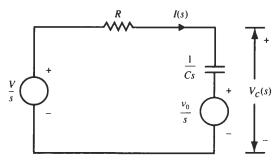


Fig. 3-15 Transform circuit.

Writing the voltage law for the loop, we get

$$\left(R + \frac{1}{Cs}\right)I(s) + \frac{v_0}{s} = \frac{V}{s}$$

Solving for I(s), we have

$$I(s) = \frac{V - v_0}{s} \frac{1}{R + 1/Cs} = \frac{V - v_0}{R} \frac{1}{s + 1/RC}$$

Taking the inverse Laplace transform of I(s), we obtain

$$i(t) = \frac{V - v_0}{R} e^{-t/RC} u(t)$$

(b) From Fig. 3.15 we have

$$V_c(s) = \frac{1}{Cs}I(s) + \frac{v_0}{s}$$

Substituting I(s) obtained in part (a) into the above equation, we get

$$V_c(s) = \frac{V - v_0}{RC} \frac{1}{s(s + 1/RC)} + \frac{v_0}{s}$$

$$= (V - v_0) \left(\frac{1}{s} - \frac{1}{s + 1/RC}\right) + \frac{v_0}{s}$$

$$= V \left(\frac{1}{s} - \frac{1}{s + 1/RC}\right) + \frac{v_0}{s + 1/RC}$$

Taking the inverse Laplace transform of  $V_c(s)$ , we have

$$v_c(t) = V(1 - e^{-t/RC})u(t) + v_0e^{-t/RC}u(t)$$

**3.41.** In the circuit in Fig. 3-16(a) the switch is in the closed position for a long time before it is opened at t = 0. Find the inductor current i(t) for  $t \ge 0$ .

When the switch is in the closed position for a long time, the capacitor voltage is charged to 10 V and there is no current flowing in the capacitor. The inductor behaves as a short circuit, and the inductor current is  $\frac{10}{5} = 2$  A.

Thus, when the switch is open, we have  $i(0^-) = 2$  and  $v_c(0^-) = 10$ ; the input voltage is 10 V, and therefore it can be represented as 10u(t). Next, using Fig. 3-10, we construct the transform circuit as shown in Fig. 3-16(b).

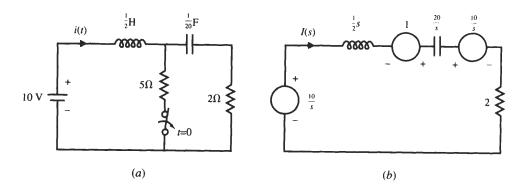


Fig. 3-16

From Fig. 3-16(b) the loop equation can be written as

$$\frac{1}{2}sI(s) - 1 + 2I(s) + \frac{20}{s}I(s) + \frac{10}{s} = \frac{10}{s}$$
$$\left(\frac{1}{2}s + 2 + \frac{20}{s}\right)I(s) = 1$$

or

Hence,

$$I(s) = \frac{1}{\frac{1}{2}s + 2 + 20/s} = \frac{2s}{s^2 + 4s + 40}$$
$$= \frac{2(s+2) - 4}{(s+2)^2 + 6^2} = 2\frac{(s+2)}{(s+2)^2 + 6^2} - \frac{2}{3}\frac{6}{(s+2)^2 + 6^2}$$

Taking the inverse Laplace transform of I(s), we obtain

$$i(t) = e^{-2t} (2\cos 6t - \frac{2}{3}\sin 6t)u(t)$$

Note that  $i(0^+) = 2 = i(0^-)$ ; that is, there is no discontinuity in the inductor current before and after the switch is opened. Thus, we have

$$i(t) = e^{-2t} (2\cos 6t - \frac{2}{3}\sin 6t)$$
  $t \ge 0$ 

- **3.42.** Consider the circuit shown in Fig. 3-17(a). The two switches are closed simultaneously at t = 0. The voltages on capacitors  $C_1$  and  $C_2$  before the switches are closed are 1 and 2 V, respectively.
  - (a) Find the currents  $i_1(t)$  and  $i_2(t)$ .
  - (b) Find the voltages across the capacitors at  $t = 0^+$ .
  - (a) From the given initial conditions, we have

$$v_{C_1}(0^-) = 1 \text{ V}$$
 and  $v_{C_2}(0^-) = 2 \text{ V}$ 

Thus, using Fig. 3-10, we construct a transform circuit as shown in Fig. 3-17(b). From

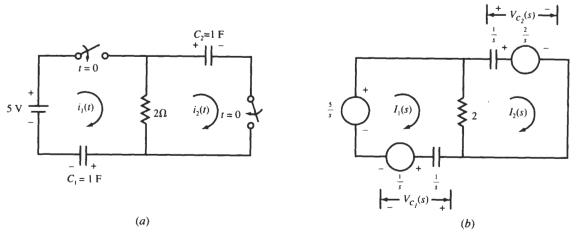


Fig. 3-17

Fig. 3-17(b) the loop equations can be written directly as

$$\left(2 + \frac{1}{s}\right)I_1(s) - 2I_2(s) = \frac{4}{s}$$
$$-2I_1(s) + \left(2 + \frac{1}{s}\right)I_2(s) = -\frac{2}{s}$$

Solving for  $I_1(s)$  and  $I_2(s)$  yields

$$I_1(s) = \frac{s+1}{s+\frac{1}{4}} = \frac{s+\frac{1}{4}+\frac{3}{4}}{s+\frac{1}{4}} = 1+\frac{3}{4}\frac{1}{s+\frac{1}{4}}$$
$$I_2(s) = \frac{s-\frac{1}{2}}{s+\frac{1}{3}} = \frac{s+\frac{1}{4}-\frac{3}{4}}{s+\frac{1}{3}} = 1-\frac{3}{4}\frac{1}{s+\frac{1}{3}}$$

Taking the inverse Laplace transforms of  $I_1(s)$  and  $I_2(s)$ , we get

$$i_1(t) = \delta(t) + \frac{3}{4}e^{-t/4}u(t)$$
$$i_2(t) = \delta(t) - \frac{3}{4}e^{-t/4}u(t)$$

(b) From Fig. 3-17(b) we have

$$V_{C_1}(s) = \frac{1}{s}I_1(s) + \frac{1}{s}$$
$$V_{C_2}(s) = \frac{1}{s}I_2(s) + \frac{2}{s}$$

Substituting  $I_1(s)$  and  $I_2(s)$  obtained in part (a) into the above expressions, we get

$$V_{C_1}(s) = \frac{1}{s} \frac{s+1}{s+\frac{1}{4}} + \frac{1}{s}$$

$$V_{C_2}(s) = \frac{1}{s} \frac{s-\frac{1}{2}}{s+\frac{1}{5}} + \frac{2}{s}$$

Then, using the initial value theorem (3.97), we have

$$v_{C_1}(0^+) = \lim_{s \to \infty} s V_{C_1}(s) = \lim_{s \to \infty} \frac{s+1}{s+\frac{1}{4}} + 1 = 1 + 1 = 2 \text{ V}$$

$$v_{C_2}(0^+) = \lim_{s \to \infty} s V_{C_2}(s) = \lim_{s \to \infty} \frac{s - \frac{1}{2}}{s + \frac{1}{4}} + 2 = 1 + 2 = 3 \text{ V}$$

Note that  $v_{C_1}(0^+) \neq v_{C_1}(0^-)$  and  $v_{C_2}(0^+) \neq v_{C_2}(0^-)$ . This is due to the existence of a capacitor loop in the circuit resulting in a sudden change in voltage across the capacitors. This step change in voltages will result in impulses in  $i_1(t)$  and  $i_2(t)$ . Circuits having a capacitor loop or an inductor star connection are known as degenerative circuits.

# **Supplementary Problems**

- **3.43.** Find the Laplace transform of the following x(t):
  - (a)  $x(t) = \sin \omega_0 t u(t)$
  - (b)  $x(t) = \cos(\omega_0 t + \phi)u(t)$
  - (c)  $x(t) = e^{-at}u(t) e^{at}u(-t)$
  - (d) x(t) = 1
  - (e)  $x(t) = \operatorname{sgn} t$

Ans.

(a) 
$$X(s) = \frac{\omega_0}{s^2 + \omega_0^2}$$
, Re(s) > 0

(b) 
$$X(s) = \frac{s \cos \phi - \omega_0 \sin \phi}{s^2 + \omega_0^2}$$
, Re(s) > 0

- (c) If a > 0,  $X(s) = \frac{2s}{s^2 a^2}$ , -a < Re(s) < a. If a < 0, X(s) does not exist since X(s) does not have an ROC.
- (d) Hint: x(t) = u(t) + u(-t)X(s) does not exist since X(s) does not have an ROC.
- (e) Hint: x(t) = u(t) u(-t)X(s) does not exist since X(s) does not have an ROC.
- **3.44.** Find the Laplace transform of x(t) given by

$$x(t) = \begin{cases} 1 & t_1 \le t \le t_2 \\ 0 & \text{otherwise} \end{cases}$$

Ans. 
$$X(s) = \frac{1}{s} [e^{-st_1} - e^{-st_2}]$$
, all s

**3.45.** Show that if x(t) is a left-sided signal and X(s) converges for some value of s, then the ROC of X(s) is of the form

$$Re(s) < \sigma_{min}$$

where  $\sigma_{\min}$  equals the minimum real part of any of the poles of X(s).

Hint: Proceed in a manner similar to Prob. 3.4.

**3.46.** Verify Eq. (3.21), that is,

$$-tx(t) \longleftrightarrow \frac{dX(s)}{ds} \qquad R' = R$$

Hint: Differentiate both sides of Eq. (3.3) with respect to s.

- **3.47.** Show the following properties for the Laplace transform:
  - (a) If x(t) is even, then X(-s) = X(s); that is, X(s) is also even.
  - (b) If x(t) is odd, then X(-s) = -X(s); that is, X(s) is also odd.
  - (c) If x(t) is odd, then there is a zero in X(s) at s = 0.

Hint:

- (a) Use Eqs. (1.2) and (3.17).
- (b) Use Eqs. (1.3) and (3.17).
- (c) Use the result from part (b) and Eq. (1.83a).
- 3.48. Find the Laplace transform of

$$x(t) = (e^{-t}\cos 2t - 5e^{-2t})u(t) + \frac{1}{2}e^{2t}u(-t)$$

Ans. 
$$X(s) = \frac{s+1}{(s+1)^2+4} - \frac{5}{s+2} - \frac{1}{2} \frac{1}{s-2}, -1 < \text{Re}(s) < 2$$

**3.49.** Find the inverse Laplace transform of the following X(s);

(a) 
$$X(s) = \frac{1}{s(s+1)^2}$$
, Re(s) > -1

(b) 
$$X(s) = \frac{1}{s(s+1)^2}, -1 < \text{Re}(s) < 0$$

(c) 
$$X(s) = \frac{1}{s(s+1)^2}$$
,  $Re(s) < -1$ 

(d) 
$$X(s) = \frac{s+1}{s^2+4s+13}$$
, Re(s) > -2

(e) 
$$X(s) = \frac{s}{(s^2 + 4)^2}$$
, Re(s) > 0

(f) 
$$X(s) = \frac{s}{s^3 + 2s^2 + 9s + 18}$$
, Re(s) >-2

Ans.

(a) 
$$x(t) = (1 - e^{-t} - te^{-t})u(t)$$

(b) 
$$x(t) = -u(-t) - (1+t)e^{-t}u(t)$$

(c) 
$$x(t) = (-1 + e^{-t} + te^{-t})u(-t)$$

(d) 
$$x(t) = e^{-2t}(\cos 3t - \frac{1}{3}\sin 3t)u(t)$$

(e) 
$$x(t) = \frac{1}{4}t \sin 2t u(t)$$

(f) 
$$x(t) = (-\frac{2}{13}e^{-2t} + \frac{2}{13}\cos 3t + \frac{3}{13}\sin 3t)u(t)$$

3.50. Using the Laplace transform, redo Prob. 2.46.

Hint: Use Eq. (3.21) and Table 3-1.

- 3.51. Using the Laplace transform, show that
  - (a)  $x(t) * \delta(t) = x(t)$
  - (b)  $x(t) * \delta'(t) = x'(t)$

Hint:

- (a) Use Eq. (3.21) and Table 3-1.
- (b) Use Eqs. (3.18) and (3.21) and Table 3-1.
- **3.52.** Using the Laplace transform, redo Prob. 2.54.

Hint:

- (a) Find the system function H(s) by Eq. (3.32) and take the inverse Laplace transform of H(s).
- (b) Find the ROC of H(s) and show that it does not contain the  $i\omega$ -axis.
- 3.53. Find the output y(t) of the continuous-time LTI system with

$$h(t) = e^{-2t}u(t)$$

for the each of the following inputs:

$$(a) x(t) = e^{-t}u(t)$$

$$(b) \quad x(t) = e^{-t}u(-t)$$

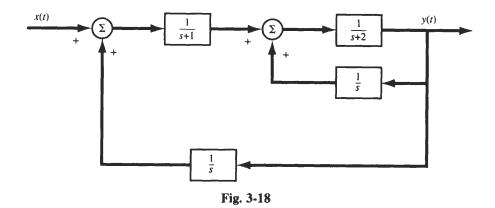
Ans.

(a) 
$$y(t) = (e^{-t} - e^{-2t})u(t)$$

(b) 
$$y(t) = e^{-t}u(-t) + e^{-2t}u(t)$$

**3.54.** The step response of an continuous-time LTI system is given by  $(1 - e^{-t})u(t)$ . For a certain unknown input x(t), the output y(t) is observed to be  $(2 - 3e^{-t} + e^{-3t})u(t)$ . Find the input x(t).

Ans. 
$$x(t) = 2(1 - e^{-3t})u(t)$$



**3.55.** Determine the overall system function H(s) for the system shown in Fig. 3-18.

Hint: Use the result from Prob. 3.31 to simplify the block diagram.

Ans. 
$$H(s) = \frac{s}{s^3 + 3s^2 + s - 2}$$

**3.56.** If x(t) is a periodic function with fundamental period T, find the unilateral Laplace transform of x(t).

Ans. 
$$X(s) = \frac{1}{1 - e^{-sT}} \int_{0^{-}}^{T} x(t)e^{-st} dt$$
, Re(s) > 0

3.57. Find the unilateral Laplace transforms of the periodic signals shown in Fig. 3-19.

Ans. (a) 
$$\frac{1}{s(1+e^{-s})}$$
, Re(s) > 0; (b)  $\frac{1-e^{-s}}{s(1+e^{-s})}$ , Re(s) > 0

3.58. Using the unilateral Laplace transform, find the solution of

$$y''(t) - y'(t) - 6y(t) = e^{t}$$

with the initial conditions y(0) = 1 and y'(0) = 0 for  $t \ge 0$ .

Ans. 
$$y(t) = -\frac{1}{6}e^{t} + \frac{2}{3}e^{-2t} + \frac{1}{2}e^{3t}, t \ge 0$$

3.59. Using the unilateral Laplace transform, solve the following simultaneous differential equations:

$$y'(t) + y(t) + x'(t) + x(t) = 1$$
$$y'(t) - y(t) - 2x(t) = 0$$

with x(0) = 0 and y(0) = 1 for  $t \ge 0$ .

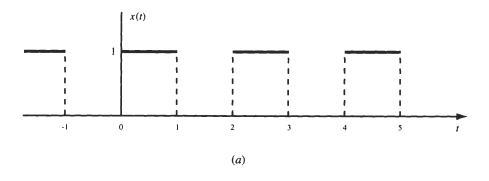
Ans. 
$$x(t) = e^{-t} - 1$$
,  $y(t) = 2 - e^{-t}$ ,  $t \ge 0$ 

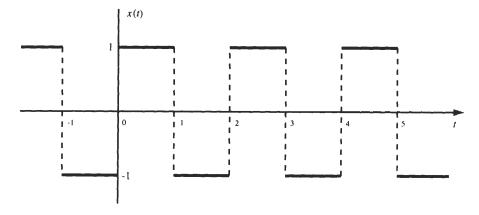
**3.60.** Using the unilateral Laplace transform, solve the following integral equations:

(a) 
$$y(t) = 1 + a \int_0^t y(\tau) d\tau, \ t \ge 0$$

(b) 
$$y(t) = e^{t} \left[ 1 + \int_{0}^{t} e^{-\tau} y(\tau) d\tau \right], t \ge 0$$

Ans. (a) 
$$y(t) = e^{at}, t \ge 0;$$
 (b)  $y(t) = e^{2t}, t \ge 0$ 





(b) Fig. 3-19

**3.61.** Consider the RC circuit in Fig. 3-20. The switch is closed at t = 0. The capacitor voltage before the switch closing is  $v_0$ . Find the capacitor voltage for  $t \ge 0$ .

Ans. 
$$v_c(t) = v_0 e^{-t/RC}, t \ge 0$$

- **3.62.** Consider the RC circuit in Fig. 3-21. The switch is closed at t = 0. Before the switch closing, the capacitor  $C_1$  is charged to  $v_0$  V and the capacitor  $C_2$  is not charged.
  - (a) Assuming  $c_1 = c_2 = c$ , find the current i(t) for  $t \ge 0$ .
  - (b) Find the total energy E dissipated by the resistor R and show that E is independent of R and is equal to half of the initial energy stored in  $C_1$ .

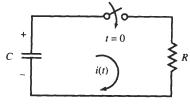


Fig. 3-20 RC circuit.

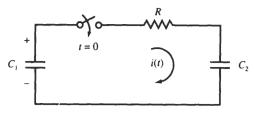


Fig. 3-21 RC circuit.

(c) Assume that R = 0 and  $C_1 = C_2 = C$ . Find the current i(t) for  $t \ge 0$  and voltages  $v_{C_1}(0^+)$  and  $v_{C_2}(0^+)$ .

Ans.

(a) 
$$i(t) = (v_0/R)e^{-2t/RC}, t \ge 0$$

(b) 
$$E = \frac{1}{4}v_0^2C$$

(c) 
$$i(t) = \frac{1}{2}v_0 C \, \delta(t), \, v_{C_1}(0^+) = v_0/2 \neq v_{C_1}(0^-) = v_0, \, v_{C_2}(0^+) = v_0/2 \neq v_{C_2}(0^-) = 0$$

# The z-Transform and Discrete-Time LTI Systems

#### 4.1 INTRODUCTION

In Chap. 3 we introduced the Laplace transform. In this chapter we present the z-transform, which is the discrete-time counterpart of the Laplace transform. The z-transform is introduced to represent discrete-time signals (or sequences) in the z-domain (z is a complex variable), and the concept of the system function for a discrete-time LTI system will be described. The Laplace transform converts integrodifferential equations into algebraic equations. In a similar manner, the z-transform converts difference equations into algebraic equations, thereby simplifying the analysis of discrete-time systems.

The properties of the z-transform closely parallel those of the Laplace transform. However, we will see some important distinctions between the z-transform and the Laplace transform.

#### 4.2 THE z-TRANSFORM

In Sec. 2.8 we saw that for a discrete-time LTI system with impulse response h[n], the output y[n] of the system to the complex exponential input of the form  $z^n$  is

$$y[n] = \mathbf{T}\{z^n\} = H(z)z^n \tag{4.1}$$

where

$$H(z) = \sum_{n = -\infty}^{\infty} h[n] z^{-n}$$
 (4.2)

#### A. Definition:

The function H(z) in Eq. (4.2) is referred to as the z-transform of h[n]. For a general discrete-time signal x[n], the z-transform X(z) is defined as

$$X(z) = \sum_{n = -\infty}^{\infty} x[n]z^{-n}$$
 (4.3)

The variable z is generally complex-valued and is expressed in polar form as

$$z = re^{j\Omega} \tag{4.4}$$

where r is the magnitude of z and  $\Omega$  is the angle of z. The z-transform defined in Eq. (4.3) is often called the *bilateral* (or *two-sided*) z-transform in contrast to the *unilateral* (or

one-sided) z-transform, which is defined as

$$X_{I}(z) = \sum_{n=0}^{\infty} x[n]z^{-n}$$
 (4.5)

Clearly the bilateral and unilateral z-transforms are equivalent only if x[n] = 0 for n < 0. The unilateral z-transform is discussed in Sec. 4.8. We will omit the word "bilateral" except where it is needed to avoid ambiguity.

As in the case of the Laplace transform, Eq. (4.3) is sometimes considered an operator that transforms a sequence x[n] into a function X(z), symbolically represented by

$$X(z) = \Im\{x[n]\}\tag{4.6}$$

The x[n] and X(z) are said to form a z-transform pair denoted as

$$x[n] \longleftrightarrow X(z) \tag{4.7}$$

# B. The Region of Convergence:

As in the case of the Laplace transform, the range of values of the complex variable z for which the z-transform converges is called the region of convergence. To illustrate the z-transform and the associated ROC let us consider some examples.

#### **EXAMPLE 4.1.** Consider the sequence

$$x[n] = a^n u[n] \qquad a \text{ real} \tag{4.8}$$

Then by Eq. (4.3) the z-transform of x[n] is

$$X(z) = \sum_{n=-\infty}^{\infty} a^n u[n] z^{-n} = \sum_{n=0}^{\infty} (az^{-1})^n$$

For the convergence of X(z) we require that

$$\sum_{n=0}^{\infty} |az^{-1}|^n < \infty$$

Thus, the ROC is the range of values of z for which  $|az^{-1}| < 1$  or, equivalently, |z| > |a|. Then

$$X(z) = \sum_{n=0}^{\infty} (az^{-1})^n = \frac{1}{1 - az^{-1}} \qquad |z| > |a|$$
 (4.9)

Alternatively, by multiplying the numerator and denominator of Eq. (4.9) by z, we may write X(z) as

$$X(z) = \frac{z}{z-a}$$
  $|z| > |a|$  (4.10)

Both forms of X(z) in Eqs. (4.9) and (4.10) are useful depending upon the application. From Eq. (4.10) we see that X(z) is a rational function of z. Consequently, just as with rational Laplace transforms, it can be characterized by its zeros (the roots of the numerator polynomial) and its poles (the roots of the denominator polynomial). From Eq. (4.10) we see that there is one zero at z = 0 and one pole at z = a. The ROC and the pole-zero plot for this example are shown in Fig. 4-1. In z-transform applications, the complex plane is commonly referred to as the z-plane.

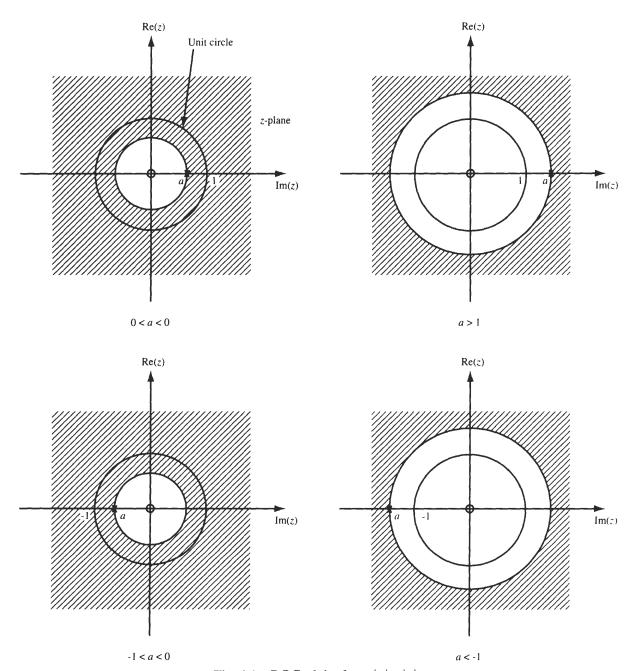


Fig. 4-1 ROC of the form |z| > |a|.

# **EXAMPLE 4.2.** Consider the sequence

$$x[n] = -a^{n}u[-n-1] \tag{4.11}$$

Its z-transform X(z) is given by (Prob. 4.1)

$$X(z) = \frac{1}{1 - az^{-1}} \qquad |z| < |a| \tag{4.12}$$

Again, as before, X(z) may be written as

$$X(z) = \frac{z}{z-a}$$
  $|z| < |a|$  (4.13)

Thus, the ROC and the pole-zero plot for this example are shown in Fig. 4-2. Comparing Eqs. (4.9) and (4.12) [or Eqs. (4.10) and (4.13)], we see that the algebraic expressions of X(z) for two different sequences are identical except for the ROCs. Thus, as in the Laplace

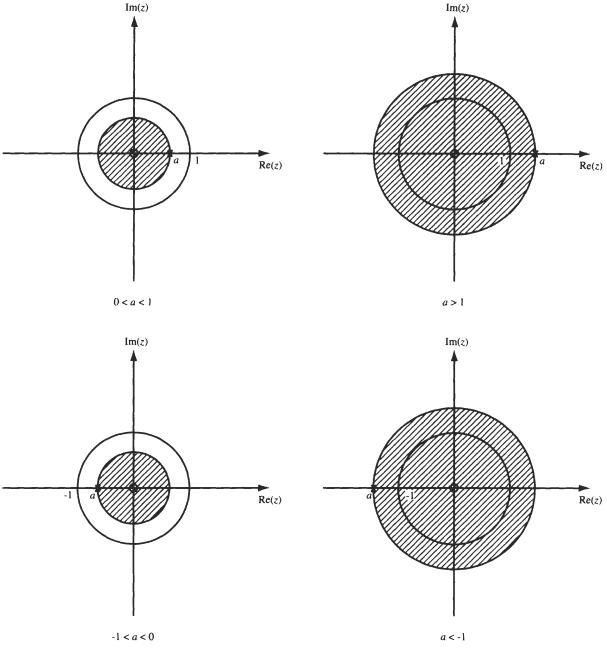


Fig. 4-2 ROC of the form |z| < |a|.

transform, specification of the z-transform requires both the algebraic expression and the ROC.

# C. Properties of the ROC:

As we saw in Examples 4.1 and 4.2, the ROC of X(z) depends on the nature of x[n]. The properties of the ROC are summarized below. We assume that X(z) is a rational function of z.

- Property 1: The ROC does not contain any poles.
- **Property 2:** If x[n] is a finite sequence (that is, x[n] = 0 except in a finite interval  $N_1 \le n \le N_2$ , where  $N_1$  and  $N_2$  are finite) and X(z) converges for some value of z, then the ROC is the entire z-plane except possibly z = 0 or  $z = \infty$ .
- **Property 3:** If x[n] is a right-sided sequence (that is, x[n] = 0 for  $n < N_1 < \infty$ ) and X(z) converges for some value of z, then the ROC is of the form

$$|z| > r_{\text{max}}$$
 or  $\infty > |z| > r_{\text{max}}$ 

where  $r_{\text{max}}$  equals the largest magnitude of any of the poles of X(z). Thus, the ROC is the exterior of the circle  $|z| = r_{\text{max}}$  in the z-plane with the possible exception of  $z = \infty$ .

**Property 4:** If x[n] is a left-sided sequence (that is, x[n] = 0 for  $n > N_2 > -\infty$ ) and X(z) converges for some value of z, then the ROC is of the form

$$|z| < r_{\min}$$
 or  $0 < |z| < r_{\min}$ 

where  $r_{\min}$  is the smallest magnitude of any of the poles of X(z). Thus, the ROC is the interior of the circle  $|z| = r_{\min}$  in the z-plane with the possible exception of z = 0.

**Property 5:** If x[n] is a two-sided sequence (that is, x[n] is an infinite-duration sequence that is neither right-sided nor left-sided) and X(z) converges for some value of z, then the ROC is of the form

$$r_1 < |z| < r_2$$

where  $r_1$  and  $r_2$  are the magnitudes of the two poles of X(z). Thus, the ROC is an annular ring in the z-plane between the circles  $|z| = r_1$  and  $|z| = r_2$  not containing any poles.

Note that Property 1 follows immediately from the definition of poles; that is, X(z) is infinite at a pole. For verification of the other properties, see Probs. 4.2 and 4.5.

#### 4.3 z-TRANSFORMS OF SOME COMMON SEQUENCES

#### A. Unit Impulse Sequence $\delta[n]$ :

From definition (1.45) and (4.3)

$$X(z) = \sum_{n = -\infty}^{\infty} \delta[n] z^{-n} = z^{-0} = 1 \qquad \text{all } z$$
 (4.14)

Thus,

$$\delta[n] \leftrightarrow 1$$
 all z (4.15)

# B. Unit Step Sequence u[n]:

Setting a = 1 in Eqs. (4.8) to (4.10), we obtain

$$u[n] \longleftrightarrow \frac{1}{1-z^{-1}} = \frac{z}{z-1}$$
  $|z| > 1$  (4.16)

# C. z-Transform Pairs:

The z-transforms of some common sequences are tabulated in Table 4-1.

Table 4-1. Some Common z-Transform Pairs

x[n]	X(z)	ROC	
$\delta[n]$	1	All z	
u[n]	$\frac{1}{1-z^{-1}}, \frac{z}{z-1}$	z  > 1	
-u[-n-1]	$\frac{1}{1-z^{-1}}, \frac{z}{z-1}$	z  < 1	
$\delta[n-m]$	$z^{-m}$	All z except 0 if $(m > 0)$ or $\infty$ if $(m < 0)$	
$a^nu[n]$	$\frac{1}{1-az^{-1}}, \frac{z}{z-a}$	z  >  a	
$-a^nu[-n-1]$	$\frac{1}{1-az^{-1}}, \frac{z}{z-a}$	z < a	
$na^nu[n]$	$\frac{az^{-1}}{(1-az^{-1})^2}, \frac{az}{(z-a)^2}$	z  >  a	
$-na^nu[-n-1]$	$\frac{az^{-1}}{(1-az^{-1})^2}, \frac{az}{(z-a)^2}$	z  <  a	
$(n+1)a^nu[n]$	$\frac{1}{\left(1-az^{-1}\right)^2}, \left[\frac{z}{z-a}\right]^2$	z  >  a	
$(\cos \dot{\Omega}_0 n) u[n]$	$\frac{z^2 - (\cos \Omega_0) z}{z^2 - (2\cos \Omega_0) z + 1}$	z  > 1	
$(\sin \Omega_0 n) u[n]$	$\frac{(\sin\Omega_0)z}{z^2 - (2\cos\Omega_0)z + 1}$	z  > 1	
$(r^n\cos\Omega_0 n)u[n]$	$\frac{z^2 - (r\cos\Omega_0)z}{z^2 - (2r\cos\Omega_0)z + r^2}$	z  > r	
$(r^n \sin \Omega_0 n) u[n]$	$\frac{(r\sin\Omega_0)z}{z^2 - (2r\cos\Omega_0)z + r^2}$	z  > r	
$\begin{cases} a^n & 0 \le n \le N - 1 \\ 0 & \text{otherwise} \end{cases}$	$\frac{1-a^Nz^{-N}}{1-az^{-1}}$	z  > 0	

#### 4.4 PROPERTIES OF THE Z-TRANSFORM

Basic properties of the z-transform are presented in the following discussion. Verification of these properties is given in Probs. 4.8 to 4.14.

#### A. Linearity:

If

$$x_1[n] \longleftrightarrow X_1(z)$$
 ROC =  $R_1$   
 $x_2[n] \longleftrightarrow X_2(z)$  ROC =  $R_2$ 

then

$$a_1 x_1[n] + a_2 x_2[n] \longleftrightarrow a_1 X_1(z) + a_2 X_2(z)$$
  $R' \supset R_1 \cap R_2$  (4.17)

where  $a_1$  and  $a_2$  are arbitrary constants.

# B. Time Shifting:

If

$$x[n] \longleftrightarrow X(z)$$
 ROC = R

then

$$x[n-n_0] \longleftrightarrow z^{-n_0}X(z) \qquad R' = R \cap \{0 < |z| < \infty\}$$
 (4.18)

Special Cases:

$$x[n-1] \longleftrightarrow z^{-1}X(z) \qquad \qquad R' = R \cap \{0 < |z|\} \tag{4.19}$$

$$x[n+1] \longleftrightarrow zX(z)$$
  $R' = R \cap \{|z| < \infty\}$  (4.20)

Because of these relationships [Eqs. (4.19) and (4.20)],  $z^{-1}$  is often called the *unit-delay* operator and z is called the *unit-advance operator*. Note that in the Laplace transform the operators  $s^{-1} = 1/s$  and s correspond to time-domain integration and differentiation, respectively [Eqs. (3.22) and (3.20)].

## C. Multiplication by $z_0^n$ :

If

$$x[n] \longleftrightarrow X(z)$$
 ROC = R

then

$$z_0^n x[n] \longleftrightarrow X\left(\frac{z}{z_0}\right) \qquad R' = |z_0|R \tag{4.21}$$

In particular, a pole (or zero) at  $z = z_k$  in X(z) moves to  $z = z_0 z_k$  after multiplication by  $z_0^n$  and the ROC expands or contracts by the factor  $|z_0|$ .

## Special Case:

$$e^{j\Omega_0 n}x[n] \longleftrightarrow X(e^{-j\Omega_0}z)$$
  $R' = R$  (4.22)

In this special case, all poles and zeros are simply rotated by the angle  $\Omega_0$  and the ROC is unchanged.

## D. Time Reversal:

If

$$x[n] \longleftrightarrow X(z)$$
 ROC = R

then

$$x[-n] \longleftrightarrow X\left(\frac{1}{z}\right) \qquad R' = \frac{1}{R}$$
 (4.23)

Therefore, a pole (or zero) in X(z) at  $z = z_k$  moves to  $1/z_k$  after time reversal. The relationship R' = 1/R indicates the inversion of R, reflecting the fact that a right-sided sequence becomes left-sided if time-reversed, and vice versa.

## E. Multiplication by n (or Differentiation in z):

If

$$x[n] \longleftrightarrow X(z)$$
 ROC = R

then

$$nx[n] \longleftrightarrow -z \frac{dX(z)}{dz}$$
  $R' = R$  (4.24)

#### F. Accumulation:

If

$$x[n] \longleftrightarrow X(z)$$
 ROC = R

then

$$\sum_{k=-\infty}^{n} x[k] \longleftrightarrow \frac{1}{1-z^{-1}} X(z) = \frac{z}{z-1} X(z) \qquad R' \supset R \cap \{|z| > 1\} \qquad (4.25)$$

Note that  $\sum_{k=-\infty}^{n} x[k]$  is the discrete-time counterpart to integration in the time domain and is called the *accumulation*. The comparable Laplace transform operator for integration is 1/s.

## G. Convolution:

If

$$x_1[n] \longleftrightarrow X_1(z)$$
 ROC =  $R_1$   
 $x_2[n] \longleftrightarrow X_2(z)$  ROC =  $R_2$ 

then

$$x_1[n] * x_2[n] \longleftrightarrow X_1(z)X_2(z) \qquad R' \supset R_1 \cap R_2 \tag{4.26}$$

This relationship plays a central role in the analysis and design of discrete-time LTI systems, in analogy with the continuous-time case.

Property	Sequence	Transform	ROC
	x[n]	X(z)	R
	$x_1[n]$	$X_{l}(z)$	$R_1$
	$x_2[n]$	$X_2(z)$	$R_2$
Linearity	$a_1x_1[n] + a_2x_2[n]$	$a_1 X_1(z) + a_2 X_2(z)$	$R' \supset R_1 \cap R_2$
Time shifting	$x[n-n_0]$	$z^{-n_0}X(z)$	$R'\supset R\cap\{0< z <\infty\}$
Multiplication by $z_0^n$	$z_0^n x[n]$	$X\left(\frac{z}{z_0}\right)$	$R' =  z_0 R$
Multiplication by $e^{j\Omega_0 n}$	$e^{j\Omega_0 n}x[n]$	$X(e^{-j\Omega_0}z)$	R' = R
Time reversal	x[-n]	$X\left(\frac{1}{z}\right)$	$R'=\frac{1}{R}$
Multiplication by n	nx[n]	$-z\frac{dX(z)}{dz}$	R' = R
Accumulation	$\sum_{k=-\infty}^{n} x[n]$	$\frac{1}{1-z^{-1}}X(z)$	$R'\supset R\cap\{ z >1\}$
Convolution	$x_1[n] * x_2[n]$	$X_1(z)X_2(z)$	$R' \supset R_1 \cap R_2$

Table 4-2. Some Properties of the z-Transform

## H. Summary of Some z-transform Properties

For convenient reference, the properties of the z-transform presented above are summarized in Table 4-2.

### 4.5 THE INVERSE z-TRANSFORM

Inversion of the z-transform to find the sequence x[n] from its z-transform X(z) is called the inverse z-transform, symbolically denoted as

$$x[n] = 3^{-1}\{X(z)\} \tag{4.27}$$

#### A. Inversion Formula:

As in the case of the Laplace transform, there is a formal expression for the inverse z-transform in terms of an integration in the z-plane; that is,

$$x[n] = \frac{1}{2\pi i} \oint_C X(z) z^{n-1} dz$$
 (4.28)

where C is a counterclockwise contour of integration enclosing the origin. Formal evaluation of Eq. (4.28) requires an understanding of complex variable theory.

## B. Use of Tables of z-Transform Pairs:

In the second method for the inversion of X(z), we attempt to express X(z) as a sum

$$X(z) = X_1(z) + \cdots + X_n(z)$$
 (4.29)

where  $X_1(z), \ldots, X_n(z)$  are functions with known inverse transforms  $x_1[n], \ldots, x_n[n]$ . From the linearity property (4.17) it follows that

$$x[n] = x_1[n] + \cdots + x_n[n]$$
 (4.30)

## C. Power Series Expansion:

The defining expression for the z-transform [Eq. (4.3)] is a power series where the sequence values x[n] are the coefficients of  $z^{-n}$ . Thus, if X(z) is given as a power series in the form

$$X[z] = \sum_{n=-\infty}^{\infty} x[n]z^{-n}$$

$$= \cdots + x[-2]z^{2} + x[-1]z + x[0] + x[1]z^{-1} + x[2]z^{-2} + \cdots \qquad (4.31)$$

we can determine any particular value of the sequence by finding the coefficient of the appropriate power of  $z^{-1}$ . This approach may not provide a closed-form solution but is very useful for a finite-length sequence where X(z) may have no simpler form than a polynomial in  $z^{-1}$  (see Prob. 4.15). For rational z-transforms, a power series expansion can be obtained by long division as illustrated in Probs. 4.16 and 4.17.

#### D. Partial-Fraction Expansion:

As in the case of the inverse Laplace transform, the partial-fraction expansion method provides the most generally useful inverse z-transform, especially when X(z) is a rational function of z. Let

$$X(z) = \frac{N(z)}{D(z)} = k \frac{(z - z_1) \cdots (z - z_m)}{(z - p_1) \cdots (z - p_n)}$$
(4.32)

Assuming  $n \ge m$  and all poles  $p_k$  are simple, then

$$\frac{X(z)}{z} = \frac{c_0}{z} + \frac{c_1}{z - p_1} + \frac{c_2}{z - p_2} + \dots + \frac{c_n}{z - p_n} = \frac{c_0}{z} + \sum_{k=1}^n \frac{c_k}{z - p_k}$$
(4.33)

where

$$c_0 = X(z)|_{z=0}$$
  $c_k = (z - p_k) \frac{X(z)}{z}|_{z=p_k}$  (4.34)

Hence, we obtain

$$X(z) = c_0 + c_1 \frac{z}{z - p_1} + \dots + c_n \frac{z}{z - p_n} = c_0 + \sum_{k=1}^n c_k \frac{z}{z - p_k}$$
(4.35)

Inferring the ROC for each term in Eq. (4.35) from the overall ROC of X(z) and using Table 4-1, we can then invert each term, producing thereby the overall inverse z-transform (see Probs. 4.19 to 4.23).

If m > n in Eq. (4.32), then a polynomial of z must be added to the right-hand side of Eq. (4.35), the order of which is (m - n). Thus for m > n, the complete partial-fraction

expansion would have the form

$$X(z) = \sum_{q=0}^{m-n} b_q z^q + \sum_{k=1}^n c_k \frac{z}{z - p_k}$$
 (4.36)

If X(z) has multiple-order poles, say  $p_i$  is the multiple pole with multiplicity r, then the expansion of X(z)/z will consist of terms of the form

$$\frac{\lambda_1}{z-p_i} + \frac{\lambda_2}{\left(z-p_i\right)^2} + \dots + \frac{\lambda_r}{\left(z-p_i\right)^r} \tag{4.37}$$

where

$$\lambda_{r-k} = \frac{1}{k!} \frac{d^k}{dz^k} \left[ (z - p_i)^r \frac{X(z)}{z} \right]_{z=p}$$
 (4.38)

#### 4.6 THE SYSTEM FUNCTION OF DISCRETE-TIME LTI SYSTEMS

## A. The System Function:

In Sec. 2.6 we showed that the output y[n] of a discrete-time LTI system equals the convolution of the input x[n] with the impulse response h[n]; that is [Eq. (2.35)],

$$y[n] = x[n] * h[n]$$
 (4.39)

Applying the convolution property (4.26) of the z-transform, we obtain

$$Y(z) = X(z)H(z) \tag{4.40}$$

where Y(z), X(z), and H(z) are the z-transforms of y[n], x[n], and h[n], respectively. Equation (4.40) can be expressed as

$$H(z) = \frac{Y(z)}{X(z)} \tag{4.41}$$

The z-transform H(z) of h[n] is referred to as the system function (or the transfer function) of the system. By Eq. (4.41) the system function H(z) can also be defined as the ratio of the z-transforms of the output y[n] and the input x[n]. The system function H(z) completely characterizes the system. Figure 4-3 illustrates the relationship of Eqs. (4.39) and (4.40).

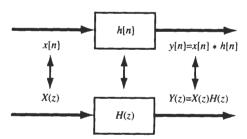


Fig. 4-3 Impulse response and system function.

## B. Characterization of Discrete-Time LTI Systems:

Many properties of discrete-time LTI systems can be closely associated with the characteristics of H(z) in the z-plane and in particular with the pole locations and the ROC.

# 1. Causality:

For a causal discrete-time LTI system, we have [Eq. (2.44)]

$$h[n] = 0 \qquad n < 0$$

since h[n] is a right-sided signal, the corresponding requirement on H(z) is that the ROC of H(z) must be of the form

$$|z| > r_{\text{max}}$$

That is, the ROC is the exterior of a circle containing all of the poles of H(z) in the z-plane. Similarly, if the system is anticausal, that is,

$$h[n] = 0 \qquad n \ge 0$$

then h[n] is left-sided and the ROC of H(z) must be of the form

$$|z| < r_{\min}$$

That is, the ROC is the interior of a circle containing no poles of H(z) in the z-plane.

#### 2. Stability:

In Sec. 2.7 we stated that a discrete-time LTI system is BIBO stable if and only if [Eq. (2.49)]

$$\sum_{n=-\infty}^{\infty} |h[n]| < \infty$$

The corresponding requirement on H(z) is that the ROC of H(z) contains the unit circle (that is, |z| = 1). (See Prob. 4.30.)

#### 3. Causal and Stable Systems:

If the system is both causal and stable, then all of the poles of H(z) must lie inside the unit circle of the z-plane because the ROC is of the form  $|z| > r_{\text{max}}$ , and since the unit circle is included in the ROC, we must have  $r_{\text{max}} < 1$ .

# C. System Function for LTI Systems Described by Linear Constant-Coefficient Difference Equations:

In Sec. 2.9 we considered a discrete-time LTI system for which input x[n] and output y[n] satisfy the general linear constant-coefficient difference equation of the form

$$\sum_{k=0}^{N} a_k y[n-k] = \sum_{k=0}^{M} b_k x[n-k]$$
 (4.42)

Applying the z-transform and using the time-shift property (4.18) and the linearity property (4.17) of the z-transform, we obtain

$$\sum_{k=0}^{N} a_k z^{-k} Y(z) = \sum_{k=0}^{M} b_k z^{-k} X(z)$$

or

$$Y(z) \sum_{k=0}^{N} a_k z^{-k} = X(z) \sum_{k=0}^{M} b_k z^{-k}$$
 (4.43)

Thus,

$$H(z) = \frac{Y(z)}{X(z)} = \frac{\sum_{k=0}^{M} b_k z^{-k}}{\sum_{k=0}^{N} a_k z^{-k}}$$
(4.44)

Hence, H(z) is always rational. Note that the ROC of H(z) is not specified by Eq. (4.44) but must be inferred with additional requirements on the system such as the causality or the stability.

## D. Systems Interconnection:

For two LTI systems (with  $h_1[n]$  and  $h_2[n]$ , respectively) in cascade, the overall impulse response h[n] is given by

$$h[n] = h_1[n] * h_2[n]$$
 (4.45)

Thus, the corresponding system functions are related by the product

$$H(z) = H_1(z)H_2(z)$$
  $R \supset R_1 \cap R_2$  (4.46)

Similarly, the impulse response of a parallel combination of two LTI systems is given by

$$h[n] = h_1[n] + h_2[n]$$
 (4.47)

and

$$H(z) = H_1(z) + H_2(z)$$
  $R \supset R_1 \cap R_2$  (4.48)

#### 4.7 THE UNILATERAL z-TRANSFORM

#### A. Definition:

The unilateral (or one-sided) z-transform  $X_1(z)$  of a sequence x[n] is defined as [Eq. (4.5)]

$$X_{I}(z) = \sum_{n=0}^{\infty} x[n] z^{-n}$$
 (4.49)

and differs from the bilateral transform in that the summation is carried over only  $n \ge 0$ . Thus, the unilateral z-transform of x[n] can be thought of as the bilateral transform of x[n]u[n]. Since x[n]u[n] is a right-sided sequence, the ROC of  $X_l(z)$  is always outside a circle in the z-plane.

## **B.** Basic Properties:

Most of the properties of the unilateral z-transform are the same as for the bilateral z-transform. The unilateral z-transform is useful for calculating the response of a causal system to a causal input when the system is described by a linear constant-coefficient difference equation with nonzero initial conditions. The basic property of the unilateral z-transform that is useful in this application is the following time-shifting property which is different from that of the bilateral transform.

## Time-Shifting Property:

If  $x[n] \longleftrightarrow X_I(z)$ , then for  $m \ge 0$ ,

$$x[n-m] \longleftrightarrow z^{-m}X_I(z) + z^{-m+1}x[-1] + z^{-m+2}x[-2] + \cdots + x[-m]$$
 (4.50)

$$x[n+m] \longleftrightarrow z^m X_I(z) - z^m x[0] - z^{m-1} x[1] - \dots - zx[m-1]$$
 (4.51)

The proofs of Eqs. (4.50) and (4.51) are given in Prob. 4.36.

#### D. System Function:

Similar to the case of the continuous-time LTI system, with the unilateral z-transform, the system function H(z) = Y(z)/X(z) is defined under the condition that the system is relaxed, that is, all initial conditions are zero.

# **Solved Problems**

#### THE z-TRANSFORM

#### **4.1.** Find the z-transform of

- (a)  $x[n] = -a^n u[-n-1]$
- (b)  $x[n] = a^{-n}u[-n-1]$
- (a) From Eq. (4.3)

$$X(z) = -\sum_{n=-\infty}^{\infty} a^n u[-n-1] z^{-n} = -\sum_{n=-\infty}^{-1} a^n z^{-n}$$
$$= -\sum_{n=1}^{\infty} (a^{-1}z)^n = 1 - \sum_{n=0}^{\infty} (a^{-1}z)^n$$

By Eq. (1.91)

$$\sum_{n=0}^{\infty} (a^{-1}z)^n = \frac{1}{1 - a^{-1}z} \quad \text{if } |a^{-1}z| < 1 \text{ or } |z| < |a|$$

Thus,

$$X(z) = 1 - \frac{1}{1 - a^{-1}z} = \frac{-a^{-1}z}{1 - a^{-1}z} = \frac{z}{z - a} = \frac{1}{1 - az^{-1}} \qquad |z| < |a| \quad (4.52)$$

(b) Similarly,

$$X(z) = \sum_{n=-\infty}^{\infty} a^{-n} u[-n-1] z^{-n} = \sum_{n=-\infty}^{-1} (az)^{-n}$$
$$= \sum_{n=1}^{\infty} (az)^{n} = \sum_{n=0}^{\infty} (az)^{n} - 1$$

Again by Eq. (1.91)

$$\sum_{n=0}^{\infty} (az)^n = \frac{1}{1 - az} \quad \text{if } |az| < 1 \text{ or } |z| < \frac{1}{|a|}$$

Thus,

$$X(z) = \frac{1}{1 - az} - 1 = \frac{az}{1 - az} = -\frac{z}{z - 1/a} \qquad |z| < \frac{1}{|a|}$$
 (4.53)

**4.2.** A finite sequence x[n] is defined as

$$x[n] \begin{cases} \neq 0 & N_1 \le n \le N_2 \\ = 0 & \text{otherwise} \end{cases}$$

where  $N_1$  and  $N_2$  are finite. Show that the ROC of X(z) is the entire z-plane except possibly z = 0 or  $z = \infty$ .

From Eq. (4.3)

$$X(z) = \sum_{n=N_1}^{N_2} x[n]z^{-n}$$
 (4.54)

For z not equal to zero or infinity, each term in Eq. (4.54) will be finite and thus X(z) will converge. If  $N_1 < 0$  and  $N_2 > 0$ , then Eq. (4.54) includes terms with both positive powers of z and negative powers of z. As  $|z| \to 0$ , terms with negative powers of z become unbounded, and as  $|z| \to \infty$ , terms with positive powers of z become unbounded. Hence, the ROC is the entire z-plane except for z = 0 and  $z = \infty$ . If  $N_1 \ge 0$ , Eq. (4.54) contains only negative powers of z, and hence the ROC includes  $z = \infty$ . If  $N_2 \le 0$ , Eq. (4.54) contains only positive powers of z, and hence the ROC includes z = 0.

**4.3.** A finite sequence x[n] is defined as

$$x[n] = \{5, 3, -2, 0, 4, -3\}$$

Find X(z) and its ROC.

From Eq. (4.3) and given x[n] we have

$$X(z) = \sum_{n = -\infty}^{\infty} x[n]z^{-n} = \sum_{n = -2}^{3} x[n]z^{-n}$$

$$= x[-2]z^{2} + x[-1]z + x[0] + x[1]z^{-1} + x[2]z^{-2} + x[3]z^{-3}$$

$$= 5z^{2} + 3z - 2 + 4z^{-2} - 3z^{-3}$$

For z not equal to zero or infinity, each term in X(z) will be finite and consequently X(z) will converge. Note that X(z) includes both positive powers of z and negative powers of z. Thus, from the result of Prob. 4.2 we conclude that the ROC of X(z) is  $0 < |z| < \infty$ .

## 4.4. Consider the sequence

$$x[n] = \begin{cases} a^n & 0 \le n \le N-1, \ a > 0 \\ 0 & \text{otherwise} \end{cases}$$

Find X(z) and plot the poles and zeros of X(z).

By Eq. (4.3) and using Eq. (1.90), we get

$$X(z) = \sum_{n=0}^{N-1} a^n z^{-n} = \sum_{n=0}^{N-1} \left( a z^{-1} \right)^n = \frac{1 - \left( a z^{-1} \right)^N}{1 - a z^{-1}} = \frac{1}{z^{N-1}} \frac{z^N - a^N}{z - a}$$
 (4.55)

From Eq. (4.55) we see that there is a pole of (N-1)th order at z=0 and a pole at z=a. Since x[n] is a finite sequence and is zero for n < 0, the ROC is |z| > 0. The N roots of the numerator polynomial are at

$$z_k = ae^{j(2\pi k/N)}$$
  $k = 0, 1, ..., N-1$  (4.56)

The root at k = 0 cancels the pole at z = a. The remaining zeros of X(z) are at

$$z_k = ae^{j(2\pi k/N)}$$
  $k = 1, ..., N-1$  (4.57)

The pole-zero plot is shown in Fig. 4-4 with N = 8.

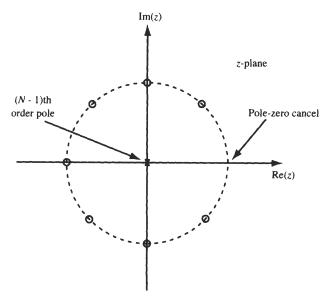


Fig. 4-4 Pole-zero plot with N = 8.

**4.5.** Show that if x[n] is a right-sided sequence and X(z) converges for some value of z, then the ROC of X(z) is of the form

$$|z| > r_{\text{max}}$$
 or  $\infty > |z| > r_{\text{max}}$ 

where  $r_{\text{max}}$  is the maximum magnitude of any of the poles of X(z).

Consider a right-sided sequence x[n] so that

$$x[n] = 0 \qquad n < N_1$$

and X(z) converges for  $|z| = r_0$ . Then from Eq. (4.3)

$$|X(z)| \le \sum_{n=-\infty}^{\infty} |x[n]| r_0^{-n} = \sum_{n=N_0}^{\infty} |x[n]| r_0^{-n} < \infty$$

Now if  $r_1 > r_0$ , then

$$\begin{split} \sum_{n=N_1}^{\infty} |x[n]| r_1^{-n} &= \sum_{n=N_1}^{\infty} |x[n]| \left( r_0 \frac{r_1}{r_0} \right)^{-n} = \sum_{n=N_1}^{\infty} |x[n]| r_0^{-n} \left( \frac{r_1}{r_0} \right)^{-n} \\ &\leq \left( \frac{r_1}{r_0} \right)^{-N_1} \sum_{n=N_1}^{\infty} |x[n]| r_0^{-n} < \infty \end{split}$$

since  $(r_1/r_0)^{-n}$  is a decaying sequence. Thus, X(z) converges for  $r = r_1$  and the ROC of X(z) is of the form

$$|z| > r_0$$

Since the ROC of X(z) cannot contain the poles of X(z), we conclude that the ROC of X(z) is of the form

$$|z| > r_{\text{max}}$$

where  $r_{\text{max}}$  is the maximum magnitude of any of the poles of X(z). If  $N_1 < 0$ , then

$$X(z) = \sum_{n=N_1}^{\infty} x[n]z^{-n} = x[N_1]z^{-N_1} + \cdots + x[-1]z + \sum_{n=0}^{\infty} x[n]z^{-n}$$

That is, X(z) contains the positive powers of z and becomes unbounded at  $z = \infty$ . In this case the ROC is of the form

$$\infty > |z| > r_{\text{max}}$$

From the above result we can tell that a sequence x[n] is causal (not just right-sided) from the ROC of X(z) if  $z = \infty$  is included. Note that this is not the case for the Laplace transform.

- **4.6.** Find the z-transform X(z) and sketch the pole-zero plot with the ROC for each of the following sequences:
  - (a)  $x[n] = (\frac{1}{2})^n u[n] + (\frac{1}{3})^n u[n]$
  - (b)  $x[n] = (\frac{1}{3})^n u[n] + (\frac{1}{2})^n u[-n-1]$
  - (c)  $x[n] = (\frac{1}{2})^n u[n] + (\frac{1}{3})^n u[-n-1]$

#### (a) From Table 4-1

$$\left(\frac{1}{2}\right)^n u[n] \longleftrightarrow \frac{z}{z - \frac{1}{2}} \qquad |z| > \frac{1}{2} \tag{4.58}$$

$$\left(\frac{1}{3}\right)^n u[n] \longleftrightarrow \frac{z}{z - \frac{1}{3}} \qquad |z| > \frac{1}{3} \tag{4.59}$$

We see that the ROCs in Eqs. (4.58) and (4.59) overlap, and thus,

$$X(z) = \frac{z}{z - \frac{1}{2}} + \frac{z}{z - \frac{1}{3}} = \frac{2z(z - \frac{5}{12})}{(s - \frac{1}{2})(z - \frac{1}{3})} \qquad |z| > \frac{1}{2}$$
 (4.60)

From Eq. (4.60) we see that X(z) has two zeros at z = 0 and  $z = \frac{5}{12}$  and two poles at  $z = \frac{1}{2}$  and  $z = \frac{1}{3}$  and that the ROC is  $|z| > \frac{1}{2}$ , as sketched in Fig. 4-5(a).

#### (b) From Table 4-1

$$\left(\frac{1}{3}\right)^n u[n] \longleftrightarrow \frac{z}{z - \frac{1}{3}} \qquad |z| > \frac{1}{3} \tag{4.61}$$

$$\left(\frac{1}{2}\right)^{n}u[-n-1]\longleftrightarrow -\frac{z}{z-\frac{1}{2}} \qquad |z|<\frac{1}{2} \tag{4.62}$$

We see that the ROCs in Eqs. (4.61) and (4.62) overlap, and thus

$$X(z) = \frac{z}{z - \frac{1}{3}} - \frac{z}{z - \frac{1}{2}} = -\frac{1}{6} \frac{z}{(z - \frac{1}{2})(z - \frac{1}{3})} \qquad \frac{1}{3} < |z| < \frac{1}{2}$$
 (4.63)

From Eq. (4.63) we see that X(z) has one zero at z = 0 and two poles at  $z = \frac{1}{2}$  and  $z = \frac{1}{3}$  and that the ROC is  $\frac{1}{3} < |z| < \frac{1}{2}$ , as sketched in Fig. 4-5(b).

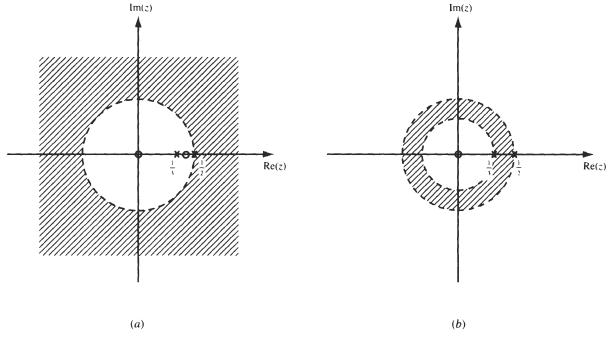


Fig. 4-5

(c) From Table 4-1

$$\left(\frac{1}{2}\right)^n u[n] \longleftrightarrow \frac{z}{z - \frac{1}{2}} \qquad |z| > \frac{1}{2} \tag{4.64}$$

$$\left(\frac{1}{3}\right)^{n}u[-n-1]\longleftrightarrow -\frac{z}{z-\frac{1}{3}} \qquad |z|<\frac{1}{3} \tag{4.65}$$

We see that the ROCs in Eqs. (4.64) and (4.65) do not overlap and that there is no common ROC, and thus x[n] will not have X(z).

## **4.7.** Let

$$x[n] = a^{|n|} \qquad a > 0 \tag{4.66}$$

- (a) Sketch x[n] for a < 1 and a > 1.
- (b) Find X(z) and sketch the zero-pole plot and the ROC for a < 1 and a > 1.
- (a) The sequence x[n] is sketched in Figs. 4-6(a) and (b) for both a < 1 and a > 1.
- (b) Since x[n] is a two-sided sequence, we can express it as

$$x[n] = a^{n}u[n] + a^{-n}u[-n-1]$$
 (4.67)

From Table 4-1

$$a^n u[n] \longleftrightarrow \frac{z}{z-a} \qquad |z| > a$$
 (4.68)

$$a^{-n}u[-n-1] \longleftrightarrow -\frac{z}{z-1/a} \qquad |z| < \frac{1}{a} \tag{4.69}$$

If a < 1, we see that the ROCs in Eqs. (4.68) and (4.69) overlap, and thus,

$$X(z) = \frac{z}{z-a} - \frac{z}{z-1/a} = \frac{a^2-1}{a} \frac{z}{(z-a)(z-1/a)} \qquad a < |z| < \frac{1}{a} \quad (4.70)$$

From Eq. (4.70) we see that X(z) has one zero at the origin and two poles at z = a and z = 1/a and that the ROC is a < |z| < 1/a, as sketched in Fig. 4-7. If a > 1, we see that the ROCs in Eqs. (4.68) and (4.69) do not overlap and that there is no common ROC, and thus x[n] will not have X(z).

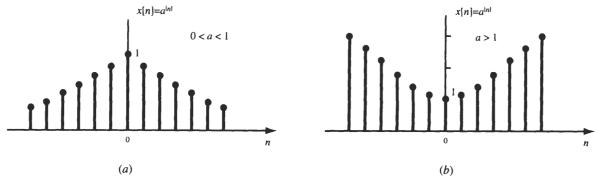
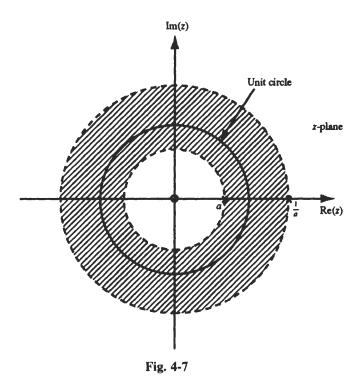


Fig. 4-6



## PROPERTIES OF THE z-TRANSFORM

**4.8.** Verify the time-shifting property (4.18), that is,

$$x[n-n_0] \longleftrightarrow z^{-n_0}X(z)$$
  $R' \supset R \cap \{0 < |z| < \infty\}$ 

By definition (4.3)

$$\Re\{x[n-n_0]\} = \sum_{n=-\infty}^{\infty} x[n-n_0]z^{-n}$$

By the change of variables  $m = n - n_0$ , we obtain

$$\Re\{x[n-n_0]\} = \sum_{m=-\infty}^{\infty} x[m]z^{-(m+n_0)}$$
$$= z^{-n_0} \sum_{m=-\infty}^{\infty} x[m]z^{-m} = z^{-n_0}X(z)$$

Because of the multiplication by  $z^{-n_0}$ , for  $n_0 > 0$ , additional poles are introduced at z = 0 and will be deleted at  $z = \infty$ . Similarly, if  $n_0 < 0$ , additional zeros are introduced at z = 0 and will be deleted at  $z = \infty$ . Therefore, the points z = 0 and  $z = \infty$  can be either added to or deleted from the ROC by time shifting. Thus, we have

$$x[n-n_0] \longleftrightarrow z^{-n_0}X(z)$$
  $R' \supset R \cap \{0 < |z| < \infty\}$ 

where R and R' are the ROCs before and after the time-shift operation.

**4.9.** Verify Eq. (4.21), that is,

$$z_0^n x[n] \longleftrightarrow X\left(\frac{z}{z_0}\right)$$
  $R' = |z_0|R$ 

By definition (4.3)

$$\Im\{z_0^n x[n]\} = \sum_{n=-\infty}^{\infty} (z_0^n x[n]) z^{-n} = \sum_{n=-\infty}^{\infty} x[n] \left(\frac{z}{z_0}\right)^{-n} = X\left(\frac{z}{z_0}\right)$$

A pole (or zero) at  $z = z_k$  in X(z) moves to  $z = z_0 z_k$ , and the ROC expands or contracts by the factor  $|z_0|$ . Thus, we have

$$z_0^n x[n] \longleftrightarrow X\left(\frac{z}{z_0}\right)$$
  $R' = |z_0|R$ 

**4.10.** Find the z-transform and the associated ROC for each of the following sequences:

(a)  $x[n] = \delta[n - n_0]$ 

- $(b) \quad x[n] = u[n n_0]$
- (c)  $x[n] = a^{n+1}u[n+1]$
- $(d) \quad x[n] = u[-n]$

- (e)  $x[n] = a^{-n}u[-n]$
- (a) From Eq. (4.15)

$$\delta[n] \longleftrightarrow 1$$
 all z

Applying the time-shifting property (4.18), we obtain

$$\delta[n - n_0] \longleftrightarrow z^{-n_0} \qquad \begin{cases} 0 < |z|, \ n_0 > 0 \\ |z| < \infty, \ n_0 < 0 \end{cases}$$
 (4.71)

(b) From Eq. (4.16)

$$u[n] \longleftrightarrow \frac{z}{z-1}$$
  $|z| > 1$ 

Again by the time-shifting property (4.18) we obtain

$$u[n-n_0] \longleftrightarrow z^{-n_0} \frac{z}{z-1} = \frac{z^{-(n_0-1)}}{z-1} \qquad 1 < |z| < \infty$$
 (4.72)

(c) From Eqs. (4.8) and (4.10)

$$a^n u[n] \longleftrightarrow \frac{z}{z-a}$$
  $|z| > |a|$ 

By Eq. (4.20) we obtain

$$a^{n+1}u[n+1] \longleftrightarrow z \frac{z}{z-a} = \frac{z^2}{z-a} \qquad |a| < |z| < \infty \tag{4.73}$$

(d) From Eq. (4.16)

$$u[n] \longleftrightarrow \frac{z}{z-1} \qquad |z| > 1$$

By the time-reversal property (4.23) we obtain

$$u[-n] \longleftrightarrow \frac{1/z}{1/z - 1} = \frac{1}{1 - z} \qquad |z| < 1$$
 (4.74)

(e) From Eqs. (4.8) and (4.10)

$$a^n u[n] \longleftrightarrow \frac{z}{z-a}$$
  $|z| > |a|$ 

Again by the time-reversal property (4.23) we obtain

$$a^{-n}u[-n] \longleftrightarrow \frac{1/z}{1/z-a} = \frac{1}{1-az} \qquad |z| < \frac{1}{|a|}$$
 (4.75)

**4.11.** Verify the multiplication by n (or differentiation in z) property (4.24), that is,

$$nx[n] \longleftrightarrow -z \frac{dX(z)}{dz}$$
  $R' = R$ 

From definition (4.3)

$$X(z) = \sum_{n=-\infty}^{\infty} x[n]z^{-n}$$

Differentiating both sides with respect to z, we have

$$\frac{dX(z)}{dz} = \sum_{n=-\infty}^{\infty} -nx[n]z^{-n-1}$$

and

$$-z\frac{dX(z)}{dz} = \sum_{n=-\infty}^{\infty} \{nx[n]\}z^{-n} = \Im\{nx[n]\}$$

Thus, we conclude that

$$nx[n] \longleftrightarrow -z \frac{dX(z)}{dz}$$
  $R' = R$ 

- **4.12.** Find the z-transform of each of the following sequences:
  - (a)  $x[n] = na^n u[n]$
  - $(b) \quad x[n] = na^{n-1}u[n]$
  - (a) From Eqs. (4.8) and (4.10)

$$a^n u[n] \longleftrightarrow \frac{z}{z-a} \qquad |z| > |a|$$
 (4.76)

Using the multiplication by n property (4.24), we get

$$na^n u[n] \longleftrightarrow -z \frac{d}{dz} \left( \frac{z}{z-a} \right) = \frac{az}{\left( z-a \right)^2} \qquad |z| > |a|$$
 (4.77)

(b) Differentiating Eq. (4.76) with respect to a, we have

$$na^{n-1}u[n] \longleftrightarrow \frac{d}{da}\left(\frac{z}{z-a}\right) = \frac{z}{\left(z-a\right)^2} \qquad |z| > |a| \qquad (4.78)$$

Note that dividing both sides of Eq. (4.77) by a, we obtain Eq. (4.78).

**4.13.** Verify the convolution property (4.26), that is,

$$x_1[n] * x_2[n] \longleftrightarrow X_1(z)X_2(z)$$
  $R' \supset R_1 \cap R_2$ 

By definition (2.35)

$$y[n] = x_1[n] * x_2[n] = \sum_{k=-\infty}^{\infty} x_1[k] x_2[n-k]$$

Thus, by definition (4.3)

$$Y(z) = \sum_{n = -\infty}^{\infty} \left( \sum_{k = -\infty}^{\infty} x_1[k] x_2[n-k] \right) z^{-n} = \sum_{k = -\infty}^{\infty} x_1[k] \left( \sum_{n = -\infty}^{\infty} x_2[n-k] z^{-n} \right)$$

Noting that the term in parentheses in the last expression is the z-transform of the shifted signal  $x_2[n-k]$ , then by the time-shifting property (4.18) we have

$$Y(z) = \sum_{k=-\infty}^{\infty} x[k][z^{-k}X_2(z)] = \left(\sum_{k=-\infty}^{\infty} x[k]z^{-k}\right)X_2(z) = X_1(z)X_2(z)$$

with an ROC that contains the intersection of the ROC of  $X_1(z)$  and  $X_2(z)$ . If a zero of one transform cancels a pole of the other, the ROC of Y(z) may be larger. Thus, we conclude that

$$x_1[n] * x_2[n] \longleftrightarrow X_1(z) X_2(z)$$
  $R' \supset R_1 \cap R_2$ 

**4.14.** Verify the accumulation property (4.25), that is,

$$\sum_{k=0}^{n} x[k] \longleftrightarrow \frac{1}{1-z^{-1}} X(z) = \frac{z}{z-1} X(z) \qquad R' \supset R \cap \{|z| > 1\}$$

From Eq. (2.40) we have

$$y[n] = \sum_{k=-\infty}^{n} x[k] = x[n] * u[n]$$

Thus, using Eq. (4.16) and the convolution property (4.26), we obtain

$$Y(z) = X(z) \left(\frac{1}{1-z^{-1}}\right) = X(z) \left(\frac{z}{z-1}\right)$$

with the ROC that includes the intersection of the ROC of X(z) and the ROC of the z-transform of u[n]. Thus,

$$\sum_{k=-\infty}^{n} x[k] \longleftrightarrow \frac{1}{1-z^{-1}} X(z) = \frac{z}{z-1} X(z) \qquad R' \supset R \cap \{|z| > 1\}$$

#### **INVERSE z-TRANSFORM**

**4.15.** Find the inverse z-transform of

$$X(z) = z^{2} \left(1 - \frac{1}{2}z^{-1}\right) \left(1 - z^{-1}\right) \left(1 + 2z^{-1}\right) \qquad 0 < |z| < \infty \tag{4.79}$$

Multiplying out the factors of Eq. (4.79), we can express X(z) as

$$X(z) = z^2 + \frac{1}{2}z - \frac{5}{2} + z^{-1}$$

Then, by definition (4.3)

$$X(z) = x[-2]z^2 + x[-1]z + x[0] + x[1]z^{-1}$$

and we get

$$x[n] = \{\dots, 0, 1, \frac{1}{2}, -\frac{5}{2}, 1, 0, \dots\}$$

- **4.16.** Using the power series expansion technique, find the inverse z-transform of the following X(z):
  - (a)  $X(z) = \frac{1}{1 az^{-1}}, |z| > |a|$
  - (b)  $X(z) = \frac{1}{1 az^{-1}}, |z| < |a|$
  - (a) Since the ROC is |z| > |a|, that is, the exterior of a circle, x[n] is a right-sided sequence. Thus, we must divide to obtain a series in the power of  $z^{-1}$ . Carrying out the long division, we obtain

$$\begin{array}{r}
 1 + az^{-1} + a^{2}z^{-2} + \cdots \\
 1 - az^{-1} \overline{z} \\
 \underline{1 - az^{-1}} \\
 \underline{az^{-1} - a^{2}z^{-2}} \\
 \underline{a^{2}z^{-2}} \\
 \vdots
 \end{array}$$

Thus,

$$X(z) = \frac{1}{1 - az^{-1}} = 1 + az^{-1} + a^2z^{-2} + \cdots + a^kz^{-k} + \cdots$$

and so by definition (4.3) we have

$$x[n] = 0$$
  $n < 0$   
 $x[0] = 1$   $x[1] = a$   $x[2] = a^2$   $\cdots$   $x[k] = a^k$   $\cdots$ 

Thus, we obtain

$$x[n] = a^n u[n]$$

(b) Since the ROC is |z| < |a|, that is, the interior of a circle, x[n] is a left-sided sequence. Thus, we must divide so as to obtain a series in the power of z as follows. Multiplying both the numerator and denominator of X(z) by z, we have

$$X(z) = \frac{z}{z - a}$$

and carrying out the long division, we obtain

$$-a^{-1}z - a^{-2}z^{2} - a^{-3}z^{3} - \cdots$$

$$-a + z | z$$

$$z - a^{-1}z^{2}$$

$$a^{-1}z^{2}$$

$$a^{-1}z^{2} - a^{-2}z^{3}$$

$$\vdots$$

Thus,

$$X(z) = \frac{1}{1 - az^{-1}} = -a^{-1}z - a^{-2}z^2 - a^{-3}z^3 - \cdots - a^{-k}z^k - \cdots$$

and so by definition (4.3) we have

$$x[n] = 0$$
  $n \ge 0$   
 $x[-1] = -a^{-1}$   $x[-2] = -a^{-2}$   $x[-3] = -a^{-3}$   $\cdots$   $x[-k] = -a^{-k}$   $\cdots$ 

Thus, we get

$$x[n] = -a^n u[-n-1]$$

## **4.17.** Find the inverse z-transform of the following X(z):

(a) 
$$X(z) = \log\left(\frac{1}{1 - az^{-1}}\right), |z| > |a|$$

(b) 
$$X(z) = \log\left(\frac{1}{1 - a^{-1}z}\right), |z| < |a|$$

(a) The power series expansion for log(1-r) is given by

$$\log(1-r) = -\sum_{n=1}^{\infty} \frac{1}{n} r^n \qquad |r| < 1 \tag{4.80}$$

Now

$$X(z) = \log\left(\frac{1}{1 - az^{-1}}\right) = -\log(1 - az^{-1})$$
  $|z| > |a|$ 

Since the ROC is |z| > |a|, that is,  $|az^{-1}| < 1$ , by Eq. (4.80), X(z) has the power series expansion

$$X(z) = \sum_{n=1}^{\infty} \frac{1}{n} (az^{-1})^n = \sum_{n=1}^{\infty} \frac{1}{n} a^n z^{-n}$$

from which we can identify x[n] as

$$x[n] = \begin{cases} (1/n)a^n & n \ge 1\\ 0 & n \le 0 \end{cases}$$
$$x[n] = \frac{1}{n}a^n u[n-1] \tag{4.81}$$

or

(b) 
$$X(z) = \log\left(\frac{1}{1 - a^{-1}z}\right) = -\log(1 - a^{-1}z) \qquad |z| < |a|$$

Since the ROC is |z| < |a|, that is,  $|a^{-1}z| < 1$ , by Eq. (4.80), X(z) has the power series expansion

$$X(z) = \sum_{n=1}^{\infty} \frac{1}{n} (a^{-1}z)^n = \sum_{n=-1}^{-\infty} -\frac{1}{n} (a^{-1}z)^{-n} = \sum_{n=-1}^{-\infty} -\frac{1}{n} a^n z^{-n}$$

from which we can identify x[n] as

 $x[n] = \begin{cases} 0 & n \ge 0 \\ -(1/n)a^n & n \le -1 \end{cases}$  $x[n] = -\frac{1}{n}a^n u[-n-1] \tag{4.82}$ 

or

- **4.18.** Using the power series expansion technique, find the inverse z-transform of the following X(z):
  - (a)  $X(z) = \frac{z}{2z^2 3z + 1}$   $|z| < \frac{1}{2}$
  - (b)  $X(z) = \frac{z}{2z^2 3z + 1}$  |z| > 1
  - (a) Since the ROC is  $|z| < \frac{1}{2}$ , x[n] is a left-sided sequence. Thus, we must divide to obtain a series in power of z. Carrying out the long division, we obtain

$$z + 3z^{2} + 7z^{3} + 15z^{4} + \cdots$$

$$1 - 3z + 2z^{2} \begin{vmatrix} z \\ z - 3z^{2} + 2z^{3} \\ \hline 3z^{2} - 2z^{3} \\ \hline 3z^{2} - 9z^{3} + 6z^{4} \\ \hline 7z^{3} - 6z^{4} \\ \hline 7z^{3} - 21z^{4} + 14z^{5} \\ \hline 15z^{4} \cdots$$

Thus,

$$X(z) = \cdots + 15z^4 + 7z^3 + 3z^2 + z$$

and so by definition (4.3) we obtain

$$x[n] = \{..., 15, 7, 3, 1, 0\}$$

(b) Since the ROC is |z| > 1, x[n] is a right-sided sequence. Thus, we must divide so as to obtain a series in power of  $z^{-1}$  as follows:

$$2z^{2} - 3z + 1 \overline{)z}$$

$$z - \frac{3}{2} - \frac{1}{2}z^{-1}$$

$$z - \frac{3}{2} - \frac{1}{2}z^{-1}$$

$$\frac{3}{2} - \frac{1}{2}z^{-1}$$

$$\frac{3}{2} - \frac{9}{4}z^{-1} + \frac{3}{4}z^{-2}$$

$$\frac{7}{4}z^{-1} - \frac{3}{4}z^{-2}$$

$$\vdots$$

Thus,

$$X(z) = \frac{1}{2}z^{-1} + \frac{3}{4}z^{-2} + \frac{7}{8}z^{-3} + \cdots$$

and so by definition (4.3) we obtain

$$x[n] = \{0, \frac{1}{2}, \frac{3}{4}, \frac{7}{8}, \dots\}$$

4.19. Using partial-fraction expansion, redo Prob. 4.18.

(a) 
$$X(z) = \frac{z}{2z^2 - 3z + 1} = \frac{z}{2(z - 1)(z - \frac{1}{2})} \qquad |z| < \frac{1}{2}$$

Using partial-fraction expansion, we have

$$\frac{X(z)}{z} = \frac{1}{2z^2 - 3z + 1} = \frac{1}{2(z - 1)(z - \frac{1}{2})} = \frac{c_1}{z - 1} + \frac{c_2}{z - \frac{1}{2}}$$

where

$$c_1 = \frac{1}{2(z - \frac{1}{2})} \Big|_{z=1} = 1$$
  $c_2 = \frac{1}{2(z - 1)} \Big|_{z=1/2} = -1$ 

and we get

$$X(z) = \frac{z}{z-1} - \frac{z}{z-\frac{1}{2}}$$
  $|z| < \frac{1}{2}$ 

Since the ROC of X(z) is  $|z| < \frac{1}{2}$ , x[n] is a left-sided sequence, and from Table 4-1 we get

$$x[n] = -u[-n-1] + \left(\frac{1}{2}\right)^n u[-n-1] = \left[\left(\frac{1}{2}\right)^n - 1\right] u[-n-1]$$

which gives

$$x[n] = \{\dots, 15, 7, 3, 1, 0\}$$

$$\uparrow$$

$$X(z) = \frac{z}{z - 1} - \frac{z}{z - \frac{1}{2}} \qquad |z| > 1$$

Since the ROC of X(z) is |z| > 1, x[n] is a right-sided sequence, and from Table 4-1 we get

$$x[n] = u[n] - \left(\frac{1}{2}\right)^n u[n] = \left[1 - \left(\frac{1}{2}\right)^n\right] u[n]$$

which gives

$$x[n] = \{0, \frac{1}{2}, \frac{3}{4}, \frac{7}{8}, \dots\}$$

**4.20.** Find the inverse z-transform of

$$X(z) = \frac{z}{z(z-1)(z-2)^2} \qquad |z| > 2$$

Using partial-fraction expansion, we have

$$\frac{X(z)}{z} = \frac{1}{(z-1)(z-2)^2} = \frac{c_1}{z-1} + \frac{\lambda_1}{z-2} + \frac{\lambda_2}{(z-2)^2}$$

$$c_1 = \frac{1}{(z-2)^2} \Big|_{z=2} = 1$$

$$\lambda_2 = \frac{1}{z-1} \Big|_{z=2} = 1$$
(4.83)

where

Substituting these values into Eq. (4.83), we have

$$\frac{1}{(z-1)(z-2)^2} = \frac{1}{z-1} + \frac{\lambda_1}{z-2} + \frac{1}{(z-2)^2}$$

Setting z = 0 in the above expression, we have

$$-\frac{1}{4} = -1 - \frac{\lambda_1}{2} + \frac{1}{4} \longrightarrow \lambda_1 = -1$$

Thus,

$$X(z) = \frac{z}{z-1} - \frac{z}{z-2} + \frac{z}{(z-2)^2} \qquad |z| > 2$$

Since the ROC is |z| > 2, x[n] is a right-sided sequence, and from Table 4-1 we get

$$x[n] = (1-2^n + n2^{n-1})u[n]$$

#### **4.21.** Find the inverse z-transform of

$$X(z) = \frac{2z^3 - 5z^2 + z + 3}{(z - 1)(z - 2)} \qquad |z| < 1$$

$$X(z) = \frac{2z^3 - 5z^2 + z + 3}{(z - 1)(z - 2)} = \frac{2z^3 - 5z^2 + z + 3}{z^2 - 3z + 2}$$

Note that X(z) is an improper rational function; thus, by long division, we have

$$X(z) = 2z + 1 + \frac{1}{z^2 - 3z + 2} = 2z + 1 + \frac{1}{(z - 1)(z - 2)}$$

Let

$$X_1(z) = \frac{1}{(z-1)(z-2)}$$

Then

$$\frac{X_1(z)}{z} = \frac{1}{z(z-1)(z-2)} = \frac{c_1}{z} + \frac{c_2}{z-1} + \frac{c_3}{z-2}$$

where

$$c_1 = \frac{1}{(z-1)(z-2)}\Big|_{z=0} = \frac{1}{2}$$
  $c_2 = \frac{1}{z(z-2)}\Big|_{z=1} = -1$ 

$$c_3 = \frac{1}{z(z-1)}\bigg|_{z=2} = \frac{1}{2}$$

Thus,

$$X_{1}(z) = \frac{1}{2} - \frac{z}{z-1} + \frac{1}{2} \frac{z}{z-2}$$

$$X(z) = 2z + \frac{3}{2} - \frac{z}{z-1} + \frac{1}{2} \frac{z}{z-2} \qquad |z| < 1$$

and

Since the ROC of X(z) is |z| < 1, x[n] is a left-sided sequence, and from Table 4-1 we get

$$x[n] = 2\delta[n+1] + \frac{3}{2}\delta[n] + u[-n-1] - \frac{1}{2}2^{n}u[-n-1]$$
$$= 2\delta[n+1] + \frac{3}{2}\delta[n] + (1-2^{n-1})u[-n-1]$$

#### **4.22.** Find the inverse z-transform of

$$X(z) = \frac{3}{z - 2} \qquad |z| > 2$$

X(z) can be rewritten as

$$X(z) = \frac{3}{z-2} = 3z^{-1} \left(\frac{z}{z-2}\right)$$
  $|z| > 2$ 

Since the ROC is |z| > 2, x[n] is a right-sided sequence, and from Table 4-1 we have

$$2^n u[n] \longleftrightarrow \frac{z}{z-2}$$

Using the time-shifting property (4.18), we have

$$2^{n-1}u[n-1] \longleftrightarrow z^{-1}\left(\frac{z}{z-2}\right) = \frac{1}{z-2}$$

Thus, we conclude that

$$x[n] = 3(2)^{n-1}u[n-1]$$

## **4.23.** Find the inverse z-transform of

$$X(z) = \frac{2 + z^{-2} + 3z^{-4}}{z^2 + 4z + 3} \qquad |z| > 0$$

We see that X(z) can be written as

$$X(z) = (2z^{-1} + z^{-3} + 3z^{-5})X_1(z)$$
$$X_1(z) = \frac{z}{z^2 + 4z + 3}$$

where

Thus, if

 $x_1[n] \longleftrightarrow X_1(z)$ 

then by the linearity property (4.17) and the time-shifting property (4.18), we get

 $x[n] = 2x_1[n-1] + x_1[n-3] + 3x_1[n-5]$ (4.84) $\frac{X_1(z)}{z} = \frac{1}{z^2 + 4z + 3} = \frac{1}{(z+1)(z+3)} = \frac{c_1}{z+1} + \frac{c_2}{z+3}$  $c_1 = \frac{1}{z+3} \Big|_{z=-1} = \frac{1}{2}$   $c_2 = \frac{1}{z+1} \Big|_{z=-2} = -\frac{1}{2}$  $X_1(z) = \frac{1}{2} \frac{z}{z+1} - \frac{1}{2} \frac{z}{z+2}$ 

Now

where

Then

Since the ROC of  $X_1(z)$  is |z| > 0,  $x_1[n]$  is a right-sided sequence, and from Table 4-1 we get

$$x_1[n] = \frac{1}{2}[(-1)^n - (-3)^n]u[n]$$

Thus, from Eq. (4.84) we get

$$x[n] = \left[ (-1)^{n-1} - (-3)^{n-1} \right] u[n-1] + \frac{1}{2} \left[ (-1)^{n-3} - (-3)^{n-3} \right] u[n-3]$$
$$+ \frac{3}{2} \left[ (-1)^{n-5} - (-3)^{n-5} \right] u[n-5]$$

#### **4.24.** Find the inverse z-transform of

$$X(z) = \frac{1}{(1 - az^{-1})^2} |z| > |a|$$

$$X(z) = \frac{1}{(1 - az^{-1})^2} = \frac{z^2}{(z - a)^2} |z| > |a|$$
(4.85)

From Eq. (4.78) (Prob. 4.12)

$$na^{n-1}u[n] \longleftrightarrow \frac{z}{(z-a)^2} \qquad |z| > |a|$$
 (4.86)

Now, from Eq. (4.85)

$$X(z) = z \left[ \frac{z}{(z-a)^2} \right] \qquad |z| > |a|$$

and applying the time-shifting property (4.20) to Eq. (4.86), we get

$$x[n] = (n+1)a^n u[n+1] = (n+1)a^n u[n]$$
(4.87)

since x[-1] = 0 at n = -1.

#### SYSTEM FUNCTION

#### **4.25.** Using the z-transform, redo Prob. 2.28.

From Prob. 2.28, x[n] and h[n] are given by

$$x[n] = u[n]$$
  $h[n] = \alpha^n u[n]$   $0 < \alpha < 1$ 

From Table 4-1

$$x[n] = u[n] \longleftrightarrow X(z) = \frac{z}{z-1} \qquad |z| > |1|$$
$$h[n] = \alpha^n u[n] \longleftrightarrow H(z) = \frac{z}{z-\alpha} \qquad |z| > |\alpha|$$

Then, by Eq. (4.40)

$$Y(z) = X(z)H(z) = \frac{z^2}{(z-1)(z-\alpha)}$$
  $|z| > 1$ 

Using partial-fraction expansion, we have

$$\frac{Y(z)}{z} = \frac{z}{(z-1)(z-\alpha)} = \frac{c_1}{z-1} + \frac{c_2}{z-\alpha}$$

$$c_1 = \frac{z}{z-\alpha} \Big|_{z=1} = \frac{1}{1-\alpha} \qquad c_2 = \frac{z}{z-1} \Big|_{z=\alpha} = -\frac{\alpha}{1-\alpha}$$

where

Thus,

$$Y(z) = \frac{1}{1-\alpha} \frac{z}{z-1} - \frac{\alpha}{1-\alpha} \frac{z}{z-\alpha} \qquad |z| > 1$$

Taking the inverse z-transform of Y(z), we get

$$y[n] = \frac{1}{1-\alpha}u[n] - \frac{\alpha}{1-\alpha}\alpha^n u[n] = \left(\frac{1-\alpha^{n-1}}{1-\alpha}\right)u[n]$$

which is the same as Eq. (2.134).

- **4.26.** Using the z-transform, redo Prob. 2.29.
  - (a) From Prob. 2.29(a), x[n] and h[n] are given by

$$x[n] = \alpha^n u[n]$$
  $h[n] = \beta^n u[n]$ 

From Table 4-1

$$x[n] = \alpha^{n}u[n] \longleftrightarrow X(z) = \frac{z}{z - \alpha} \qquad |z| > |\alpha|$$
$$h[n] = \beta^{n}u[n] \longleftrightarrow H(z) = \frac{z}{z - \beta} \qquad |z| > |\beta|$$

Then

$$Y(z) = X(z)H(z) = \frac{z^2}{(z-\alpha)(z-\beta)} \qquad |z| > \max(\alpha,\beta)$$

Using partial-fraction expansion, we have

$$\frac{Y(z)}{z} = \frac{z}{(z-\alpha)(z-\beta)} = \frac{c_1}{z-\alpha} + \frac{c_2}{z-\beta}$$

$$c_1 = \frac{z}{z-\beta} \Big|_{z=\beta} = \frac{\alpha}{\alpha-\beta} \qquad c_2 = \frac{z}{z-\alpha} \Big|_{z=\beta} = -\frac{\beta}{\alpha-\beta}$$

where

Thus,

$$Y(z) = \frac{\alpha}{\alpha - \beta} \frac{z}{z - \alpha} - \frac{\beta}{\alpha - \beta} \frac{z}{z - \beta} \qquad |z| > \max(\alpha, \beta)$$

and

$$y[n] = \left[\frac{\alpha}{\alpha - \beta}\alpha^{n} - \frac{\beta}{\alpha - \beta}\beta^{n}\right]u[n] = \left(\frac{\alpha^{n+1} - \beta^{n+1}}{\alpha - \beta}\right)u[n]$$

which is the same as Eq. (2.135). When  $\alpha = \beta$ ,

$$Y(z) = \frac{z^2}{(z - \alpha)^2} \qquad |z| > \alpha$$

Using partial-fraction expansion, we have

$$\frac{Y(z)}{z} = \frac{z}{(z-\alpha)^2} = \frac{\lambda_1}{z-\alpha} + \frac{\lambda_2}{(z-\alpha)^2}$$

where

$$\lambda_2 = z|_{z=\alpha} = \alpha$$

and

$$\frac{z}{\left(z-\alpha\right)^2} = \frac{\lambda_1}{z-\alpha} + \frac{\alpha}{\left(z-\alpha\right)^2}$$

Setting z = 0 in the above expression, we have

$$0 = -\frac{\lambda_1}{\alpha} + \frac{1}{\alpha} \longrightarrow \lambda_1 = 1$$

Thus,

$$Y(z) = \frac{z}{z - \alpha} + \frac{\alpha z}{(z - \alpha)^2} \qquad |z| > \alpha$$

and from Table 4-1 we get

$$y[n] = (\alpha^n + n\alpha^n)u[n] = \alpha^n(1+n)u[n]$$

Thus, we obtain the same results as Eq. (2.135).

(b) From Prob. 2.29(b), x[n] and h[n] are given by

$$x[n] = \alpha^n u[n]$$
  $h[n] = \alpha^{-n} u[-n]$   $0 < \alpha < 1$ 

From Table 4-1 and Eq. (4.75)

$$x[n] = \alpha^{n} u[n] \longleftrightarrow X(z) = \frac{z}{z - \alpha} \qquad |z| > |\alpha|$$

$$h[n] = \alpha^{-n} u[-n] \longleftrightarrow H(z) = \frac{1}{1 - \alpha z} = -\frac{1}{\alpha(z - 1/\alpha)} \qquad |z| < \frac{1}{|\alpha|}$$

Then

$$Y(z) = X(z)H(z) = -\frac{1}{\alpha} \frac{z}{(z-\alpha)(z-1/\alpha)} \qquad \alpha < |z| < \frac{1}{\alpha}$$

Using partial-fraction expansion, we have

$$\frac{Y(z)}{z} = -\frac{1}{\alpha} \frac{1}{(z-\alpha)(z-1/\alpha)} = -\frac{1}{\alpha} \left( \frac{c_1}{z-\alpha} + \frac{c_2}{z-1/\alpha} \right)$$

$$c_1 = \frac{1}{z-1/\alpha} \Big|_{z=1/\alpha} = -\frac{\alpha}{1-\alpha^2} \qquad c_2 = \frac{1}{z-\alpha} \Big|_{z=1/\alpha} = \frac{\alpha}{1-\alpha^2}$$

where

Thus,

$$Y(z) = \frac{1}{1 - \alpha^2} \frac{z}{z - \alpha} - \frac{1}{1 - \alpha^2} \frac{z}{z - 1/\alpha} \qquad \alpha < |z| < \frac{1}{\alpha}$$

and from Table 4-1 we obtain

$$y[n] = \frac{1}{1 - \alpha^2} \alpha^n u[n] - \frac{1}{1 - \alpha^2} \left\{ -\left(\frac{1}{\alpha}\right)^n u[-n - 1] \right\}$$
$$= \frac{1}{1 - \alpha^2} \alpha^n u[n] + \frac{1}{1 - \alpha^2} \alpha^{-n} u[-n - 1] = \frac{1}{1 - \alpha^2} \alpha^{|n|}$$

which is the same as Eq. (2.137).

**4.27.** Using the z-transform, redo Prob. 2.30.

From Fig. 2-23 and definition (4.3)

$$x[n] = \{1, 1, 1, 1\} \longleftrightarrow X(z) = 1 + z^{-1} + z^{-2}z^{-3}$$
$$h[n] = \{1, 1, 1\} \longleftrightarrow H(z) = 1 + z^{-1} + z^{-2}$$

Thus, by the convolution property (4.26)

$$Y(z) = X(z)H(z) = (1 + z^{-1} + z^{-2} + z^{-3})(1 + z^{-1} + z^{-2})$$
$$= 1 + 2z^{-1} + 3z^{-2} + 3z^{-3} + 2z^{-4} + z^{-5}$$

Hence,

$$h[n] = \{1, 2, 3, 3, 2, 1\}$$

which is the same result obtained in Prob. 2.30.

## **4.28.** Using the z-transform, redo Prob. 2.32.

Let x[n] and y[n] be the input and output of the system. Then

$$x[n] = u[n] \longleftrightarrow X(z) = \frac{z}{z - 1} \qquad |z| > 1$$
$$y[n] = \alpha^n u[n] \longleftrightarrow Y(z) = \frac{z}{z - \alpha} \qquad |z| > |\alpha|$$

Then, by Eq. (4.41)

$$H(z) = \frac{Y(z)}{X(z)} = \frac{z-1}{z-\alpha} \qquad |z| > \alpha$$

Using partial-fraction expansion, we have

$$\frac{H(z)}{z} = \frac{z-1}{z(z-\alpha)} = \frac{c_1}{z} + \frac{c_2}{z-\alpha}$$

$$c_1 = \frac{z-1}{z-\alpha} \Big|_{z=0} = \frac{1}{\alpha} \qquad c_2 = \frac{z-1}{z} \Big|_{z=\alpha} = \frac{\alpha-1}{\alpha} = -\frac{1-\alpha}{\alpha}$$

where

Thus,

$$H(z) = \frac{1}{\alpha} - \frac{1 - \alpha}{\alpha} \frac{z}{z - \alpha} \qquad |z| > \alpha$$

Taking the inverse z-transform of H(z), we obtain

$$h[n] = \frac{1}{\alpha} \delta[n] - \frac{1-\alpha}{\alpha} \alpha^n u[n]$$

When n = 0,

$$h[0] = \frac{1}{\alpha} - \frac{1-\alpha}{\alpha} = 1$$

Then

$$h[n] = \begin{cases} 1 & n = 0 \\ -(1-\alpha)\alpha^{n-1} & n \ge 1 \end{cases}$$

Thus, h[n] can be rewritten as

$$h[n] = \delta[n] = \delta[n] - (1-\alpha)\alpha^{n-1}u[n-1]$$

which is the same result obtained in Prob. 2.32.

- The output y[n] of a discrete-time LTI system is found to be  $2(\frac{1}{3})^n u[n]$  when the input x[n] is u[n].
  - Find the impulse response h[n] of the system.
  - Find the output y[n] when the input x[n] is  $(\frac{1}{2})^n u[n]$ .

(a) 
$$x[n] = u[n] \longleftrightarrow X(z) = \frac{z}{z-1} \qquad |z| > 1$$
$$y[n] = 2\left(\frac{1}{3}\right)^n u[n] \longleftrightarrow Y(z) = \frac{2z}{z-\frac{1}{3}} \qquad |z| > \frac{1}{3}$$

Hence, the system function H(z) is

$$H(z) = \frac{Y(z)}{X(z)} = \frac{2(z-1)}{z-\frac{1}{3}}$$
  $|z| > \frac{1}{3}$ 

Using partial-fraction expansion, we have

$$\frac{H(z)}{z} = \frac{2(z-1)}{z(z-\frac{1}{3})} = \frac{c_1}{z} + \frac{c_2}{z-\frac{1}{3}}$$

$$c_1 = \frac{2(z-1)}{z-\frac{1}{3}} \bigg|_{z=0} = 6 \qquad c_2 = \frac{2(z-1)}{z} \bigg|_{z=1/3} = -4$$

where

Thus,

$$H(z) = 6 - 4\frac{z}{z - \frac{1}{3}}$$
  $|z| > \frac{1}{3}$ 

Taking the inverse z-transform of H(z), we obtain

$$h[n] = 6\delta[n] - 4\left(\frac{1}{3}\right)^{n}u[n]$$

$$(b) x[n] = \left(\frac{1}{2}\right)^{n}u[n] \longleftrightarrow X(z) = \frac{z}{z - \frac{1}{2}} |z| > \frac{1}{2}$$
Then, 
$$Y(z) = X(z)H(z) = \frac{2z(z-1)}{(z-\frac{1}{2})(z-\frac{1}{3})} |z| > \frac{1}{2}$$

Again by partial-fraction expansion we have

$$\frac{Y(z)}{z} = \frac{2(z-1)}{(z-\frac{1}{2})(z-\frac{1}{3})} = \frac{c_1}{z-\frac{1}{2}} + \frac{c_2}{z-\frac{1}{3}}$$
here
$$c_1 = \frac{2(z-1)}{z-\frac{1}{3}} \bigg|_{z=1/2} = -6 \qquad c_2 = \frac{2(z-1)}{z-\frac{1}{2}} \bigg|_{z=1/3} = 8$$

where

Thus,

$$Y(z) = -6\frac{z}{z - \frac{1}{2}} + 8\frac{z}{z - \frac{1}{3}}$$
  $|z| > \frac{1}{2}$ 

Taking the inverse z-transform of Y(z), we obtain

$$y[n] = \left[-6\left(\frac{1}{2}\right)^n + 8\left(\frac{1}{3}\right)^n\right]u[n]$$

**4.30.** If a discrete-time LTI system is BIBO stable, show that the ROC of its system function H(z) must contain the unit circle, that is, |z| = 1.

A discrete-time LTI system is BIBO stable if and only if its impulse response h[n] is absolutely summable, that is [Eq. (2.49)],

$$\sum_{n=-\infty}^{\infty} |h[n]| < \infty$$

Now

$$H(z) = \sum_{n=-\infty}^{\infty} h[n]z^{-n}$$

Let  $z = e^{j\Omega}$  so that  $|z| = |e^{j\Omega}| = 1$ . Then

$$|H(e^{j\Omega})| = \left| \sum_{n=-\infty}^{\infty} h[n] e^{-j\Omega n} \right|$$

$$\leq \sum_{n=-\infty}^{\infty} |h[n] e^{-j\Omega n}| = \sum_{n=-\infty}^{\infty} |h[n]| < \infty$$

Therefore, we see that if the system is stable, then H(z) converges for  $z = e^{j\Omega}$ . That is, for a stable discrete-time LTI system, the ROC of H(z) must contain the unit circle |z| = 1.

- **4.31.** Using the z-transform, redo Prob. 2.38.
  - (a) From Prob. 2.38 the impulse response of the system is

$$h[n] = \alpha^n u[n]$$

Then

$$H(z) = \frac{z}{z - \alpha} \qquad |z| > |\alpha|$$

Since the ROC of H(z) is  $|z| > |\alpha|$ ,  $z = \infty$  is included. Thus, by the result from Prob. 4.5 we conclude that h[n] is a causal sequence. Thus, the system is causal.

- (b) If  $|\alpha| > 1$ , the ROC of H(z) does not contain the unit circle |z| = 1, and hence the system will not be stable. If  $|\alpha| < 1$ , the ROC of H(z) contains the unit circle |z| = 1, and hence the system will be stable.
- **4.32.** A causal discrete-time LTI system is described by

$$y[n] - \frac{3}{4}y[n-1] + \frac{1}{8}y[n-2] = x[n]$$
 (4.88)

where x[n] and y[n] are the input and output of the system, respectively.

- (a) Determine the system function H(z).
- (b) Find the impulse response h[n] of the system.
- (c) Find the step response s[n] of the system.
- (a) Taking the z-transform of Eq. (4.88), we obtain

$$Y(z) - \frac{3}{4}z^{-1}Y(z) + \frac{1}{8}z^{-2}Y(z) = X(z)$$

or  $(1 - \frac{3}{4}z^{-1} + \frac{1}{8}z^{-2})Y(z) = X(z)$ 

Thus,

$$H(z) = \frac{Y(z)}{X(z)} = \frac{1}{1 - \frac{3}{4}z^{-1} + \frac{1}{8}z^{-2}} = \frac{z^2}{z^2 - \frac{3}{4}z + \frac{1}{8}}$$
$$= \frac{z^2}{(z - \frac{1}{2})(z - \frac{1}{4})} \qquad |z| > \frac{1}{2}$$

(b) Using partial-fraction expansion, we have

$$\frac{H(z)}{z} = \frac{z}{\left(z - \frac{1}{2}\right)\left(z - \frac{1}{4}\right)} = \frac{c_1}{z - \frac{1}{2}} + \frac{c_2}{z - \frac{1}{4}}$$

$$c_1 = \frac{z}{z - \frac{1}{4}} \Big|_{z = 1/2} = 2 \qquad c_2 = \frac{z}{z - \frac{1}{2}} \Big|_{z = 1/4} = -1$$

where

Thus,

$$H(z) = 2\frac{z}{z - \frac{1}{2}} - \frac{z}{z - \frac{1}{4}}$$
  $|z| > \frac{1}{2}$ 

 $h[n] = \left[2\left(\frac{1}{2}\right)^n - \left(\frac{1}{4}\right)^n\right]u[n]$ 

Taking the inverse z-transform of H(z), we get

(c) 
$$x[n] = u[n] \longleftrightarrow X(z) = \frac{z}{z-1} \qquad |z| > 1$$
  
Then  $Y(z) = X(z)H(z) = \frac{z^3}{(z-1)(z-\frac{1}{2})(z-\frac{1}{4})} \qquad |z| > 1$ 

Again using partial-fraction expansion, we have

$$\frac{Y(z)}{z} = \frac{z^2}{(z-1)(z-\frac{1}{2})(z-\frac{1}{4})} = \frac{c_1}{z-1} + \frac{c_2}{z-\frac{1}{2}} + \frac{c_3}{z-\frac{1}{4}}$$
where  $c_1 = \frac{z^2}{(z-\frac{1}{2})(z-\frac{1}{4})} \Big|_{z=1} = \frac{8}{3}$   $c_2 = \frac{z^2}{(z-1)(z-\frac{1}{4})} \Big|_{z=1/2} = -2$ 

$$c_3 = \frac{z^2}{(z-1)(z-\frac{1}{2})} \Big|_{z=1/4} = \frac{1}{3}$$

Thus,

$$Y(z) = \frac{8}{3} \frac{z}{z - 1} - 2 \frac{z}{z - \frac{1}{2}} + \frac{1}{3} \frac{z}{z - \frac{1}{4}} \qquad |z| > 1$$

Taking the inverse z-transformation of Y(z), we obtain

$$y[n] = s[n] = \left[\frac{8}{3} - 2\left(\frac{1}{2}\right)^n + \frac{1}{3}\left(\frac{1}{4}\right)^n\right]u[n]$$

**4.33.** Using the z-transform, redo Prob. 2.41.

As in Prob. 2.41, from Fig. 2-30 we see that

$$q[n] = 2q[n-1] + x[n]$$
  
 $y[n] = q[n] + 3q[n-1]$ 

Taking the z-transform of the above equations, we get

$$Q(z) = 2z^{-1}Q(z) + X(z)$$

$$Y(z) = Q(z) + 3z^{-1}Q(z)$$

Rearranging, we get

$$(1-2z^{-1})Q(z)=X(z)$$

$$(1+3z^{-1})Q(z) = Y(z)$$

from which we obtain

$$H(z) = \frac{Y(z)}{X(z)} = \frac{1 + 3z^{-1}}{1 - 2z^{-1}}$$
 (4.89)

Rewriting Eq. (4.89), we have

$$(1-2z^{-1})Y(z) = (1+3z^{-1})X(z)$$

or

$$Y(z) - 2z^{-1}Y(z) = X(z) + 3z^{-1}X(z)$$
(4.90)

Taking the inverse z-transform of Eq. (4.90) and using the time-shifting property (4.18), we obtain

$$y[n] - 2y[n-1] = x[n] + 3x[n-1]$$

which is the same as Eq. (2.148).

**4.34.** Consider the discrete-time system shown in Fig. 4-8. For what values of k is the system BIBO stable?

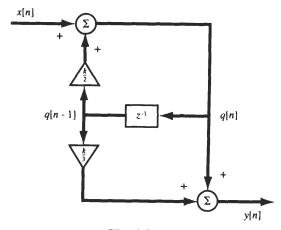


Fig. 4-8

From Fig. 4-8 we see that

$$q[n] = x[n] + \frac{k}{2}q[n-1]$$

$$y[n] = q[n] + \frac{k}{3}q[n-1]$$

Taking the z-transform of the above equations, we obtain

$$Q(z) = X(z) + \frac{k}{2}z^{-1}Q(z)$$

$$Y(z) = Q(z) + \frac{k}{3}z^{-1}Q(z)$$

Rearranging, we have

$$\left(1-\frac{k}{2}z^{-1}\right)Q(z)=X(z)$$

$$\left(1+\frac{k}{3}z^{-1}\right)Q(z)=Y(z)$$

from which we obtain

$$H(z) = \frac{Y(z)}{X(z)} = \frac{1 + (k/3)z^{-1}}{1 - (k/2)z^{-1}} = \frac{z + k/3}{z - k/2} \qquad |z| > \left| \frac{k}{2} \right|$$

which shows that the system has one zero at z = -k/3 and one pole at z = k/2 and that the ROC is |z| > |k/2|. Thus, as shown in Prob. 4.30, the system will be BIBO stable if the ROC contains the unit circle, |z| = 1. Hence the system is stable only if |k| < 2.

## UNILATERAL z-TRANSFORM

- **4.35.** Find the unilateral z-transform of the following x[n]:
  - (a)  $x[n] = a^n u[n]$
  - (b)  $x[n] = a^{n+1}u[n+1]$
  - (a) Since x[n] = 0 for n < 0,  $X_I(z) = X(z)$  and from Example 4.1 we have

$$X_{I}(z) = \frac{1}{1 - az^{-1}} = \frac{z}{z - a} \qquad |z| > |a|$$
 (4.91)

(b) By definition (4.49) we have

$$X_{I}(z) = \sum_{n=0}^{\infty} a^{n+1} u[n+1] z^{-n} = \sum_{n=0}^{\infty} a^{n+1} z^{-n} = a \sum_{n=0}^{\infty} (az^{-1})^{n}$$

$$= a \frac{1}{1 - az^{-1}} = \frac{az}{z - a} \qquad |z| > |a|$$
(4.92)

Note that in this case x[n] is not a causal sequence; hence  $X_I(z) \neq X(z)$  [see Eq. (4.73) in Prob. 4.10].

**4.36.** Verify Eqs. (4.50) and (4.51), that is, for  $m \ge 0$ ,

(a) 
$$x[n-m] \longleftrightarrow z^{-m}X_I(z) + z^{-m+1}x[-1] + z^{-m+2}x[-2] + \cdots + x[-m]$$

(b) 
$$x[n+m] \longleftrightarrow z^m X_t(z) - z^m x[0] - z^{m-1} x[1] - \cdots - zx[m-1]$$

(a) By definition (4.49) with  $m \ge 0$  and using the change in variable k = n - m, we have

$$\begin{aligned}
\mathcal{B}_{I}\{x[n-m]\} &= \sum_{n=0}^{\infty} x[n-m]z^{-n} = \sum_{k=-m}^{\infty} x[k]z^{-(m+k)} \\
&= z^{-m} \left\{ \sum_{k=0}^{\infty} x[k]z^{-k} + \sum_{k=-1}^{-m} x[k]z^{-k} \right\} \\
&= z^{-m} \{X_{I}(z) + x[-1]z + x[-2]z^{2} + \dots + x[-m]z^{m} \} \\
&= z^{-m} X_{I}(z) + z^{-m+1}x[-1] + z^{-m+2}x[-2] + \dots + x[-m]
\end{aligned}$$

(b) With  $m \ge 0$ 

$$\Im_{I}\{x[n+m]\} = \sum_{n=0}^{\infty} x[n+m]z^{-n} = \sum_{k=m}^{\infty} x[k]z^{-(k-m)} \\
= z^{m} \left\{ \sum_{k=0}^{\infty} x[k]z^{-k} - \sum_{k=0}^{m-1} x[k]z^{-k} \right\} \\
= z^{m} \left\{ X_{I}(z) - \left( x[0] + x[1]z^{-1} + \dots + x[m-1]z^{-(m-1)} \right) \right\} \\
= z^{m} X_{I}(z) - z^{m} x[0] - z^{m-1} x[1] - \dots - zx[m-1]$$

**4.37.** Using the unilateral z-transform, redo Prob. 2.42.

The system is described by

$$y[n] - ay[n-1] = x[n]$$
 (4.93)

with  $y[-1] = y_{-1}$  and  $x[n] = Kb^n u[n]$ . Let

$$y[n] \longleftrightarrow Y_I(z)$$

Then from Eq. (4.50)

$$y[n-1] \longleftrightarrow z^{-1}Y_I(z) + y[-1] = z^{-1}Y_I(z) + y_{-1}$$

From Table 4-1 we have

$$x[n] \longleftrightarrow X_I(z) = K \frac{z}{z-b}$$
  $|z| > |b|$ 

Taking the unilateral z-transform of Eq. (4.93), we obtain

or 
$$(1 - az^{-1})Y_{I}(z) + y_{-1} = K \frac{z}{z - b}$$
or 
$$(1 - az^{-1})Y_{I}(z) = ay_{-1} + K \frac{z}{z - b}$$
or 
$$\left(\frac{z - a}{z}\right)Y_{I}(z) = ay_{-1} + K \frac{z}{z - b}$$

Thus,

$$Y_{l}(z) = ay_{-1}\frac{z}{z-a} + K\frac{z^{2}}{(z-a)(z-b)}$$

Using partial-fraction expansion, we obtain

$$Y_{I}(z) = ay_{-1}\frac{z}{z-a} + \frac{K}{b-a}\left(b\frac{z}{z-b} - a\frac{z}{z-a}\right)$$

Taking the inverse z-transform of  $Y_{l}(z)$ , we get

$$y[n] = ay_{-1}a^{n}u[n] + K\frac{b}{b-a}b^{n}u[n] - K\frac{a}{b-a}a^{n}u[n]$$
$$= \left(y_{-1}a^{n+1} + K\frac{b^{n+1} - a^{n+1}}{b-a}\right)u[n]$$

which is the same as Eq. (2.158).

- **4.38.** For each of the following difference equations and associated input and initial conditions, determine the output y[n]:
  - (a)  $y[n] \frac{1}{2}y[n-1] = x[n]$ , with  $x[n] = (\frac{1}{3})^n$ , y[-1] = 1
  - (b) 3y[n] 4y[n-1] + y[n-2] = x[n], with  $x[n] = (\frac{1}{2})^n$ , y[-1] = 1, y[-2] = 2

(a) 
$$x[n] \longleftrightarrow X_l(z) = \frac{z}{z - \frac{1}{2}} \qquad |z| > \left| \frac{1}{3} \right|$$

Taking the unilateral z-transform of the given difference equation, we get

$$Y_I(z) - \frac{1}{2} \{ z^{-1} Y_I(z) + y[-1] \} = X_I(z)$$

Substituting y[-1] = 1 and  $X_I(z)$  into the above expression, we get

$$\left(1 - \frac{1}{2}z^{-1}\right)Y_I(z) = \frac{1}{2} + \frac{z}{z - \frac{1}{3}}$$
$$\left(\frac{z - \frac{1}{2}}{z}\right)Y_I(z) = \frac{1}{2} + \frac{z}{z - \frac{1}{2}}$$

or

Thus,

$$Y_{I}(z) = \frac{1}{2} \frac{z}{z - \frac{1}{2}} + \frac{z^{2}}{\left(z - \frac{1}{2}\right)\left(z - \frac{1}{3}\right)} = \frac{7}{2} \frac{z}{z - \frac{1}{2}} - 2\frac{z}{z - \frac{1}{3}}$$

Hence,

$$y[n] = 7\left(\frac{1}{2}\right)^{n+1} - 2\left(\frac{1}{3}\right)^{n} \qquad n \ge -1$$

$$(b) \qquad x[n] \longleftrightarrow X_{I}(z) = \frac{z}{z - \frac{1}{2}} \qquad |z| > \left|\frac{1}{2}\right|$$

Taking the unilateral z-transform of the given difference equation, we obtain

$$3Y_{I}(z) - 4\{z^{-1}Y_{I}(z) + y[-1]\} + \{z^{-2}Y_{I}(z) + z^{-1}y[-1] + y[-2]\} = X_{I}(z)$$

Substituting y[-1] = 1, y[-2] = 2, and  $X_i(z)$  into the above expression, we get

$$(3-4z^{-1}+z^{-2})Y_I(z)=2-z^{-1}+\frac{z}{z-\frac{1}{2}}$$

or

$$\frac{3(z-1)(z-\frac{1}{3})}{z^2}Y_I(z)=\frac{3z^2-2z+\frac{1}{2}}{z(z-\frac{1}{2})}$$

Thus,

$$Y_I(z) = \frac{z(3z^2 - 2z + \frac{1}{2})}{3(z-1)(z-\frac{1}{2})(z-\frac{1}{3})}$$
$$= \frac{3}{2} \frac{z}{z-1} - \frac{z}{z-\frac{1}{2}} + \frac{1}{2} \frac{z}{z-\frac{1}{3}}$$

Hence,

$$y[n] = \frac{3}{2} - (\frac{1}{2})^n + \frac{1}{2}(\frac{1}{3})^n \qquad n \ge -2$$

## **4.39.** Let x[n] be a causal sequence and

$$x[n] \longleftrightarrow X(z)$$

Show that

$$x[0] = \lim_{z \to \infty} X(z) \tag{4.94}$$

Equation (4.94) is called the *initial value theorem* for the z-transform.

Since x[n] = 0 for n < 0, we have

$$X[z] = \sum_{n=0}^{\infty} x[n]z^{-n} = x[0] + x[1]z^{-1} + x[2]z^{-2} + \cdots$$

As  $z \longrightarrow \infty$ ,  $z^{-n} \longrightarrow 0$  for n > 0. Thus, we get

$$\lim_{z \to \infty} X(z) = x[0]$$

## **4.40.** Let x[n] be a causal sequence and

$$x[n] \longleftrightarrow X(z)$$

Show that if X(z) is a rational function with all its poles strictly inside the unit circle except possibly for a first-order pole at z = 1, then

$$\lim_{N \to \infty} x[N] = \lim_{z \to 1} (1 - z^{-1}) X(z) \tag{4.95}$$

Equation (4.95) is called the *final value theorem* for the z-transform.

From the time-shifting property (4.19) we have

$$\Im\{x[n] - x[n-1]\} = (1 - z^{-1})X(z) \tag{4.96}$$

The left-hand side of Eq. (4.96) can be written as

$$\sum_{n=0}^{\infty} \{x[n] - x[n-1]\} z^{-n} = \lim_{N \to \infty} \sum_{n=0}^{N} \{x[n] - x[n-1]\} z^{-n}$$

If we now let  $z \rightarrow 1$ , then from Eq. (4.96) we have

$$\lim_{z \to 1} (1 - z^{-1}) X(z) = \lim_{N \to \infty} \sum_{n=0}^{N} \{x[n] - x[n-1]\} = \lim_{N \to \infty} x[N]$$

# Supplementary Problems

- **4.41.** Find the z-transform of the following x[n]:
  - (a)  $x[n] = \{\frac{1}{2}, 1, -\frac{1}{3}\}$
  - (b)  $x[n] = 2\delta[n+2] 3\delta[n-2]$
  - (c)  $x[n] = 3(-\frac{1}{2})^n u[n] 2(3)^n u[-n-1]$
  - (d)  $x[n] = 3(\frac{1}{2})^n u[n] 2(\frac{1}{4})^n u[-n-1]$
  - Ans. (a)  $X(z) = \frac{1}{2} + z^{-1} \frac{1}{3}z^{-2}$ , 0 < |z|
    - (b)  $X(z) = 2z^3 3z^{-3}, 0 < |z| < \infty$
    - (c)  $X(z) = \frac{z(5z-8)}{(z+\frac{1}{2})(z-3)}, \frac{1}{2} < |z| < 3$
    - (d) X(z) does not exist.
- **4.42.** Show that if x[n] is a left-sided sequence and X(z) converges from some value of z, then the ROC of X(z) is of the form

$$|z| < r_{\min}$$
 or  $0 < |z| < r_{\min}$ 

where  $r_{\min}$  is the smallest magnitude of any of the poles of X(z).

Hint: Proceed in a manner similar to Prob. 4.5.

4.43. Given

$$X(z) = \frac{z(z-4)}{(z-1)(z-2)(z-3)}$$

- (a) State all the possible regions of convergence.
- (b) For which ROC is X(z) the z-transform of a causal sequence?

Ans. (a) 
$$0 < |z| < 1, 1 < |z| < 2, 2 < |z| < 3, |z| > 3$$

- (b) |z| > 3
- **4.44.** Verify the time-reversal property (4.23), that is,

$$x[-n] \longleftrightarrow X\left(\frac{1}{z}\right)$$
  $R' = \frac{1}{R}$ 

Hint: Change n to -n in definition (4.3).

207

- **4.45.** Show the following properties for the z-transform.
  - (a) If x[n] is even, then  $X(z^{-1}) = X(z)$ .
  - (b) If x[n] is odd, then  $X(z^{-1}) = -X(z)$ .
  - (c) If x[n] is odd, then there is a zero in X(z) at z = 1.
  - Hint: (a) Use Eqs. (1.2) and (4.23).
    - (b) Use Eqs. (1.3) and (4.23).
    - (c) Use the result from part (b).
- 4.46. Consider the continuous-time signal

$$x(t) = e^{-\alpha t} \qquad t \ge 0$$

Let the sequence x[n] be obtained by uniform sampling of x(t) such that  $x[n] = x(nT_s)$ , where  $T_s$  is the sampling interval. Find the z-transform of x[n].

Ans. 
$$X(z) = \frac{1}{1 - e^{-\alpha T_s} z^{-1}}$$

4.47. Derive the following transform pairs:

$$(\cos \Omega_0 n) u[n] \longleftrightarrow \frac{z^2 - (\cos \Omega_0) z}{z^2 - (2\cos \Omega_0) z + 1} \qquad |z| > 1$$

$$(\sin \Omega_0 n) u[n] \longleftrightarrow \frac{(\sin \Omega_0) z}{z^2 - (2\cos \Omega_0) z + 1} \qquad |z| > 1$$

Hint: Use Euler's formulas.

$$\cos\Omega_0 n = \frac{1}{2} \left( e^{j\Omega_0 n} + e^{-j\Omega_0 n} \right) \qquad \sin\Omega_0 n = \frac{1}{2i} \left( e^{j\Omega_0 n} - e^{-j\Omega_0 n} \right)$$

and use Eqs. (4.8) and (4.10) with  $a = e^{\pm j\Omega_0}$ .

**4.48.** Find the z-transforms of the following x[n]:

(a) 
$$x[n] = (n-3)u[n-3]$$

(b) 
$$x[n] = (n-3)u[n]$$

(c) 
$$x[n] = u[n] - u[n-3]$$

(d) 
$$x[n] = n\{u[n] - u[n-3]\}$$

Ans. (a) 
$$\frac{z^{-2}}{(z-1)^2}$$
,  $|z| > 1$ 

(b) 
$$\frac{-3z^2+4z}{(z-1)^2}$$
,  $|z| > 1$ 

(c) 
$$\frac{z-z^{-2}}{z-1}$$
,  $|z| > 1$ 

(d) 
$$\frac{z-4z^{-2}+3z^{-3}}{(z-1)^2}$$
,  $|z| > 1$ 

4.49. Using the relation

$$a^n u[n] \longleftrightarrow \frac{z}{z-a}$$
  $|z| > |a|$ 

find the z-transform of the following x[n]:

- (a)  $x[n] = na^{n-1}u[n]$
- (b)  $x[n] = n(n-1)a^{n-2}u[n]$
- (c)  $x[n] = n(n-1) \cdot \cdot \cdot (n-k+1)a^{n-k}u[n]$

Hint: Differentiate both sides of the given relation consecutively with respect to a.

Ans. (a) 
$$\frac{z}{(z-a)^2}$$
,  $|z| > |a|$   
(b)  $\frac{2z}{(z-a)^3}$ ,  $|z| > |a|$   
(c)  $\frac{k!z}{(z-a)^{k+1}}$ ,  $|z| > |a|$ 

- **4.50.** Using the z-transform, verify Eqs. (2.130) and (2.131) in Prob. 2.27, that is,
  - (a)  $x[n] * \delta[n] = x[n]$
  - (b)  $x[n] * \delta[n n_0] = x[n n_0]$

Hint: Use Eq. (4.26) of the z-transform and transform pairs 1 and 4 from Table 4-1.

**4.51.** Using the z-transform, redo Prob. 2.47.

Hint: Use Eq. (4.26) and Table 4-1.

**4.52.** Find the inverse z-transform of

$$X(z) = e^{a/z} \qquad |z| > 0$$

*Hint*: Use the power series expansion of the exponential function e'.

Ans. 
$$x[n] = \frac{a^n}{n!}u[n]$$

**4.53.** Using the method of long division, find the inverse z-transform of the following X(z):

(a) 
$$X(z) = \frac{z}{(z-1)(z-2)}, |z| < 1$$

(b) 
$$X(z) = \frac{z}{(z-1)(z-2)}, 1 < |z| < 2$$

(c) 
$$X(z) = \frac{z}{(z-1)(z-2)}, |z| > 2$$

Ans. (a) 
$$x[n] = \{\dots, \frac{7}{8}, \frac{3}{4}, \frac{1}{2}, 0\}$$

(b) 
$$x[n] = \{\ldots, -\frac{1}{8}, -\frac{1}{4}, -\frac{1}{2}, -1, -1, -1, \ldots\}$$

(c) 
$$x[n] = \{0, 1, 3, 7, 15, \ldots\}$$

**4.54.** Using the method of partial-fraction expansion, redo Prob. 4.53.

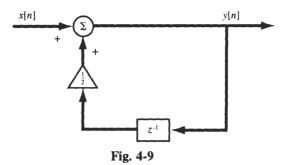
Ans. (a) 
$$x[n] = (1-2^n)u[-n-1]$$

(b) 
$$x[n] = -u[n] - 2^n u[-n-1]$$

(c) 
$$x[n] = (-1 + 2^n)u[n]$$

**4.55.** Consider the system shown in Fig. 4-9. Find the system function H(z) and its impulse response h[n].

Ans. 
$$H(z) = \frac{1}{1 - \frac{1}{2}z^{-1}}, h[n] = \left(\frac{1}{2}\right)^n u[n]$$



- **4.56.** Consider the system shown in Fig. 4-10.
  - (a) Find the system function H(z).
  - (b) Find the difference equation relating the output y[n] and input x[n].

Ans. (a) 
$$H(z) = \frac{b_0 + b_1 z^{-1} + b_2 z^{-2}}{1 + a_1 z^{-1} + a_2 z^{-2}}$$

(b) 
$$y[n] + a_1y[n-1] + a_2y[n-2] = b_0x[n] + b_1x[n-1] + b_2x[n-2]$$

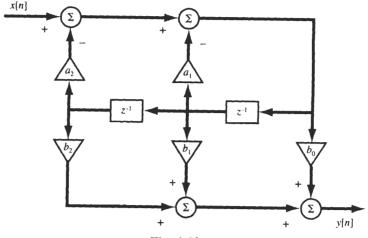


Fig. 4-10

**4.57.** Consider a discrete-time LTI system whose system function H(z) is given by

$$H(z) = \frac{z}{z - \frac{1}{2}}$$
  $|z| > \frac{1}{2}$ 

- (a) Find the step response s[n].
- (b) Find the output y[n] to the input x[n] = nu[n].

Ans. (a) 
$$s[n] = [2 - (\frac{1}{2})^n]u[n]$$

(b) 
$$v[n] = 2[(\frac{1}{2})^n + n - 1]u[n]$$

**4.58.** Consider a causal discrete-time system whose output y[n] and input x[n] are related by

$$y[n] - \frac{5}{6}y[n-1] + \frac{1}{6}y[n-2] = x[n]$$

- (a) Find its system function H(z).
- (b) Find its impulse response h[n].

Ans. (a) 
$$H(z) = \frac{z^2}{\left(z - \frac{1}{2}\right)\left(z - \frac{1}{3}\right)}, |z| > \frac{1}{2}$$

(b) 
$$h[n] = [3(\frac{1}{2})^n - 2(\frac{1}{3})^n]u[n]$$

4.59. Using the unilateral z-transform, solve the following difference equations with the given initial conditions.

(a) 
$$v[n] - 3v[n-1] = x[n]$$
, with  $x[n] = 4u[n]$ ,  $v[-1] = 1$ 

(b) 
$$y[n] - 5y[n-1] + 6y[n-2] = x[n]$$
, with  $x[n] = u[n]$ ,  $y[-1] = 3$ ,  $y[-2] = 2$ 

Ans. (a) 
$$y[n] = -2 + 9(3)^n, n \ge -1$$
  
(b)  $y[n] = \frac{1}{2} + 8(2)^n - \frac{9}{2}(3)^n, n \ge -2$ 

(b) 
$$y[n] = \frac{1}{2} + 8(2)^n - \frac{9}{2}(3)^n, n \ge -2$$

Determine the initial and final values of x[n] for each of the following X(z): 4.60.

(a) 
$$X(z) = \frac{2z(z-\frac{5}{12})}{(z-\frac{1}{2})(z-\frac{1}{3})}, |z| > \frac{1}{2}$$

(b) 
$$X(z) = \frac{z}{2z^2 - 3z + 1}, |z| > 1$$

Ans. (a) 
$$x[0] = 2, x[\infty] = 0$$

(b) 
$$x[0] = 0, x[\infty] = 1$$

# Fourier Analysis of Continuous-Time Signals and Systems

#### 5.1 INTRODUCTION

In previous chapters we introduced the Laplace transform and the z-transform to convert time-domain signals into the complex s-domain and z-domain representations that are, for many purposes, more convenient to analyze and process. In addition, greater insights into the nature and properties of many signals and systems are provided by these transformations. In this chapter and the following one, we shall introduce other transformations known as Fourier series and Fourier transform which convert time-domain signals into frequency-domain (or spectral) representations. In addition to providing spectral representations of signals, Fourier analysis is also essential for describing certain types of systems and their properties in the frequency domain. In this chapter we shall introduce Fourier analysis in the context of continuous-time signals and systems.

#### 5.2 FOURIER SERIES REPRESENTATION OF PERIODIC SIGNALS

#### A. Periodic Signals:

In Chap. 1 we defined a continuous-time signal x(t) to be periodic if there is a positive nonzero value of T for which

$$x(t+T) = x(t) \qquad \text{all } t \tag{5.1}$$

The fundamental period  $T_0$  of x(t) is the smallest positive value of T for which Eq. (5.1) is satisfied, and  $1/T_0 = f_0$  is referred to as the fundamental frequency.

Two basic examples of periodic signals are the real sinusoidal signal

$$x(t) = \cos(\omega_0 t + \phi) \tag{5.2}$$

and the complex exponential signal

$$x(t) = e^{j\omega_0 t} \tag{5.3}$$

where  $\omega_0 = 2\pi/T_0 = 2\pi f_0$  is called the fundamental angular frequency.

## B. Complex Exponential Fourier Series Representation:

The complex exponential Fourier series representation of a periodic signal x(t) with fundamental period  $T_0$  is given by

$$x(t) = \sum_{k=-\infty}^{\infty} c_k e^{jk\omega_0 t} \qquad \omega_0 = \frac{2\pi}{T_0}$$
 (5.4)

where  $c_k$  are known as the complex Fourier coefficients and are given by

$$c_k = \frac{1}{T_0} \int_{T_0} x(t) e^{-jk\omega_0 t} dt$$
 (5.5)

where  $\int_{T_0}$  denotes the integral over any one period and 0 to  $T_0$  or  $-T_0/2$  to  $T_0/2$  is commonly used for the integration. Setting k=0 in Eq. (5.5), we have

$$c_0 = \frac{1}{T_0} \int_{T_0} x(t) dt \tag{5.6}$$

which indicates that  $c_0$  equals the average value of x(t) over a period.

When x(t) is real, then from Eq. (5.5) it follows that

$$c_{-k} = c_k^* \tag{5.7}$$

where the asterisk indicates the complex conjugate.

#### C. Trigonometric Fourier Series:

The trigonometric Fourier series representation of a periodic signal x(t) with fundamental period  $T_0$  is given by

$$x(t) = \frac{a_0}{2} + \sum_{k=1}^{\infty} (a_k \cos k \omega_0 t + b_k \sin k \omega_0 t) \qquad \omega_0 = \frac{2\pi}{T_0}$$
 (5.8)

where  $a_k$  and  $b_k$  are the Fourier coefficients given by

$$a_{k} = \frac{2}{T_{0}} \int_{T_{0}} x(t) \cos k \,\omega_{0} t \,dt \tag{5.9a}$$

$$b_k = \frac{2}{T_0} \int_{T_0} x(t) \sin k \omega_0 t \, dt \tag{5.9b}$$

The coefficients  $a_k$  and  $b_k$  and the complex Fourier coefficients  $c_k$  are related by (Prob. 5.3)

$$\frac{a_0}{2} = c_0 \qquad a_k = c_k + c_{-k} \qquad b_k = j(c_k - c_{-k}) \tag{5.10}$$

From Eq. (5.10) we obtain

$$c_k = \frac{1}{2}(a_k - jb_k)$$
  $c_{-k} = \frac{1}{2}(a_k + jb_k)$  (5.11)

When x(t) is real, then  $a_k$  and  $b_k$  are real and by Eq. (5.10) we have

$$a_k = 2 \operatorname{Re}[c_k]$$
  $b_k = -2 \operatorname{Im}[c_k]$  (5.12)

## Even and Odd Signals:

If a periodic signal x(t) is even, then  $b_k = 0$  and its Fourier series (5.8) contains only cosine terms:

$$x(t) = \frac{a_0}{2} + \sum_{k=1}^{\infty} a_k \cos k\omega_0 t \qquad \omega_0 = \frac{2\pi}{T_0}$$
 (5.13)

If x(t) is odd, then  $a_k = 0$  and its Fourier series contains only sine terms:

$$x(t) = \sum_{k=1}^{\infty} b_k \sin k\omega_0 t \qquad \omega_0 = \frac{2\pi}{T_0}$$
 (5.14)

#### D. Harmonic Form Fourier Series:

Another form of the Fourier series representation of a real periodic signal x(t) with fundamental period  $T_0$  is

$$x(t) = C_0 + \sum_{k=1}^{\infty} C_k \cos(k\omega_0 t - \theta_k)$$
  $\omega_0 = \frac{2\pi}{T_0}$  (5.15)

Equation (5.15) can be derived from Eq. (5.8) and is known as the harmonic form Fourier series of x(t). The term  $C_0$  is known as the dc component, and the term  $C_k \cos(k\omega_0 t - \theta_k)$  is referred to as the kth harmonic component of x(t). The first harmonic component  $C_1 \cos(\omega_0 t - \theta_1)$  is commonly called the fundamental component because it has the same fundamental period as x(t). The coefficients  $C_k$  and the angles  $\theta_k$  are called the harmonic amplitudes and phase angles, respectively, and they are related to the Fourier coefficients  $a_k$  and  $b_k$  by

$$C_0 = \frac{a_0}{2}$$
  $C_k = \sqrt{a_k^2 + b_k^2}$   $\theta_k = \tan^{-1} \frac{b_k}{a_k}$  (5.16)

For a real periodic signal x(t), the Fourier series in terms of complex exponentials as given in Eq. (5.4) is mathematically equivalent to either of the two forms in Eqs. (5.8) and (5.15). Although the latter two are common forms for Fourier series, the complex form in Eq. (5.4) is more general and usually more convenient, and we will use that form almost exclusively.

#### E. Convergence of Fourier Series:

It is known that a periodic signal x(t) has a Fourier series representation if it satisfies the following Dirichlet conditions:

1. x(t) is absolutely integrable over any period, that is,

$$\int_{T_0} |x(t)| \, dt < \infty \tag{5.17}$$

- 2. x(t) has a finite number of maxima and minima within any finite interval of t.
- 3. x(t) has a finite number of discontinuities within any finite interval of t, and each of these discontinuities is finite.

Note that the Dirichlet conditions are sufficient but not necessary conditions for the Fourier series representation (Prob. 5.8).

## F. Amplitude and Phase Spectra of a Periodic Signal:

Let the complex Fourier coefficients  $c_k$  in Eq. (5.4) be expressed as

$$c_k = |c_k| \, e^{j\phi_k} \tag{5.18}$$

A plot of  $|c_k|$  versus the angular frequency  $\omega$  is called the *amplitude spectrum* of the periodic signal x(t), and a plot of  $\phi_k$  versus  $\omega$  is called the *phase spectrum* of x(t). Since the index k assumes only integers, the amplitude and phase spectra are not continuous curves but appear only at the discrete frequencies  $k\omega_0$ . They are therefore referred to as discrete frequency spectra or line spectra.

For a real periodic signal x(t) we have  $c_{-k} = c_k^*$ . Thus,

$$|c_{-k}| = |c_k| \qquad \phi_{-k} = -\phi_k \tag{5.19}$$

Hence, the amplitude spectrum is an even function of  $\omega$ , and the phase spectrum is an odd function of  $\omega$  for a real periodic signal.

#### G. Power Content of a Periodic Signal:

In Chap. 1 (Prob. 1.18) we introduced the average power of a periodic signal x(t) over any period as

$$P = \frac{1}{T_0} \int_{T_0} |x(t)|^2 dt$$
 (5.20)

If x(t) is represented by the complex exponential Fourier series in Eq. (5.4), then it can be shown that (Prob. 5.14)

$$\frac{1}{T_0} \int_{T_0} |x(t)|^2 dt = \sum_{k=-\infty}^{\infty} |c_k|^2$$
 (5.21)

Equation (5.21) is called Parseval's identity (or Parseval's theorem) for the Fourier series.

#### 5.3 THE FOURIER TRANSFORM

#### A. From Fourier Series to Fourier Transform:

Let x(t) be a nonperiodic signal of finite duration, that is,

$$x(t) = 0 \qquad |t| > T_1$$

Such a signal is shown in Fig. 5-1(a). Let  $x_{T_0}(t)$  be a periodic signal formed by repeating x(t) with fundamental period  $T_0$  as shown in Fig. 5-1(b). If we let  $T_0 \to \infty$ , we have

$$\lim_{T_0 \to \infty} x_{T_0}(t) = x(t) \tag{5.22}$$

The complex exponential Fourier series of  $x_{T_0}(t)$  is given by

$$x_{T_0}(t) = \sum_{k = -\infty}^{\infty} c_k e^{jk\omega_0 t} \qquad \omega_0 = \frac{2\pi}{T_0}$$
 (5.23)

where

$$c_k = \frac{1}{T_0} \int_{-T_0/2}^{T_0/2} x_{T_0}(t) e^{-jk\omega_0 t} dt$$
 (5.24a)

Since  $x_{T_0}(t) = x(t)$  for  $|t| < T_0/2$  and also since x(t) = 0 outside this interval, Eq. (5.24a)

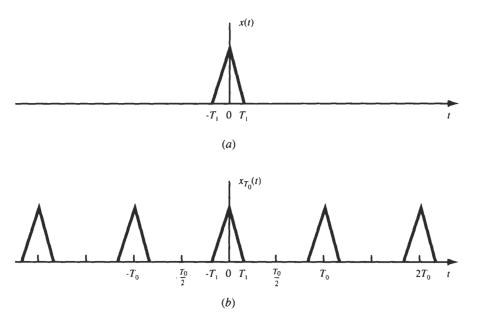


Fig. 5-1 (a) Nonperiodic signal x(t); (b) periodic signal formed by periodic extension of x(t).

can be rewritten as

$$c_k = \frac{1}{T_0} \int_{-T_0/2}^{T_0/2} x(t) e^{-jk\omega_0 t} dt = \frac{1}{T_0} \int_{-\infty}^{\infty} x(t) e^{-jk\omega_0 t} dt$$
 (5.24b)

Let us define  $X(\omega)$  as

$$X(\omega) = \int_{-\infty}^{\infty} x(t) e^{-j\omega t} dt$$
 (5.25)

Then from Eq. (5.24b) the complex Fourier coefficients  $c_k$  can be expressed as

$$c_k = \frac{1}{T_0} X(k\omega_0) \tag{5.26}$$

Substituting Eq. (5.26) into Eq. (5.23), we have

$$x_{T_0}(t) = \sum_{k=-\infty}^{\infty} \frac{1}{T_0} X(k\omega_0) e^{jk\omega_0 t}$$

$$x_{T_0}(t) = \frac{1}{2\pi} \sum_{k=-\infty}^{\infty} X(k\omega_0) e^{jk\omega_0 t} \omega_0$$
(5.27)

or

As  $T_0 \to \infty$ ,  $\omega_0 = 2\pi/T_0$  becomes infinitesimal ( $\omega_0 \to 0$ ). Thus, let  $\omega_0 = \Delta \omega$ . Then Eq. (5.27) becomes

$$x_{T_0}(t)|_{T_0 \to \infty} \to \frac{1}{2\pi} \sum_{k=-\infty}^{\infty} X(k \Delta \omega) e^{jk \Delta \omega t} \Delta \omega$$
 (5.28)

Therefore,

$$x(t) = \lim_{T_0 \to \infty} x_{T_0}(t) = \lim_{\Delta \omega \to 0} \frac{1}{2\pi} \sum_{k = -\infty}^{\infty} X(k \Delta \omega) e^{jk \Delta \omega t} \Delta \omega$$
 (5.29)

The sum on the right-hand side of Eq. (5.29) can be viewed as the area under the function  $X(\omega) e^{j\omega t}$ , as shown in Fig. 5-2. Therefore, we obtain

$$x(t) = \frac{1}{2\pi} \int_{-\infty}^{\infty} X(\omega) e^{j\omega t} d\omega \qquad (5.30)$$

which is the Fourier representation of a nonperiodic x(t).

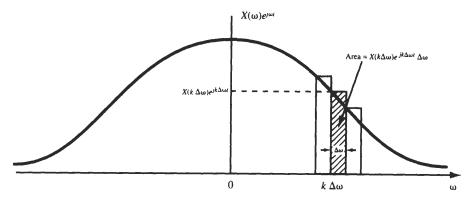


Fig. 5-2 Graphical interpretation of Eq. (5.29).

#### **B.** Fourier Transform Pair:

The function  $X(\omega)$  defined by Eq. (5.25) is called the *Fourier transform* of x(t), and Eq. (5.30) defines the *inverse Fourier transform* of  $X(\omega)$ . Symbolically they are denoted by

$$X(\omega) = \mathscr{F}\{x(t)\} = \int_{-\infty}^{\infty} x(t) e^{-j\omega t} dt$$
 (5.31)

$$x(t) = \mathcal{F}^{-1}\{X(\omega)\} = \frac{1}{2\pi} \int_{-\infty}^{\infty} X(\omega) e^{j\omega t} d\omega \qquad (5.32)$$

and we say that x(t) and  $X(\omega)$  form a Fourier transform pair denoted by

$$x(t) \longleftrightarrow X(\omega)$$
 (5.33)

#### C. Fourier Spectra:

The Fourier transform  $X(\omega)$  of x(t) is, in general, complex, and it can be expressed as

$$X(\omega) = |X(\omega)| e^{j\phi(\omega)} \tag{5.34}$$

By analogy with the terminology used for the complex Fourier coefficients of a periodic signal x(t), the Fourier transform  $X(\omega)$  of a nonperiodic signal x(t) is the frequency-domain specification of x(t) and is referred to as the spectrum (or Fourier spectrum) of x(t). The quantity  $|X(\omega)|$  is called the magnitude spectrum of x(t), and  $\phi(\omega)$  is called the phase spectrum of x(t).

If x(t) is a real signal, then from Eq. (5.31) we get

$$X(-\omega) = \int_{-\infty}^{\infty} x(t) e^{j\omega t} dt$$
 (5.35)

Then it follows that

$$X(-\omega) = X^*(\omega) \tag{5.36a}$$

and

$$|X(-\omega)| = |X(\omega)| \qquad \phi(-\omega) = -\phi(\omega) \tag{5.36b}$$

Hence, as in the case of periodic signals, the amplitude spectrum  $|X(\omega)|$  is an even function and the phase spectrum  $\phi(\omega)$  is an odd function of  $\omega$ .

## D. Convergence of Fourier Transforms:

Just as in the case of periodic signals, the sufficient conditions for the convergence of  $X(\omega)$  are the following (again referred to as the Dirichlet conditions):

1. x(t) is absolutely integrable, that is,

$$\int_{-\infty}^{\infty} |x(t)| \, dt < \infty \tag{5.37}$$

- 2. x(t) has a finite number of maxima and minima within any finite interval.
- 3. x(t) has a finite number of discontinuities within any finite interval, and each of these discontinuities is finite.

Although the above Dirichlet conditions guarantee the existence of the Fourier transform for a signal, if impulse functions are permitted in the transform, signals which do not satisfy these conditions can have Fourier transforms (Prob. 5.23).

## E. Connection between the Fourier Transform and the Laplace Transform:

Equation (5.31) defines the Fourier transform of x(t) as

$$X(\omega) = \int_{-\infty}^{\infty} x(t) e^{-j\omega t} dt$$
 (5.38)

The bilateral Laplace transform of x(t), as defined in Eq. (4.3), is given by

$$X(s) = \int_{-\infty}^{\infty} x(t) e^{-st} dt$$
 (5.39)

Comparing Eqs. (5.38) and (5.39), we see that the Fourier transform is a special case of the Laplace transform in which  $s = j\omega$ , that is,

$$X(s)|_{s=j\omega} = \mathscr{F}\{x(t)\}\tag{5.40}$$

Setting  $s = \sigma + j\omega$  in Eq. (5.39), we have

$$X(\sigma + j\omega) = \int_{-\infty}^{\infty} x(t) e^{-(\sigma + j\omega)t} dt = \int_{-\infty}^{\infty} \left[ x(t) e^{-\sigma t} \right] e^{-j\omega t} dt$$
$$X(\sigma + j\omega) = \mathcal{F}\{x(t) e^{-\sigma t}\}$$
(5.41)

which indicates that the bilateral Laplace transform of x(t) can be interpreted as the Fourier transform of  $x(t)e^{-\sigma t}$ .

Since the Laplace transform may be considered a generalization of the Fourier transform in which the frequency is generalized from  $j\omega$  to  $s = \sigma + j\omega$ , the complex variable s is often referred to as the *complex frequency*.

Note that since the integral in Eq. (5.39) is denoted by X(s), the integral in Eq. (5.38) may be denoted as  $X(j\omega)$ . Thus, in the remainder of this book both  $X(\omega)$  and  $X(j\omega)$  mean the same thing whenever we connect the Fourier transform with the Laplace transform. Because the Fourier transform is the Laplace transform with  $s = j\omega$ , it should not be assumed automatically that the Fourier transform of a signal x(t) is the Laplace transform with s replaced by  $j\omega$ . If x(t) is absolutely integrable, that is, if x(t) satisfies condition (5.37), the Fourier transform of x(t) can be obtained from the Laplace transform of x(t) with  $s = j\omega$ . This is not generally true of signals which are not absolutely integrable. The following examples illustrate the above statements.

#### **EXAMPLE 5.1.** Consider the unit impulse function $\delta(t)$ .

From Eq. (3.13) the Laplace transform of  $\delta(t)$  is

$$\mathcal{L}\{\delta(t)\} = 1 \qquad \text{all } s \tag{5.42}$$

By definitions (5.31) and (1.20) the Fourier transform of  $\delta(t)$  is

$$\mathscr{F}\{\delta(t)\} = \int_{-\infty}^{\infty} \delta(t) e^{-j\omega t} dt = 1$$
 (5.43)

Thus, the Laplace transform and the Fourier transform of  $\delta(t)$  are the same.

#### **EXAMPLE 5.2.** Consider the exponential signal

$$x(t) = e^{-at}u(t) \qquad a > 0$$

From Eq. (3.8) the Laplace transform of x(t) is given by

$$\mathscr{L}\lbrace x(t)\rbrace = X(s) = \frac{1}{s+a} \qquad \text{Re}(s) > -a \qquad (5.44)$$

By definition (5.31) the Fourier transform of x(t) is

$$\mathscr{F}\{x(t)\} = X(\omega) = \int_{-\infty}^{\infty} e^{-at} u(t) e^{-j\omega t} dt$$

$$= \int_{0^{+}}^{\infty} e^{-(a+j\omega)t} dt = \frac{1}{a+j\omega}$$
 (5.45)

Thus, comparing Eqs. (5.44) and (5.45), we have

$$X(\omega) = X(s)|_{s=j\omega} \tag{5.46}$$

Note that x(t) is absolutely integrable.

#### **EXAMPLE 5.3.** Consider the unit step function u(t).

From Eq. (3.14) the Laplace transform of u(t) is

$$\mathcal{L}\{u(t)\} = \frac{1}{s} \qquad \text{Re}(s) > 0 \tag{5.47}$$

The Fourier transform of u(t) is given by (Prob. 5.30)

$$\mathscr{F}\{u(t)\} = \pi \delta(\omega) + \frac{1}{j\omega}$$
 (5.48)

Thus, the Fourier transform of u(t) cannot be obtained from its Laplace transform. Note that the unit step function u(t) is not absolutely integrable.

#### 5.4 PROPERTIES OF THE CONTINUOUS-TIME FOURIER TRANSFORM

Basic properties of the Fourier transform are presented in the following. Many of these properties are similar to those of the Laplace transform (see Sec. 3.4).

## A. Linearity:

$$a_1 x_1(t) + a_2 x_2(t) \longleftrightarrow a_1 X_1(\omega) + a_2 X_2(\omega)$$
 (5.49)

#### B. Time Shifting:

$$x(t-t_0) \longleftrightarrow e^{-j\omega t_0} X(\omega) \tag{5.50}$$

Equation (5.50) shows that the effect of a shift in the time domain is simply to add a linear term  $-\omega t_0$  to the original phase spectrum  $\theta(\omega)$ . This is known as a *linear phase shift* of the Fourier transform  $X(\omega)$ .

#### C. Frequency Shifting:

$$e^{j\omega_0 t} x(t) \longleftrightarrow X(\omega - \omega_0)$$
 (5.51)

The multiplication of x(t) by a complex exponential signal  $e^{j\omega_0 t}$  is sometimes called complex modulation. Thus, Eq. (5.51) shows that complex modulation in the time domain corresponds to a shift of  $X(\omega)$  in the frequency domain. Note that the frequency-shifting property Eq. (5.51) is the dual of the time-shifting property Eq. (5.50).

## D. Time Scaling:

$$x(at) \longleftrightarrow \frac{1}{|a|} X\left(\frac{\omega}{a}\right)$$
 (5.52)

where a is a real constant. This property follows directly from the definition of the Fourier transform. Equation (5.52) indicates that scaling the time variable t by the factor a causes an inverse scaling of the frequency variable  $\omega$  by 1/a, as well as an amplitude scaling of  $X(\omega/a)$  by 1/|a|. Thus, the scaling property (5.52) implies that time compression of a signal (a > 1) results in its spectral expansion and that time expansion of the signal (a < 1) results in its spectral compression.

#### E. Time Reversal:

$$x(-t) \longleftrightarrow X(-\omega) \tag{5.53}$$

Thus, time reversal of x(t) produces a like reversal of the frequency axis for  $X(\omega)$ . Equation (5.53) is readily obtained by setting a = -1 in Eq. (5.52).

## F. Duality (or Symmetry):

$$X(t) \longleftrightarrow 2\pi x(-\omega) \tag{5.54}$$

The duality property of the Fourier transform has significant implications. This property allows us to obtain both of these dual Fourier transform pairs from one evaluation of Eq. (5.31) (Probs. 5.20 and 5.22).

#### G. Differentiation in the Time Domain:

$$\frac{dx(t)}{dt} \longleftrightarrow j\omega X(\omega) \tag{5.55}$$

Equation (5.55) shows that the effect of differentiation in the time domain is the multiplication of  $X(\omega)$  by  $j\omega$  in the frequency domain (Prob. 5.28).

#### H. Differentiation in the Frequency Domain:

$$(-jt)x(t) \longleftrightarrow \frac{dX(\omega)}{d\omega}$$
 (5.56)

Equation (5.56) is the dual property of Eq. (5.55).

#### I. Integration in the Time Domain:

$$\int_{-\infty}^{t} x(\tau) d\tau \longleftrightarrow \pi X(0) \,\delta(\omega) + \frac{1}{j\omega} X(\omega) \tag{5.57}$$

Since integration is the inverse of differentiation, Eq. (5.57) shows that the frequency-domain operation corresponding to time-domain integration is multiplication by  $1/j\omega$ , but an additional term is needed to account for a possible dc component in the integrator output. Hence, unless X(0) = 0, a dc component is produced by the integrator (Prob. 5.33).

#### J. Convolution:

$$x_1(t) * x_2(t) \longleftrightarrow X_1(\omega) X_2(\omega) \tag{5.58}$$

Equation (5.58) is referred to as the *time convolution theorem*, and it states that convolution in the time domain becomes multiplication in the frequency domain (Prob. 5.31). As in the case of the Laplace transform, this convolution property plays an important role in the study of continuous-time LTI systems (Sec. 5.5) and also forms the basis for our discussion of filtering (Sec. 5.6).

## K. Multiplication:

$$x_1(t)x_2(t) \longleftrightarrow \frac{1}{2\pi}X_1(\omega) * X_2(\omega)$$
 (5.59)

The multiplication property (5.59) is the dual property of Eq. (5.58) and is often referred to as the *frequency convolution theorem*. Thus, multiplication in the time domain becomes convolution in the frequency domain (Prob. 5.35).

#### L. Additional Properties:

If x(t) is real, let

$$x(t) = x_{e}(t) + x_{o}(t) \tag{5.60}$$

where  $x_e(t)$  and  $x_o(t)$  are the even and odd components of x(t), respectively. Let

$$x(t) \longleftrightarrow X(\omega) = A(\omega) + jB(\omega)$$

Then

$$X(-\omega) = X^*(\omega) \tag{5.61a}$$

$$x_e(t) \longleftrightarrow \text{Re}\{X(\omega)\} = A(\omega)$$
 (5.61b)

$$x_o(t) \longleftrightarrow j \operatorname{Im}\{X(\omega)\} = jB(\omega)$$
 (5.61c)

Equation (5.61a) is the necessary and sufficient condition for x(t) to be real (Prob. 5.39). Equations (5.61b) and (5.61c) show that the Fourier transform of an even signal is a real function of  $\omega$  and that the Fourier transform of an odd signal is a pure imaginary function of  $\omega$ .

#### M. Parseval's Relations:

$$\int_{-\infty}^{\infty} x_1(\lambda) X_2(\lambda) d\lambda = \int_{-\infty}^{\infty} X_1(\lambda) x_2(\lambda) d\lambda$$
 (5.62)

$$\int_{-\infty}^{\infty} x_1(t) x_2(t) dt = \frac{1}{2\pi} \int_{-\infty}^{\infty} X_1(\omega) X_2(-\omega) d\omega$$
 (5.63)

$$\int_{-\infty}^{\infty} |x(t)|^2 dt = \frac{1}{2\pi} \int_{-\infty}^{\infty} |X(\omega)|^2 d\omega \qquad (5.64)$$

Equation (5.64) is called *Parseval's identity* (or *Parseval's theorem*) for the Fourier transform. Note that the quantity on the left-hand side of Eq. (5.64) is the normalized energy content E of x(t) [Eq. (1.14)]. Parseval's identity says that this energy content E can be computed by integrating  $|X(\omega)|^2$  over all frequencies  $\omega$ . For this reason  $|X(\omega)|^2$  is often referred to as the *energy-density spectrum* of x(t), and Eq. (5.64) is also known as the *energy theorem*.

Table 5-1 contains a summary of the properties of the Fourier transform presented in this section. Some common signals and their Fourier transforms are given in Table 5-2.

Table 5-1. Properties of the Fourier Transform

Property	Signal	Fourier transform
	x(t)	$X(\omega)$
	$x_1(t)$	$X_{1}(\omega)$
	$x_2(t)$	$X_2(\omega)$
Linearity	$a_1 x_1(t) + a_2 x_2(t)$	$a_1X_1(\omega) + a_2X_2(\omega)$
Time shifting	$x(t-t_0)$	$e^{-j\omega t_0}X(\omega)$
Frequency shifting	$e^{j\omega_0 t}x(t)$	$X(\omega-\omega_0)$
Time scaling	x(at)	$\frac{1}{ a }X\left(\frac{\omega}{a}\right)$
Time reversal	x(-t)	$X(-\omega)$
Duality	X(t)	$2\pi x(-\omega)$
Time differentiation	$\frac{dx(t)}{dt}$	$j\omega X(\omega)$
Frequency differentiation	(-jt)x(t)	$\frac{dX(\omega)}{d\omega}$
Integration	$\int_{-\infty}^{t} x(\tau) d\tau$	$\pi X(0)\delta(\omega) + \frac{1}{j\omega}X(\omega)$
Convolution	$x_1(t) * x_2(t)$	$X_1(\omega)X_2(\omega)$
Multiplication	$x_1(t)x_2(t)$	$\frac{1}{2\pi}X_1(\omega)*X_2(\omega)$
Real signal	$x(t) = x_e(t) + x_o(t)$	$X(\omega) = A(\omega) + jB(\omega)$
		$X(-\omega) = X^*(\omega)$
Even component	$x_e(t)$	$\operatorname{Re}\{X(\omega)\} = A(\omega)$
Odd component	$x_o(t)$	$j \operatorname{Im}(X(\omega)) = jB(\omega)$
Parseval's relations		
$\int_{-\infty}^{\infty} x_{1}(x)$	$\lambda)X_2(\lambda)d\lambda = \int_{-\infty}^{\infty} X_1(\lambda)x$	$_{2}(\lambda)d\lambda$
$\int_{-\infty}^{\infty} x_{1}(t)x$	$Y_2(t) dt = \frac{1}{2\pi} \int_{-\infty}^{\infty} X_1(\omega) X$	$f_2(-\omega) d\omega$
$\int_{-\infty}^{\infty}  x(t) ^2 dt = \frac{1}{2\pi} \int_{-\infty}^{\infty}  X(\omega) ^2 d\omega$		

Table 5-2. Common Fourier Transforms Pairs

x(t)	$X(\omega)$	
$\delta(t)$	1	
$\delta(t-t_0)$	$e^{-j\omega t_0}$	
1	$2\pi\delta(\omega)$	
$e^{j\omega_0 t}$	$2\pi\delta(\omega-\omega_0)$	
$\cos \omega_0 t$	$\pi[\delta(\omega-\omega_0)+\delta(\omega+\omega_0)]$	
$\sin \omega_0 t$	$-j\pi[\delta(\omega-\omega_0)-\delta(\omega+\omega_0)]$	
u(t)	$\pi \delta(\omega) + \frac{1}{j\omega}$	
u(-t)	$\pi\delta(\omega)-rac{1}{j\omega}$	
$e^{-at}u(t), a>0$	$\frac{1}{j\omega + a}$	
$te^{-at}u(t), a>0$	$\frac{1}{\left(j\omega+a\right)^2}$	
$e^{-a t }, a>0$	$\frac{2a}{a^2+\omega^2}$	
$\frac{1}{a^2+t^2}$	$e^{-a \omega }$	
$e^{-at^2}, a>0$	$\sqrt{\frac{\pi}{a}} e^{-\omega^2/4a}$	
$p_a(t) = \begin{cases} 1 &  t  < a \\ 0 &  t  > a \end{cases}$	$2a\frac{\sin \omega a}{\omega a}$	
$\frac{\sin at}{\pi t}$	$p_a(\omega) = \begin{cases} 1 &  \omega  < a \\ 0 &  \omega  > a \end{cases}$	
sgn t	$\frac{2}{j\omega}$	
$\sum_{k=-\infty}^{\infty} \delta(t-kT)$	$\omega_0 \sum_{k=-\infty}^{\infty} \delta(\omega - k\omega_0),  \omega_0 = \frac{2\pi}{T}$	

## 5.5 THE FREQUENCY RESPONSE OF CONTINUOUS-TIME LTI SYSTEMS

## A. Frequency Response:

In Sec. 2.2 we showed that the output y(t) of a continuous-time LTI system equals the convolution of the input x(t) with the impulse response h(t); that is,

$$y(t) = x(t) * h(t)$$
 (5.65)

Applying the convolution property (5.58), we obtain

$$Y(\omega) = X(\omega)H(\omega) \tag{5.66}$$

where  $Y(\omega)$ ,  $X(\omega)$ , and  $H(\omega)$  are the Fourier transforms of y(t), x(t), and h(t), respectively. From Eq. (5.66) we have

$$H(\omega) = \frac{Y(\omega)}{X(\omega)} \tag{5.67}$$

The function  $H(\omega)$  is called the *frequency response* of the system. Relationships represented by Eqs. (5.65) and (5.66) are depicted in Fig. 5-3. Let

$$H(\omega) = |H(\omega)| e^{j\theta_H(\omega)} \tag{5.68}$$

Then  $|H(\omega)|$  is called the *magnitude response* of the system, and  $\theta_H(\omega)$  the *phase response* of the system.

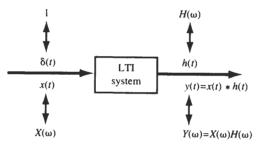


Fig. 5-3 Relationships between inputs and outputs in an LTI system.

Consider the complex exponential signal

$$x(t) = e^{j\omega_0 t} \tag{5.69}$$

with Fourier transform (Prob. 5.23)

$$X(\omega) = 2\pi\delta(\omega - \omega_0) \tag{5.70}$$

Then from Eqs. (5.66) and (1.26) we have

$$Y(\omega) = 2\pi H(\omega_0) \,\delta(\omega - \omega_0) \tag{5.71}$$

Taking the inverse Fourier transform of  $Y(\omega)$ , we obtain

$$y(t) = H(\omega_0) e^{j\omega_0 t}$$
 (5.72)

which indicates that the complex exponential signal  $e^{j\omega_0t}$  is an eigenfunction of the LTI system with corresponding eigenvalue  $H(\omega_0)$ , as previously observed in Chap. 2 (Sec. 2.4 and Prob. 2.17]. Furthermore, by the linearity property (5.49), if the input x(t) is periodic with the Fourier series

$$x(t) = \sum_{k=-\infty}^{\infty} c_k e^{jk\omega_0 t}$$
 (5.73)

then the corresponding output y(t) is also periodic with the Fourier series

$$y(t) = \sum_{k=-\infty}^{\infty} c_k H(k\omega_0) e^{jk\omega_0 t}$$
 (5.74)

If x(t) is not periodic, then from Eq. (5.30)

$$x(t) = \frac{1}{2\pi} \int_{-\infty}^{\infty} X(\omega) e^{j\omega t} d\omega \qquad (5.75)$$

and using Eq. (5.66), the corresponding output y(t) can be expressed as

$$y(t) = \frac{1}{2\pi} \int_{-\infty}^{\infty} H(\omega) X(\omega) e^{j\omega t} d\omega$$
 (5.76)

Thus, the behavior of a continuous-time LTI system in the frequency domain is completely characterized by its frequency response  $H(\omega)$ . Let

$$X(\omega) = |X(\omega)|e^{j\theta_X(\omega)} \qquad Y(\omega) = |Y(\omega)|e^{j\theta_Y(\omega)}$$
 (5.77)

Then from Eq. (5.66) we have

$$|Y(\omega)| = |X(\omega)||H(\omega)| \tag{5.78a}$$

$$\theta_{V}(\omega) = \theta_{V}(\omega) + \theta_{H}(\omega) \tag{5.78b}$$

Hence, the magnitude spectrum  $|X(\omega)|$  of the input is multiplied by the magnitude response  $|H(\omega)|$  of the system to determine the magnitude spectrum  $|Y(\omega)|$  of the output, and the phase response  $\theta_H(\omega)$  is added to the phase spectrum  $\theta_X(\omega)$  of the input to produce the phase spectrum  $\theta_Y(\omega)$  of the output. The magnitude response  $|H(\omega)|$  is sometimes referred to as the gain of the system.

#### **B.** Distortionless Transmission:

For distortionless transmission through an LTI system we require that the exact input signal shape be reproduced at the output although its amplitude may be different and it may be delayed in time. Therefore, if x(t) is the input signal, the required output is

$$y(t) = Kx(t - t_d) \tag{5.79}$$

where  $t_d$  is the time delay and K (>0) is a gain constant. This is illustrated in Figs. 5-4(a) and (b). Taking the Fourier transform of both sides of Eq. (5.79), we get

$$Y(\omega) = Ke^{-j\omega t_d}X(\omega) \tag{5.80}$$

Thus, from Eq. (5.66) we see that for distortionless transmission the system must have

$$H(\omega) = |H(\omega)|e^{j\theta_H(\omega)} = Ke^{-j\omega t_d}$$
 (5.81)

Thus,

$$|H(\omega)| = K \tag{5.82a}$$

$$\theta_H(\omega) = -j\omega t_d \tag{5.82b}$$

That is, the amplitude of  $H(\omega)$  must be constant over the entire frequency range, and the phase of  $H(\omega)$  must be linear with the frequency. This is illustrated in Figs. 5-4(c) and (d).

#### Amplitude Distortion and Phase Distortion:

When the amplitude spectrum  $|H(\omega)|$  of the system is not constant within the frequency band of interest, the frequency components of the input signal are transmitted with a different amount of gain or attenuation. This effect is called *amplitude distortion*. When the phase spectrum  $\theta_H(\omega)$  of the system is not linear with the frequency, the output

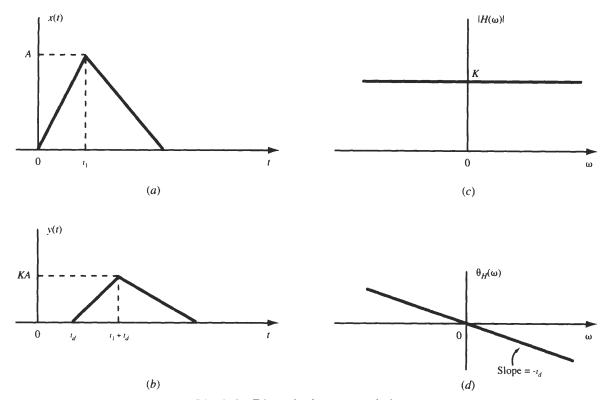


Fig. 5-4 Distortionless transmission.

signal has a different waveform than the input signal because of different delays in passing through the system for different frequency components of the input signal. This form of distortion is called *phase distortion*.

## C. LTI Systems Characterized by Differential Equations:

As discussed in Sec. 2.5, many continuous-time LTI systems of practical interest are described by linear constant-coefficient differential equations of the form

$$\sum_{k=0}^{N} a_k \frac{d^k y(t)}{dt^k} = \sum_{k=0}^{M} b_k \frac{d^k x(t)}{dt^k}$$
 (5.83)

with  $M \le N$ . Taking the Fourier transform of both sides of Eq. (5.83) and using the linearity property (5.49) and the time-differentiation property (5.55), we have

$$\sum_{k=0}^{N} a_k (j\omega)^k Y(\omega) = \sum_{k=0}^{M} b_k (j\omega)^k X(\omega)$$

$$Y(\omega) \sum_{k=0}^{N} a_k (j\omega)^k = X(\omega) \sum_{k=0}^{M} b_k (j\omega)^k$$
(5.84)

or

Thus, from Eq. (5.67)

$$H(\omega) = \frac{Y(\omega)}{X(\omega)} = \frac{\sum_{k=0}^{M} b_k (j\omega)^k}{\sum_{k=0}^{N} a_k (j\omega)^k}$$
(5.85)

which is a rational function of  $\omega$ . The result (5.85) is the same as the Laplace transform counterpart H(s) = Y(s)/X(s) with  $s = j\omega$  [Eq. (3.40)], that is,

$$H(\omega) = H(s)|_{s=j\omega} = H(j\omega)$$

#### 5.6 FILTERING

One of the most basic operations in any signal processing system is *filtering*. Filtering is the process by which the relative amplitudes of the frequency components in a signal are changed or perhaps some frequency components are suppressed. As we saw in the preceding section, for continuous-time LTI systems, the spectrum of the output is that of the input multiplied by the frequency response of the system. Therefore, an LTI system acts as a filter on the input signal. Here the word "filter" is used to denote a system that exhibits some sort of frequency-selective behavior.

## A. Ideal Frequency-Selective Filters:

An *ideal* frequency-selective filter is one that exactly passes signals at one set of frequencies and completely rejects the rest. The band of frequencies passed by the filter is referred to as the *pass band*, and the band of frequencies rejected by the filter is called the *stop band*.

The most common types of ideal frequency-selective filters are the following.

#### 1. Ideal Low-Pass Filter:

An ideal low-pass filter (LPF) is specified by

$$|H(\omega)| = \begin{cases} 1 & |\omega| < \omega_c \\ 0 & |\omega| > \omega_c \end{cases}$$
 (5.86)

which is shown in Fig. 5-5(a). The frequency  $\omega_c$  is called the *cutoff* frequency.

## 2. Ideal High-Pass Filter:

An ideal high-pass filter (HPF) is specified by

$$|H(\omega)| = \begin{cases} 0 & |\omega| < \omega_c \\ 1 & |\omega| > \omega_c \end{cases}$$
 (5.87)

which is shown in Fig. 5-5(b).

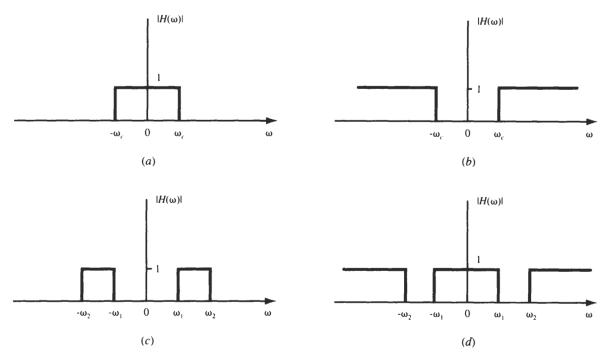


Fig. 5-5 Magnitude responses of ideal frequency-selective filters.

#### 3. Ideal Bandpass Filter:

An ideal bandpass filter (BPF) is specified by

$$|H(\omega)| = \begin{cases} 1 & \omega_1 < |\omega| < \omega_2 \\ 0 & \text{otherwise} \end{cases}$$
 (5.88)

which is shown in Fig. 5-5(c).

#### 4. Ideal Bandstop Filter:

An ideal bandstop filter (BSF) is specified by

$$|H(\omega)| = \begin{cases} 0 & \omega_1 < |\omega| < \omega_2 \\ 1 & \text{otherwise} \end{cases}$$
 (5.89)

which is shown in Fig. 5-5(d).

In the above discussion, we said nothing regarding the phase response of the filters. To avoid phase distortion in the filtering process, a filter should have a linear phase characteristic over the pass band of the filter, that is [Eq. (5.82b)],

$$\theta_H(\omega) = -\omega t_d \tag{5.90}$$

where  $t_d$  is a constant.

Note that all ideal frequency-selective filters are noncausal systems.

## **B.** Nonideal Frequency-Selective Filters:

As an example of a simple continuous-time causal frequency-selective filter, we consider the RC filter shown in Fig. 5-6(a). The output y(t) and the input x(t) are related by (Prob. 1.32)

$$RC\frac{dy(t)}{dt} + y(t) = x(t)$$

Taking the Fourier transforms of both sides of the above equation, the frequency response  $H(\omega)$  of the RC filter is given by

$$H(\omega) = \frac{Y(\omega)}{X(\omega)} = \frac{1}{1 + j\omega RC} = \frac{1}{1 + j\omega/\omega_0}$$
 (5.91)

where  $\omega_0 = 1/RC$ . Thus, the amplitude response  $|H(\omega)|$  and phase response  $\theta_H(\omega)$  are given by

$$|H(\omega)| = \frac{1}{|1 + j\omega/\omega_0|} = \frac{1}{\left[1 + (\omega/\omega_0)^2\right]^{1/2}}$$
 (5.92)

$$\theta_H(\omega) = -\tan^{-1}\frac{\omega}{\omega_0} \tag{5.93}$$

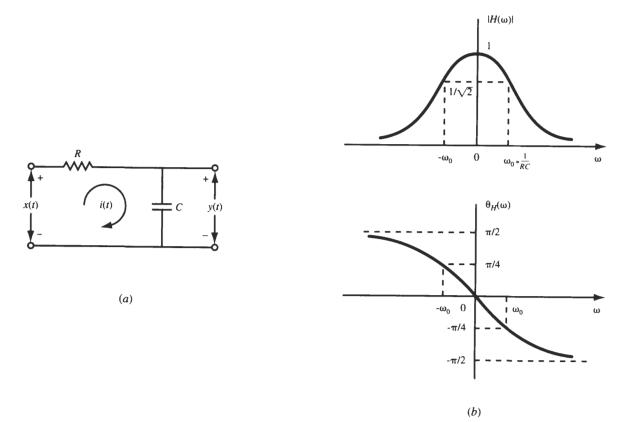


Fig. 5-6 RC filter and its frequency response.

which are plotted in Fig. 5-6(b). From Fig. 5-6(b) we see that the RC network in Fig. 5-6(a) performs as a low-pass filter.

#### 5.7 BANDWIDTH

#### A. Filter (or System) Bandwidth:

One important concept in system analysis is the *bandwidth* of an LTI system. There are many different definitions of system bandwidth.

#### 1. Absolute Bandwidth:

The bandwidth  $W_B$  of an ideal low-pass filter equals its cutoff frequency; that is,  $W_B = \omega_c$  [Fig. 5-5(a)]. In this case  $W_B$  is called the absolute bandwidth. The absolute bandwidth of an ideal bandpass filter is given by  $W_B = \omega_2 - \omega_1$  [Fig. 5-5(c)]. A bandpass filter is called narrowband if  $W_B \ll \omega_0$ , where  $\omega_0 = \frac{1}{2}(\omega_1 + \omega_2)$  is the center frequency of the filter. No bandwidth is defined for a high-pass or a bandstop filter.

## 2. 3-dB (or Half-Power) Bandwidth:

For causal or practical filters, a common definition of filter (or system) bandwidth is the 3-dB bandwidth  $W_{3 \text{ dB}}$ . In the case of a low-pass filter, such as the RC filter described by Eq. (5.92) or in Fig. 5-6(b),  $W_{3 \text{ dB}}$  is defined as the positive frequency at which the amplitude spectrum  $|H(\omega)|$  drops to a value equal to  $|H(0)|/\sqrt{2}$ , as illustrated in Fig. 5-7(a). Note that |H(0)| is the peak value of  $H(\omega)$  for the low-pass RC filter. The 3-dB bandwidth is also known as the half-power bandwidth because a voltage or current attenuation of 3 dB is equivalent to a power attenuation by a factor of 2. In the case of a bandpass filter,  $W_{3 \text{ dB}}$  is defined as the difference between the frequencies at which  $|H(\omega)|$  drops to a value equal to  $1/\sqrt{2}$  times the peak value  $|H(\omega_m)|$  as illustrated in Fig. 5-7(b). This definition of  $W_{3 \text{ dB}}$  is useful for systems with unimodal amplitude response (in the positive frequency range) and is a widely accepted criterion for measuring a system's bandwidth, but it may become ambiguous and nonunique with systems having multiple peak amplitude responses.

Note that each of the preceding bandwidth definitions is defined along the positive frequency axis only and always defines positive frequency, or one-sided, bandwidth only.

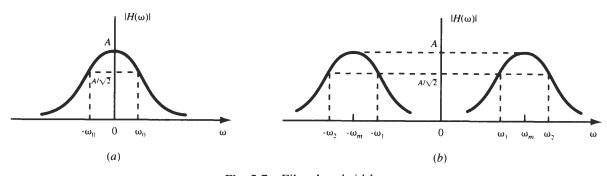


Fig. 5-7 Filter bandwidth.

## B. Signal Bandwidth:

The bandwidth of a signal can be defined as the range of positive frequencies in which "most" of the energy or power lies. This definition is rather ambiguous and is subject to various conventions (Probs. 5.57 and 5.76).

#### 3-dB Bandwidth:

The bandwidth of a signal x(t) can also be defined on a similar basis as a filter bandwidth such as the 3-dB bandwidth, using the magnitude spectrum  $|X(\omega)|$  of the signal. Indeed, if we replace  $|H(\omega)|$  by  $|X(\omega)|$  in Figs. 5-5(a) to (c), we have frequency-domain plots of low-pass, high-pass, and bandpass signals.

## Band-Limited Signal:

A signal x(t) is called a band-limited signal if

$$|X(\omega)| = 0 \qquad |\omega| > \omega_M \tag{5.94}$$

Thus, for a band-limited signal, it is natural to define  $\omega_M$  as the bandwidth.

## **Solved Problems**

#### **FOURIER SERIES**

**5.1.** We call a set of signals  $\{\Psi_n(t)\}$  orthogonal on an interval (a, b) if any two signals  $\Psi_m(t)$  and  $\Psi_k(t)$  in the set satisfy the condition

$$\int_{a}^{b} \Psi_{m}(t) \Psi_{k}^{*}(t) dt = \begin{cases} 0 & m \neq k \\ \alpha & m = k \end{cases}$$
 (5.95)

where \* denotes the complex conjugate and  $\alpha \neq 0$ . Show that the set of complex exponentials  $\{e^{jk\omega_0t}: k=0, \pm 1, \pm 2, \ldots\}$  is orthogonal on any interval over a period  $T_0$ , where  $T_0=2\pi/\omega_0$ .

For any  $t_0$  we have

$$\int_{t_0}^{t_0+T_0} e^{jm\omega_0 t} dt = \frac{1}{jm\omega_0} e^{jm\omega_0 t} \Big|_{t_0}^{t_0+T_0} = \frac{1}{jm\omega_0} \left( e^{jm\omega_0 (t_0+T_0)} - e^{jm\omega_0 t_0} \right)$$

$$= \frac{1}{jm\omega_0} e^{jm\omega_0 t_0} \left( e^{jm2\pi} - 1 \right) = 0 \qquad m \neq 0$$
(5.96)

since  $e^{jm2\pi} = 1$ . When m = 0, we have  $e^{jm\omega_0 t}|_{m=0} = 1$  and

$$\int_{t_0}^{t_0+T_0} e^{jm\omega_0 t} dt = \int_{t_0}^{t_0+T_0} dt = T_0$$
 (5.97)

Thus, from Eqs. (5.96) and (5.97) we conclude that

$$\int_{t_0}^{t_0+T_0} e^{jm\omega_0 t} (e^{jk\omega_0 t})^* dt = \int_{t_0}^{t_0+T_0} e^{j(m-k)\omega_0 t} dt = \begin{cases} 0 & m \neq k \\ T_0 & m = k \end{cases}$$
 (5.98)

which shows that the set  $\{e^{jk\omega_0t}: k=0,\pm 1,\pm 2,...\}$  is orthogonal on any interval over a period  $T_0$ .

**5.2.** Using the orthogonality condition (5.98), derive Eq. (5.5) for the complex Fourier coefficients.

From Eq. (5.4)

$$x(t) = \sum_{k=-\infty}^{\infty} c_k e^{jk\omega_0 t} \qquad \omega_0 = \frac{2\pi}{T_0}$$

Multiplying both sides of this equation by  $e^{-jm\omega_0 t}$  and integrating the result from  $t_0$  to  $(t_0 + T_0)$ , we obtain

$$\int_{t_0}^{t_0+T_0} x(t) e^{-jm\omega_0 t} dt = \int_{t_0}^{t_0+T_0} \left( \sum_{k=-\infty}^{\infty} c_k e^{jk\omega_0 t} \right) e^{-jm\omega_0 t} dt$$

$$= \sum_{k=-\infty}^{\infty} c_k \int_{t_0}^{t_0+T_0} e^{j(k-m)\omega_0 t} dt$$
(5.99)

Then by Eq. (5.98) Eq. (5.99) reduces to

$$\int_{t_0}^{t_0+T_0} x(t)e^{-jm\omega_0 t} dt = c_m T_0$$
 (5.100)

Changing index m to k, we obtain Eq. (5.5), that is,

$$c_k = \frac{1}{T_0} \int_{t_0}^{t_0 + T_0} x(t) e^{-jk\omega_0 t} dt$$
 (5.101)

We shall mostly use the following two special cases for Eq. (5.101):  $t_0 = 0$  and  $t_0 = -T_0/2$ , respectively. That is,

$$c_k = \frac{1}{T_0} \int_0^{T_0} x(t) e^{-jk\omega_0 t} dt$$
 (5.102a)

$$c_k = \frac{1}{T_0} \int_{-T_0/2}^{T_0/2} x(t) e^{-jk\omega_0 t} dt$$
 (5.102b)

5.3. Derive the trigonometric Fourier series Eq. (5.8) from the complex exponential Fourier series Eq. (5.4).

Rearranging the summation in Eq. (5.4) as

$$x(t) = \sum_{k=-\infty}^{\infty} c_k e^{jk\omega_0 t} = c_0 + \sum_{k=1}^{\infty} \left( c_k e^{jk\omega_0 t} + c_{-k} e^{-jk\omega_0 t} \right)$$

and using Euler's formulas

$$e^{\pm jk\omega_0 t} = \cos k\omega_0 t \pm j \sin k\omega_0 t$$

we have

$$x(t) = c_0 + \sum_{k=1}^{\infty} \left[ (c_k + c_{-k}) \cos k \omega_0 t + j(c_k - c_{-k}) \sin k \omega_0 t \right]$$
 (5.103)

Setting

$$c_0 = \frac{a_0}{2}$$
  $c_k + c_{-k} = a_k$   $j(c_k - c_{-k}) = b_k$  (5.104)

Eq. (5.103) becomes

$$x(t) = \frac{a_0}{2} + \sum_{k=1}^{\infty} (a_k \cos k \omega_0 t + b_k \sin k \omega_0 t)$$

- **5.4.** Determine the complex exponential Fourier series representation for each of the following signals:
  - (a)  $x(t) = \cos \omega_0 t$
  - (b)  $x(t) = \sin \omega_0 t$
  - $(c) \quad x(t) = \cos\left(2t + \frac{\pi}{4}\right)$
  - (d)  $x(t) = \cos 4t + \sin 6t$
  - (e)  $x(t) = \sin^2 t$
  - (a) Rather than using Eq. (5.5) to evaluate the complex Fourier coefficients  $c_k$  using Euler's formula, we get

$$\cos \omega_0 t = \frac{1}{2} \left( e^{j\omega_0 t} + e^{-j\omega_0 t} \right) = \frac{1}{2} e^{-j\omega_0 t} + \frac{1}{2} e^{j\omega_0 t} = \sum_{k=-\infty}^{\infty} c_k e^{jk\omega_0 t}$$

Thus, the complex Fourier coefficients for  $\cos \omega_0 t$  are

$$c_1 = \frac{1}{2}$$
  $c_{-1} = \frac{1}{2}$   $c_k = 0, |k| \neq 1$ 

(b) In a similar fashion we have

$$\sin \omega_0 t = \frac{1}{2j} \left( e^{j\omega_0 t} - e^{-j\omega_0 t} \right) = -\frac{1}{2j} e^{-j\omega_0 t} + \frac{1}{2j} e^{j\omega_0 t} = \sum_{k=-\infty}^{\infty} c_k e^{jk\omega_0 t}$$

Thus, the complex Fourier coefficients for  $\sin \omega_0 t$  are

$$c_1 = \frac{1}{2j}$$
  $c_{-1} = -\frac{1}{2j}$   $c_k = 0, |k| \neq 1$ 

(c) The fundamental angular frequency  $\omega_0$  of x(t) is 2. Thus,

$$x(t) = \cos\left(2t + \frac{\pi}{4}\right) = \sum_{k = -\infty}^{\infty} c_k e^{jk\omega_0 t} = \sum_{k = -\infty}^{\infty} c_k e^{j2kt}$$
Now
$$x(t) = \cos\left(2t + \frac{\pi}{4}\right) = \frac{1}{2} \left(e^{j(2t + \pi/4)} + e^{-j(2t + \pi/4)}\right)$$

$$= \frac{1}{2} e^{-j\pi/4} e^{-j2t} + \frac{1}{2} e^{j\pi/4} e^{j2t} = \sum_{k = -\infty}^{\infty} c_k e^{j2kt}$$

Thus, the complex Fourier coefficients for  $cos(2t + \pi/4)$  are

$$c_{1} = \frac{1}{2}e^{j\pi/4} = \frac{1}{2}\frac{1+j}{\sqrt{2}} = \frac{\sqrt{2}}{4}(1+j)$$

$$c_{-1} = \frac{1}{2}e^{-j\pi/4} = \frac{1}{2}\frac{1-j}{\sqrt{2}} = \frac{\sqrt{2}}{4}(1-j)$$

$$c_{+} = 0 \qquad |k| \neq 1$$

(d) By the result from Prob. 1.14 the fundamental period  $T_0$  of x(t) is  $\pi$  and  $\omega_0 = 2\pi/T_0 = 2$ . Thus.

$$x(t) = \cos 4t + \sin 6t = \sum_{k=-\infty}^{\infty} c_k e^{jk\omega_0 t} = \sum_{k=-\infty}^{\infty} c_k e^{j2kt}$$

Again using Euler's formula, we have

$$x(t) = \cos 4t + \sin 6t = \frac{1}{2} (e^{j4t} + e^{-j4t}) + \frac{1}{2j} (e^{j6t} - e^{-j6t})$$
$$= -\frac{1}{2j} e^{-j6t} + \frac{1}{2} e^{-j4t} + \frac{1}{2} e^{j4t} + \frac{1}{2j} e^{j6t} = \sum_{k=-\infty}^{\infty} c_k e^{j2kt}$$

Thus, the complex Fourier coefficients for  $\cos 4t + \sin 6t$  are

$$c_{-3} = -\frac{1}{2i}$$
  $c_{-2} = \frac{1}{2}$   $c_{2} = \frac{1}{2}$   $c_{3} = \frac{1}{2i}$ 

and all other  $c_k = 0$ .

(e) From Prob. 1.16(e) the fundamental period  $T_0$  of x(t) is  $\pi$  and  $\omega_0 = 2\pi/T_0 = 2$ . Thus,

$$x(t) = \sin^2 t = \sum_{k=-\infty}^{\infty} c_k e^{jk\omega_0 t} = \sum_{k=-\infty}^{\infty} c_k e^{j2kt}$$

Again using Euler's formula, we get

$$x(t) = \sin^2 t = \left(\frac{e^{jt} - e^{-jt}}{2j}\right)^2 = -\frac{1}{4}(e^{j2t} - 2 + e^{-j2t})$$
$$= -\frac{1}{4}e^{-j2t} + \frac{1}{2} - \frac{1}{4}e^{j2t} = \sum_{k=-\infty}^{\infty} c_k e^{j2kt}$$

Thus, the complex Fourier coefficients for  $\sin^2 t$  are

$$c_{-1} = -\frac{1}{4}$$
  $c_0 = \frac{1}{2}$   $c_1 = -\frac{1}{4}$ 

and all other  $c_k = 0$ .

- 5.5. Consider the periodic square wave x(t) shown in Fig. 5-8.
  - (a) Determine the complex exponential Fourier series of x(t).
  - (b) Determine the trigonometric Fourier series of x(t).

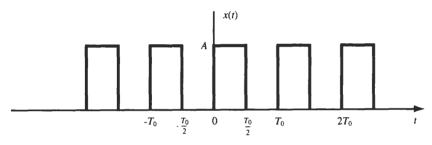


Fig. 5-8

(a) Let

$$x(t) = \sum_{k=-\infty}^{\infty} c_k e^{jk\omega_0 t} \qquad \omega_0 = \frac{2\pi}{T_0}$$

Using Eq. (5.102a), we have

$$c_{k} = \frac{1}{T_{0}} \int_{0}^{T_{0}} x(t) e^{-jk\omega_{0}t} dt = \frac{1}{T_{0}} \int_{0}^{T_{0}/2} A e^{-jk\omega_{0}t} dt$$

$$= \frac{A}{-jk\omega_{0}T_{0}} e^{-jk\omega_{0}t} \Big|_{0}^{T_{0}/2} = \frac{A}{-jk\omega_{0}T_{0}} (e^{-jk\omega_{0}T_{0}/2} - 1)$$

$$= \frac{A}{jk2\pi} (1 - e^{-jk\pi}) = \frac{A}{jk2\pi} \left[ 1 - (-1)^{k} \right]$$

since  $\omega_0 T_0 = 2\pi$  and  $e^{-jk\pi} = (-1)^k$ . Thus,

$$c_k = 0 k = 2m \neq 0$$

$$c_k = \frac{A}{jk\pi} k = 2m + 1$$

$$c_0 = \frac{1}{T_0} \int_0^{T_0} x(t) dt = \frac{1}{T_0} \int_0^{T_0/2} A dt = \frac{A}{2}$$

Hence,

$$c_0 = \frac{A}{2}$$
  $c_{2m} = 0$   $c_{2m+1} = \frac{A}{i(2m+1)\pi}$  (5.105)

and we obtain

$$x(t) = \frac{A}{2} + \frac{A}{j\pi} \sum_{m=-\infty}^{\infty} \frac{1}{2m+1} e^{j(2m+1)\omega_0 t}$$
 (5.106)

(b) From Eqs. (5.105), (5.10), and (5.12) we have

$$\frac{a_0}{2} = c_0 = \frac{A}{2} \qquad a_{2m} = b_{2m} = 0, \ m \neq 0$$

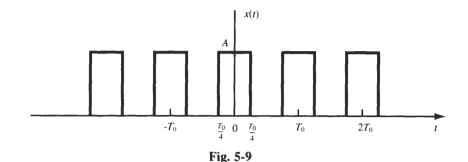
$$a_{2m+1} = 2\operatorname{Re}[c_{2m+1}] = 0 \qquad b_{2m+1} = -2\operatorname{Im}[c_{2m+1}] = \frac{2A}{(2m+1)\pi}$$

Substituting these values in Eq. (5.8), we get

$$x(t) = \frac{A}{2} + \frac{2A}{\pi} \sum_{m=0}^{\infty} \frac{1}{2m+1} \sin(2m+1)\omega_0 t$$

$$= \frac{A}{2} + \frac{2A}{\pi} \left( \sin \omega_0 t + \frac{1}{3} \sin 3\omega_0 t + \frac{1}{5} \sin 5\omega_0 t + \cdots \right)$$
 (5.107)

- **5.6.** Consider the periodic square wave x(t) shown in Fig. 5-9.
  - (a) Determine the complex exponential Fourier series of x(t).
  - (b) Determine the trigonometric Fourier series of x(t).



(a) Let

$$x(t) = \sum_{k=-\infty}^{\infty} c_k e^{jk\omega_0 t} \qquad \omega_0 = \frac{2\pi}{T_0}$$

Using Eq. (5.102b), we have

$$c_k = \frac{1}{T_0} \int_{-T_0/2}^{T_0/2} x(t) e^{-jk\omega_0 t} dt = \frac{1}{T_0} \int_{-T_0/4}^{T_0/4} A e^{-jk\omega_0 t} dt$$

$$= \frac{A}{-jk\omega_0 T_0} \left( e^{-jk\omega_0 T_0/4} - e^{jk\omega_0 T_0/4} \right)$$

$$= \frac{A}{-jk2\pi} \left( e^{-jk\pi/2} - e^{jk\pi/2} \right) = \frac{A}{k\pi} \sin\left(\frac{k\pi}{2}\right)$$

Thus,

$$c_k = 0 k = 2m \neq 0$$

$$c_k = (-1)^m \frac{A}{k\pi} k = 2m + 1$$

$$c_0 = \frac{1}{T_0} \int_0^{T_0} x(t) dt = \frac{1}{T_0} \int_0^{T_0/2} A dt = \frac{A}{2}$$

Hence,

$$c_0 = \frac{A}{2}$$
  $c_{2m} = 0, m \neq 0$   $c_{2m+1} = (-1)^m \frac{A}{(2m+1)\pi}$  (5.108)

and we obtain

$$x(t) = \frac{A}{2} + \frac{A}{\pi} \sum_{m=-\infty}^{\infty} \frac{(-1)^m}{2m+1} e^{j(2m+1)\omega_0 t}$$
 (5.109)

(b) From Eqs. (5.108), (5.10), and (5.12) we have

$$\frac{a_0}{2} = c_0 = \frac{A}{2} \qquad a_{2m} = 2\operatorname{Re}[c_{2m}] = 0, \ m \neq 0$$

$$a_{2m+1} = 2\operatorname{Re}[c_{2m+1}] = (-1)^m \frac{2A}{(2m+1)\pi} \qquad b_k = -2\operatorname{Im}[c_k] = 0$$

Substituting these values into Eq. (5.8), we obtain

$$x(t) = \frac{A}{2} + \frac{2A}{\pi} \sum_{m=0}^{\infty} \frac{(-1)^m}{2m+1} \cos(2m+1)\omega_0 t$$
  
=  $\frac{A}{2} + \frac{2A}{\pi} \left(\cos \omega_0 t - \frac{1}{3}\cos 3\omega_0 t + \frac{1}{5}\cos 5\omega_0 t - \cdots\right)$  (5.110)

Note that x(t) is even; thus, x(t) contains only a dc term and cosine terms. Note also that x(t) in Fig. 5-9 can be obtained by shifting x(t) in Fig. 5-8 to the left by  $T_0/4$ .

- 5.7. Consider the periodic square wave x(t) shown in Fig. 5-10.
  - (a) Determine the complex exponential Fourier series of x(t).
  - (b) Determine the trigonometric Fourier series of x(t).

Note that x(t) can be expressed as

$$x(t) = x_1(t) - A$$

where  $x_1(t)$  is shown in Fig. 5-11. Now comparing Fig. 5-11 and Fig. 5-8 in Prob. 5.5, we see that  $x_1(t)$  is the same square wave of x(t) in Fig. 5-8 except that A becomes 2A.

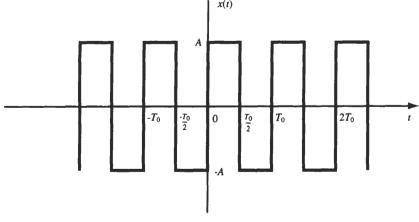


Fig. 5-10

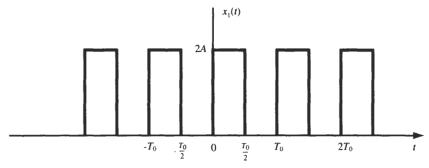


Fig. 5-11

(a) Replacing A by 2A in Eq. (5.106), we have

$$x_1(t) = A + \frac{2A}{j\pi} \sum_{m=-\infty}^{\infty} \frac{1}{2m+1} e^{j(2m+1)\omega_0 t}$$

Thus,

$$x(t) = x_1(t) - A = \frac{2A}{j\pi} \sum_{m=-\infty}^{\infty} \frac{1}{2m+1} e^{j(2m+1)\omega_0 t}$$
 (5.111)

(b) Similarly, replacing A by 2A in Eq. (5.107), we have

$$x_1(t) = A + \frac{4A}{\pi} \sum_{m=0}^{\infty} \frac{1}{2m+1} \sin(2m+1)\omega_0 t$$

Thus,

$$x(t) = \frac{4A}{\pi} \sum_{m=0}^{\infty} \frac{1}{2m+1} \sin(2m+1)\omega_0 t$$
  
=  $\frac{4A}{\pi} \left( \sin \omega_0 t + \frac{1}{3} \sin 3\omega_0 t + \frac{1}{5} \sin 5\omega_0 t + \cdots \right)$  (5.112)

Note that x(t) is odd; thus, x(t) contains only sine terms.

**5.8.** Consider the periodic impulse train  $\delta_{T_0}(t)$  shown in Fig. 5-12 and defined by

$$\delta_{T_0}(t) = \sum_{k=-\infty}^{\infty} \delta(t - kT_0)$$
 (5.113)

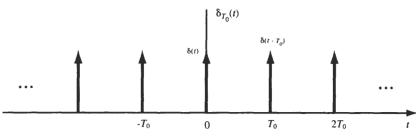


Fig. 5-12

- (a) Determine the complex exponential Fourier series of  $\delta_{T_0}(t)$ .
- (b) Determine the trigonometric Fourier series of  $\delta_{T_0}(t)$ .
- (a) Let

$$\delta_{T_0}(t) = \sum_{k=-\infty}^{\infty} c_k e^{jk\omega_0 t} \qquad \omega_0 = \frac{2\pi}{T_0}$$

Since  $\delta(t)$  is involved, we use Eq. (5.102b) to determine the Fourier coefficients and we obtain

$$c_k = \frac{1}{T_0} \int_{-T_0/2}^{T_0/2} \delta(t) e^{-jk\omega_0 t} dt = \frac{1}{T_0}$$
 (5.114)

Hence, we get

$$\delta_{T_0}(t) = \sum_{k=-\infty}^{\infty} \delta(t - kT_0) = \frac{1}{T_0} \sum_{k=-\infty}^{\infty} e^{jk\omega_0 t} \qquad \omega_0 = \frac{2\pi}{T_0}$$
 (5.115)

(b) Let

$$\delta_{T_0}(t) = \frac{a_0}{2} + \sum_{k=1}^{\infty} (a_k \cos k \omega_0 t + b_k \sin k \omega_0 t)$$
  $\omega_0 = \frac{2\pi}{T_0}$ 

Since  $\delta_{T_0}(t)$  is even,  $b_k = 0$ , and by Eq. (5.9a),  $a_k$  are given by

$$a_k = \frac{2}{T_0} \int_{-T_0/2}^{T_0/2} \delta(t) \cos k \,\omega_0 t \, dt = \frac{2}{T_0}$$
 (5.116)

Thus, we get

$$\delta_{T_0}(t) = \frac{1}{T_0} + \frac{2}{T_0} \sum_{k=1}^{\infty} \cos k \omega_0 t \qquad \omega_0 = \frac{2\pi}{T_0}$$
 (5.117)

**5.9.** Consider the triangular wave x(t) shown in Fig. 5-13(a). Using the differentiation technique, find (a) the complex exponential Fourier series of x(t), and (b) the trigonometric Fourier series of x(t).

The derivative x'(t) of the triangular wave x(t) is a square wave as shown in Fig. 5-13(b).

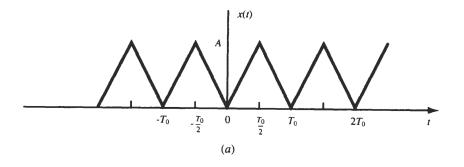
(a) Let

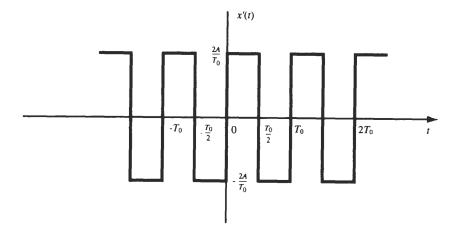
$$x(t) = \sum_{k=-\infty}^{\infty} c_k e^{jk\omega_0 t} \qquad \omega_0 = \frac{2\pi}{T_0}$$
 (5.118)

Differentiating Eq. (5.118), we obtain

$$x'(t) = \sum_{k=-\infty}^{\infty} jk\omega_0 c_k e^{jk\omega_0 t}$$
 (5.119)

Equation (5.119) shows that the complex Fourier coefficients of x'(t) equal  $jk\omega_0c_k$ . Thus, we can find  $c_k$  ( $k \neq 0$ ) if the Fourier coefficients of x'(t) are known. The term  $c_0$  cannot be determined by Eq. (5.119) and must be evaluated directly in terms of x(t) with Eq. (5.6).





(b) **Fig. 5-13** 

Comparing Fig. 5-13(b) and Fig. 5-10, we see that x'(t) in Fig. 5-13(b) is the same as x(t) in Fig. 5-10 with A replaced by  $2A/T_0$ . Hence, from Eq. (5.111), replacing A by  $2A/T_0$ , we have

$$x'(t) = \frac{4A}{j\pi T_0} \sum_{m=-\infty}^{\infty} \frac{1}{2m+1} e^{j(2m+1)\omega_0 t}$$
 (5.120)

Equating Eqs. (5.119) and (5.120), we have

$$c_k = 0 \qquad k = 2m \neq 0$$
 
$$jk\omega_0 c_k = \frac{4A}{j\pi kT_0} \qquad \text{or} \qquad c_k = -\frac{2A}{\pi^2 k^2} \qquad k = 2m + 1$$

From Fig. 5-13(a) and Eq. (5.6) we have

$$c_0 = \frac{1}{T_0} \int_0^{T_0} x(t) dt = \frac{A}{2}$$

Substituting these values into Eq. (5.118), we obtain

$$x(t) = \frac{A}{2} - \frac{2A}{\pi^2} \sum_{m = -\infty}^{\infty} \frac{1}{(2m+1)^2} e^{j(2m+1)\omega_0 t}$$
 (5.121)

(b) In a similar fashion, differentiating Eq. (5.8), we obtain

$$x'(t) = \sum_{k=1}^{\infty} k \omega_0 (b_k \cos k \omega_0 t - a_k \sin k \omega_0 t)$$
 (5.122)

Equation (5.122) shows that the Fourier cosine coefficients of x'(t) equal  $n\omega_0 b_k$  and that the sine coefficients equal  $-n\omega_0 a_k$ . Hence, from Eq. (5.112), replacing A by  $2A/T_0$ , we have

$$x'(t) = \frac{8A}{\pi T_0} \sum_{m=0}^{\infty} \frac{1}{2m+1} \sin(2m+1)\omega_0 t$$
 (5.123)

Equating Eqs. (5.122) and (5.123), we have

$$b_k = 0 a_k = 0 k = 2m \neq 0$$

$$-k\omega_0 a_k = \frac{8A}{\pi kT_0} \text{or} a_k = -\frac{4A}{\pi^2 k^2} k = 2m + 1$$

From Eqs. (5.6) and (5.10) and Fig. 5-13(a) we have

$$\frac{a_0}{2} = c_0 = \frac{1}{T_0} \int_0^{T_0} x(t) dt = \frac{A}{2}$$

Substituting these values into Eq. (5.8), we get

$$x(t) = \frac{A}{2} - \frac{4A}{\pi^2} \sum_{m=0}^{\infty} \frac{1}{(2m+1)^2} \cos(2m+1)\omega_0 t$$
 (5.124)

**5.10.** Consider the triangular wave x(t) shown in Fig. 5-14(a). Using the differentiation technique, find the triangular Fourier series of x(t).

From Fig. 5-14(a) the derivative x'(t) of the triangular wave x(t) is, as shown in Fig. 5-14(b),

$$x'(t) = -\frac{A}{T_0} + A \sum_{k=-\infty}^{\infty} \delta(t - kT_0)$$
 (5.125)

Using Eq. (5.117), Eq. (5.125) becomes

$$x'(t) = \sum_{k=1}^{\infty} \frac{2A}{T_0} \cos k \omega_0 t \qquad \omega_0 = \frac{2\pi}{T_0}$$
 (5.126)

Equating Eqs. (5.126) and (5.122), we have

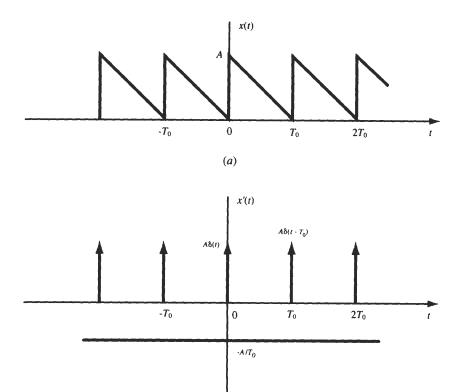
$$a_k = 0, \ k \neq 0$$
  $k \omega_0 b_k = \frac{2A}{T_0}$  or  $b_k = \frac{A}{k\pi}$ 

From Fig. 5-14(a) and Eq. (5.9a) we have

$$\frac{a_0}{2} = \frac{1}{T_0} \int_0^{T_0} x(t) dt = \frac{A}{2}$$

Thus, substituting these values into Eq. (5.8), we get

$$x(t) = \frac{A}{2} + \frac{A}{\pi} \sum_{k=1}^{\infty} \frac{1}{k} \sin k \omega_0 t \qquad \omega_0 = \frac{2\pi}{T_0}$$
 (5.127)



(b) Fig. 5-14

**5.11.** Find and sketch the magnitude spectra for the periodic square pulse train signal x(t) shown in Fig. 5-15(a) for (a)  $d = T_0/4$ , and (b)  $d = T_0/8$ .

Using Eq. (5.102a), we have

$$c_{k} = \frac{1}{T_{0}} \int_{0}^{T_{0}} x(t) e^{-jk\omega_{0}t} dt = \frac{A}{T_{0}} \int_{0}^{d} e^{-jk\omega_{0}t} dt$$

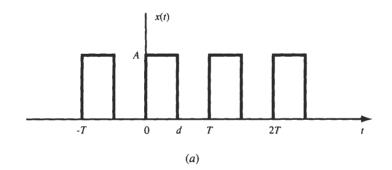
$$= \frac{A}{T_{0}} \frac{1}{-jk\omega_{0}} e^{-jk\omega_{0}t} \Big|_{0}^{d} = \frac{A}{T_{0}} \frac{1}{jk\omega_{0}} (1 - e^{-jk\omega_{0}d})$$

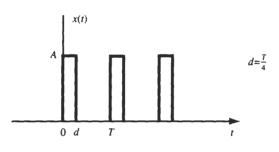
$$= \frac{A}{jk\omega_{0}T_{0}} e^{-jk\omega_{0}d/2} (e^{jk\omega_{0}d/2} - e^{-jk\omega_{0}d/2})$$

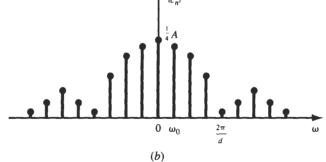
$$= A \frac{d}{T_{0}} \frac{\sin(k\omega_{0}d/2)}{k\omega_{0}d/2} e^{-jk\omega_{0}d/2}$$
(5.128)

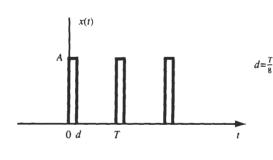
Note that  $c_k = 0$  whenever  $k\omega_0 d/2 = m\pi$ ; that is,

$$n\omega_0 = \frac{m2\pi}{d} \qquad m = 0, \pm 1, \pm 2, \dots$$









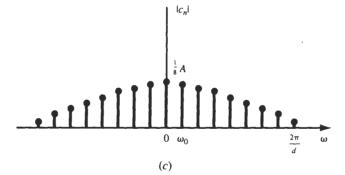


Fig. 5-15

(a) 
$$d = T_0/4, k\omega_0 d/2 = k\pi d/T_0 = k\pi/4,$$

$$|c_k| = \frac{A}{4} \left| \frac{\sin(k\pi/4)}{k\pi/4} \right|$$

The magnitude spectrum for this case is shown in Fig. 5-15(b).

(b) 
$$d = T_0/8, k\omega_0 d/2 = k\pi d/T_0 = k\pi/8,$$

$$|c_k| = \frac{A}{8} \left| \frac{\sin(k\pi/8)}{k\pi/8} \right|$$

The magnitude spectrum for this case is shown in Fig. 5-15(c).

**5.12.** If  $x_1(t)$  and  $x_2(t)$  are periodic signals with fundamental period  $T_0$  and their complex Fourier series expressions are

$$x_1(t) = \sum_{k=-\infty}^{\infty} d_k e^{jk\omega_0 t} \qquad x_2(t) = \sum_{k=-\infty}^{\infty} e_k e^{jk\omega_0 t} \qquad \omega_0 = \frac{2\pi}{T_0}$$

show that the signal  $x(t) = x_1(t)x_2(t)$  is periodic with the same fundamental period  $T_0$ and can be expressed as

$$x(t) = \sum_{k=-\infty}^{\infty} c_k e^{jk\omega_0 t} \qquad \omega_0 = \frac{2\pi}{\omega_0}$$

where  $c_k$  is given by

$$c_{k} = \sum_{m=-\infty}^{\infty} d_{m} e_{k-m}$$
 (5.129)

Now

$$x(t+T_0) = x_1(t+T_0)x_2(t+T_0) = x_1(t)x_2(t) = x(t)$$

Thus, x(t) is periodic with fundamental period  $T_0$ . Let

$$x(t) = \sum_{k = -\infty}^{\infty} c_k e^{jk\omega_0 t} \qquad \omega_0 = \frac{2\pi}{T_0}$$
Then
$$c_k = \frac{1}{T_0} \int_{-T_0/2}^{T_0/2} x(t) e^{-jk\omega_0 t} dt = \frac{1}{T_0} \int_{-T_0/2}^{T_0/2} x_1(t) x_2(t) e^{-jk\omega_0 t} dt$$

$$= \frac{1}{T_0} \int_{-T_0/2}^{T_0/2} \left( \sum_{m = -\infty}^{\infty} d_m e^{jm\omega_0 t} \right) x_2(t) e^{-jk\omega_0 t} dt$$

$$= \sum_{m = -\infty}^{\infty} d_m \left[ \frac{1}{T_0} \int_{-T_0/2}^{T_0/2} x_2(t) e^{-j(k-m)\omega_0 t} dt \right] = \sum_{m = -\infty}^{\infty} d_m e_{k-m}$$
since
$$e_k = \frac{1}{T_0} \int_{-T_0/2}^{T_0/2} x_2(t) e^{-jk\omega_0 t} dt$$

since

and the term in brackets is equal to  $e_{k-m}$ .

**5.13.** Let  $x_1(t)$  and  $x_2(t)$  be the two periodic signals in Prob. 5.12. Show that

$$\frac{1}{T_0} \int_{-T_0/2}^{T_0/2} x_1(t) x_2(t) dt = \sum_{k=-\infty}^{\infty} d_k e_{-k}$$
 (5.130)

Equation (5.130) is known as *Parseval's relation* for periodic signals.

From Prob. 5.12 and Eq. (5.129) we have

$$c_k = \frac{1}{T_0} \int_{-T_0/2}^{T_0/2} x_1(t) x_2(t) e^{-jk\omega_0 t} dt = \sum_{m=-\infty}^{\infty} d_m e_{k-m}$$

Setting k = 0 in the above expression, we obtain

$$\frac{1}{T_0} \int_{-T_0/2}^{T_0/2} x_1(t) x_2(t) dt = \sum_{m=-\infty}^{\infty} d_m e_{-m} = \sum_{k=-\infty}^{\infty} d_k e_{-k}$$

**5.14.** Verify Parseval's identity (5.21) for the Fourier series, that is,

$$\frac{1}{T_0} \int_{T_0} |x(t)|^2 dt = \sum_{k=-\infty}^{\infty} |c_k|^2$$
If
$$x(t) = \sum_{k=-\infty}^{\infty} c_k e^{jk\omega_0 t}$$
then
$$x^*(t) = \left(\sum_{k=-\infty}^{\infty} c_k e^{jk\omega_0 t}\right)^* = \sum_{k=-\infty}^{\infty} c_k^* e^{-jk\omega_0 t} = \sum_{k=-\infty}^{\infty} c_{-k}^* e^{jk\omega_0 t}$$
(5.131)

where \* denotes the complex conjugate. Equation (5.131) indicates that if the Fourier coefficients of x(t) are  $c_k$ , then the Fourier coefficients of  $x^*(t)$  are  $c_{-k}^*$ . Setting  $x_1(t) = x(t)$  and  $x_2(t) = x^*(t)$  in Eq. (5.130), we have  $d_k = c_k$  and  $e_k = c_{-k}^*$  or  $(e_{-k} = c_k^*)$ , and we obtain

$$\frac{1}{T_0} \int_{-T_0/2}^{T_0/2} x(t) x^*(t) dt = \sum_{k=-\infty}^{\infty} c_k c_k^*$$

$$\frac{1}{T_0} \int_{-T_0/2}^{T_0/2} |x(t)|^2 dt = \sum_{k=-\infty}^{\infty} |c_k|^2$$
(5.132)

or

**5.15.** (a) The periodic convolution  $f(t) = x_1(t) \otimes x_2(t)$  was defined in Prob. 2.8. If  $d_n$  and  $e_n$  are the complex Fourier coefficients of  $x_1(t)$  and  $x_2(t)$ , respectively, then show that the complex Fourier coefficients  $c_k$  of f(t) are given by

$$c_{k} = T_{0}d_{k}e_{k} \tag{5.133}$$

where  $T_0$  is the fundamental period common to  $x_1(t)$ ,  $x_2(t)$ , and f(t).

- (b) Find the complex exponential Fourier series of f(t) defined in Prob. 2.8(c).
- (a) From Eq. (2.70) (Prob. 2.8)

Let 
$$f(t) = x_1(t) \otimes x_2(t) = \int_0^{T_0} x_1(\tau) x_2(t - \tau) d\tau$$
Let 
$$x_1(t) = \sum_{k = -\infty}^{\infty} d_k e^{jk\omega_0 t} \qquad x_2(t) = \sum_{k = -\infty}^{\infty} e_k e^{jk\omega_0 t}$$
Then 
$$f(t) = \int_0^{T_0} x(\tau) \left( \sum_{k = -\infty}^{\infty} e_k e^{jk\omega_0 (t - \tau)} \right) d\tau$$

$$= \sum_{k = -\infty}^{\infty} e_k e^{jk\omega_0 t} \int_0^{T_0} x(\tau) e^{-jk\omega_0 \tau} d\tau$$
Since 
$$d_k = \frac{1}{T_0} \int_0^{T_0} x(\tau) e^{-jk\omega_0 \tau} d\tau$$
we get 
$$f(t) = \sum_{k = -\infty}^{\infty} T_0 d_k e_k e^{jk\omega_0 t} \qquad (5.134)$$

which shows that the complex Fourier coefficients  $c_k$  of f(t) equal  $T_0d_ke_k$ .

(b) In Prob. 2.8(c),  $x_1(t) = x_2(t) = x(t)$ , as shown in Fig. 2-12, which is the same as Fig. 5-8 (Prob. 5.5). From Eq. (5.105) we have

$$d_0 = e_0 = \frac{A}{2}$$
  $d_k = e_k = \begin{cases} 0 & k = 2m, m \neq 0 \\ A/jk\pi & k = 2m + 1 \end{cases}$ 

Thus, by Eq. (5.133) the complex Fourier coefficients  $c_k$  of f(t) are

$$c_0 = T_0 d_0 e_0 = T_0 \frac{A^2}{4}$$

$$c_k = T_0 d_k e_k = \begin{cases} 0 & k = 2m, m \neq 0 \\ -T_0 A^2 / k^2 \pi^2 & k = 2m + 1 \end{cases}$$

Note that in Prob. 2.8(c),  $f(t) = x_1(t) \otimes x_2(t)$ , shown in Fig. 2-13(b), is proportional to x(t), shown in Fig. 5-13(a). Thus, replacing A by  $A^2T_0/2$  in the results from Prob. 5.9, we get

$$c_0 = T_0 \frac{A^2}{4} \qquad c_k = \begin{cases} 0 & k = 2m, m \neq 0 \\ -T_0 A^2 / k^2 \pi^2 & k = 2m + 1 \end{cases}$$

which are the same results obtained by using Eq. (5.133).

#### FOURIER TRANSFORM

**5.16.** (a) Verify the time-shifting property (5.50), that is,

$$x(t-t_0) \longleftrightarrow e^{-j\omega t_0} X(\omega)$$

By definition (5.31)

$$\mathcal{F}\{x(t-t_0)\} = \int_{-\infty}^{\infty} x(t-t_0) e^{-j\omega t} dt$$

By the change of variable  $\tau = t - t_0$ , we obtain

$$\mathcal{F}\{x(t-t_0)\} = \int_{-\infty}^{\infty} x(\tau) e^{-j\omega(\tau+t_0)} d\tau$$
$$= e^{-j\omega t_0} \int_{-\infty}^{\infty} x(\tau) e^{-j\omega\tau} d\tau = e^{-j\omega t_0} X(\omega)$$

Hence,

$$X(t-t_0) \longleftrightarrow e^{-j\omega t_0} X(\omega)$$

**5.17.** Verify the frequency-shifting property (5.51), that is,

$$x(t) e^{j\omega_0 t} \longleftrightarrow X(\omega - \omega_0)$$

By definition (5.31)

$$\mathcal{F}\{x(t) e^{j\omega_0 t}\} = \int_{-\infty}^{\infty} x(t) e^{j\omega_0 t} e^{-j\omega t} dt$$
$$= \int_{-\infty}^{\infty} x(t) e^{-j(\omega - \omega_0)t} dt = X(\omega - \omega_0)$$

Hence,

$$x(t) e^{j\omega_0 t} \longleftrightarrow X(\omega - \omega_0)$$

**5.18.** Verify the duality property (5.54), that is,

$$X(t) \longleftrightarrow 2\pi x(-\omega)$$

From the inverse Fourier transform definition (5.32), we have

$$\int_{-\infty}^{\infty} X(\omega) e^{j\omega\tau} d\omega = 2\pi x(t)$$

Changing t to -t, we obtain

$$\int_{-\infty}^{\infty} X(\omega) e^{-j\omega t} d\omega = 2\pi x(-t)$$

Now interchanging t and  $\omega$ , we get

$$\int_{-\infty}^{\infty} X(t) e^{-j\omega t} dt = 2\pi x(-\omega)$$

Since

$$\mathscr{F}\{X(t)\} = \int_{-\infty}^{\infty} X(t) e^{-j\omega t} dt$$

we conclude that

$$X(t) \longleftrightarrow 2\pi x(-\omega)$$

**5.19.** Find the Fourier transform of the rectangular pulse signal x(t) [Fig. 5-16(a)] defined by

$$x(t) = p_a(t) = \begin{cases} 1 & |t| < a \\ 0 & |t| > a \end{cases}$$
 (5.135)

By definition (5.31)

$$X(\omega) = \int_{-\infty}^{\infty} p_a(t) e^{-j\omega t} dt = \int_{-a}^{a} e^{-j\omega t} dt$$
$$= \frac{1}{i\omega} (e^{j\omega a} - e^{-j\omega a}) = 2 \frac{\sin \omega a}{\omega} = 2a \frac{\sin \omega a}{\omega a}$$

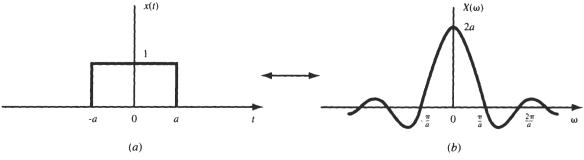


Fig. 5-16 Rectangular pulse and its Fourier transform.

Hence, we obtain

$$p_a(t) \longleftrightarrow 2 \frac{\sin \omega a}{\omega} = 2a \frac{\sin \omega a}{\omega a}$$
 (5.136)

The Fourier transform  $X(\omega)$  of x(t) is sketched in Fig. 5-16(b).

### **5.20.** Find the Fourier transform of the signal [Fig. 5-17(a)]

$$x(t) = \frac{\sin at}{\pi t}$$

From Eq. (5.136) we have

$$p_a(t) \longleftrightarrow 2 \frac{\sin \omega a}{\omega}$$

Now by the duality property (5.54), we have

$$2\frac{\sin at}{t} \longleftrightarrow 2\pi p_a(-\omega)$$

Dividing both sides by  $2\pi$  (and by the linearity property), we obtain

$$\frac{\sin at}{\pi t} \longleftrightarrow p_a(-\omega) = p_a(\omega) \tag{5.137}$$

where  $p_a(\omega)$  is defined by [see Eq. (5.135) and Fig. 5-17(b)]

$$p_a(\omega) = \begin{cases} 1 & |\omega| < a \\ 0 & |\omega| > a \end{cases}$$

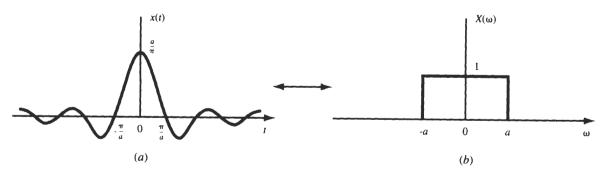


Fig. 5-17  $\sin at/\pi t$  and its Fourier transform.

# **5.21.** Find the Fourier transform of the signal [Fig. 5-18(a)]

$$x(t) = e^{-a|t|} \qquad a > 0$$

Signal x(t) can be rewritten as

$$x(t) = e^{-a|t|} = \begin{cases} e^{-at} & t > 0 \\ e^{at} & t < 0 \end{cases}$$

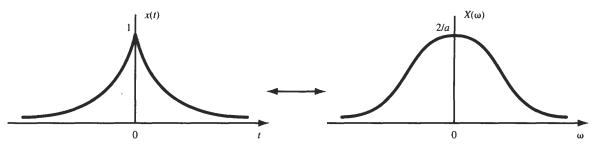


Fig. 5-18  $e^{-|a|t}$  and its Fourier transform.

Then

$$X(\omega) = \int_{-\infty}^{0} e^{at} e^{-j\omega t} dt + \int_{0}^{\infty} e^{-at} e^{-j\omega t} dt$$
$$= \int_{-\infty}^{0} e^{(a-j\omega)t} dt + \int_{0}^{\infty} e^{-(a+j\omega)t} dt$$
$$= \frac{1}{a-j\omega} + \frac{1}{a+j\omega} = \frac{2a}{a^2 + \omega^2}$$

Hence, we get

$$e^{-a|t|} \longleftrightarrow \frac{2a}{a^2 + \omega^2} \tag{5.138}$$

The Fourier transform  $X(\omega)$  of x(t) is shown in Fig. 5-18(b).

# **5.22.** Find the Fourier transform of the signal [Fig. 5-19(a)]

$$x(t) = \frac{1}{a^2 + t^2}$$

From Eq. (5.138) we have

$$e^{-a|t|} \longleftrightarrow \frac{2a}{a^2 + \omega^2}$$

Now by the duality property (5.54) we have

$$\frac{2a}{a^2 + t^2} \longleftrightarrow 2\pi e^{-a|-\omega|} = 2\pi e^{-a|\omega|}$$

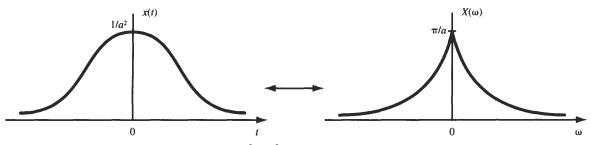


Fig. 5-19  $1/(a^2 + t^2)$  and its Fourier transform.

Dividing both sides by 2a, we obtain

$$\frac{1}{a^2 + t^2} \longleftrightarrow \frac{\pi}{a} e^{-a|\omega|} \tag{5.139}$$

The Fourier transform  $X(\omega)$  of x(t) is shown in Fig. 5-19(b).

- **5.23.** Find the Fourier transforms of the following signals:
  - (a) x(t) = 1
- $(b) \quad x(t) = e^{j\omega_0 t}$
- (c)  $x(t) = e^{-j\omega_0 t}$
- (d)  $x(t) = \cos \omega_0 t$
- (e)  $x(t) = \sin \omega_0 t$
- (a) By Eq. (5.43) we have

$$\delta(t) \longleftrightarrow 1 \tag{5.140}$$

Thus, by the duality property (5.54) we get

$$1 \longleftrightarrow 2\pi\delta(-\omega) = 2\pi\delta(\omega) \tag{5.141}$$

Figures 5-20(a) and (b) illustrate the relationships in Eqs. (5.140) and (5.141), respectively.

(b) Applying the frequency-shifting property (5.51) to Eq. (5.141), we get

$$e^{j\omega_0 t} \longleftrightarrow 2\pi\delta(\omega - \omega_0) \tag{5.142}$$

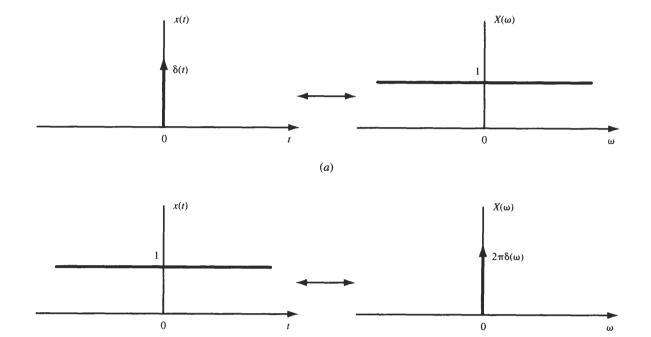


Fig. 5-20 (a) Unit impulse and its Fourier transform; (b) constant (dc) signal and its Fourier transform.

(b)

(c) From Eq. (5.142) it follows that

$$e^{-j\omega_0 t} \longleftrightarrow 2\pi\delta(\omega + \omega_0) \tag{5.143}$$

(d) From Euler's formula we have

$$\cos \omega_0 t = \frac{1}{2} (e^{j\omega_0 t} + e^{-j\omega_0 t})$$

Thus, using Eqs. (5.142) and (5.143) and the linearity property (5.49), we get

$$\cos \omega_0 t \longleftrightarrow \pi \left[ \delta(\omega - \omega_0) + \delta(\omega + \omega_0) \right] \tag{5.144}$$

Figure 5-21 illustrates the relationship in Eq. (5.144).

(e) Similarly, we have

$$\sin \omega_0 t = \frac{1}{2j} \left( e^{j\omega_0 t} - e^{-j\omega_0 t} \right)$$

and again using Eqs. (5.142) and (5.143), we get

$$\sin \omega_0 t \longleftrightarrow -j\pi \left[\delta(\omega - \omega_0) - \delta(\omega + \omega_0)\right] \tag{5.145}$$

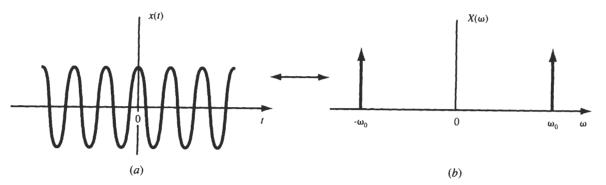


Fig. 5-21 Cosine signal and its Fourier transform.

**5.24.** Find the Fourier transform of a periodic signal x(t) with period  $T_0$ .

We express x(t) as

$$x(t) = \sum_{k=-\infty}^{\infty} c_k e^{jk\omega_0 t} \qquad \omega_0 = \frac{2\pi}{T_0}$$

Taking the Fourier transform of both sides and using Eq. (5.142) and the linearity property (5.49), we get

$$X(\omega) = 2\pi \sum_{k=-\infty}^{\infty} c_k \delta(\omega - k\omega_0)$$
 (5.146)

which indicates that the Fourier transform of a periodic signal consists of a sequence of equidistant impulses located at the harmonic frequencies of the signal.

# **5.25.** Find the Fourier transform of the periodic impulse train [Fig. 5-22(a)]

$$\delta_{T_0}(t) = \sum_{k=-\infty}^{\infty} \delta(t - kT_0)$$

From Eq. (5.115) in Prob. 5.8, the complex exponential Fourier series of  $\delta_{T_0}(t)$  is given by

$$\delta_{T_0}(t) = \frac{1}{T_0} \sum_{k=-\infty}^{\infty} e^{jk\omega_0 t} \qquad \omega_0 = \frac{2\pi}{T_0}$$

Using Eq. (5.146), we get

$$\mathcal{F}\left[\delta_{T_0}(t)\right] = \frac{2\pi}{T_0} \sum_{k=-\infty}^{\infty} \delta(\omega - k\omega_0)$$

$$= \omega_0 \sum_{k=-\infty}^{\infty} \delta(\omega - k\omega_0) = \omega_0 \delta_{\omega_0}(\omega)$$

$$\sum_{k=-\infty}^{\infty} \delta(t - kT_0) \longleftrightarrow \omega_0 \sum_{k=-\infty}^{\infty} \delta(\omega - k\omega_0)$$
(5.147)

or

Thus, the Fourier transform of a unit impulse train is also a similar impulse train [Fig. 5-22(b)].

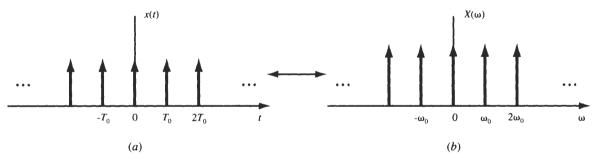


Fig. 5-22 Unit impulse train and its Fourier transform.

### 5.26. Show that

$$x(t)\cos\omega_0 t \longleftrightarrow \frac{1}{2}X(\omega - \omega_0) + \frac{1}{2}X(\omega + \omega_0)$$
 (5.148)

and

$$x(t)\sin\omega_0 t \longleftrightarrow -j\left[\tfrac{1}{2}X(\omega-\omega_0)-\tfrac{1}{2}X(\omega+\omega_0)\right] \tag{5.149}$$

Equation (5.148) is known as the modulation theorem.

From Euler's formula we have

$$\cos \omega_0 t = \frac{1}{2} \left( e^{j\omega_0 t} + e^{-j\omega_0 t} \right)$$

Then by the frequency-shifting property (5.51) and the linearity property (5.49), we obtain

$$\mathcal{F}[x(t)\cos\omega_0 t] = \mathcal{F}\left[\frac{1}{2}x(t)e^{j\omega_0 t} + \frac{1}{2}x(t)e^{-j\omega_0 t}\right]$$
$$= \frac{1}{2}X(\omega - \omega_0) + \frac{1}{2}X(\omega + \omega_0)$$

Hence,

$$x(t)\cos\omega_0t \longleftrightarrow \frac{1}{2}X(\omega-\omega_0)+\frac{1}{2}X(\omega+\omega_0)$$

In a similar manner we have

and 
$$\sin \omega_0 t = \frac{1}{2j} (e^{j\omega_0 t} - e^{-j\omega_0 t})$$

$$\mathcal{F}[x(t)\sin \omega_0 t] = \mathcal{F}\left[\frac{1}{2j}x(t)e^{j\omega_0 t} - \frac{1}{2j}x(t)e^{-j\omega_0 t}\right]$$

$$= \frac{1}{2j}X(\omega - \omega_0) - \frac{1}{2j}X(\omega + \omega_0)$$

Hence,

$$x(t)\sin\omega_0t \longleftrightarrow -j\left[\frac{1}{2}X(\omega-\omega_0)-\frac{1}{2}X(\omega+\omega_0)\right]$$

**5.27.** The Fourier transform of a signal x(t) is given by [Fig. 5-23(a)]

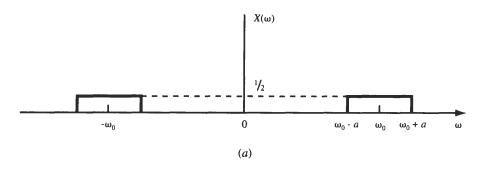
$$X(\omega) = \frac{1}{2}p_a(\omega - \omega_0) + \frac{1}{2}p_a(\omega + \omega_0)$$

Find and sketch x(t).

From Eq. (5.137) and the modulation theorem (5.148) it follows that

$$x(t) = \frac{\sin at}{\pi t} \cos \omega_0 t$$

which is sketched in Fig. 5-23(b).



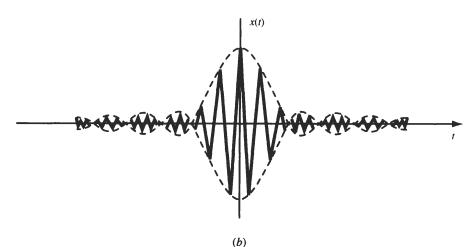


Fig. 5-23

**5.28.** Verify the differentiation property (5.55), that is,

$$\frac{dx(t)}{dt} \longleftrightarrow j\omega X(\omega)$$

From Eq. (5.32) the inverse Fourier transform of  $X(\omega)$  is

$$x(t) = \frac{1}{2\pi} \int_{-\infty}^{\infty} X(\omega) e^{j\omega t} d\omega \qquad (5.150)$$

Then

$$\frac{dx(t)}{dt} = \frac{1}{2\pi} \frac{d}{dt} \left[ \int_{-\infty}^{\infty} X(\omega) e^{j\omega t} d\omega \right] 
= \frac{1}{2\pi} \int_{-\infty}^{\infty} X(\omega) \frac{\partial}{\partial t} (e^{j\omega t}) d\omega 
= \frac{1}{2\pi} \int_{-\infty}^{\infty} j\omega X(\omega) e^{j\omega t} d\omega$$
(5.151)

Comparing Eq. (5.151) with Eq. (5.150), we conclude that dx(t)/dt is the inverse Fourier transform of  $j\omega X(\omega)$ . Thus,

$$\frac{dx(t)}{dt} \longleftrightarrow j\omega X(\omega)$$

**5.29.** Find the Fourier transform of the *signum* function, sgn(t) (Fig. 5-24), which is defined as

$$\operatorname{sgn}(t) = \begin{cases} 1 & t > 0 \\ -1 & t < 0 \end{cases} \tag{5.152}$$

The signum function, sgn(t), can be expressed as

$$\operatorname{sgn}(t) = 2u(t) - 1$$

Using Eq. (1.30), we have

$$\frac{d}{dt}\operatorname{sgn}(t) = 2\delta(t)$$

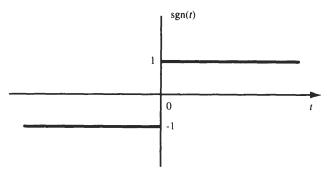


Fig. 5-24 Signum function.

Let

$$sgn(t) \longleftrightarrow X(\omega)$$

Then applying the differentiation property (5.55), we have

$$j\omega X(\omega) = \mathscr{F}[2\delta(t)] = 2 \longrightarrow X(\omega) = \frac{2}{j\omega}$$

Hence,

$$\operatorname{sgn}(t) \longleftrightarrow \frac{2}{i\omega} \tag{5.153}$$

Note that sgn(t) is an odd function, and therefore its Fourier transform is a pure imaginary function of  $\omega$  (Prob. 5.41).

# **5.30.** Verify Eq. (5.48), that is,

$$u(t) \longleftrightarrow \pi \delta(\omega) + \frac{1}{j\omega}$$
 (5.154)

As shown in Fig. 5-25, u(t) can be expressed as

$$u(t) = \frac{1}{2} + \frac{1}{2}\operatorname{sgn}(t)$$

Note that  $\frac{1}{2}$  is the even component of u(t) and  $\frac{1}{2} \operatorname{sgn}(t)$  is the odd component of u(t). Thus, by Eqs. (5.141) and (5.153) and the linearity property (5.49) we obtain

$$u(t) \longleftrightarrow \pi \delta(\omega) + \frac{1}{j\omega}$$

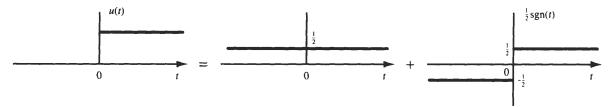


Fig. 5-25 Unit step function and its even and odd components.

# **5.31.** Prove the time convolution theorem (5.58), that is,

$$x_1(t) * x_2(t) \longleftrightarrow X_1(\omega) X_2(\omega)$$

By definitions (2.6) and (5.31), we have

$$\mathcal{F}\left[x_1(t)*x_2(t)\right] = \int_{-\infty}^{\infty} \left[\int_{-\infty}^{\infty} x_1(\tau)x_2(t-\tau)\,d\tau\right] e^{-j\omega t}\,dt$$

Changing the order of integration gives

$$\mathscr{F}[x_1(t) * x_2(t)] = \int_{-\infty}^{\infty} x_1(\tau) \left[ \int_{-\infty}^{\infty} x_2(t-\tau) e^{-j\omega t} dt \right] d\tau$$

By the time-shifting property (5.50)

$$\int_{-\infty}^{\infty} x_2(t-\tau)e^{-j\omega t} dt = X_2(\omega)e^{-j\omega\tau}$$

Thus, we have

$$\mathcal{F}[x_1(t) * x_2(t)] = \int_{-\infty}^{\infty} x_1(\tau) X_2(\omega) e^{-j\omega\tau} d\tau$$
$$= \left[ \int_{-\infty}^{\infty} x_1(\tau) e^{-j\omega\tau} d\tau \right] X_2(\omega) = X_1(\omega) X_2(\omega)$$

Hence,

$$x_1(t) * x_2(t) \longleftrightarrow X_1(\omega) X_2(\omega)$$

**5.32.** Using the time convolution theorem (5.58), find the inverse Fourier transform of  $X(\omega) = 1/(a+j\omega)^2$ .

From Eq. (5.45) we have

$$e^{-at}u(t) \longleftrightarrow \frac{1}{a+i\omega}$$
 (5.155)

Now

$$X(\omega) = \frac{1}{(a+j\omega)^2} = \left(\frac{1}{a+j\omega}\right) \left(\frac{1}{a+j\omega}\right)$$

Thus, by the time convolution theorem (5.58) we have

$$x(t) = e^{-at}u(t) * e^{-at}u(t)$$

$$= \int_{-\infty}^{\infty} e^{-a\tau}u(\tau)e^{-a(t-\tau)}u(t-\tau) d\tau$$

$$= e^{-at}\int_{0}^{t} d\tau = te^{-at}u(t)$$

Hence,

$$te^{-at}u(t) \longleftrightarrow \frac{1}{(a+j\omega)^2}$$
 (5.156)

**5.33.** Verify the integration property (5.57), that is,

$$\int_{-\infty}^{t} x(\tau) d\tau \longleftrightarrow \pi X(0)\delta(\omega) + \frac{1}{i\omega}X(\omega)$$

From Eq. (2.60) we have

$$\int_{-\infty}^{t} x(\tau) d\tau = x(t) * u(t)$$

Thus, by the time convolution theorem (5.58) and Eq. (5.154) we obtain

$$\mathcal{F}[x(t) * u(t)] = X(\omega) \left[\pi \delta(\omega) + \frac{1}{j\omega}\right] = \pi X(\omega) \delta(\omega) + \frac{1}{j\omega} X(\omega)$$
$$= \pi X(0) \delta(\omega) + \frac{1}{j\omega} X(\omega)$$

since  $X(\omega)\delta(\omega) = X(0)\delta(\omega)$  by Eq. (1.25). Thus,

$$\left[\int_{-\infty}^{t} x(\tau) d\tau\right] \longleftrightarrow \pi X(0)\delta(\omega) + \frac{1}{j\omega}X(\omega)$$

**5.34.** Using the integration property (5.57) and Eq. (1.31), find the Fourier transform of u(t).

From Eq. (1.31) we have

$$u(t) = \int_{-\infty}^{t} \delta(\tau) d\tau$$

Now from Eq. (5.140) we have

$$\delta(t) \longleftrightarrow 1$$

Setting  $x(\tau) = \delta(\tau)$  in Eq. (5.57), we have

$$x(t) = \delta(t) \longleftrightarrow X(\omega) = 1$$
 and  $X(0) = 1$ 

and

$$u(t) = \int_{-\infty}^{t} \delta(\tau) d\tau \longleftrightarrow \pi \delta(\omega) + \frac{1}{j\omega}$$

**5.35.** Prove the frequency convolution theorem (5.59), that is,

$$x_1(t)x_2(t) \longleftrightarrow \frac{1}{2\pi}X_1(\omega) * X_2(\omega)$$

By definitions (5.31) and (5.32) we have

$$\mathcal{F}[x_1(t)x_2(t)] = \int_{-\infty}^{\infty} x_1(t)x_2(t)e^{-j\omega t}dt$$

$$= \int_{-\infty}^{\infty} \left[\frac{1}{2\pi} \int_{-\infty}^{\infty} X_1(\lambda)e^{j\lambda t}d\lambda\right] x_2(t)e^{-j\omega t}dt$$

$$= \frac{1}{2\pi} \int_{-\infty}^{\infty} X_1(\lambda) \left[\int_{-\infty}^{\infty} x_2(t)e^{-j(\omega-\lambda)t}dt\right]d\lambda$$

$$= \frac{1}{2\pi} \int_{-\infty}^{\infty} X_1(\lambda)X_2(\omega-\lambda)d\lambda = \frac{1}{2\pi} X_1(\omega) * X_2(\omega)$$

Hence,

$$x_1(t)x_2(t) \longleftrightarrow \frac{1}{2\pi}X_1(\omega) * X_2(\omega)$$

**5.36.** Using the frequency convolution theorem (5.59), derive the modulation theorem (5.148).

From Eq. (5.144) we have

$$\cos \omega_0 t \longleftrightarrow \pi \delta(\omega - \omega_0) + \pi \delta(\omega + \omega_0)$$

By the frequency convolution theorem (5.59) we have

$$x(t)\cos\omega_0 t \longleftrightarrow \frac{1}{2\pi}X(\omega) * \left[\pi\delta(\omega - \omega_0) + \pi\delta(\omega + \omega_0)\right]$$
$$= \frac{1}{2}X(\omega - \omega_0) + \frac{1}{2}X(\omega + \omega_0)$$

The last equality follows from Eq. (2.59).

**5.37.** Verify Parseval's relation (5.63), that is,

$$\int_{-\infty}^{\infty} x_1(t) x_2(t) dt = \frac{1}{2\pi} \int_{-\infty}^{\infty} X_1(\omega) X_2(-\omega) d\omega$$

From the frequency convolution theorem (5.59) we have

$$\mathscr{F}[x_1(t)x_2(t)] = \frac{1}{2\pi} \int_{-\infty}^{\infty} X_1(\lambda) X_2(\omega - \lambda) d\lambda$$

that is,

$$\int_{-\infty}^{\infty} \left[ x_1(t) x_2(t) \right] e^{-j\omega t} dt = \frac{1}{2\pi} \int_{-\infty}^{\infty} X_1(\lambda) X_2(\omega - \lambda) d\lambda$$

Setting  $\omega = 0$ , we get

$$\int_{-\infty}^{\infty} x_1(t) x_2(t) dt = \frac{1}{2\pi} \int_{-\infty}^{\infty} X_1(\lambda) X_2(-\lambda) d\lambda$$

By changing the dummy variable of integration, we obtain

$$\int_{-\infty}^{\infty} x_1(t) x_2(t) dt = \frac{1}{2\pi} \int_{-\infty}^{\infty} X_1(\omega) X_2(-\omega) d\omega$$

**5.38.** Prove Parseval's identity [Eq. (5.64)] or Parseval's theorem for the Fourier transform, that is,

$$\int_{-\infty}^{\infty} |x(t)|^2 dt = \frac{1}{2\pi} \int_{-\infty}^{\infty} |X(\omega)|^2 d\omega$$

By definition (5.31) we have

$$\mathcal{F}\{x^*(t)\} = \int_{-\infty}^{\infty} x^*(t) e^{-j\omega t} dt$$
$$= \left[ \int_{-\infty}^{\infty} x(t) e^{j\omega t} dt \right]^* = X^*(-\omega)$$

where \* denotes the complex conjugate. Thus,

$$x^*(t) \longleftrightarrow X^*(-\omega) \tag{5.157}$$

Setting  $x_1(t) = x(t)$  and  $x_2(t) = x^*(t)$  in Parseval's relation (5.63), we get

$$\int_{-\infty}^{\infty} x(t) x^*(t) dt = \frac{1}{2\pi} \int_{-\infty}^{\infty} X(\omega) X^*(\omega) d\omega$$

or

$$\int_{-\infty}^{\infty} |x(t)|^2 dt = \frac{1}{2\pi} \int_{-\infty}^{\infty} |X(\omega)|^2 d\omega$$

**5.39.** Show that Eq. (5.61a), that is,

$$X^*(\omega) = X(-\omega)$$

is the necessary and sufficient condition for x(t) to be real.

By definition (5.31)

$$X(\omega) = \int_{-\infty}^{\infty} x(t)e^{-j\omega t} dt$$

If x(t) is real, then  $x^*(t) = x(t)$  and

$$X^*(\omega) = \left[ \int_{-\infty}^{\infty} x(t) e^{-j\omega t} dt \right]^* = \int_{-\infty}^{\infty} x^*(t) e^{j\omega t} dt$$
$$= \int_{-\infty}^{\infty} x(t) e^{j\omega t} dt = X(-\omega)$$

Thus,  $X^*(\omega) = X(-\omega)$  is the necessary condition for x(t) to be real. Next assume that  $X^*(\omega) = X(-\omega)$ . From the inverse Fourier transform definition (5.32)

$$x(t) = \frac{1}{2\pi} \int_{-\infty}^{\infty} X(\omega) e^{j\omega t} d\omega$$

Then

$$x^*(t) = \left[\frac{1}{2\pi} \int_{-\infty}^{\infty} X(\omega) e^{j\omega t} d\omega\right]^* = \frac{1}{2\pi} \int_{-\infty}^{\infty} X^*(\omega) e^{-j\omega t} d\omega$$
$$= \frac{1}{2\pi} \int_{-\infty}^{\infty} X(-\omega) e^{-j\omega t} d\omega = \frac{1}{2\pi} \int_{-\infty}^{\infty} X(\lambda) e^{j\lambda t} d\lambda = x(t)$$

which indicates that x(t) is real. Thus, we conclude that

$$X^*(\omega) = X(-\omega)$$

is the necessary and sufficient condition for x(t) to be real.

**5.40.** Find the Fourier transforms of the following signals:

(a) 
$$x(t) = u(-t)$$

(b) 
$$x(t) = e^{at}u(-t), a > 0$$

From Eq. (5.53) we have

$$x(-t) \longleftrightarrow X(-\omega)$$

Thus, if x(t) is real, then by Eq. (5.61a) we have

$$X(-t) \longleftrightarrow X(-\omega) = X^*(\omega) \tag{5.158}$$

(a) From Eq. (5.154)

$$u(t) \longleftrightarrow \pi\delta(\omega) + \frac{1}{i\omega}$$

Thus, by Eq. (5.158) we obtain

$$u(-t) \longleftrightarrow \pi\delta(\omega) - \frac{1}{j\omega}$$
 (5.159)

(b) From Eq. (5.155)

$$e^{-at}u(t)\longleftrightarrow \frac{1}{a+j\omega}$$

Thus, by Eq. (5.158) we get

$$e^{at}u(-t) \longleftrightarrow \frac{1}{a-j\omega}$$
 (5.160)

**5.41.** Consider a real signal x(t) and let

$$X(\omega) = \mathcal{F}[x(t)] = A(\omega) + jB(\omega)$$

and

$$x(t) = x_e(t) + x_o(t)$$

where  $x_e(t)$  and  $x_o(t)$  are the even and odd components of x(t), respectively. Show that

$$x_e(t) \longleftrightarrow A(\omega)$$
 (5.161a)

$$x_o(t) \longleftrightarrow jB(\omega)$$
 (5.161b)

From Eqs. (1.5) and (1.6) we have

$$x_e(t) = \frac{1}{2} [x(t) + x(-t)]$$
$$x_e(t) = \frac{1}{2} [x(t) - x(-t)]$$

Now if x(t) is real, then by Eq. (5.158) we have

$$x(t) \longleftrightarrow X(\omega) = A(\omega) + jB(\omega)$$
$$x(-t) \longleftrightarrow X(-\omega) = X^*(\omega) = A(\omega) - jB(\omega)$$

Thus, we conclude that

$$x_e(t) \longleftrightarrow \frac{1}{2}X(\omega) + \frac{1}{2}X^*(\omega) = A(\omega)$$
$$x_o(t) \longleftrightarrow \frac{1}{2}X(\omega) - \frac{1}{2}X^*(\omega) = jB(\omega)$$

Equations (5.161a) and (5.161b) show that the Fourier transform of a real even signal is a real function of  $\omega$ , and that of a real odd signal is an imaginary function of  $\omega$ , respectively.

**5.42.** Using Eqs. (5.161a) and (5.155), find the Fourier transform of  $e^{-a|t|}$  (a > 0). From Eq. (5.155) we have

$$e^{-at}u(t) \longleftrightarrow \frac{1}{a+j\omega} = \frac{a}{a^2+\omega^2} - j\frac{\omega}{a^2+\omega^2}$$

By Eq. (1.5) the even component of  $e^{-at}u(t)$  is given by

$$\frac{1}{2}e^{-at}u(t) + \frac{1}{2}e^{at}u(-t) = \frac{1}{2}e^{-a|t|}$$

Thus, by Eq. (5.161a) we have

$$\frac{1}{2}e^{-a|t|} \longleftrightarrow \operatorname{Re}\left(\frac{1}{a+j\omega}\right) = \frac{a}{a^2+\omega^2}$$

or

$$e^{-a|t|} \longleftrightarrow \frac{2a}{a^2 + \omega^2}$$

which is the same result obtained in Prob. 5.21 [Eq. (5.138)].

# 5.43. Find the Fourier transform of a gaussian pulse signal

$$x(t) = e^{-at^2} \qquad a > 0$$

By definition (5.31)

$$X(\omega) = \int_{-\infty}^{\infty} e^{-at^2} e^{-j\omega t} dt \qquad (5.162)$$

Taking the derivative of both sides of Eq. (5.162) with respect to  $\omega$ , we have

$$\frac{dX(\omega)}{d\omega} = -j \int_{-\infty}^{\infty} t e^{-at^2} e^{-j\omega t} dt$$

Now, using the integration by parts formula

$$\int_{\alpha}^{\beta} u \, dv = uv|_{\alpha}^{\beta} - \int_{\alpha}^{\beta} v \, du$$

and letting

$$u = e^{-j\omega t}$$
 and  $dv = te^{-at^2} dt$ 

we have

$$du = -j\omega e^{-j\omega t} dt$$
 and  $v = -\frac{1}{2a}e^{-at^2}$ 

and

$$\int_{-\infty}^{\infty} t e^{-at^2} e^{-j\omega t} dt = -\frac{1}{2a} e^{-at^2} e^{-j\omega t} \bigg|_{-\infty}^{\infty} - j \frac{\omega}{2a} \int_{-\infty}^{\infty} e^{-at^2} e^{-j\omega t} dt$$
$$= -j \frac{\omega}{2a} \int_{-\infty}^{\infty} e^{-at^2} e^{-j\omega t} dt$$

since a > 0. Thus, we get

$$\frac{dX(\omega)}{d\omega} = -\frac{\omega}{2a}X(\omega)$$

Solving the above separable differential equation for  $X(\omega)$ , we obtain

$$X(\omega) = Ae^{-\omega^2/4a} \tag{5.163}$$

where A is an arbitrary constant. To evaluate A we proceed as follows. Setting  $\omega = 0$  in Eq. (5.162) and by a change of variable, we have

$$X(0) = A = \int_{-\infty}^{\infty} e^{-at^2} dt = 2 \int_{0}^{\infty} e^{-at^2} dt = \frac{2}{\sqrt{a}} \int_{0}^{\infty} e^{-\lambda^2} d\lambda = \sqrt{\frac{\pi}{a}}$$

Substituting this value of A into Eq. (5.163), we get

$$X(\omega) = \sqrt{\frac{\pi}{a}} e^{-\omega^2/4a} \tag{5.164}$$

Hence, we have

$$e^{-at^2}, a > 0 \longleftrightarrow \sqrt{\frac{\pi}{a}} e^{-\omega^2/4a}$$
 (5.165)

Note that the Fourier transform of a gaussian pulse signal is also a gaussian pulse in the frequency domain. Figure 5-26 shows the relationship in Eq. (5.165).

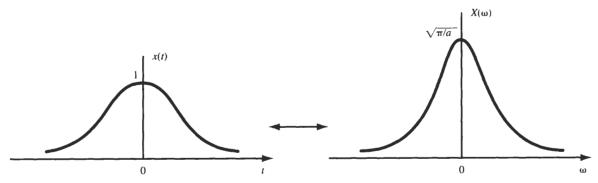


Fig. 5-26 Gaussian pulse and its Fourier transform.

### FREQUENCY RESPONSE

**5.44.** Using the Fourier transform, redo Prob. 2.25.

The system is described by

$$y'(t) + 2y(t) = x(t) + x'(t)$$

Taking the Fourier transforms of the above equation, we get

$$j\omega Y(\omega) + 2Y(\omega) = X(\omega) + j\omega X(\omega)$$

or

$$(j\omega + 2)Y(\omega) = (1 + j\omega)X(\omega)$$

Hence, by Eq. (5.67) the frequency response  $H(\omega)$  is

$$H(\omega) = \frac{Y(\omega)}{X(\omega)} = \frac{1+j\omega}{2+j\omega} = \frac{2+j\omega-1}{2+j\omega} = 1 - \frac{1}{2+j\omega}$$

Taking the inverse Fourier transform of  $H(\omega)$ , the impulse response h(t) is

$$h(t) = \delta(t) - e^{-2t}u(t)$$

Note that the procedure is identical to that of the Laplace transform method with s replaced by  $j\omega$  (Prob. 3.29).

# 5.45. Consider a continuous-time LTI system described by

$$\frac{dy(t)}{dt} + 2y(t) = x(t)$$
 (5.166)

Using the Fourier transform, find the output y(t) to each of the following input signals:

- (a)  $x(t) = e^{-t}u(t)$
- (b) x(t) = u(t)
- (a) Taking the Fourier transforms of Eq. (5.166), we have

$$i\omega Y(\omega) + 2Y(\omega) = X(\omega)$$

Hence,

$$H(\omega) = \frac{Y(\omega)}{X(\omega)} = \frac{1}{2 + j\omega}$$

From Eq. (5.155)

$$X(\omega) = \frac{1}{1+j\omega}$$

and

$$Y(\omega) = X(\omega)H(\omega) = \frac{1}{(1+j\omega)(2+j\omega)} = \frac{1}{1+j\omega} - \frac{1}{2+j\omega}$$

Therefore,

$$y(t) = (e^{-t} - e^{-2t})u(t)$$

(b) From Eq. (5.154)

$$X(\omega) = \pi \delta(\omega) + \frac{1}{j\omega}$$

Thus, by Eq. (5.66) and using the partial-fraction expansion technique, we have

$$Y(\omega) = X(\omega)H(\omega) = \left[\pi\delta(\omega) + \frac{1}{j\omega}\right] \frac{1}{2+j\omega}$$

$$= \pi\delta(\omega) \frac{1}{2+j\omega} + \frac{1}{j\omega(2+j\omega)}$$

$$= \frac{\pi}{2}\delta(\omega) + \frac{1}{2}\frac{1}{j\omega} - \frac{1}{2}\frac{1}{2+j\omega}$$

$$= \frac{1}{2}\left[\pi\delta(\omega) + \frac{1}{j\omega}\right] - \frac{1}{2}\frac{1}{2+j\omega}$$

where we used the fact that  $f(\omega)\delta(\omega) = f(0)\delta(\omega)$  [Eq. (1.25)]. Thus,

$$y(t) = \frac{1}{2}u(t) - \frac{1}{2}e^{-2t}u(t) = \frac{1}{2}(1 - e^{-2t})u(t)$$

We observe that the Laplace transform method is easier in this case because of the Fourier transform of u(t).

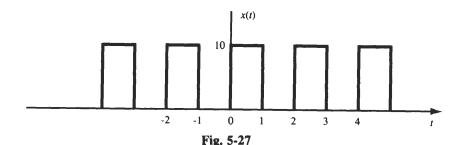
**5.46.** Consider the LTI system in Prob. 5.45. If the input x(t) is the periodic square waveform shown in Fig. 5-27, find the amplitude of the first and third harmonics in the output y(t).

Note that x(t) is the same x(t) shown in Fig. 5-8 [Prob. 5.5]. Thus, setting A = 10,  $T_0 = 2$ , and  $\omega_0 = 2\pi/T_0 = \pi$  in Eq. (5.106), we have

$$x(t) = 5 + \frac{10}{j\pi} \sum_{m = -\infty}^{\infty} \frac{1}{2m+1} e^{j(2m+1)\pi t}$$

Next, from Prob. 5.45

$$H(\omega) = \frac{1}{2+j\omega} \longrightarrow H(k\omega_0) = H(k\pi) = \frac{1}{2+jk\pi}$$



Thus, by Eq. (5.74) we obtain

$$y(t) = 5H(0) + \frac{10}{j\pi} \sum_{m=-\infty}^{\infty} \frac{1}{2m+1} H[(2m+1)\pi] e^{j(2m+1)\pi t}$$

$$= \frac{5}{2} + \frac{10}{j\pi} \sum_{m=-\infty}^{\infty} \frac{1}{(2m+1)[2+j(2m+1)\pi]} e^{j(2m+1)\pi t}$$
(5.167)

Let

$$y(t) = \sum_{k=-\infty}^{\infty} d_k e^{jk\omega_0 t}$$

The harmonic form of y(t) is given by [Eq. (5.15)]

$$y(t) = D_0 + \sum_{k=1}^{\infty} D_k \cos(k\omega_0 t - \phi_k)$$

where  $D_k$  is the amplitude of the kth harmonic component of y(t). By Eqs. (5.11) and (5.16),  $D_k$  and  $d_k$  are related by

$$D_k = 2|d_k| \tag{5.168}$$

Thus, from Eq. (5.167), with m = 0, we obtain

$$D_1 = 2|d_1| = 2\left|\frac{10}{j\pi(2+j\pi)}\right| = 1.71$$

With m = 1, we obtain

$$D_3 = 2|d_3| = 2\left|\frac{10}{j\pi(3)(2+j3\pi)}\right| = 0.22$$

**5.47.** The most widely used graphical representation of the frequency response  $H(\omega)$  is the Bode plot in which the quantities  $20\log_{10}|H(\omega)|$  and  $\theta_H(\omega)$  are plotted versus  $\omega$ , with  $\omega$  plotted on a logarithmic scale. The quantity  $20\log_{10}|H(\omega)|$  is referred to as the magnitude expressed in decibels (dB), denoted by  $|H(\omega)|_{\text{dB}}$ . Sketch the Bode plots for the following frequency responses:

(a) 
$$H(\omega) = 1 + \frac{j\omega}{10}$$

$$(b) \quad H(\omega) = \frac{1}{1 + j\omega/100}$$

(c) 
$$H(\omega) = \frac{10^4 (1+j\omega)}{(10+j\omega)(100+j\omega)}$$

(a) 
$$|H(\omega)|_{dB} = 20 \log_{10} |H(\omega)| = 20 \log_{10} |1 + j\frac{\omega}{10}|$$

For  $\omega \ll 10$ ,

$$|H(\omega)|_{dB} = 20 \log_{10} \left| 1 + j \frac{\omega}{10} \right| \longrightarrow 20 \log_{10} 1 = 0$$
 as  $\omega \longrightarrow 0$ 

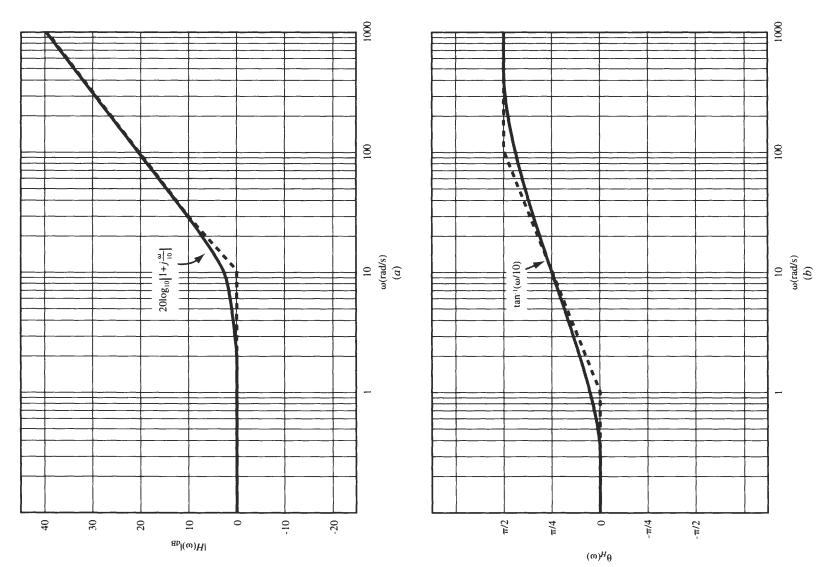


Fig. 5-28 Bode plots.

For  $\omega \gg 10$ ,

$$|H(\omega)|_{dB} = 20 \log_{10} \left| 1 + j \frac{\omega}{10} \right| \longrightarrow 20 \log_{10} \left( \frac{\omega}{10} \right)$$
 as  $\omega \longrightarrow \infty$ 

On a log frequency scale,  $20 \log_{10}(\omega/10)$  is a straight line with a slope of 20 dB/decade (a decade is a 10-to-1 change in frequency). This straight line intersects the 0-dB axis at  $\omega = 10$  [Fig. 5-28(a)]. (This value of  $\omega$  is called the *corner frequency*.) At the corner frequency  $\omega = 10$ 

$$H(10)|_{dB} = 20 \log_{10} |1 + j1| = 20 \log_{10} \sqrt{2} \approx 3 \text{ dB}$$

The plot of  $|H(\omega)|_{dB}$  is sketched in Fig. 5-28(a). Next,

$$\theta_H(\omega) = \tan^{-1} \frac{\omega}{10}$$

Then

$$\theta_H(\omega) = \tan^{-1} \frac{\omega}{10} \longrightarrow 0$$
 as  $\omega \longrightarrow 0$   
 $\theta_H(\omega) = \tan^{-1} \frac{\omega}{10} \longrightarrow \frac{\pi}{2}$  as  $\omega \longrightarrow \infty$ 

At  $\omega = 10$ ,  $\theta_H(10) = \tan^{-1} 1 = \pi/4$  radian (rad). The plot of  $\theta_H(\omega)$  is sketched in Fig. 5-28(b). Note that the dotted lines represent the straight-line approximation of the Bode plots.

(b) 
$$|H(\omega)|_{dB} = 20 \log_{10} \left| \frac{1}{1 + j\omega/100} \right| = -20 \log_{10} \left| 1 + j\frac{\omega}{100} \right|$$

For  $\omega \ll 100$ ,

$$|H(\omega)|_{dB} = -20\log_{10}\left[1 + j\frac{\omega}{100}\right] \longrightarrow -20\log_{10}1 = 0$$
 as  $\omega \longrightarrow 0$ 

For  $\omega \gg 100$ ,

$$|H(\omega)|_{dB} = -20 \log_{10} \left| 1 + j \frac{\omega}{100} \right| \longrightarrow -20 \log_{10} \left( \frac{\omega}{100} \right)$$
 as  $\omega \longrightarrow \infty$ 

On a log frequency scale  $-20 \log_{10}(\omega/100)$  is a straight line with a slope of -20 dB/decade. This straight line intersects the 0-dB axis at the corner frequency  $\omega = 100$  [Fig. 5-29(a)]. At the corner frequency  $\omega = 100$ 

$$H(100)|_{dB} = -20 \log_{10} \sqrt{2} \approx -3 \text{ dB}$$

The plot of  $|H(\omega)|_{dB}$  is sketched in Fig. 5-29(a). Next

$$\theta_H(\omega) = -\tan^{-1}\frac{\omega}{100}$$

Then

$$\theta_H(\omega) = -\tan^{-1}\frac{\omega}{100} \to 0$$
 as  $\omega \to 0$   
 $\theta_H(\omega) = -\tan^{-1}\frac{\omega}{100} \to -\frac{\pi}{2}$  as  $\omega \to \infty$ 

At  $\omega = 100$ ,  $\theta_H(100) = -\tan^{-1} 1 = -\pi/4$  rad. The plot of  $\theta_H(\omega)$  is sketched in Fig. 5-29(b).

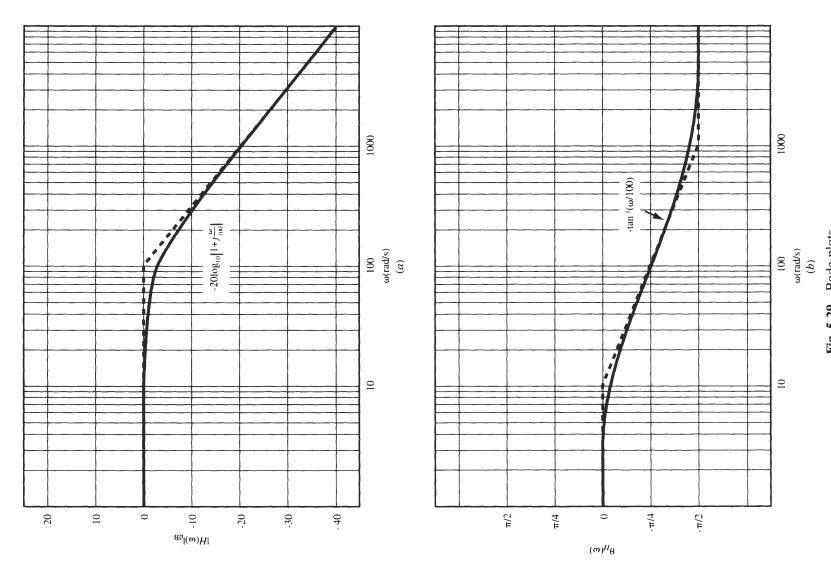


Fig. 5-29 Bode plots.

(c) First, we rewrite  $H(\omega)$  in standard form as

$$H(\omega) = \frac{10(1+j\omega)}{(1+j\omega/10)(1+j\omega/100)}$$

Then

$$|H(\omega)|_{dB} = 20 \log_{10} 10 + 20 \log_{10} |1 + j\omega| - 20 \log_{10} \left| 1 + j\frac{\omega}{10} \right| - 20 \log_{10} \left| 1 + j\frac{\omega}{100} \right|$$

Note that there are three corner frequencies,  $\omega = 1$ ,  $\omega = 10$ , and  $\omega = 100$ . At corner frequency  $\omega = 1$ 

$$H(1)|_{dB} = 20 + 20 \log_{10} \sqrt{2} - 20 \log_{10} \sqrt{1.01} - 20 \log_{10} \sqrt{1.0001} \approx 23 \text{ dB}$$

At corner frequency  $\omega = 10$ 

$$H(10)|_{dB} = 20 + 20 \log_{10} \sqrt{101} - 20 \log_{10} \sqrt{2} - 20 \log_{10} \sqrt{1.01} \approx 37 \text{ dB}$$

At corner frequency  $\omega = 100$ 

$$H(100)|_{dB} = 20 + 20 \log_{10} \sqrt{10,001} - 20 \log_{10} \sqrt{101} - 20 \log_{10} \sqrt{2} \approx 37 \text{ dB}$$

The Bode amplitude plot is sketched in Fig. 5-30(a). Each term contributing to the overall amplitude is also indicated. Next,

$$\theta_H(\omega) = \tan^{-1}\omega - \tan^{-1}\frac{\omega}{10} - \tan^{-1}\frac{\omega}{100}$$

Then

$$\theta_H(\omega) = \longrightarrow 0 - 0 - 0 = 0$$
 as  $\omega \longrightarrow 0$ 

$$\theta_H(\omega) = \longrightarrow \frac{\pi}{2} - \frac{\pi}{2} - \frac{\pi}{2} = -\frac{\pi}{2}$$
 as  $\omega \longrightarrow \infty$ 

and

$$\theta_H(1) = \tan^{-1}(1) - \tan^{-1}(0.1) - \tan^{-1}(0.01) = 0.676 \text{ rad}$$
  
 $\theta_H(10) = \tan^{-1}(10) - \tan^{-1}(1) - \tan^{-1}(0.1) = 0.586 \text{ rad}$   
 $\theta_H(100) = \tan^{-1}(100) - \tan^{-1}(10) - \tan^{-1}(1) = -0.696 \text{ rad}$ 

The plot of  $\theta_H(\omega)$  is sketched in Fig. 5-30(b).

**5.48.** An ideal  $(-\pi/2)$  radian (or  $-90^{\circ}$ ) phase shifter (Fig. 5-31) is defined by the frequency response

$$H(\omega) = \begin{cases} e^{-j(\pi/2)} & \omega > 0\\ e^{j(\pi/2)} & \omega < 0 \end{cases}$$
 (5.169)

- (a) Find the impulse response h(t) of this phase shifter.
- (b) Find the output y(t) of this phase shifter due to an arbitrary input x(t).
- (c) Find the output y(t) when  $x(t) = \cos \omega_0 t$ .
- (a) Since  $e^{-j\pi/2} = -j$  and  $e^{j\pi/2} = j$ ,  $H(\omega)$  can be rewritten as

$$H(\omega) = -j\operatorname{sgn}(\omega) \tag{5.170}$$

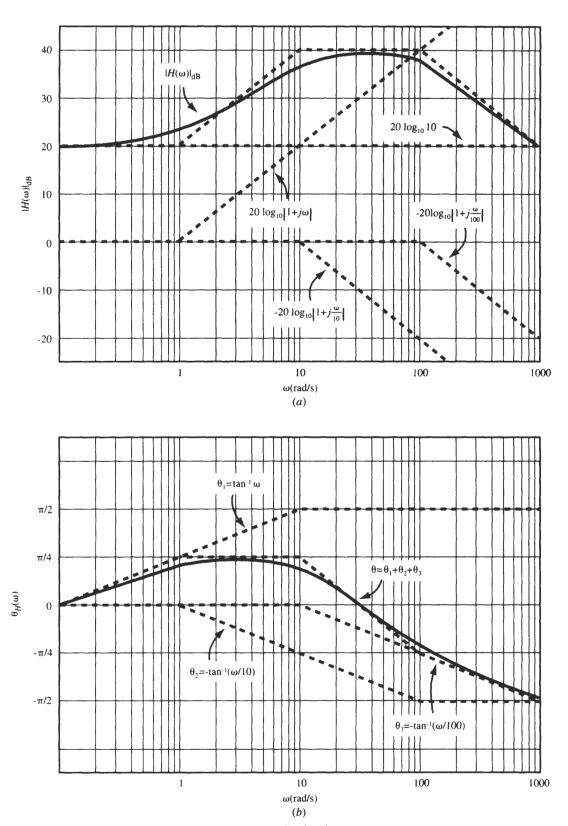


Fig. 5-30 Bode plots.

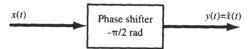


Fig. 5-31  $-\pi/2$  rad phase shifter.

where

$$\operatorname{sgn}(\omega) = \begin{cases} 1 & \omega > 0 \\ -1 & \omega < 0 \end{cases} \tag{5.171}$$

Now from Eq. (5.153)

$$\operatorname{sgn}(t) \longleftrightarrow \frac{2}{i\omega}$$

and by the duality property (5.54) we have

$$\frac{2}{it} \longleftrightarrow 2\pi \operatorname{sgn}(-\omega) = -2\pi \operatorname{sgn}(\omega)$$

or

$$\frac{1}{\pi t} \longleftrightarrow -j \operatorname{sgn}(\omega) \tag{5.172}$$

since  $sgn(\omega)$  is an odd function of  $\omega$ . Thus, the impulse response h(t) is given by

$$h(t) = \mathcal{F}^{-1}[H(\omega)] = \mathcal{F}^{-1}[-j\operatorname{sgn}(\omega)] = \frac{1}{\pi t}$$
 (5.173)

(b) By Eq. (2.6)

$$y(t) = x(t) * \frac{1}{\pi t} = \frac{1}{\pi} \int_{-\infty}^{\infty} \frac{x(\tau)}{t - \tau} d\tau$$
 (5.174)

The signal y(t) defined by Eq. (5.174) is called the *Hilbert transform* of x(t) and is usually denoted by  $\hat{x}(t)$ .

(c) From Eq. (5.144)

$$\cos \omega_0 t \longleftrightarrow \pi [\delta(\omega - \omega_0) + \delta(\omega + \omega_0)]$$

Then

$$Y(\omega) = X(\omega)H(\omega) = \pi [\delta(\omega - \omega_0) + \delta(\omega + \omega_0)][-j \operatorname{sgn}(\omega)]$$

$$= -j\pi \operatorname{sgn}(\omega_0)\delta(\omega - \omega_0) - j\pi \operatorname{sgn}(-\omega_0)\delta(\omega + \omega_0)$$

$$= -j\pi \delta(\omega - \omega_0) + j\pi \delta(\omega + \omega_0)$$

since  $sgn(\omega_0) = 1$  and  $sgn(-\omega_0) = -1$ . Thus, from Eq. (5.145) we get

$$y(t) = \sin \omega_0 t$$

Note that  $\cos(\omega_0 t - \pi/2) = \sin \omega_0 t$ .

**5.49.** Consider a causal continuous-time LTI system with frequency response

$$H(\omega) = A(\omega) + jB(\omega)$$

Show that the impulse response h(t) of the system can be obtained in terms of  $A(\omega)$  or  $B(\omega)$  alone.

Since the system is causal, by definition

$$h(t) = 0 \qquad t < 0$$

Accordingly,

$$h(-t) = 0 \qquad t > 0$$

Let

$$h(t) = h_e(t) + h_o(t)$$

where  $h_e(t)$  and  $h_o(t)$  are the even and odd components of h(t), respectively. Then from Eqs. (1.5) and (1.6) we can write

$$h(t) = 2h_{e}(t) = 2h_{o}(t)$$
 (5.175)

From Eqs. (5.61b) and (5.61c) we have

$$h_e(t) \longleftrightarrow A(\omega)$$
 and  $h_o(t) \longleftrightarrow jB(\omega)$ 

Thus, by Eq. (5.175)

$$h(t) = 2h_e(t) = 2\mathcal{F}^{-1}[A(\omega)]$$
  $t > 0$  (5.176a)

$$h(t) = 2h_o(t) = 2\mathcal{F}^{-1}[jB(\omega)]$$
  $t > 0$  (5.176b)

Equations (5.176a) and (5.176b) indicate that h(t) can be obtained in terms of  $A(\omega)$  or  $B(\omega)$  alone.

# 5.50. Consider a causal continuous-time LTI system with frequency response

$$H(\omega) = A(\omega) + jB(\omega)$$

If the impulse response h(t) of the system contains no impulses at the origin, then show that  $A(\omega)$  and  $B(\omega)$  satisfy the following equations:

$$A(\omega) = \frac{1}{\pi} \int_{-\infty}^{\infty} \frac{B(\lambda)}{\omega - \lambda} d\lambda$$
 (5.177a)

$$B(\omega) = -\frac{1}{\pi} \int_{-\infty}^{\infty} \frac{A(\lambda)}{\omega - \lambda} d\lambda$$
 (5.177b)

As in Prob. 5.49, let

$$h(t) = h_e(t) + h_o(t)$$

Since h(t) is causal, that is, h(t) = 0 for t < 0, we have

$$h_e(t) = -h_o(t) \qquad t < 0$$

Also from Eq. (5.175) we have

$$h_e(t) = h_o(t) \qquad t > 0$$

Thus, using Eq. (5.152), we can write

$$h_e(t) = h_o(t)\operatorname{sgn}(t) \tag{5.178a}$$

$$h_o(t) = h_e(t)\operatorname{sgn}(t) \tag{5.178b}$$

Now, from Eqs. (5.61b), (5.61c), and (5.153) we have

$$h_e(t) \longleftrightarrow A(\omega)$$
  $h_o(t) \longleftrightarrow jB(\omega)$   $\operatorname{sgn}(t) \longleftrightarrow \frac{2}{j\omega}$ 

Thus, by the frequency convolution theorem (5.59) we obtain

$$A(\omega) = \frac{1}{2\pi} j B(\omega) * \frac{2}{j\omega} = \frac{1}{\pi} B(\omega) * \frac{1}{\omega} = \frac{1}{\pi} \int_{-\infty}^{\infty} \frac{B(\lambda)}{\omega - \lambda} d\lambda$$

and

$$jB(\omega) = \frac{1}{2\pi}A(\omega) * \frac{2}{j\omega} = -j\frac{1}{\pi}A(\omega) * \frac{1}{\omega}$$

or

$$B(\omega) = -\frac{1}{\pi}A(\omega) * \frac{1}{\omega} = -\frac{1}{\pi}\int_{-\infty}^{\infty} \frac{A(\lambda)}{\omega - \lambda} d\lambda$$

Note that  $A(\omega)$  is the Hilbert transform of  $B(\omega)$  [Eq. (5.174)] and that  $B(\omega)$  is the negative of the Hilbert transform of  $A(\omega)$ .

**5.51.** The real part of the frequency response  $H(\omega)$  of a causal LTI system is known to be  $\pi\delta(\omega)$ . Find the frequency response  $H(\omega)$  and the impulse function h(t) of the system.

Let

$$H(\omega) = A(\omega) + jB(\omega)$$

Using Eq. (5.177b), with  $A(\omega) = \pi \delta(\omega)$ , we obtain

$$B(\omega) = -\frac{1}{\pi} \int_{-\infty}^{\infty} \frac{\pi \delta(\lambda)}{\omega - \lambda} d\lambda = -\int_{-\infty}^{\infty} \delta(\lambda) \frac{1}{\omega - \lambda} d\lambda = -\frac{1}{\omega}$$

Hence,

$$H(\omega) = \pi \delta(\omega) - j \frac{1}{\omega} = \pi \delta(\omega) + \frac{1}{j\omega}$$

and by Eq. (5.154)

$$h(t) = u(t)$$

#### **FILTERING**

5.52. Consider an ideal low-pass filter with frequency response

$$H(\omega) = \begin{cases} 1 & |\omega| < \omega_c \\ 0 & |\omega| > \omega_c \end{cases}$$

The input to this filter is

$$x(t) = \frac{\sin at}{\pi t}$$

- (a) Find the output y(t) for  $a < \omega_c$ .
- (b) Find the output y(t) for  $a > \omega_c$ .
- (c) In which case does the output suffer distortion?

(a) From Eq. (5.137) (Prob. 5.20) we have

$$x(t) = \frac{\sin at}{\pi t} \longleftrightarrow X(\omega) = p_a(\omega) = \begin{cases} 1 & |\omega| < a \\ 0 & |\omega| > a \end{cases}$$

Then when  $a < \omega_c$ , we have

$$Y(\omega) = X(\omega)H(\omega) = X(\omega)$$

Thus,

$$y(t) = x(t) = \frac{\sin at}{\pi t}$$

(b) When  $a > \omega_c$ , we have

$$Y(\omega) = X(\omega)H(\omega) = H(\omega)$$

Thus,

$$y(t) = h(t) = \frac{\sin \omega_c t}{\pi t}$$

- (c) In case (a), that is, when  $\omega_c > a$ , y(t) = x(t) and the filter does not produce any distortion. In case (b), that is, when  $\omega_c < a$ , y(t) = h(t) and the filter produces distortion.
- 5.53. Consider an ideal low-pass filter with frequency response

$$H(\omega) = \begin{cases} 1 & |\omega| < 4\pi \\ 0 & |\omega| > 4\pi \end{cases}$$

The input to this filter is the periodic square wave shown in Fig. 5-27. Find the output y(t).

Setting A = 10,  $T_0 = 2$ , and  $\omega_0 = 2\pi/T_0 = \pi$  in Eq. (5.107) (Prob. 5.5), we get

$$x(t) = 5 + \frac{20}{\pi} \left( \sin \pi t + \frac{1}{3} \sin 3\pi t + \frac{1}{5} \sin 5\pi t + \cdots \right)$$

Since the cutoff frequency  $\omega_c$  of the filter is  $4\pi$  rad, the filter passes all harmonic components of x(t) whose angular frequencies are less than  $4\pi$  rad and rejects all harmonic components of x(t) whose angular frequencies are greater than  $4\pi$  rad. Therefore,

$$y(t) = 5 + \frac{20}{\pi} \sin \pi t + \frac{20}{3\pi} \sin 3\pi t$$

**5.54.** Consider an ideal low-pass filter with frequency response

$$H(\omega) = \begin{cases} 1 & |\omega| < \omega_c \\ 0 & |\omega| > \omega_c \end{cases}$$

The input to this filter is

$$x(t) = e^{-2t}u(t)$$

Find the value of  $\omega_c$  such that this filter passes exactly one-half of the normalized energy of the input signal x(t).

From Eq. (5.155)

$$X(\omega) = \frac{1}{2 + j\omega}$$

Then

$$Y(\omega) = X(\omega)H(\omega) = \begin{cases} \frac{1}{2+j\omega} & |\omega| < \omega_c \\ 0 & |\omega| > \omega_c \end{cases}$$

The normalized energy of x(t) is

$$E_x = \int_{-\infty}^{\infty} |x(t)|^2 dt = \int_{0}^{\infty} e^{-4t} dt = \frac{1}{4}$$

Using Parseval's identity (5.64), the normalized energy of y(t) is

$$E_{y} = \int_{-\infty}^{\infty} |y(t)|^{2} dt = \frac{1}{2\pi} \int_{-\infty}^{\infty} |Y(\omega)|^{2} d\omega = \frac{1}{2\pi} \int_{-\omega_{c}}^{\omega_{c}} \frac{d\omega}{4 + \omega^{2}}$$
$$= \frac{1}{\pi} \int_{0}^{\omega_{c}} \frac{d\omega}{4 + \omega^{2}} = \frac{1}{2\pi} \tan^{-1} \frac{\omega_{c}}{2} = \frac{1}{2} E_{x} = \frac{1}{8}$$

from which we obtain

$$\frac{\omega_c}{2} = \tan \frac{\pi}{4} = 1$$
 and  $\omega_c = 2 \text{ rad/s}$ 

5.55. The equivalent bandwidth of a filter with frequency response  $H(\omega)$  is defined by

$$W_{\text{eq}} = \frac{1}{|H(\omega)|_{\text{max}}^2} \int_0^\infty |H(\omega)|^2 d\omega \qquad (5.179)$$

where  $|H(\omega)|_{\text{max}}$  denotes the maximum value of the magnitude spectrum. Consider the low-pass RC filter shown in Fig. 5-6(a).

- (a) Find its 3-dB bandwidth  $W_{3 \text{ dB}}$ .
- (b) Find its equivalent bandwidth  $W_{eq}$ .
- (a) From Eq. (5.91) the frequency response  $H(\omega)$  of the RC filter is given by

$$H(\omega) = \frac{1}{1 + j\omega RC} = \frac{1}{1 + j(\omega/\omega_0)}$$

where  $\omega_0 = 1/RC$ . Now

$$|H(\omega)| = \frac{1}{\left[1 + \left(\omega/\omega_0\right)^2\right]^{1/2}}$$

The amplitude spectrum  $|H(\omega)|$  is plotted in Fig. 5-6(b). When  $\omega = \omega_0 = 1/RC$ ,  $|H(\omega_0)| = 1/\sqrt{2}$ . Thus, the 3-dB bandwidth of the RC filter is given by

$$W_{3 \text{ dB}} = \omega_0 = \frac{1}{RC}$$

(b) From Fig. 5-6(b) we see that |H(0)| = 1 is the maximum of the magnitude spectrum. Rewriting  $H(\omega)$  as

$$H(\omega) = \frac{1}{1+j\omega RC} = \frac{1}{RC} \frac{1}{1/RC+j\omega}$$

and using Eq. (5.179), the equivalent bandwidth of the RC filter is given by (Fig. 5-32)

$$W_{\text{eq}} = \frac{1}{(RC)^2} \int_0^\infty \frac{d\omega}{(1/RC)^2 + \omega^2} = \frac{1}{(RC)^2} \frac{\pi}{2/RC} = \frac{\pi}{2RC}$$

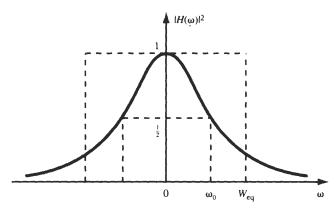


Fig. 5-32 Filter bandwidth.

5.56. The risetime  $t_r$  of the low-pass RC filter in Fig. 5-6(a) is defined as the time required for a unit step response to go from 10 to 90 percent of its final value. Show that

$$t_r = \frac{0.35}{f_{3 \text{ dB}}}$$

where  $f_{3 \text{ dB}} = W_{3 \text{ dB}}/2\pi = 1/2\pi RC$  is the 3-dB bandwidth (in hertz) of the filter.

From the frequency response  $H(\omega)$  of the RC filter, the impulse response is

$$h(t) = \frac{1}{RC}e^{-t/RC}u(t)$$

Then, from Eq. (2.12) the unit step response s(t) is found to be

$$s(t) = \int_0^t h(\tau) d\tau = \int_0^t \frac{1}{RC} e^{-\tau/RC} d\tau = (1 - e^{-t/RC}) u(t)$$

which is sketched in Fig. 5-33. By definition of the risetime

$$t_r = t_2 - t_1$$

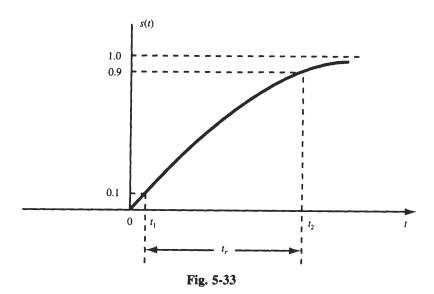
where

$$s(t_1) = 1 - e^{-t_1/RC} = 0.1 \longrightarrow e^{-t_1/RC} = 0.9$$

$$s(t_2) = 1 - e^{-t_2/RC} = 0.9 \longrightarrow e^{-t_2/RC} = 0.1$$

Dividing the first equation by the second equation on the right-hand side, we obtain

$$e^{(t_2-t_1)/RC}=9$$



and

$$t_r = t_2 - t_1 = RC \ln(9) = 2.197RC = \frac{2.197}{2\pi f_{3 \text{ dB}}} = \frac{0.35}{f_{3 \text{ dB}}}$$

which indicates the inverse relationship between bandwidth and risetime.

5.57. Another definition of bandwidth for a signal x(t) is the 90 percent energy containment bandwidth  $W_{90}$ , defined by

$$\frac{1}{2\pi} \int_{-W_{co}}^{W_{90}} |X(\omega)|^2 d\omega = \frac{1}{\pi} \int_{0}^{W_{90}} |X(\omega)|^2 d\omega = 0.9E_x$$
 (5.180)

where  $E_x$  is the normalized energy content of signal x(t). Find the  $W_{90}$  for the following signals:

(a) 
$$x(t) = e^{-at}u(t), a > 0$$

(a) 
$$x(t) = e^{-at}u(t), a > 0$$
(b) 
$$x(t) = \frac{\sin at}{\pi t}$$

From Eq. (5.155)

$$x(t) = e^{-at}u(t) \longleftrightarrow X(\omega) = \frac{1}{a+j\omega}$$

From Eq. (1.14)

$$E_x = \int_{-\infty}^{\infty} |x(t)|^2 dt = \int_{0}^{\infty} e^{-2at} dt = \frac{1}{2a}$$

Now, by Eq. (5.180)

$$\frac{1}{\pi} \int_0^{W_{90}} |X(\omega)|^2 d\omega = \frac{1}{\pi} \int_0^{W_{90}} \frac{d\omega}{a^2 + \omega^2} = \frac{1}{a\pi} \tan^{-1} \left(\frac{W_{90}}{a}\right) = 0.9 \frac{1}{2a}$$

from which we get

$$\tan^{-1}\left(\frac{W_{90}}{a}\right) = 0.45\pi$$

Thus.

$$W_{90} = a \tan(0.45\pi) = 6.31a \text{ rad/s}$$

(b) From Eq. (5.137)

$$x(t) = \frac{\sin at}{\pi t} \longleftrightarrow X(\omega) = p_a(\omega) = \begin{cases} 1 & |\omega| < a \\ 0 & |\omega| > a \end{cases}$$

Using Parseval's identity (5.64), we have

$$E_{x} = \frac{1}{2\pi} \int_{-\infty}^{\infty} |X(\omega)|^{2} dt = \frac{1}{\pi} \int_{0}^{\infty} |X(\omega)|^{2} d\omega = \frac{1}{\pi} \int_{0}^{a} d\omega = \frac{a}{\pi}$$

Then, by Eq. (5.180)

$$\frac{1}{\pi} \int_0^{W_{90}} |X(\omega)|^2 d\omega = \frac{1}{\pi} \int_0^{W_{90}} d\omega = \frac{W_{90}}{\pi} = 0.9 \frac{a}{\pi}$$

from which we get

$$W_{90} = 0.9a \text{ rad/s}$$

Note that the absolute bandwidth of x(t) is a (radians/second).

**5.58.** Let x(t) be a real-valued band-limited signal specified by [Fig. 5-34(b)]

$$X(\omega) = 0$$
  $|\omega| > \omega_M$ 

Let  $x_s(t)$  be defined by

$$x_s(t) = x(t)\delta_{T_s}(t) = x(t)\sum_{k=-\infty}^{\infty} \delta(t - kT_s)$$
 (5.181)

- (a) Sketch  $x_s(t)$  for  $T_s < \pi/\omega_M$  and for  $T_s > \pi/\omega_M$ .
- (b) Find and sketch the Fourier spectrum  $X_s(\omega)$  of  $x_s(t)$  for  $T_s < \pi/\omega_M$  and for  $T_s > \pi/\omega_M$ .
- (a) Using Eq. (1.26), we have

$$x_{s}(t) = x(t)\delta_{T_{s}}(t) = x(t)\sum_{k=-\infty}^{\infty} \delta(t - kT_{s})$$

$$= \sum_{k=-\infty}^{\infty} x(t)\delta(t - kT_{s}) = \sum_{k=-\infty}^{\infty} x(kT_{s})\delta(t - kT_{s})$$
(5.182)

The sampled signal  $x_s(t)$  is sketched in Fig. 5-34(c) for  $T_s < \pi/\omega_M$ , and in Fig. 5-34(i) for  $T_c > \pi/\omega_M$ .

The signal  $x_s(t)$  is called the *ideal sampled signal*,  $T_s$  is referred to as the *sampling interval* (or *period*), and  $f_s = 1/T_s$  is referred to as the *sampling rate* (or *frequency*).

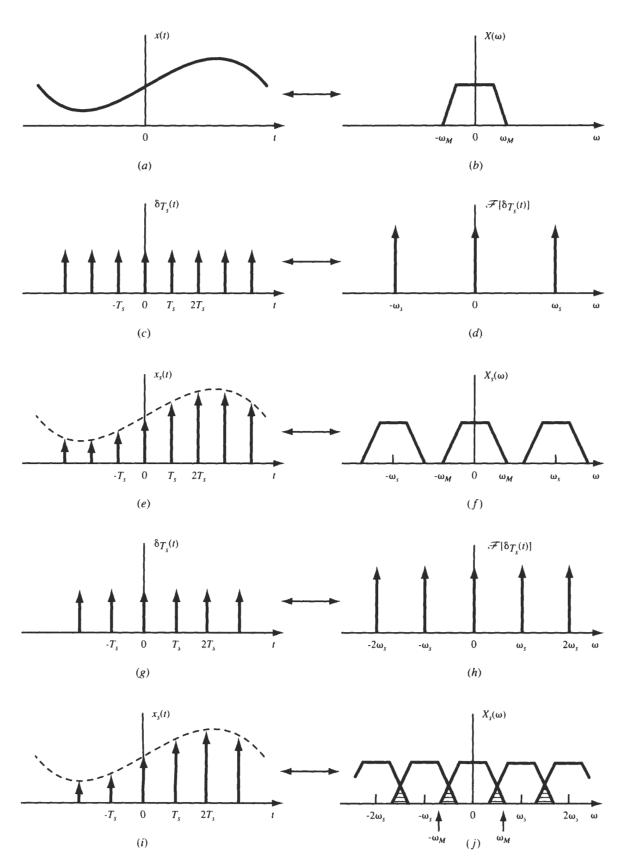


Fig. 5-34 Ideal sampling.

(b) From Eq. (5.147) (Prob. 5.25) we have

$$\delta_{T_s}(t) \longleftrightarrow \omega_s \sum_{k=-\infty}^{\infty} \delta(\omega - k\omega_s)$$
  $\omega_s = \frac{2\pi}{T_s}$ 

Let

$$X_{s}(t) \longleftrightarrow X_{s}(\omega)$$

Then, according to the frequency convolution theorem (5.59), we have

$$X_{s}(\omega) = \mathcal{F}\left[x(t)\delta_{T_{s}}(t)\right] = \frac{1}{2\pi}\left[X(\omega) * \omega_{s} \sum_{k=-\infty}^{\infty} \delta(\omega - k\omega_{s})\right]$$
$$= \frac{1}{T_{s}} \sum_{k=-\infty}^{\infty} X(\omega) * \delta(\omega - k\omega_{s})$$

Using Eq. (1.26), we obtain

$$X_s(\omega) = \frac{1}{T_s} \sum_{k=-\infty}^{\infty} X(\omega - k\omega_s)$$
 (5.183)

which shows that  $X_s(\omega)$  consists of periodically repeated replicas of  $X(\omega)$  centered about  $k\omega_s$  for all k. The Fourier spectrum  $X_s(\omega)$  is shown in Fig. 5-34(f) for  $T_s < \pi/\omega_M$  (or  $\omega_s > 2\omega_M$ ), and in Fig. 5-34(f) for  $T_s > \pi/\omega_M$  (or  $\omega_s < 2\omega_M$ ), where  $\omega_s = 2\pi/T_s$ . It is seen that no overlap of the replicas  $X(\omega - k\omega_s)$  occurs in  $X_s(\omega)$  for  $\omega_s \ge 2\omega_M$  and that overlap of the spectral replicas is produced for  $\omega_s < 2\omega_M$ . This effect is known as aliasing.

**5.59.** Let x(t) be a real-valued band-limited signal specified by

$$X(\omega) = 0$$
  $|\omega| > \omega_{M}$ 

Show that x(t) can be expressed as

$$x(t) = \sum_{k=-\infty}^{\infty} x(kT_s) \frac{\sin \omega_M (t - kT_s)}{\omega_M (t - kT_s)}$$
 (5.184)

where  $T_s = \pi/\omega_M$ . Let

$$x(t) \longleftrightarrow X(\omega)$$
$$x_s(t) = x(t)\delta_{T_s}(t) \longleftrightarrow X_s(\omega)$$

From Eq. (5.183) we have

$$T_s X_s(\omega) = \sum_{k=-\infty}^{\infty} X(\omega - k\omega_s)$$
 (5.185)

Then, under the following two conditions,

(1) 
$$X(\omega) = 0, |\omega| > \omega_M$$
 and (2)  $T_s = \frac{\pi}{\omega_M}$ 

we see from Eq. (5.185) that

$$X(\omega) = \frac{\pi}{\omega_M} X_s(\omega) \qquad |\omega| < \omega_M \qquad (5.186)$$

Next, taking the Fourier transform of Eq. (5.182), we have

$$X_s(\omega) = \sum_{k=-\infty}^{\infty} x(kT_s)e^{-jkT_s\omega}$$
 (5.187)

Substituting Eq. (5.187) into Eq. (5.186), we obtain

$$X(\omega) = \frac{\pi}{\omega_M} \sum_{k=-\infty}^{\infty} x(kT_s) e^{-jkT_s\omega} \qquad |\omega| < \omega_M$$
 (5.188)

Taking the inverse Fourier transform of Eq. (5.188), we get

$$x(t) = \frac{1}{2\pi} \int_{-\infty}^{\infty} X(\omega) e^{j\omega t} d\omega$$

$$= \frac{1}{2\omega_M} \int_{-\omega_M}^{\omega_M} \sum_{k=-\infty}^{\infty} x(kT_s) e^{j\omega(t-kT_s)} d\omega$$

$$= \sum_{k=-\infty}^{\infty} x(kT_s) \frac{1}{2\omega_M} \int_{-\omega_M}^{\omega_M} e^{j\omega(t-kT_s)} d\omega$$

$$= \sum_{k=-\infty}^{\infty} x(kT_s) \frac{\sin \omega_M (t-kT_s)}{\omega_M (t-kT_s)}$$

From Probs. 5.58 and 5.59 we conclude that a band-limited signal which has no frequency components higher that  $f_M$  hertz can be recovered completely from a set of samples taken at the rate of  $f_s$  ( $\geq 2f_M$ ) samples per second. This is known as the *uniform sampling theorem* for low-pass signals. We refer to  $T_s = \pi/\omega_M = 1/2f_M$  ( $\omega_M = 2\pi f_M$ ) as the Nyquist sampling interval and  $f_s = 1/T_s = 2f_M$  as the Nyquist sampling rate.

**5.60.** Consider the system shown in Fig. 5-35(a). The frequency response  $H(\omega)$  of the ideal low-pass filter is given by [Fig. 5-35(b)]

$$H(\omega) = T_s p_{\omega_c}(\omega) = \begin{cases} T_s & |\omega| < \omega_c \\ 0 & |\omega| > \omega_c \end{cases}$$

Show that if  $\omega_c = \omega_s/2$ , then for any choice of  $T_s$ ,

$$y(mT_s) = x(mT_s)$$
  $m = 0, \pm 1, \pm 2, ...$ 

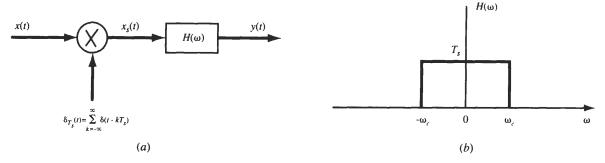


Fig. 5-35

From Eq. (5.137) the impulse response h(t) of the ideal low-pass filter is given by

$$h(t) = T_s \frac{\sin \omega_c t}{\pi t} = \frac{T_s \omega_c}{\pi} \frac{\sin \omega_c t}{\omega_c t}$$
 (5.189)

From Eq. (5.182) we have

$$x_s(t) = x(t)\delta_{T_s}(t) = \sum_{k=-\infty}^{\infty} x(kT_s)\delta(t - kT_s)$$

By Eq. (2.6) and using Eqs. (2.7) and (1.26), the output y(t) is given by

$$y(t) = x_s(t) * h(t) = \left[ \sum_{k=-\infty}^{\infty} x(kT_s)\delta(t - kT_s) \right] * h(t)$$

$$= \sum_{k=-\infty}^{\infty} x(kT_s) [h(t) * \delta(t - kT_s)]$$

$$= \sum_{k=-\infty}^{\infty} x(kT_s)h(t - kT_s)$$

Using Eq. (5.189), we get

$$y(t) = \sum_{k=-\infty}^{\infty} x(kT_s) \frac{T_s \omega_c}{\pi} \frac{\sin \omega_c (t - kT_s)}{\omega_c (t - kT_s)}$$

If  $\omega_c = \omega_s/2$ , then  $T_s \omega_c/\pi = 1$  and we have

$$y(t) = \sum_{k=-\infty}^{\infty} x(kT_s) \frac{\sin[\omega_s(t-kT_s)/2]}{\omega_s(t-kT_s)/2}$$

Setting  $t = mT_s$  (m = integer) and using the fact that  $\omega_s T_s = 2\pi$ , we get

$$y(mT_s) = \sum_{k=-\infty}^{\infty} x(kT_s) \frac{\sin \pi(m-k)}{\pi(m-k)}$$

Since

$$\frac{\sin \pi (m-k)}{\pi (m-k)} = \begin{cases} 0 & m \neq k \\ 1 & m = k \end{cases}$$

we have

$$y(mT_s) = x(mT_s)$$
  $m = 0, \pm 1, \pm 2,...$ 

which shows that without any restriction on x(t),  $y(mT_s) = x(mT_s)$  for any integer value of m. Note from the sampling theorem (Probs. 5.58 and 5.59) that if  $\omega_s = 2\pi/T_s$  is greater than twice the highest frequency present in x(t) and  $\omega_c = \omega_s/2$ , then y(t) = x(t). If this condition on the bandwidth of x(t) is not satisfied, then  $y(t) \neq x(t)$ . However, if  $\omega_c = \omega_s/2$ , then  $y(mT_s) = x(mT_s)$  for any integer value of m.

# **Supplementary Problems**

**5.61.** Consider a rectified sine wave signal x(t) defined by

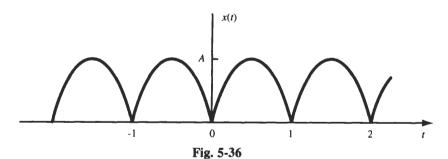
$$x(t) = |A\sin \pi t|$$

- (a) Sketch x(t) and find its fundamental period.
- (b) Find the complex exponential Fourier series of x(t).
- (c) Find the trigonometric Fourier series of x(t).

Ans. (a) X(t) is sketched in Fig. 5-36 and  $T_0 = 1$ .

(b) 
$$x(t) = -\frac{2A}{\pi} \sum_{k=-\infty}^{\infty} \frac{1}{4k^2 - 1} e^{jk2\pi t}$$

(c) 
$$x(t) = \frac{2A}{\pi} - \frac{4A}{\pi} \sum_{k=1}^{\infty} \frac{1}{4k^2 - 1} \cos k 2\pi t$$



**5.62.** Find the trigonometric Fourier series of a periodic signal x(t) defined by

$$x(t) = t^{2}, -\pi < t < \pi \quad \text{and} \quad x(t + 2\pi) = x(t)$$
Ans.  $x(t) = \frac{\pi^{2}}{3} + 4 \sum_{k=1}^{\infty} \frac{(-1)^{k}}{k^{2}} \cos kt$ 

**5.63.** Using the result from Prob. 5.10, find the trigonometric Fourier series of the signal x(t) shown in Fig. 5-37.

Ans. 
$$x(t) = \frac{A}{2} - \frac{A}{\pi} \sum_{k=1}^{\infty} \frac{1}{k} \sin k \omega_0 t$$
  $\omega_0 = \frac{2\pi}{T_0}$ 

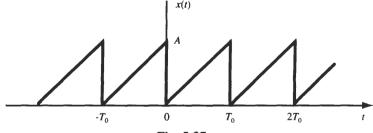


Fig. 5-37

**5.64.** Derive the harmonic form Fourier series representation (5.15) from the trigonometric Fourier series representation (5.8).

*Hint*: Rewrite  $a_k \cos k \omega_0 t + b_k \sin k \omega_0 t$  as

$$\sqrt{a_k^2 + b_k^2} \left[ \frac{a_k}{\left(a_k^2 + b_k^2\right)^{1/2}} \cos k\omega_0 t + \frac{b_k}{\left(a_k^2 + b_k^2\right)^{1/2}} \sin k\omega_0 t \right]$$

and use the trigonometric formula cos(A - B) = cos A cos B + sin A sin B.

**5.65.** Show that the mean-square value of a real periodic signal x(t) is the sum of the mean-square values of its harmonics.

Hint: Use Parseval's identity (5.21) for the Fourier series and Eq. (5.168).

5.66. Show that if

$$x(t) \longleftrightarrow X(\omega)$$

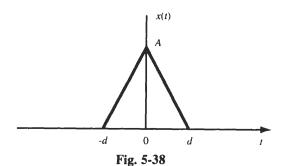
then

$$x^{(n)}(t) = \frac{d^n x(t)}{dt^n} \longleftrightarrow (j\omega)^n X(\omega)$$

*Hint:* Repeat the time-differentiation property (5.55).

**5.67.** Using the differentiation technique, find the Fourier transform of the triangular pulse signal shown in Fig. 5-38.

Ans. 
$$Ad \left[ \frac{\sin(\omega d/2)}{\omega d/2} \right]^2$$



**5.68.** Find the inverse Fourier transform of

$$X(\omega) = \frac{1}{(a+j\omega)^N}$$

Hint: Differentiate Eq. (5.155) N times with respect to (a).

Ans. 
$$\frac{t^{N-1}}{(N-1)!}e^{-at}u(t)$$

5.69. Find the inverse Fourier transform of

$$X(\omega) = \frac{1}{2 - \omega^2 + j3\omega}$$

Hint: Note that

$$2 - \omega^2 + j3\omega = 2 + (j\omega)^2 + j3\omega = (1 + j\omega)(2 + j\omega)$$

and apply the technique of partial-fraction expansion.

Ans. 
$$x(t) = (e^{-t} - e^{-2t})u(t)$$

Verify the frequency differentiation property (5.56), that is,

$$(-jt)x(t)\longleftrightarrow \frac{dX(\omega)}{d\omega}$$

Hint: Use definition (5.31) and proceed in a manner similar to Prob. 5.28.

**5.71.** Find the Fourier transform of each of the following signals:

- (a)  $x(t) = \cos \omega_0 t u(t)$
- (b)  $x(t) = \sin \omega_0 t u(t)$
- (c)  $x(t) = e^{-at} \cos \omega_0 t u(t)$ , a > 0
- (d)  $x(t) = e^{-at} \sin \omega_0 t u(t), a > 0$

Hint: Use multiplication property (5.59).

Ans. (a) 
$$X(\omega) = \frac{\pi}{2}\delta(\omega - \omega_0) + \frac{\pi}{2}\delta(\omega + \omega_0) + \frac{j\omega}{(j\omega)^2 + \omega_0^2}$$
(b) 
$$X(\omega) = \frac{\pi}{2j}\delta(\omega - \omega_0) - \frac{\pi}{2j}\delta(\omega + \omega_0) + \frac{\omega_0}{(j\omega)^2 + \omega_0^2}$$

(b) 
$$X(\omega) = \frac{1}{2j}\delta(\omega - \omega_0) - \frac{1}{2j}\delta(\omega + \omega_0) + \frac{1}{(j\omega)^2}$$

(c) 
$$X(\omega) = \frac{a+j\omega}{(a+j\omega)^2 + \omega_0^2}$$

$$(d) \quad X(\omega) = \frac{\omega_0}{\left(a + j\omega\right)^2 + \omega_0^2}$$

Let x(t) be a signal with Fourier transform  $X(\omega)$  given by

$$X(\omega) = \begin{cases} 1 & |\omega| < 1 \\ 0 & |\omega| > 1 \end{cases}$$

Consider the signal

$$y(t) = \frac{d^2x(t)}{dt^2}$$

Find the value of

$$\int_{-\infty}^{\infty} |y(t)|^2 dt$$

Use Parseval's identity (5.64) for the Fourier transform. Hint:

 $1/3\pi$ Ans.

5.73. Let x(t) be a real signal with the Fourier transform  $X(\omega)$ . The analytical signal  $x_+(t)$  associated with x(t) is a complex signal defined by

$$x_{+}(t) = x(t) + j\hat{x}(t)$$

where  $\hat{x}(t)$  is the Hilbert transform of x(t).

- (a) Find the Fourier transform  $X_{+}(\omega)$  of  $x_{+}(t)$ .
- (b) Find the analytical signal  $x_+(t)$  associated with  $\cos \omega_0 t$  and its Fourier transform  $X_+(\omega)$ .

Ans. (a) 
$$X_{+}(\omega) = 2X(\omega)u(\omega) = \begin{cases} 2X(\omega) & \omega > 0 \\ 0 & \omega < 0 \end{cases}$$
  
(b)  $X_{+}(t) = e^{j\omega_0 t}, X_{+}(\omega) = 2\pi \delta(\omega - \omega_0)$ 

5.74. Consider a continuous-time LTI system with frequency response  $H(\omega)$ . Find the Fourier transform  $S(\omega)$  of the unit step response s(t) of the system.

Hint: Use Eq. (2.12) and the integration property (5.57).

Ans. 
$$S(\omega) = \pi H(0)\delta(\omega) + (1/j\omega)H(\omega)$$

5.75. Consider the RC filter shown in Fig. 5-39. Find the frequency response  $H(\omega)$  of this filter and discuss the type of filter.

Ans. 
$$H(\omega) = \frac{j\omega}{(1/RC) + j\omega}$$
, high-pass filter

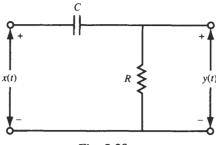


Fig. 5-39

5.76. Determine the 99 percent energy containment bandwidth for the signal

$$x(t) = \frac{1}{t^2 + a^2}$$

Ans.  $W_{99} = 2.3/a$  radians/second or  $f_{99} = 0.366/a$  hertz

5.77. The sampling theorem in the frequency domain states that if a real signal x(t) is a duration-limited signal, that is,

$$x(t) = 0 \qquad |t| > t_M$$

then its Fourier transform  $X(\omega)$  can be uniquely determined from its values  $X(n\pi/t_M)$  at a series of equidistant points spaced  $\pi/t_M$  apart. In fact,  $X(\omega)$  is given by

$$X(\omega) = \sum_{n=-\infty}^{\infty} X\left(\frac{n\pi}{t_M}\right) \frac{\sin(\omega t_M - n\pi)}{\omega t_M - n\pi}$$

Verify the above sampling theorem in the frequency domain.

*Hint:* Expand x(t) in a complex Fourier series and proceed in a manner similar to that for Prob. 5.59.

# Fourier Analysis of Discrete-Time Signals and Systems

#### 6.1 INTRODUCTION

In this chapter we present the Fourier analysis in the context of discrete-time signals (sequences) and systems. The Fourier analysis plays the same fundamental role in discrete time as in continuous time. As we will see, there are many similarities between the techniques of discrete-time Fourier analysis and their continuous-time counterparts, but there are also some important differences.

#### 6.2 DISCRETE FOURIER SERIES

# A. Periodic Sequences:

In Chap. 1 we defined a discrete-time signal (or sequence) x[n] to be periodic if there is a positive integer N for which

$$x[n+N] = x[n] \qquad \text{all } n \tag{6.1}$$

The fundamental period  $N_0$  of x[n] is the smallest positive integer N for which Eq. (6.1) is satisfied.

As we saw in Sec. 1.4, the complex exponential sequence

$$x[n] = e^{j(2\pi/N_0)n} = e^{j\Omega_0 n}$$
 (6.2)

where  $\Omega_0 = 2\pi/N_0$ , is a periodic sequence with fundamental period  $N_0$ . As we discussed in Sec. 1.4C, one very important distinction between the discrete-time and the continuous-time complex exponential is that the signals  $e^{j\omega_0 t}$  are distinct for distinct values of  $\omega_0$ , but the sequences  $e^{j\Omega_0 n}$ , which differ in frequency by a multiple of  $2\pi$ , are identical. That is,

$$e^{j(\Omega_0 + 2\pi k)n} = e^{j\Omega_0 n} e^{j2\pi kn} = e^{j\Omega_0 n}$$
(6.3)

Let

$$\Psi_k[n] = e^{jk\Omega_0 n} \qquad \Omega_0 = \frac{2\pi}{N_0} \qquad k = 0, \pm 1, \pm 2, \dots$$
(6.4)

Then by Eq. (6.3) we have

$$\Psi_0[n] = \Psi_{N_0}[n] \qquad \Psi_1[n] = \Psi_{N_0+1}[n] \qquad \dots \qquad \Psi_k[n] = \Psi_{N_0+k}[n] \qquad \dots$$
(6.5)

and more generally,

$$\Psi_k[n] = \Psi_{k+mN_0}[n] \qquad m = \text{integer}$$
 (6.6)

Thus, the sequences  $\Psi_k[n]$  are distinct only over a range of  $N_0$  successive values of k.

# **B.** Discrete Fourier Series Representation:

The discrete Fourier series representation of a periodic sequence x[n] with fundamental period  $N_0$  is given by

$$x[n] = \sum_{k=0}^{N_0 - 1} c_k e^{jk\Omega_0 n} \qquad \Omega_0 = \frac{2\pi}{N_0}$$
 (6.7)

where  $c_k$  are the Fourier coefficients and are given by (Prob. 6.2)

$$c_k = \frac{1}{N_0} \sum_{n=0}^{N_0 - 1} x[n] e^{-jk\Omega_0 n}$$
 (6.8)

Because of Eq. (6.5) [or Eq. (6.6)], Eqs. (6.7) and (6.8) can be rewritten as

$$x[n] = \sum_{k = \langle N_0 \rangle} c_k e^{jk\Omega_0 n} \qquad \Omega_0 = \frac{2\pi}{N_0}$$
 (6.9)

$$c_{k} = \frac{1}{N_{0}} \sum_{n = \langle N_{0} \rangle} x[n] e^{-jk\Omega_{0}n}$$
 (6.10)

where  $\sum_{k=\langle N_0 \rangle}$  denotes that the summation is on k as k varies over a range of  $N_0$  successive integers. Setting k=0 in Eq. (6.10), we have

$$c_0 = \frac{1}{N_0} \sum_{n = \langle N_0 \rangle} x[n] \tag{6.11}$$

which indicates that  $c_0$  equals the average value of x[n] over a period.

The Fourier coefficients  $c_k$  are often referred to as the spectral coefficients of x[n].

# C. Convergence of Discrete Fourier Series:

Since the discrete Fourier series is a finite series, in contrast to the continuous-time case, there are no convergence issues with discrete Fourier series.

#### D. Properties of Discrete Fourier Series:

# 1. Periodicity of Fourier Coefficients:

From Eqs. (6.5) and (6.7) [or (6.9)], we see that

$$c_{k+N_0} = c_k \tag{6.12}$$

which indicates that the Fourier series coefficients  $c_k$  are periodic with fundamental period  $N_0$ .

#### 2. Duality:

From Eq. (6.12) we see that the Fourier coefficients  $c_k$  form a periodic sequence with fundamental period  $N_0$ . Thus, writing  $c_k$  as c[k], Eq. (6.10) can be rewritten as

$$c[k] = \sum_{n = \langle N_0 \rangle} \frac{1}{N_0} x[n] e^{-jk\Omega_0 n}$$
 (6.13)

Let n = -m in Eq. (6.13). Then

$$c[k] = \sum_{m = \langle N_0 \rangle} \frac{1}{N_0} x[-m] e^{jk\Omega_0 m}$$

Letting k = n and m = k in the above expression, we get

$$c[n] = \sum_{k = \langle N_0 \rangle} \frac{1}{N_0} x[-k] e^{jk\Omega_0 n}$$
(6.14)

Comparing Eq. (6.14) with Eq. (6.9), we see that  $(1/N_0)x[-k]$  are the Fourier coefficients of c[n]. If we adopt the notation

$$x[n] \stackrel{\text{DFS}}{\longleftrightarrow} c_k = c[k] \tag{6.15}$$

to denote the discrete Fourier series pair, then by Eq. (6.14) we have

$$c[n] \stackrel{\text{DFS}}{\longleftrightarrow} \frac{1}{N_0} x[-k] \tag{6.16}$$

Equation (6.16) is known as the *duality* property of the discrete Fourier series.

# 3. Other Properties:

When x[n] is real, then from Eq. (6.8) or [Eq. (6.10)] and Eq. (6.12) it follows that

$$c_{-k} = c_{N_0 - k} = c_k^* (6.17)$$

where \* denotes the complex conjugate.

# **Even and Odd Sequences:**

When x[n] is real, let

$$x[n] = x_e[n] + x_o[n]$$

where  $x_{e}[n]$  and  $x_{o}[n]$  are the even and odd components of x[n], respectively. Let

$$x[n] \stackrel{\text{DFS}}{\longleftrightarrow} c_k$$

Then

$$x_e[n] \stackrel{\text{DFS}}{\longleftrightarrow} \text{Re}[c_k]$$
 (6.18a)

$$x_o[n] \stackrel{\text{DFS}}{\longleftrightarrow} j \operatorname{Im}[c_k]$$
 (6.18b)

Thus, we see that if x[n] is real and even, then its Fourier coefficients are real, while if x[n] is real and odd, its Fourier coefficients are imaginary.

#### E. Parseval's Theorem:

If x[n] is represented by the discrete Fourier series in Eq. (6.9), then it can be shown that (Prob. 6.10)

$$\frac{1}{N_0} \sum_{n = \langle N_0 \rangle} |x[n]|^2 = \sum_{k = \langle N_0 \rangle} |c_k|^2$$
 (6.19)

Equation (6.19) is called *Parseval's identity* (or *Parseval's theorem*) for the discrete Fourier series.

## **6.3 THE FOURIER TRANSFORM**

#### A. From Discrete Fourier Series to Fourier Transform:

Let x[n] be a nonperiodic sequence of finite duration. That is, for some positive integer  $N_1$ ,

$$x[n] = 0 \qquad |n| > N_1$$

Such a sequence is shown in Fig. 6-1(a). Let  $x_{N_0}[n]$  be a periodic sequence formed by repeating x[n] with fundamental period  $N_0$  as shown in Fig. 6-1(b). If we let  $N_0 \to \infty$ , we have

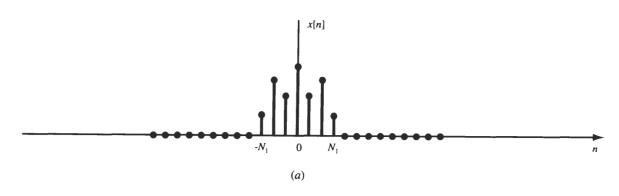
$$\lim_{N_0 \to \infty} x_{N_0}[n] = x[n] \tag{6.20}$$

The discrete Fourier series of  $x_{N_0}[n]$  is given by

$$x_{N_0}[n] = \sum_{k=\langle N_0 \rangle} c_k e^{jk\Omega_0 n}$$
  $\Omega_0 = \frac{2\pi}{N_0}$  (6.21)

where

$$c_{k} = \frac{1}{N_{0}} \sum_{n = \langle N_{0} \rangle} x_{N_{0}}[n] e^{-jk\Omega_{0}n}$$
 (6.22a)



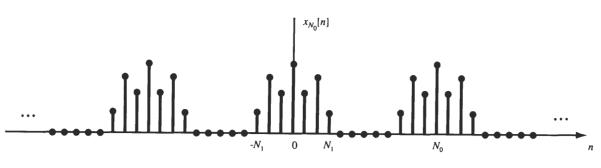


Fig. 6-1 (a) Nonperiodic finite sequence x[n]; (b) periodic sequence formed by periodic extension of x[n].

Since  $x_{N_0}[n] = x[n]$  for  $|n| \le N_1$  and also since x[n] = 0 outside this interval, Eq. (6.22a) can be rewritten as

$$c_k = \frac{1}{N_0} \sum_{n = -N_1}^{N_1} x[n] e^{-jk\Omega_0 n} = \frac{1}{N_0} \sum_{n = -\infty}^{\infty} x[n] e^{-jk\Omega_0 n}$$
 (6.22b)

Let us define  $X(\Omega)$  as

$$X(\Omega) = \sum_{n=-\infty}^{\infty} x[n] e^{-j\Omega n}$$
 (6.23)

Then, from Eq. (6.22b) the Fourier coefficients  $c_k$  can be expressed as

$$c_k = \frac{1}{N_0} X(k\Omega_0) \tag{6.24}$$

Substituting Eq. (6.24) into Eq. (6.21), we have

$$x_{N_0}[n] = \sum_{k = \langle N_0 \rangle} \frac{1}{N_0} X(k\Omega_0) e^{jk\Omega_0 n}$$

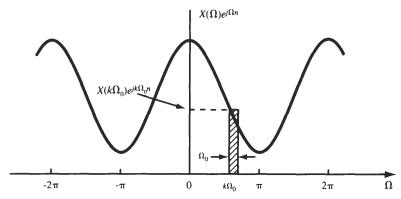
or

$$x_{N_0}[n] = \frac{1}{2\pi} \sum_{k = \langle N_0 \rangle} X(k\Omega_0) e^{jk\Omega_0 n} \Omega_0$$
 (6.25)

From Eq. (6.23),  $X(\Omega)$  is periodic with period  $2\pi$  and so is  $e^{j\Omega n}$ . Thus, the product  $X(\Omega)\,e^{j\Omega n}$  will also be periodic with period  $2\pi$ . As shown in Fig. 6-2, each term in the summation in Eq. (6.25) represents the area of a rectangle of height  $X(k\Omega_0)\,e^{jk\Omega_0 n}$  and width  $\Omega_0$ . As  $N_0\to\infty$ ,  $\Omega_0=2\pi/N_0$  becomes infinitesimal  $(\Omega_0\to0)$  and Eq. (6.25) passes to an integral. Furthermore, since the summation in Eq. (6.25) is over  $N_0$  consecutive intervals of width  $\Omega_0=2\pi/N_0$ , the total interval of integration will always have a width  $2\pi$ . Thus, as  $N_0\to\infty$  and in view of Eq. (6.20), Eq. (6.25) becomes

$$x[n] = \frac{1}{2\pi} \int_{2\pi} X(\Omega) e^{j\Omega n} d\Omega \qquad (6.26)$$

Since  $X(\Omega)e^{j\Omega n}$  is periodic with period  $2\pi$ , the interval of integration in Eq. (6.26) can be taken as any interval of length  $2\pi$ .



**Fig. 6-2** Graphical interpretation of Eq. (6.25).

#### **B.** Fourier Transform Pair:

The function  $X(\Omega)$  defined by Eq. (6.23) is called the *Fourier transform* of x[n], and Eq. (6.26) defines the *inverse Fourier transform* of  $X(\Omega)$ . Symbolically they are denoted by

$$X(\Omega) = \mathcal{F}\{x[n]\} = \sum_{n=-\infty}^{\infty} x[n] e^{-j\Omega n}$$
(6.27)

$$x[n] = \mathcal{F}^{-1}\{X(\Omega)\} = \frac{1}{2\pi} \int_{2\pi} X(\Omega) e^{j\Omega n} d\Omega \qquad (6.28)$$

and we say that x[n] and  $X(\Omega)$  form a Fourier transform pair denoted by

$$x[n] \longleftrightarrow X(\Omega) \tag{6.29}$$

Equations (6.27) and (6.28) are the discrete-time counterparts of Eqs. (5.31) and (5.32).

# C. Fourier Spectra:

The Fourier transform  $X(\Omega)$  of x[n] is, in general, complex and can be expressed as

$$X(\Omega) = |X(\Omega)|e^{j\phi(\Omega)} \tag{6.30}$$

As in continuous time, the Fourier transform  $X(\Omega)$  of a nonperiodic sequence x[n] is the frequency-domain specification of x[n] and is referred to as the *spectrum* (or *Fourier spectrum*) of x[n]. The quantity  $|X(\Omega)|$  is called the *magnitude spectrum* of x[n], and  $\phi(\Omega)$  is called the *phase spectrum* of x[n]. Furthermore, if x[n] is real, the amplitude spectrum  $|X(\Omega)|$  is an even function and the phase spectrum  $\phi(\Omega)$  is an odd function of  $\Omega$ .

# **D.** Convergence of $X(\Omega)$ :

Just as in the case of continuous time, the sufficient condition for the convergence of  $X(\Omega)$  is that x[n] is absolutely summable, that is,

$$\sum_{n=-\infty}^{\infty} |x[n]| < \infty \tag{6.31}$$

# E. Connection between the Fourier Transform and the z-Transform:

Equation (6.27) defines the Fourier transform of x[n] as

$$X(\Omega) = \sum_{n = -\infty}^{\infty} x[n] e^{-j\Omega n}$$
 (6.32)

The z-transform of x[n], as defined in Eq. (4.3), is given by

$$X(z) = \sum_{n = -\infty}^{\infty} x[n]z^{-n}$$
 (6.33)

Comparing Eqs. (6.32) and (6.33), we see that if the ROC of X(z) contains the unit circle, then the Fourier transform  $X(\Omega)$  of x[n] equals X(z) evaluated on the unit circle, that is,

$$X(\Omega) = X(z)|_{z=e^{j\Omega}} \tag{6.34}$$

Note that since the summation in Eq. (6.33) is denoted by X(z), then the summation in Eq. (6.32) may be denoted as  $X(e^{j\Omega})$ . Thus, in the remainder of this book, both  $X(\Omega)$ 

and  $X(e^{j\Omega})$  mean the same thing whenever we connect the Fourier transform with the z-transform. Because the Fourier transform is the z-transform with  $z = e^{j\Omega}$ , it should not be assumed automatically that the Fourier transform of a sequence x[n] is the z-transform with z replaced by  $e^{j\Omega}$ . If x[n] is absolutely summable, that is, if x[n] satisfies condition (6.31), the Fourier transform of x[n] can be obtained from the z-transform of x[n] with  $z = e^{j\Omega}$  since the ROC of X(z) will contain the unit circle; that is,  $|e^{j\Omega}| = 1$ . This is not generally true of sequences which are not absolutely summable. The following examples illustrate the above statements.

# **EXAMPLE 6.1.** Consider the unit impulse sequence $\delta[n]$ .

From Eq. (4.14) the z-transform of  $\delta[n]$  is

$$\Im\{\delta[n]\} = 1 \qquad \text{all } z \tag{6.35}$$

By definitions (6.27) and (1.45) the Fourier transform of  $\delta[n]$  is

$$\mathscr{F}\{\delta[n]\} = \sum_{n=-\infty}^{\infty} \delta[n] e^{-j\Omega n} = 1$$
 (6.36)

Thus, the z-transform and the Fourier transform of  $\delta[n]$  are the same. Note that  $\delta[n]$  is absolutely summable and that the ROC of the z-transform of  $\delta[n]$  contains the unit circle.

# **EXAMPLE 6.2.** Consider the causal exponential sequence

$$x[n] = a^n u[n]$$
 a real

From Eq. (4.9) the z-transform of x[n] is given by

$$X(z) = \frac{1}{1 - az^{-1}}$$
  $|z| > |a|$ 

Thus,  $X(e^{j\Omega})$  exists for |a| < 1 because the ROC of X(z) then contains the unit circle. That is,

$$X(e^{j\Omega}) = \frac{1}{1 - ae^{-j\Omega}}$$
  $|a| < 1$  (6.37)

Next, by definition (6.27) and Eq. (1.91) the Fourier transform of x[n] is

$$X(\Omega) = \sum_{n=-\infty}^{\infty} a^n u[n] e^{-j\Omega n} = \sum_{n=0}^{\infty} a^n e^{-j\Omega n} = \sum_{n=0}^{\infty} \left(ae^{-j\Omega}\right)^n$$
$$= \frac{1}{1 - ae^{-j\Omega}} \qquad |ae^{-j\Omega}| = |a| < 1$$
 (6.38)

Thus, comparing Eqs. (6.37) and (6.38), we have

$$X(\Omega) = X(z)|_{z=e^{j\Omega}}$$

Note that x[n] is absolutely summable.

### **EXAMPLE 6.3.** Consider the unit step sequence u[n].

From Eq. (4.16) the z-transform of u[n] is

$$\Re\{u[n]\} = \frac{1}{1 - z^{-1}} \qquad |z| > 1 \tag{6.39}$$

The Fourier transform of u[n] cannot be obtained from its z-transform because the ROC of the

z-transform of u[n] does not include the unit circle. Note that the unit step sequence u[n] is not absolutely summable. The Fourier transform of u[n] is given by (Prob. 6.28)

$$\mathscr{F}\left\{u[n]\right\} = \pi \delta(\Omega) + \frac{1}{1 - e^{-j\Omega}} \qquad |\Omega| \le \pi \tag{6.40}$$

#### 6.4 PROPERTIES OF THE FOURIER TRANSFORM

Basic properties of the Fourier transform are presented in the following. There are many similarities to and several differences from the continuous-time case. Many of these properties are also similar to those of the z-transform when the ROC of X(z) includes the unit circle.

## A. Periodicity:

$$X(\Omega + 2\pi) = X(\Omega) \tag{6.41}$$

As a consequence of Eq. (6.41), in the discrete-time case we have to consider values of  $\Omega$  (radians) only over the range  $0 \le \Omega < 2\pi$  or  $-\pi \le \Omega < \pi$ , while in the continuous-time case we have to consider values of  $\omega$  (radians/second) over the entire range  $-\infty < \omega < \infty$ .

# B. Linearity:

$$a_1 x_1[n] + a_2 x_2[n] \longleftrightarrow a_1 X_1(\Omega) + a_2 X_2(\Omega)$$
 (6.42)

# C. Time Shifting:

$$x[n-n_0] \longleftrightarrow e^{-j\Omega n_0} X(\Omega) \tag{6.43}$$

# D. Frequency Shifting:

$$e^{j\Omega_0 n} x[n] \longleftrightarrow X(\Omega - \Omega_0)$$
 (6.44)

#### E. Conjugation:

$$x^*[n] \longleftrightarrow X^*(-\Omega) \tag{6.45}$$

where \* denotes the complex conjugate.

#### F. Time Reversal:

$$x[-n] \longleftrightarrow X(-\Omega) \tag{6.46}$$

# G. Time Scaling:

In Sec. 5.4D the scaling property of a continuous-time Fourier transform is expressed as [Eq. (5.52)]

$$x(at) \longleftrightarrow \frac{1}{|a|} X\left(\frac{\omega}{a}\right) \tag{6.47}$$

However, in the discrete-time case, x[an] is not a sequence if a is not an integer. On the other hand, if a is an integer, say a = 2, then x[2n] consists of only the even samples of x[n]. Thus, time scaling in discrete time takes on a form somewhat different from Eq. (6.47).

Let m be a positive integer and define the sequence

$$x_{(m)}[n] = \begin{cases} x[n/m] = x[k] & \text{if } n = km, \ k = \text{integer} \\ 0 & \text{if } n \neq km \end{cases}$$
 (6.48)

Then we have

$$x_{(m)}[n] \longleftrightarrow X(m\Omega) \tag{6.49}$$

Equation (6.49) is the discrete-time counterpart of Eq. (6.47). It states again the inverse relationship between time and frequency. That is, as the signal spreads in time (m > 1), its Fourier transform is compressed (Prob. 6.22). Note that  $X(m\Omega)$  is periodic with period  $2\pi/m$  since  $X(\Omega)$  is periodic with period  $2\pi$ .

### H. Duality:

In Sec. 5.4F the duality property of a continuous-time Fourier transform is expressed as [Eq. (5.54)]

$$X(t) \longleftrightarrow 2\pi x(-\omega) \tag{6.50}$$

There is no discrete-time counterpart of this property. However, there is a duality between the discrete-time Fourier transform and the continuous-time Fourier series. Let

$$x[n] \longleftrightarrow X(\Omega)$$

From Eqs. (6.27) and (6.41)

$$X(\Omega) = \sum_{n = -\infty}^{\infty} x[n] e^{-j\Omega n}$$
 (6.51)

$$X(\Omega + 2\pi) = X(\Omega) \tag{6.52}$$

Since  $\Omega$  is a continuous variable, letting  $\Omega = t$  and n = -k in Eq. (6.51), we have

$$X(t) = \sum_{k = -\infty}^{\infty} x[-k] e^{jkt}$$
 (6.53)

Since X(t) is periodic with period  $T_0 = 2\pi$  and the fundamental frequency  $\omega_0 = 2\pi/T_0 = 1$ , Eq. (6.53) indicates that the Fourier series coefficients of X(t) will be x[-k]. This duality relationship is denoted by

$$X(t) \stackrel{\text{FS}}{\longleftrightarrow} c_k = x[-k] \tag{6.54}$$

where FS denotes the Fourier series and  $c_k$  are its Fourier coefficients.

# I. Differentiation in Frequency:

$$nx[n] \longleftrightarrow j \frac{dX(\Omega)}{d\Omega}$$
 (6.55)

# J. Differencing:

$$x[n] - x[n-1] \longleftrightarrow (1 - e^{-j\Omega})X(\Omega) \tag{6.56}$$

The sequence x[n] - x[n-1] is called the *first difference* sequence. Equation (6.56) is easily obtained from the linearity property (6.42) and the time-shifting property (6.43).

### K. Accumulation:

$$\sum_{k=-\infty}^{n} x[k] \longleftrightarrow \pi X(0) \,\delta(\Omega) + \frac{1}{1 - e^{-j\Omega}} X(\Omega) \qquad |\Omega| \le \pi \qquad (6.57)$$

Note that accumulation is the discrete-time counterpart of integration. The impulse term on the right-hand side of Eq. (6.57) reflects the dc or average value that can result from the accumulation.

#### L. Convolution:

$$x_1[n] * x_2[n] \longleftrightarrow X_1(\Omega)X_2(\Omega) \tag{6.58}$$

As in the case of the z-transform, this convolution property plays an important role in the study of discrete-time LTI systems.

### M. Multiplication:

$$x_1[n]x_2[n] \longleftrightarrow \frac{1}{2\pi}X_1(\Omega) \otimes X_2(\Omega)$$
 (6.59)

where  $\otimes$  denotes the periodic convolution defined by [Eq. (2.70)]

$$X_{1}(\Omega) \otimes X_{2}(\Omega) = \int_{2\pi} X_{1}(\theta) X_{2}(\Omega - \theta) d\theta \qquad (6.60)$$

The multiplication property (6.59) is the dual property of Eq. (6.58).

# N. Additional Properties:

If x[n] is real, let

$$x[n] = x_e[n] + x_o[n]$$

where  $x_e[n]$  and  $x_o[n]$  are the even and odd components of x[n], respectively. Let

$$x[n] \longleftrightarrow X(\Omega) = A(\Omega) + jB(\Omega) = |X(\Omega)|e^{j\theta(\Omega)}$$
(6.61)

Then

$$X(-\Omega) = X^*(\Omega) \tag{6.62}$$

$$x_e[n] \longleftrightarrow \operatorname{Re}\{X(\Omega)\} = A(\Omega)$$
 (6.63a)

$$x_o[n] \longleftrightarrow j \operatorname{Im}\{X(\Omega)\} = jB(\Omega)$$
 (6.63b)

Equation (6.62) is the necessary and sufficient condition for x[n] to be real. From Eqs. (6.62) and (6.61) we have

$$A(-\Omega) = A(\Omega) \qquad B(-\Omega) = -B(\Omega) \qquad (6.64a)$$

$$|X(-\Omega)| = |X(\Omega)| \qquad \theta(-\Omega) = -\theta(\Omega) \tag{6.64b}$$

From Eqs. (6.63a), (6.63b), and (6.64a) we see that if x[n] is real and even, then  $X(\Omega)$  is real and even, while if x[n] is real and odd,  $X(\Omega)$  is imaginary and odd.

#### O. Parseval's Relations:

$$\sum_{n=-\infty}^{\infty} x_1[n] x_2[n] = \frac{1}{2\pi} \int_{2\pi} X_1(\Omega) X_2(-\Omega) d\Omega$$
 (6.65)

$$\sum_{n=-\infty}^{\infty} |x[n]|^2 = \frac{1}{2\pi} \int_{2\pi} |X(\Omega)|^2 d\Omega$$
 (6.66)

Equation (6.66) is known as *Parseval's identity* (or *Parseval's theorem*) for the discrete-time Fourier transform.

Table 6-1 contains a summary of the properties of the Fourier transform presented in this section. Some common sequences and their Fourier transforms are given in Table 6-2.

**Table 6-1. Properties of the Fourier Transform** 

Property	Sequence	Fourier transform
	x[n]	$X(\Omega)$
	$x_1[n]$	$X_1(\Omega)$
	$x_2[n]$	$X_2(\Omega)$
Periodicity	x[n]	$X(\Omega+2\pi)=X(\Omega)$
Linearity	$a_1 x_1[n] + a_2 x_2[n]$	$a_1X_1(\Omega) + a_2X_2(\Omega)$
Time shifting	$x[n-n_0]$	$e^{-j\Omega n_0}X(\Omega)$
Frequency shifting	$e^{j\Omega_0 n}x[n]$	$X(\Omega-\Omega_0)$
Conjugation	$x^*[n]$	$X^*(-\Omega)$
Time reversal	x[-n]	$X(-\Omega)$
Time scaling	$x_{(m)}[n] = \begin{cases} x[n/m] & \text{if } n = km \\ 0 & \text{if } n \neq km \end{cases}$	$X(m\Omega)$
Frequency differentiation	nx[n]	$j\frac{dX(\Omega)}{d\Omega}$
First difference	x[n]-x[n-1]	$(1-e^{-j\Omega})X(\Omega)$
Accumulation	$\sum_{k=-\infty}^{n} x[k]$	$\pi X(0)\delta(\Omega) + \frac{1}{1 - e^{-j\Omega}}X(\Omega)$
		$ \Omega  \leq \pi$
Convolution	$x_1[n] * x_2[n]$	$X_1(\Omega)X_2(\Omega)$
Multiplication	$x_1[n]x_2[n]$	$\frac{1}{2\pi}X_1(\Omega)\otimes X_2(\Omega)$
Real sequence	$x[n] = x_e[n] + x_o[n]$	$X(\Omega) = A(\Omega) + jB(\Omega)$
		$X(-\Omega) = X^*(\Omega)$
Even component	$x_e[n]$	$\operatorname{Re}\{X(\Omega)\} = A(\Omega)$
Odd component	$x_o[n]$	$j \operatorname{Im}\{X(\Omega)\} = jB(\Omega)$
Parseval's relations		
	$\sum_{n=-\infty}^{\infty} x_1[n]x_2[n] = \frac{1}{2\pi} \int_{2\pi} X_1(\Omega)X_2(-\Omega)$	$\Omega) d\Omega$
	$\sum_{n=-\infty}^{\infty}  x[n] ^2 = \frac{1}{2\pi} \int_{2\pi}  X(\Omega) ^2 d\Omega$	

x[n]	$X(\Omega)$	
$\delta[n]$	1	
$\delta[n-n_0]$	$e^{-j\Omega n_0}$	
x[n] = 1	$2\pi\delta(\Omega),  \Omega  \leq \pi$	
$e^{j\Omega_0 n}$	$2\pi\delta(\Omega-\Omega_0),  \Omega ,  \Omega_0  \leq \pi$	
$\cos\Omega_0 n$	$\pi[\delta(\Omega-\Omega_0)+\delta(\Omega+\Omega_0)], \Omega , \Omega_0 \leq\pi$	
$\sin\Omega_0 n$	$-j\pi[\delta(\Omega-\Omega_0)-\delta(\Omega+\Omega_0)], \Omega , \Omega_0 \leq\pi$	
u[n]	$\pi\delta(\Omega)+\frac{1}{1-e^{-j\Omega}},  \Omega \leq \pi$	
-u[-n-1]	$-\pi\delta(\Omega)+rac{1}{1-e^{-j\Omega}},  \Omega \leq\pi$	
$a^n u[n],  a  < 1$	$\frac{1}{1 - ae^{-j\Omega}}$	
$-a^nu[-n-1],  a >1$	$\frac{1}{1-ae^{-j\Omega}}$	
$(n+1)a^nu[n],  a <1$	$\frac{1}{\left(1-ae^{-j\Omega}\right)^2}$	
$a^{ n },  a  < 1$	$\frac{1-a^2}{1-2a\cos\Omega+a^2}$	
$x[n] = \begin{cases} 1 &  n  \le N_1 \\ 0 &  n  > N_1 \end{cases}$	$\frac{\sin\left[\Omega\left(N_1+\frac{1}{2}\right)\right]}{\sin\left(\Omega/2\right)}$	
$\frac{\sin Wn}{\pi n}, 0 < W < \pi$	$X(\Omega) = \begin{cases} 1 & 0 \le  \Omega  \le W \\ 0 & W <  \Omega  \le \pi \end{cases}$	
$\sum_{k=-\infty}^{\infty} \delta[n-kN_0] \qquad \qquad \Omega_0 \sum_{k=-\infty}^{\infty} \delta(\Omega-k\Omega_0), \Omega_0 = \frac{2\pi}{N_0}$		

**Table 6-2.** Common Fourier Transform Pairs

# 6.5 THE FREQUENCY RESPONSE OF DISCRETE-TIME LTI SYSTEMS

# A. Frequency Response:

In Sec. 2.6 we showed that the output y[n] of a discrete-time LTI system equals the convolution of the input x[n] with the impulse response h[n]; that is,

$$y[n] = x[n] * h[n]$$
 (6.67)

Applying the convolution property (6.58), we obtain

$$Y(\Omega) = X(\Omega)H(\Omega) \tag{6.68}$$

where  $Y(\Omega)$ ,  $X(\Omega)$ , and  $H(\Omega)$  are the Fourier transforms of y[n], x[n], and h[n], respectively. From Eq. (6.68) we have

$$H(\Omega) = \frac{Y(\Omega)}{X(\Omega)} \tag{6.69}$$

Relationships represented by Eqs. (6.67) and (6.68) are depicted in Fig. 6-3. Let

$$H(\Omega) = |H(\Omega)|e^{j\theta_H(\Omega)} \tag{6.70}$$

As in the continuous-time case, the function  $H(\Omega)$  is called the *frequency response* of the system,  $|H(\Omega)|$  the *magnitude response* of the system, and  $\theta_H(\Omega)$  the *phase response* of the system.

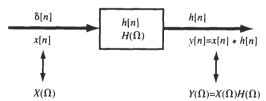


Fig. 6-3 Relationships between inputs and outputs in an LTI discrete-time system.

Consider the complex exponential sequence

$$x[n] = e^{j\Omega_0 n} \tag{6.71}$$

Then, setting  $z = e^{j\Omega_0}$  in Eq. (4.1), we obtain

$$y[n] = H(e^{j\Omega_0}) e^{j\Omega_0 n} = H(\Omega_0) e^{j\Omega_0 n}$$

$$(6.72)$$

which indicates that the complex exponential sequence  $e^{j\Omega_0 n}$  is an eigenfunction of the LTI system with corresponding eigenvalue  $H(\Omega_0)$ , as previously observed in Chap. 2 (Sec. 2.8). Furthermore, by the linearity property (6.42), if the input x[n] is periodic with the discrete Fourier series

$$x[n] = \sum_{k=\langle N_0 \rangle} c_k e^{jk\Omega_0 n} \qquad \Omega_0 = \frac{2\pi}{N_0}$$
 (6.73)

then the corresponding output y[n] is also periodic with the discrete Fourier series

$$y[n] = \sum_{k = \langle N_0 \rangle} c_k H(k\Omega_0) e^{jk\Omega_0 n}$$
(6.74)

If x[n] is not periodic, then from Eqs. (6.68) and (6.28) the corresponding output y[n] can be expressed as

$$y[n] = \frac{1}{2\pi} \int_{\langle 2\pi \rangle} H(\Omega) X(\Omega) e^{j\Omega n} d\Omega \qquad (6.75)$$

# B. LTI Systems Characterized by Difference Equations:

As discussed in Sec. 2.9, many discrete-time LTI systems of practical interest are described by linear constant-coefficient difference equations of the form

$$\sum_{k=0}^{N} a_k y[n-k] = \sum_{k=0}^{M} b_k x[n-k]$$
 (6.76)

with  $M \le N$ . Taking the Fourier transform of both sides of Eq. (6.76) and using the linearity property (6.42) and the time-shifting property (6.43), we have

$$\sum_{k=0}^{N} a_k e^{-jk\Omega} Y(\Omega) = \sum_{k=0}^{M} b_k e^{-jk\Omega} X(\Omega)$$

or, equivalently,

$$H(\Omega) = \frac{Y(\Omega)}{X(\Omega)} = \frac{\sum_{k=0}^{M} b_k e^{-jk\Omega}}{\sum_{k=0}^{N} a_k e^{-jk\Omega}}$$
(6.77)

The result (6.77) is the same as the z-transform counterpart H(z) = Y(z)/X(z) with  $z = e^{j\Omega}$  [Eq. (4.44)]; that is,

$$H(\Omega) = H(z)|_{z=e^{j\Omega}} = H(e^{j\Omega})$$

### C. Periodic Nature of the Frequency Response:

From Eq. (6.41) we have

$$H(\Omega) = H(\Omega + 2\pi) \tag{6.78}$$

Thus, unlike the frequency response of continuous-time systems, that of all discrete-time LTI systems is periodic with period  $2\pi$ . Therefore, we need observe the frequency response of a system only over the frequency range  $0 \le \Omega < 2\pi$  or  $-\pi \le \Omega < \pi$ .

# 6.6 SYSTEM RESPONSE TO SAMPLED CONTINUOUS-TIME SINUSOIDS

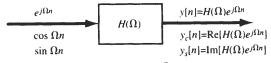
## A. System Responses:

We denote by  $y_c[n]$ ,  $y_s[n]$ , and y[n] the system responses to  $\cos \Omega n$ ,  $\sin \Omega n$ , and  $e^{j\Omega n}$ , respectively (Fig. 6-4). Since  $e^{j\Omega n} = \cos \Omega n + j \sin \Omega n$ , it follows from Eq. (6.72) and the linearity property of the system that

$$y[n] = y_c[n] + jy_s[n] = H(\Omega) e^{j\Omega n}$$
(6.79a)

$$y_{c}[n] = \operatorname{Re}\{y[n]\} = \operatorname{Re}\{H(\Omega) e^{j\Omega n}\}$$
(6.79b)

$$y_s[n] = \operatorname{Im}\{y[n]\} = \operatorname{Im}\{H(\Omega) e^{j\Omega n}\}$$
(6.79c)



**Fig. 6-4** System responses to  $e^{j\Omega n}$ ,  $\cos \Omega n$ , and  $\sin \Omega n$ .

When a sinusoid  $\cos \Omega n$  is obtained by sampling a continuous-time sinusoid  $\cos \omega t$  with sampling interval  $T_s$ , that is,

$$\cos \Omega n = \cos \omega t|_{t=nT_{\bullet}} = \cos \omega T_{\circ} n \tag{6.80}$$

all the results developed in this section apply if we substitute  $\omega T_s$  for  $\Omega$ :

$$\Omega = \omega T_c \tag{6.81}$$

For a continuous-time sinusoid  $\cos \omega t$  there is a unique waveform for every value of  $\omega$  in the range 0 to  $\infty$ . Increasing  $\omega$  results in a sinusoid of ever-increasing frequency. On the other hand, the discrete-time sinusoid  $\cos \Omega n$  has a unique waveform only for values of  $\Omega$  in the range 0 to  $2\pi$  because

$$\cos[(\Omega + 2\pi m)n] = \cos(\Omega n + 2\pi mn) = \cos\Omega n \qquad m = \text{integer} \qquad (6.82)$$

This range is further restricted by the fact that

$$\cos(\pi \pm \Omega)n = \cos \pi n \cos \Omega n \mp \sin \pi n \sin \Omega n$$

$$= (-1)^n \cos \Omega n \tag{6.83}$$

Therefore,

$$\cos(\pi + \Omega)n = \cos(\pi - \Omega)n \tag{6.84}$$

Equation (6.84) shows that a sinusoid of frequency  $(\pi + \Omega)$  has the same waveform as one with frequency  $(\pi - \Omega)$ . Therefore, a sinusoid with any value of  $\Omega$  outside the range 0 to  $\pi$  is identical to a sinusoid with  $\Omega$  in the range 0 to  $\pi$ . Thus, we conclude that every discrete-time sinusoid with a frequency in the range  $0 \le \Omega < \pi$  has a distinct waveform, and we need observe only the frequency response of a system over the frequency range  $0 \le \Omega < \pi$ .

# B. Sampling Rate:

Let  $\omega_M$  (=  $2\pi f_M$ ) be the highest frequency of the continuous-time sinusoid. Then from Eq. (6.81) the condition for a sampled discrete-time sinusoid to have a unique waveform is

$$\omega_M T_s < \pi \to T_s < \frac{\pi}{\omega_M}$$
 or  $f_s > 2f_M$  (6.85)

where  $f_s = 1/T_s$  is the sampling rate (or frequency). Equation (6.85) indicates that to process a continuous-time sinusoid by a discrete-time system, the sampling rate must not be less than twice the frequency (in hertz) of the sinusoid. This result is a special case of the sampling theorem we discussed in Prob. 5.59.

#### 6.7 SIMULATION

Consider a continuous-time LTI system with input x(t) and output y(t). We wish to find a discrete-time LTI system with input x[n] and output y[n] such that

if 
$$x[n] = x(nT_s)$$
 then  $y[n] = y(nT_s)$  (6.86)

where  $T_s$  is the sampling interval.

Let  $H_c(s)$  and  $H_d(z)$  be the system functions of the continuous-time and discrete-time systems, respectively (Fig. 6-5). Let

$$x(t) = e^{j\omega t} x[n] = x(nT_s) = e^{jn\omega T_s} (6.87)$$

Then from Eqs. (3.1) and (4.1) we have

$$y(t) = H_c(j\omega) e^{j\omega t} \qquad y[n] = H_d(e^{j\omega T_s}) e^{jn\omega T_s}$$
(6.88)

Thus, the requirement  $y[n] = y(nT_s)$  leads to the condition

$$H_c(j\omega) e^{jn\omega T_s} = H_d(e^{j\omega T_s}) e^{jn\omega T_s}$$

from which it follows that

$$H_c(j\omega) = H_d(e^{j\omega T_s}) \tag{6.89}$$

In terms of the Fourier transform, Eq. (6.89) can be expressed as

$$H_c(\omega) = H_d(\Omega)$$
  $\Omega = \omega T_s$  (6.90)

Note that the frequency response  $H_d(\Omega)$  of the discrete-time system is a periodic function of  $\omega$  (with period  $2\pi/T_s$ ), but that the frequency response  $H_c(\omega)$  of the continuous-time system is not. Therefore, Eq. (6.90) or Eq. (6.89) cannot, in general, be true for every  $\omega$ . If the input x(t) is band-limited [Eq. (5.94)], then it is possible, in principle, to satisfy Eq. (6.89) for every  $\omega$  in the frequency range  $(-\pi/T_s, \pi/T_s)$  (Fig. 6-6). However, from Eqs. (5.85) and (6.77), we see that  $H_c(\omega)$  is a rational function of  $\omega$ , whereas  $H_d(\Omega)$  is a rational function of  $e^{j\Omega}$  ( $\Omega = \omega T_s$ ). Therefore, Eq. (6.89) is impossible to satisfy. However, there are methods for determining a discrete-time system so as to satisfy Eq. (6.89) with reasonable accuracy for every  $\omega$  in the band of the input (Probs. 6.43 to 6.47).

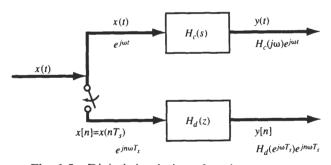


Fig. 6-5 Digital simulation of analog systems.

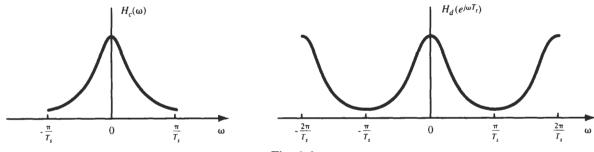


Fig. 6-6

#### 6.8 THE DISCRETE FOURIER TRANSFORM

In this section we introduce the technique known as the discrete Fourier transform (DFT) for finite-length sequences. It should be noted that the DFT should not be confused with the Fourier transform.

#### A. Definition:

Let x[n] be a finite-length sequence of length N, that is,

$$x[n] = 0$$
 outside the range  $0 \le n \le N - 1$  (6.91)

The DFT of x[n], denoted as X[k], is defined by

$$X[k] = \sum_{n=0}^{N-1} x[n] W_N^{kn} \qquad k = 0, 1, \dots, N-1$$
 (6.92)

where  $W_N$  is the Nth root of unity given by

$$W_N = e^{-j(2\pi/N)} (6.93)$$

The inverse DFT (IDFT) is given by

$$x[n] = \frac{1}{N} \sum_{n=0}^{N-1} X[k] W_N^{-kn} \qquad n = 0, 1, \dots, N-1$$
 (6.94)

The DFT pair is denoted by

$$x[n] \longleftrightarrow X[k] \tag{6.95}$$

Important features of the DFT are the following:

- 1. There is a one-to-one correspondence between x[n] and X[k].
- 2. There is an extremely fast algorithm, called the fast Fourier transform (FFT) for its calculation.
- 3. The DFT is closely related to the discrete Fourier series and the Fourier transform.
- 4. The DFT is the appropriate Fourier representation for digital computer realization because it is discrete and of finite length in both the time and frequency domains.

Note that the choice of N in Eq. (6.92) is not fixed. If x[n] has length  $N_1 < N$ , we want to assume that x[n] has length N by simply adding  $(N - N_1)$  samples with a value of 0. This addition of dummy samples is known as zero padding. Then the resultant x[n] is often referred to as an N-point sequence, and X[k] defined in Eq. (6.92) is referred to as an N-point DFT. By a judicious choice of N, such as choosing it to be a power of 2, computational efficiencies can be gained.

#### B. Relationship between the DFT and the Discrete Fourier Series:

Comparing Eqs. (6.94) and (6.92) with Eqs. (6.7) and (6.8), we see that X[k] of finite sequence x[n] can be interpreted as the coefficients  $c_k$  in the discrete Fourier series representation of its periodic extension multiplied by the period  $N_0$  and  $N_0 = N$ . That is,

$$X[k] = Nc_k \tag{6.96}$$

Actually, the two can be made identical by including the factor 1/N with the DFT rather than with the IDFT.

# C. Relationship between the DFT and the Fourier Transform:

By definition (6.27) the Fourier transform of x[n] defined by Eq. (6.91) can be expressed as

$$X(\Omega) = \sum_{n=0}^{N-1} x[n] e^{-j\Omega n}$$
 (6.97)

Comparing Eq. (6.97) with Eq. (6.92), we see that

$$X[k] = X(\Omega)|_{\Omega = k2\pi/N} = X\left(\frac{k2\pi}{N}\right)$$
 (6.98)

Thus, X[k] corresponds to the sampled  $X(\Omega)$  at the uniformly spaced frequencies  $\Omega = k2\pi/N$  for integer k.

# D. Properties of the DFT:

Because of the relationship (6.98) between the DFT and the Fourier transform, we would expect their properties to be quite similar, except that the DFT X[k] is a function of a discrete variable while the Fourier transform  $X(\Omega)$  is a function of a continuous variable. Note that the DFT variables n and k must be restricted to the range  $0 \le n$ , k < N, the DFT shifts  $x[n - n_0]$  or  $X[k - k_0]$  imply  $x[n - n_0]_{\text{mod } N}$  or  $X[k - k_0]_{\text{mod } N}$ , where the modulo notation  $[m]_{\text{mod } N}$  means that

$$[m]_{\text{mod }N} = m + iN \tag{6.99}$$

for some integer i such that

$$0 \le [m]_{\text{mod } N} < N \tag{6.100}$$

For example, if  $x[n] = \delta[n-3]$ , then

$$x[n-4]_{\text{mod }6} = \delta[n-7]_{\text{mod }6} = \delta[n-7+6] = \delta[n-1]$$

The DFT shift is also known as a *circular shift*. Basic properties of the DFT are the following:

# 1. Linearity:

$$a_1 x_1[n] + a_2 x_2[n] \longleftrightarrow a_1 X_1[k] + a_2 X_2[k]$$
 (6.101)

# 2. Time Shifting:

$$x[n-n_0]_{\text{mod }N} \longleftrightarrow W_N^{kn_0} X[k] \qquad W_N = e^{-j(2\pi/N)} \tag{6.102}$$

#### 3. Frequency Shifting:

$$W_N^{-kn_0}x[n] \longleftrightarrow X[k-k_0]_{\text{mod }N} \tag{6.103}$$

# 4. Conjugation:

$$x^*[n] \longleftrightarrow X^*[-k]_{\text{mod } N} \tag{6.104}$$

where \* denotes the complex conjugate.

#### 5. Time Reversal:

$$x[-n]_{\text{mod }N} \longleftrightarrow X[-k]_{\text{mod }N} \tag{6.105}$$

# 6. Duality:

$$X[n] \longleftrightarrow Nx[-k]_{\text{mod } N} \tag{6.106}$$

#### 7. Circular Convolution:

$$x_1[n] \otimes x_2[n] \longleftrightarrow X_1[k] X_2[k] \tag{6.107}$$

where

$$x_1[n] \otimes x_2[n] = \sum_{i=0}^{N-1} x_1[i] x_2[n-i]_{\text{mod } N}$$
 (6.108)

The convolution sum in Eq. (6.108) is known as the circular convolution of  $x_1[n]$  and  $x_2[n]$ .

# 8. Multiplication:

$$x_{1}[n]x_{2}[n] \longleftrightarrow \frac{1}{N}X_{1}[k] \otimes X_{2}[k]$$

$$X_{1}[k] \otimes X_{2}[k] = \sum_{i=1}^{N-1} X_{1}[i]X_{2}[k-i]_{\text{mod } N}$$
(6.109)

where

# 9. Additional Properties:

When x[n] is real, let

$$x[n] = x_e[n] + x_o[n]$$

where  $x_e[n]$  and  $x_o[n]$  are the even and odd components of x[n], respectively. Let

$$x[n] \longleftrightarrow X[k] = A[k] + jB[k] = |X[k]|e^{j\theta[k]}$$

Then

$$X[-k]_{\text{mod }N} = X^*[k]$$
 (6.110)

$$x_e[n] \longleftrightarrow \operatorname{Re}\{X[k]\} = A[k]$$
 (6.111a)

$$x_o[n] \longleftrightarrow j \operatorname{Im}\{X[k]\} = jB[k] \tag{6.111b}$$

From Eq. (6.110) we have

$$A[-k]_{\text{mod }N} = A[k]$$
  $B[-k]_{\text{mod }N} = -B[k]$  (6.112a)

$$|X[-k]|_{\text{mod }N} = |X[k]|$$
  $\theta[-k]_{\text{mod }N} = -\theta[k]$  (6.112b)

## 10. Parseval's Relation:

$$\sum_{n=0}^{N-1} |x[n]|^2 = \frac{1}{N} \sum_{n=0}^{N-1} |X[k]|^2$$
 (6.113)

Equation (6.113) is known as Parseval's identity (or Parseval's theorem) for the DFT.

# Solved Problems

#### DISCRETE FOURIER SERIES

**6.1.** We call a set of sequences  $\{\Psi_k[n]\}$  orthogonal on an interval  $[N_1, N_2]$  if any two signals  $\Psi_m[n]$  and  $\Psi_k[n]$  in the set satisfy the condition

$$\sum_{n=N_1}^{N_2} \Psi_m[n] \Psi_k^*[n] = \begin{cases} 0 & m \neq k \\ \alpha & m = k \end{cases}$$
 (6.114)

where \* denotes the complex conjugate and  $\alpha \neq 0$ . Show that the set of complex exponential sequences

$$\Psi_{k}[n] = e^{jk(2\pi/N)n} \qquad k = 0, 1, \dots, N-1$$
 (6.115)

is orthogonal on any interval of length N.

From Eq. (1.90) we note that

$$\sum_{n=0}^{N-1} \alpha^n = \begin{cases} N & \alpha = 1\\ \frac{1-\alpha^N}{1-\alpha} & \alpha \neq 1 \end{cases}$$
 (6.116)

Applying Eq. (6.116), with  $\alpha = e^{jk(2\pi/N)}$ , we obtain

$$\sum_{n=0}^{N-1} e^{jk(2\pi/N)n} = \begin{cases} N & k = 0, \pm N, \pm 2N, \dots \\ \frac{1 - e^{jk(2\pi/N)N}}{1 - e^{jk(2\pi/N)}} = 0 & \text{otherwise} \end{cases}$$
 (6.117)

since  $e^{jk(2\pi/N)N} = e^{jk2\pi} = 1$ . Since each of the complex exponentials in the summation in Eq. (6.117) is periodic with period N, Eq. (6.117) remains valid with a summation carried over any interval of length N. That is,

$$\sum_{n=\langle N \rangle} e^{jk(2\pi/N)n} = \begin{cases} N & k = 0, \pm N, \pm 2N, \dots \\ 0 & \text{otherwise} \end{cases}$$
 (6.118)

Now, using Eq. (6.118), we have

$$\sum_{n=\langle N \rangle} \Psi_m[n] \Psi_k^*[n] = \sum_{n=\langle N \rangle} e^{jm(2\pi/N)n} e^{-jk(2\pi/N)n}$$

$$= \sum_{n=\langle N \rangle} e^{j(m-k)(2\pi/N)n} = \begin{cases} N & m=k \\ 0 & m \neq k \end{cases}$$

$$(6.119)$$

where m, k < N. Equation (6.119) shows that the set  $\{e^{jk(2\pi/N)n}: k = 0, 1, ..., N-1\}$  is orthogonal over any interval of length N. Equation (6.114) is the discrete-time counterpart of Eq. (5.95) introduced in Prob. 5.1.

**6.2.** Using the orthogonality condition Eq. (6.119), derive Eq. (6.8) for the Fourier coefficients.

Replacing the summation variable k by m in Eq. (6.7), we have

$$x[n] = \sum_{m=0}^{N-1} c_m e^{jm(2\pi/N_0)n}$$
 (6.120)

Using Eq. (6.115) with  $N = N_0$ , Eq. (6.120) can be rewritten as

$$x[n] = \sum_{m=0}^{N_0 - 1} c_m \Psi_m[n]$$
 (6.121)

Multiplying both sides of Eq. (6.121) by  $\Psi_k^*[n]$  and summing over n = 0 to  $(N_0 - 1)$ , we obtain

$$\sum_{n=0}^{N_0-1} x[n] \Psi_k^*[n] = \sum_{n=0}^{N_0-1} \left( \sum_{m=0}^{N_0-1} c_m \Psi_m[n] \right) \Psi_k^*[n]$$

Interchanging the order of the summation and using Eq. (6.119), we get

$$\sum_{n=0}^{N_0-1} x[n] \Psi_k^*[n] = \sum_{m=0}^{N_0-1} c_m \left( \sum_{n=0}^{N_0-1} \Psi_m[n] \Psi_k^*[n] \right) = N_0 c_k$$
 (6.122)

Thus,

$$c_k = \frac{1}{N_0} \sum_{n=0}^{N_0 - 1} x[n] \Psi_k^*[n] = \frac{1}{N_0} \sum_{n=0}^{N_0 - 1} x[n] e^{-jk(2\pi/N_0)n}$$

**6.3.** Determine the Fourier coefficients for the periodic sequence x[n] shown in Fig. 6-7.

From Fig. 6-7 we see that x[n] is the periodic extension of  $\{0, 1, 2, 3\}$  with fundamental period  $N_0 = 4$ . Thus,

$$\Omega_0 = \frac{2\pi}{4}$$
 and  $e^{-j\Omega_0} = e^{-j2\pi/4} = e^{-j\pi/2} = -j$ 

By Eq. (6.8) the discrete-time Fourier coefficients  $c_k$  are

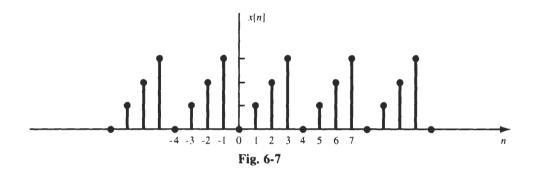
$$c_0 = \frac{1}{4} \sum_{n=0}^{3} x[n] = \frac{1}{4} (0+1+2+3) = \frac{3}{2}$$

$$c_1 = \frac{1}{4} \sum_{n=0}^{3} x[n] (-j)^n = \frac{1}{4} (0-j1-2+j3) = -\frac{1}{2} + j\frac{1}{2}$$

$$c_2 = \frac{1}{4} \sum_{n=0}^{3} x[n] (-j)^{2n} = \frac{1}{4} (0-1+2-3) = -\frac{1}{2}$$

$$c_3 = \frac{1}{4} \sum_{n=0}^{3} x[n] (-j)^{3n} = \frac{1}{4} (0+j1-2-j3) = -\frac{1}{2} - j\frac{1}{2}$$

Note that  $c_3 = c_{4-1} = c_1^*$  [Eq. (6.17)].



6.4. Consider the periodic sequence x[n] shown in Fig. 6-8(a). Determine the Fourier coefficients  $c_k$  and sketch the magnitude spectrum  $|c_k|$ .

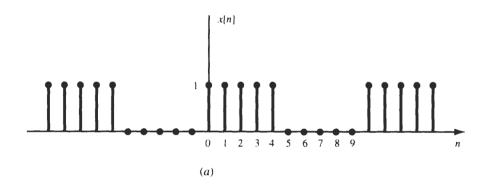
From Fig. 6-8(a) we see that the fundamental period of x[n] is  $N_0 = 10$  and  $\Omega_0 = 2\pi/N_0 = \pi/5$ . By Eq. (6.8) and using Eq. (1.90), we get

$$c_k = \frac{1}{10} \sum_{n=0}^{4} e^{-jk(\pi/5)n} = \frac{1}{10} \frac{1 - e^{-jk\pi}}{1 - e^{-jk(\pi/5)}}$$

$$= \frac{1}{10} \frac{e^{-jk\pi/2} (e^{jk\pi/2} - e^{-jk\pi/2})}{e^{-jk\pi/10} (e^{jk\pi/10} - e^{-jk\pi/10})}$$

$$= \frac{1}{10} e^{-jk(2\pi/5)} \frac{\sin(k\pi/2)}{\sin(k\pi/10)} \qquad k = 0, 1, 2, \dots, 9$$

The magnitude spectrum  $|c_k|$  is plotted in Fig. 6-8(b).



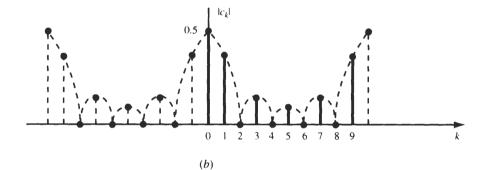
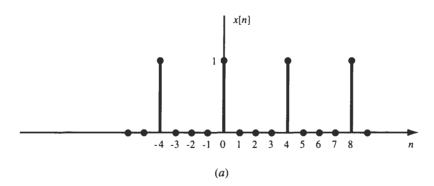


Fig. 6-8

# **6.5.** Consider a sequence

$$x[n] = \sum_{k=-\infty}^{\infty} \delta[n-4k]$$

- (a) Sketch x[n].
- (b) Find the Fourier coefficients  $c_k$  of x[n].
- (a) The sequence x[n] is sketched in Fig. 6-9(a). It is seen that x[n] is the periodic extension of the sequence  $\{1,0,0,0\}$  with period  $N_0 = 4$ .



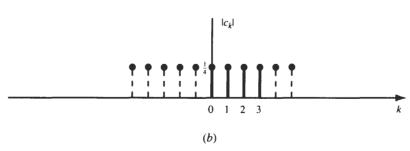


Fig. 6-9

(b) From Eqs. (6.7) and (6.8) and Fig. 6-9(a) we have

$$x[n] = \sum_{k=0}^{3} c_k e^{jk(2\pi/4)n} = \sum_{k=0}^{3} c_k e^{jk(\pi/2)n}$$
and
$$c_k = \frac{1}{4} \sum_{n=0}^{3} x[n] e^{-jk(2\pi/4)n} = \frac{1}{4} x[0] = \frac{1}{4} \quad \text{all } k$$

since x[1] = x[2] = x[3] = 0. The Fourier coefficients of x[n] are sketched in Fig. 6-9(b).

**6.6.** Determine the discrete Fourier series representation for each of the following sequences:

$$(a) \quad x[n] = \cos\frac{\pi}{4}n$$

$$(b) \quad x[n] = \cos\frac{\pi}{3}n + \sin\frac{\pi}{4}n$$

$$(c) \quad x[n] = \cos^2\left(\frac{\pi}{8}n\right)$$

(a) The fundamental period of x[n] is  $N_0 = 8$ , and  $\Omega_0 = 2\pi/N_0 = \pi/4$ . Rather than using Eq. (6.8) to evaluate the Fourier coefficients  $c_k$ , we use Euler's formula and get

$$\cos\frac{\pi}{4}n = \frac{1}{2}\left(e^{j(\pi/4)n} + e^{-j(\pi/4)n}\right) = \frac{1}{2}e^{j\Omega_0 n} + \frac{1}{2}e^{-j\Omega_0 n}$$

Thus, the Fourier coefficients for x[n] are  $c_1 = \frac{1}{2}$ ,  $c_{-1} = c_{-1+8} = c_7 = \frac{1}{2}$ , and all other  $c_k = 0$ . Hence, the discrete Fourier series of x[n] is

$$x[n] = \cos \frac{\pi}{4} n = \frac{1}{2} e^{j\Omega_0 n} + \frac{1}{2} e^{j7\Omega_0 n}$$
  $\Omega_0 = \frac{\pi}{4}$ 

(b) From Prob. 1.16(i) the fundamental period of x[n] is  $N_0 = 24$ , and  $\Omega_0 = 2\pi/N_0 = \pi/12$ . Again by Euler's formula we have

$$x[n] = \frac{1}{2} (e^{j(\pi/3)n} + e^{-j(\pi/3)n}) + \frac{1}{2j} (e^{j(\pi/4)n} - e^{-j(\pi/4)n})$$
$$= \frac{1}{2} e^{-j4\Omega_0 n} + j\frac{1}{2} e^{-j3\Omega_0 n} - j\frac{1}{2} e^{j3\Omega_0 n} + \frac{1}{2} e^{j4\Omega_0 n}$$

Thus,  $c_3 = -j(\frac{1}{2})$ ,  $c_4 = \frac{1}{2}$ ,  $c_{-4} = c_{-4+24} = c_{20} = \frac{1}{2}$ ,  $c_{-3} = c_{-3+24} = c_{21} = j(\frac{1}{2})$ , and all other  $c_k = 0$ . Hence, the discrete Fourier series of x[n] is

$$x[n] = -j\frac{1}{2}e^{j3\Omega_0 n} + \frac{1}{2}e^{j4\Omega_0 n} + \frac{1}{2}e^{j20\Omega_0 n} + j\frac{1}{2}e^{j21\Omega_0 n} \qquad \Omega_0 = \frac{\pi}{12}$$

(c) From Prob. 1.16(j) the fundamental period of x[n] is  $N_0 = 8$ , and  $\Omega_0 = 2\pi/N_0 = \pi/4$ . Again by Euler's formula we have

$$x[n] = \left(\frac{1}{2}e^{j(\pi/8)n} + \frac{1}{2}e^{-j(\pi/8)n}\right)^2 = \frac{1}{4}e^{j(\pi/4)n} + \frac{1}{2} + \frac{1}{4}e^{-j(\pi/4)n}$$
$$= \frac{1}{4}e^{j\Omega_0 n} + \frac{1}{2} + \frac{1}{4}e^{-j\Omega_0 n}$$

Thus,  $c_0 = \frac{1}{2}$ ,  $c_1 = \frac{1}{4}$ ,  $c_{-1} = c_{-1+8} = c_7 = \frac{1}{4}$ , and all other  $c_k = 0$ . Hence, the discrete Fourier series of x[n] is

$$x[n] = \frac{1}{2} + \frac{1}{4}e^{j\Omega_0 n} + \frac{1}{4}e^{j7\Omega_0 n}$$
  $\Omega_0 = \frac{\pi}{4}$ 

- **6.7.** Let x[n] be a real periodic sequence with fundamental period  $N_0$  and Fourier coefficients  $c_k = a_k + jb_k$ , where  $a_k$  and  $b_k$  are both real.
  - (a) Show that  $a_{-k} = a_k$  and  $b_{-k} = -b_k$ .
  - (b) Show that  $c_{N_0/2}$  is real if  $N_0$  is even.
  - (c) Show that x[n] can also be expressed as a discrete trigonometric Fourier series of the form

$$x[n] = c_0 + 2 \sum_{k=1}^{(N_0 - 1)/2} (a_k \cos k\Omega_0 n - b_k \sin k\Omega_0 n) \qquad \Omega_0 = \frac{2\pi}{N_0}$$
 (6.123)

if  $N_0$  is odd or

$$x[n] = c_0 + (-1)^n c_{N_0/2} + 2 \sum_{k=1}^{(N_0-2)/2} (a_k \cos k\Omega_0 n - b_k \sin k\Omega_0 n) \quad (6.124)$$

if  $N_0$  is even.

(a) If x[n] is real, then from Eq. (6.8) we have

$$c_{-k} = \frac{1}{N_0} \sum_{n=0}^{N_0 - 1} x[n] e^{jk\Omega_0 n} = \left(\frac{1}{N_0} \sum_{n=0}^{N_0 - 1} x[n] e^{-jk\Omega_0 n}\right)^* = c_k^*$$

Thus,

$$c_{-k} = a_{-k} + jb_{-k} = (a_k + jb_k)^* = a_k - jb_k$$

and we have

$$a_{-k} = a_k$$
 and  $b_{-k} = -b_k$ 

(b) If  $N_0$  is even, then from Eq. (6.8)

$$c_{N_0/2} = \frac{1}{N_0} \sum_{n=0}^{N_0 - 1} x[n] e^{-j(N_0/2)(2\pi/N_0)n} = \frac{1}{N_0} \sum_{n=0}^{N_0 - 1} x[n] e^{-j\pi n}$$

$$= \frac{1}{N_0} \sum_{n=0}^{N_0 - 1} (-1)^n x[n] = \text{real}$$
(6.125)

(c) Rewrite Eq. (6.7) as

$$x[n] = \sum_{k=0}^{N_0 - 1} c_k e^{jk\Omega_0 n} = c_0 + \sum_{k=1}^{N_0 - 1} c_k e^{jk\Omega_0 n}$$

If  $N_0$  is odd, then  $(N_0 - 1)$  is even and we can write x[n] as

$$x[n] = c_0 + \sum_{k=1}^{(N_0 - 1)/2} \left( c_k e^{jk\Omega_0 n} + c_{N_0 - k} e^{j(N_0 - k)\Omega_0 n} \right)$$

Now, from Eq. (6.17)

$$c_{N_0-k}=c_k^*$$

and

$$e^{j(N_0-k)\Omega_0 n} = e^{jN_0\Omega_0 n} e^{-jk\Omega_0 n} = e^{j2\pi n} e^{-jk\Omega_0 n} = e^{-jk\Omega_0 n}$$

Thus,

$$x[n] = c_0 + \sum_{k=1}^{(N_0 - 1)/2} \left( c_k e^{jk\Omega_0 n} + c_k^* e^{-jk\Omega_0 n} \right)$$

$$= c_0 + \sum_{k=1}^{(N_0 - 1)/2} 2 \operatorname{Re} \left( c_k e^{jk\Omega_0 n} \right)$$

$$= c_0 + 2 \sum_{k=1}^{(N_0 - 1)/2} \operatorname{Re} \left( a_k + jb_k \right) \left( \cos k\Omega_0 n + j \sin k\Omega_0 n \right)$$

$$= c_0 + 2 \sum_{k=1}^{(N_0 - 1)/2} \left( a_k \cos k\Omega_0 n - b_k \sin k\Omega_0 n \right)$$

If  $N_0$  is even, we can write x[n] as

$$x[n] = c_0 + \sum_{k=1}^{N_0 - 1} c_k e^{jk\Omega_0 n}$$

$$= c_0 + \sum_{k=1}^{(N_0 - 2)/2} \left( c_k e^{jk\Omega_0 n} + c_{N_0 - k} e^{j(N_0 - k)\Omega_0 n} \right) + c_{N_0 / 2} e^{j(N_0 / 2)\Omega_0 n}$$

Again from Eq. (6.17)

$$c_{N_0-k} = c_k^* \quad \text{and} \quad e^{j(N_0-k)\Omega_0 n} = e^{-jk\Omega_0 n}$$
and
$$e^{j(N_0/2)\Omega_0 n} = e^{j(N_0/2)(2\pi/N_0)n} = e^{j\pi n} = (-1)^n$$
Then
$$x[n] = c_0 + (-1)^n c_{N_0/2} + \sum_{k=1}^{(N_0-2)/2} 2\operatorname{Re}(c_k e^{jk\Omega_0 n})$$

$$= c_0 + (-1)^n c_{N_0/2} + 2\sum_{k=1}^{(N_0-2)/2} (a_k \cos k\Omega_0 n - b_k \sin k\Omega_0 n)$$

Let  $x_1[n]$  and  $x_2[n]$  be periodic sequences with fundamental period  $N_0$  and their **6.8.** discrete Fourier series given by

$$x_1[n] = \sum_{k=0}^{N_0 - 1} d_k e^{jk\Omega_0 n} \qquad x_2[n] = \sum_{k=0}^{N_0 - 1} e_k e^{jk\Omega_0 n} \qquad \Omega_0 = \frac{2\pi}{N_0}$$

Show that the sequence  $x[n] = x_1[n]x_2[n]$  is periodic with the same fundamental period  $N_0$  and can be expressed as

$$x[n] = \sum_{k=0}^{N_0 - 1} c_k e^{jk\Omega_0 n}$$
  $\Omega_0 = \frac{2\pi}{N_0}$ 

where  $c_k$  is given by

$$c_k = \sum_{m=0}^{N_0 - 1} d_m e_{k-m} \tag{6.126}$$

Now note that

$$x[n + N_0] = x_1[n + N_0]x_2[n + N_0] = x_1[n]x_2[n] = x[n]$$

Thus, x[n] is periodic with fundamental period  $N_0$ . Let

$$x[n] = \sum_{k=0}^{N_0-1} c_k e^{jk\Omega_0 n} \qquad \Omega_0 = \frac{2\pi}{N_0}$$
Then
$$c_k = \frac{1}{N_0} \sum_{n=0}^{N_0-1} x[n] e^{-jk\Omega_0 n} = \frac{1}{N_0} \sum_{n=0}^{N_0-1} x_1[n] x_2[n] e^{-jk\Omega_0 n}$$

$$= \frac{1}{N_0} \sum_{n=0}^{N_0-1} \left( \sum_{m=0}^{N_0-1} d_m e^{jm\Omega_0 n} \right) x_2[n] e^{-jk\Omega_0 n}$$

$$= \sum_{m=0}^{N_0-1} d_m \left( \frac{1}{N_0} \sum_{n=0}^{N_0-1} x_2[n] e^{-j(k-m)\Omega_0 n} \right) = \sum_{m=0}^{N_0-1} d_m e_{k-m}$$
since
$$e_k = \frac{1}{N_0} \sum_{n=0}^{N_0-1} x_2[n] e^{-jk\Omega_0 n}$$

and the term in parentheses is equal to  $e_{k-m}$ .

**6.9.** Let  $x_1[n]$  and  $x_2[n]$  be the two periodic signals in Prob. 6.8. Show that

$$\frac{1}{N_0} \sum_{n=0}^{N_0-1} x_1[n] x_2[n] = \sum_{k=0}^{N_0-1} d_k e_{-k}$$
 (6.127)

Equation (6.127) is known as Parseval's relation for periodic sequences.

From Eq. (6.126) we have

$$c_k = \frac{1}{N_0} \sum_{n=0}^{N_0 - 1} x_1[n] x_2[n] e^{-jk\Omega_0 n} = \sum_{m=0}^{N_0 - 1} d_m e_{k-m}$$

Setting k = 0 in the above expression, we get

$$\frac{1}{N_0} \sum_{n=0}^{N_0-1} x_1[n] x_2[n] = \sum_{m=0}^{N_0-1} d_m e_{-m} = \sum_{k=0}^{N_0-1} d_k e_{-k}$$

**6.10.** (a) Verify Parseval's identity [Eq. (6.19)] for the discrete Fourier series, that is,

$$\frac{1}{N_0} \sum_{n=0}^{N_0-1} |x[n]|^2 = \sum_{k=0}^{N_0-1} |c_k|^2$$

- (b) Using x[n] in Prob. 6.3, verify Parseval's identity [Eq. (6.19)].
- (a) Let

$$x[n] = \sum_{k=0}^{N_0 - 1} c_k e^{jk\Omega_0 n}$$

$$x^*[n] = \sum_{k=0}^{N_0 - 1} d_k e^{jk\Omega_0 n}$$

$$d_k = \frac{1}{N_0} \sum_{n=0}^{N_0 - 1} x^*[n] e^{-jk\Omega_0 n} = \left(\frac{1}{N_0} \sum_{n=0}^{N_0 - 1} x[n] e^{jk\Omega_0 n}\right)^* = c^*_{-k}$$
(6.128)

and

Then

Equation (6.128) indicates that if the Fourier coefficients of x[n] are  $c_k$ , then the Fourier coefficients of  $x^*[n]$  are  $c_{-k}^*$ . Setting  $x_1[n] = x[n]$  and  $x_2[n] = x^*[n]$  in Eq. (6.127), we have  $d_k = c_k$  and  $e_k = c_{-k}^*$  (or  $e_{-k} = c_k^*$ ) and we obtain

$$\frac{1}{N_0} \sum_{n=0}^{N_0-1} x[n] x^*[n] = \sum_{k=0}^{N_0-1} c_k c_k^*$$

$$\frac{1}{N_0} \sum_{n=0}^{N_0-1} |x[n]|^2 = \sum_{k=0}^{N_0-1} |c_k|^2$$
(6.129)

or

(b) From Fig. 6-7 and the results from Prob. 6.3, we have

$$\frac{1}{N_0} \sum_{n=0}^{N_0 - 1} |x[n]|^2 = \frac{1}{4} (0 + 1^2 + 2^2 + 3^2) = \frac{14}{4} = \frac{7}{2}$$

$$\sum_{k=0}^{N_0 - 1} |c_k|^2 = \left(\frac{3}{2}\right)^2 + \left[\left(\frac{1}{2}\right)^2 + \left(\frac{1}{2}\right)^2\right] + \left(-\frac{1}{2}\right)^2 + \left[\left(\frac{1}{2}\right)^2 + \left(\frac{1}{2}\right)^2\right] = \frac{14}{4} = \frac{7}{2}$$

and Parseval's identity is verified.

#### FOURIER TRANSFORM

6.11. Find the Fourier transform of

$$x[n] = -a^n u[-n-1]$$
 a rea

From Eq. (4.12) the z-transform of x[n] is given by

$$X(z) = \frac{1}{1 - az^{-1}}$$
  $|z| < |a|$ 

Thus,  $X(e^{j\Omega})$  exists for |a| > 1 because the ROC of X(z) then contains the unit circle. Thus,

$$X(\Omega) = X(e^{j\Omega}) = \frac{1}{1 - ae^{-j\Omega}} \qquad |a| > 1$$
 (6.130)

6.12. Find the Fourier transform of the rectangular pulse sequence (Fig. 6-10)

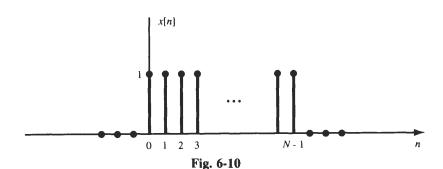
$$x[n] = u[n] - u[n - N]$$

Using Eq. (1.90), the z-transform of x[n] is given by

$$X(z) = \sum_{n=0}^{N-1} z^n = \frac{1-z^N}{1-z} \qquad |z| > 0$$
 (6.131)

Thus,  $X(e^{j\Omega})$  exists because the ROC of X(z) includes the unit circle. Hence,

$$X(\Omega) = X(e^{j\Omega}) = \frac{1 - e^{-j\Omega N}}{1 - e^{-j\Omega}} = \frac{e^{-j\Omega N/2} (e^{j\Omega N/2} - e^{j\Omega N/2})}{e^{-j\Omega/2} (e^{j\Omega/2} - e^{-j\Omega/2})}$$
$$= e^{-j\Omega(N-1)/2} \frac{\sin(\Omega N/2)}{\sin(\Omega/2)}$$
(6.132)



**6.13.** Verify the time-shifting property (6.43), that is,

$$x[n-n_0] \longleftrightarrow e^{-j\Omega n_0}X(\Omega)$$

By definition (6.27)

$$\mathscr{F}\{x[n-n_0]\} = \sum_{n=-\infty}^{\infty} x[n-n_0]e^{-j\Omega n}$$

By the change of variable  $m = n - n_0$ , we obtain

$$\mathcal{F}\left\{x[n-n_0]\right\} = \sum_{m=-\infty}^{\infty} x[m] e^{-j\Omega(m+n_0)}$$
$$= e^{-j\Omega n_0} \sum_{m=-\infty}^{\infty} x[m] e^{-j\Omega m} = e^{-j\Omega n_0} X(\Omega)$$

Hence,

$$x[n-n_0] \longleftrightarrow e^{-j\Omega n_0}X(\Omega)$$

**6.14.** (a) Find the Fourier transform  $X(\Omega)$  of the rectangular pulse sequence shown in Fig. 6-11(a).

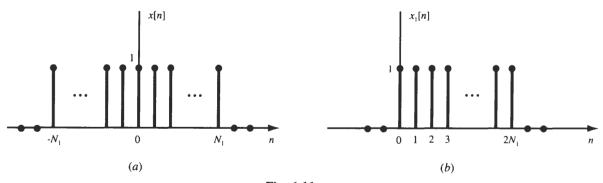


Fig. 6-11

- (b) Plot  $X(\Omega)$  for  $N_1 = 4$  and  $N_1 = 8$ .
- (a) From Fig. 6-11 we see that

$$x[n] = x_1[n + N_1]$$

where  $x_1[n]$  is shown in Fig. 6-11(b). Setting  $N = 2N_1 + 1$  in Eq. (6.132), we have

$$X_{1}(\Omega) = e^{-j\Omega N_{1}} \frac{\sin\left[\Omega\left(N_{1} + \frac{1}{2}\right)\right]}{\sin\left(\Omega/2\right)}$$

Now, from the time-shifting property (6.43) we obtain

$$X(\Omega) = e^{j\Omega N_1} X_1(\Omega) = \frac{\sin\left[\Omega\left(N_1 + \frac{1}{2}\right)\right]}{\sin(\Omega/2)}$$
 (6.133)

(b) Setting  $N_1 = 4$  in Eq. (6.133), we get

$$X(\Omega) = \frac{\sin(4.5\Omega)}{\sin(0.5\Omega)}$$

which is plotted in Fig. 6-12(a). Similarly, for  $N_1 = 8$  we get

$$X(\Omega) = \frac{\sin(8.5\Omega)}{\sin(0.5\Omega)}$$

which is plotted in Fig. 6.12(b).

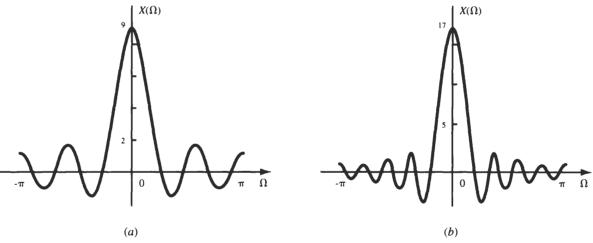
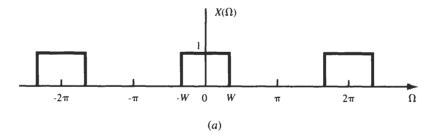


Fig. 6-12

**6.15.** (a) Find the inverse Fourier transform x[n] of the rectangular pulse spectrum  $X(\Omega)$  defined by [Fig. 6-13(a)]

$$X(\Omega) = \begin{cases} 1 & |\Omega| \le W \\ 0 & W < |\Omega| \le \pi \end{cases}$$

(b) Plot x[n] for  $W = \pi/4$ .



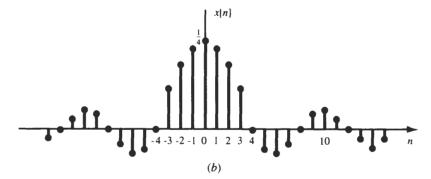


Fig. 6-13

(a) From Eq. (6.28)

$$x[n] = \frac{1}{2\pi} \int_{-\pi}^{\pi} X(\Omega) e^{j\Omega n} d\Omega = \frac{1}{2\pi} \int_{-W}^{W} e^{j\Omega n} d\Omega = \frac{\sin Wn}{\pi n}$$

Thus, we obtain

$$\frac{\sin Wn}{\pi n} \longleftrightarrow X(\Omega) = \begin{cases} 1 & |\Omega| \le W \\ 0 & W < |\Omega| \le \pi \end{cases} \tag{6.134}$$

- (b) The sequence x[n] is plotted in Fig. 6-13(b) for  $W = \pi/4$ .
- **6.16.** Verify the frequency-shifting property (6.44), that is,

$$e^{j\Omega_0 n}x[n] \longleftrightarrow X(\Omega - \Omega_0)$$

By Eq. (6.27)

$$\mathcal{F}\left\{e^{j\Omega_0 n}x[n]\right\} = \sum_{n=-\infty}^{\infty} e^{j\Omega_0 n}x[n]e^{-j\Omega n}$$
$$= \sum_{n=-\infty}^{\infty} x[n]e^{-j(\Omega-\Omega_0)n} = X(\Omega-\Omega_0)$$

Hence,

$$e^{j\Omega_0 n}x[n] \longleftrightarrow X(\Omega - \Omega_0)$$

**6.17.** Find the inverse Fourier transform x[n] of

$$X(\Omega) = 2\pi\delta(\Omega - \Omega_0) \qquad |\Omega|, |\Omega_0| \le \pi$$

From Eqs. (6.28) and (1.22) we have

$$x[n] = \frac{1}{2\pi} \int_{-\pi}^{\pi} 2\pi \delta(\Omega - \Omega_0) e^{j\Omega n} d\Omega = e^{j\Omega_0 n}$$

Thus, we have

$$e^{j\Omega_0 n} \longleftrightarrow 2\pi\delta(\Omega - \Omega_0) \qquad |\Omega|, |\Omega_0| \le \pi$$
 (6.135)

6.18. Find the Fourier transform of

$$x[n] = 1$$
 all  $n$ 

Setting  $\Omega_0 = 0$  in Eq. (6.135), we get

$$x[n] = 1 \longleftrightarrow 2\pi\delta(\Omega)$$
  $|\Omega| \le \pi$  (6.136)

Equation (6.136) is depicted in Fig. 6-14.

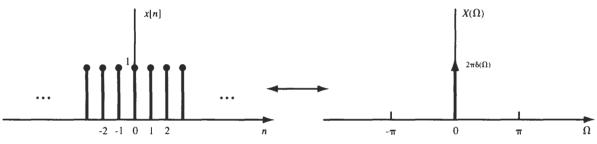


Fig. 6-14 A constant sequence and its Fourier transform.

6.19. Find the Fourier transform of the sinusoidal sequence

$$x[n] = \cos \Omega_0 n \qquad |\Omega_0| \le \pi$$

From Euler's formula we have

$$\cos\Omega_0 n = \frac{1}{2} \left( e^{j\Omega_0 n} + e^{-j\Omega_0 n} \right)$$

Thus, using Eq. (6.135) and the linearity property (6.42), we get

$$X(\Omega) = \pi \left[ \delta(\Omega - \Omega_0) + \delta(\Omega + \Omega_0) \right] \qquad |\Omega|, |\Omega_0| \le \pi$$

which is illustrated in Fig. 6-15. Thus,

$$\cos \Omega_0 n \longleftrightarrow \pi \left[ \delta(\Omega - \Omega_0) + \delta(\Omega + \Omega_0) \right] \qquad |\Omega|, |\Omega_0| \le \pi \tag{6.137}$$

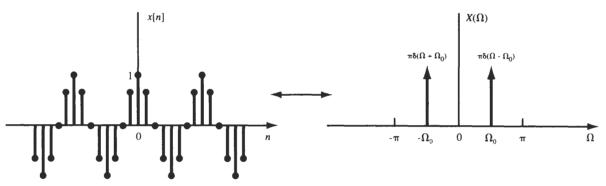


Fig. 6-15 A cosine sequence and its Fourier transform.

**6.20.** Verify the conjugation property (6.45), that is,

$$x^*[n] \longleftrightarrow X^*(-\Omega)$$

From Eq. (6.27)

$$\mathcal{F}\lbrace x^*[n]\rbrace = \sum_{n=-\infty}^{\infty} x^*[n] e^{-j\Omega n} = \left(\sum_{n=-\infty}^{\infty} x[n] e^{j\Omega n}\right)^*$$
$$= \left(\sum_{n=-\infty}^{\infty} x[n] e^{-j(-\Omega)n}\right)^* = X^*(-\Omega)$$

Hence,

$$x^*[n] \longleftrightarrow X^*(-\Omega)$$

**6.21.** Verify the time-scaling property (6.49), that is,

$$x_{(m)}[n] \longleftrightarrow X(m\Omega)$$

From Eq. (6.48)

$$x_{(m)}[n] = \begin{cases} x[n/m] = x[k] & \text{if } n = km, k = \text{integer} \\ 0 & \text{if } n \neq km \end{cases}$$

Then, by Eq. (6.27)

$$\mathscr{F}\left\{x_{(m)}[n]\right\} = \sum_{n=-\infty}^{\infty} x_{(m)}[n] e^{-j\Omega n}$$

Changing the variable n = km on the right-hand side of the above expression, we obtain

$$\mathcal{F}\left\{x_{(m)}[n]\right\} = \sum_{k=-\infty}^{\infty} x_{(m)}[km] e^{-j\Omega km} = \sum_{k=-\infty}^{\infty} x[k] e^{-j(m\Omega)k} = X(m\Omega)$$

Hence,

$$x_{(m)}[n] \longleftrightarrow X(m\Omega)$$

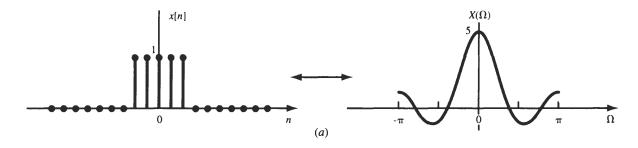
# **6.22.** Consider the sequence x[n] defined by

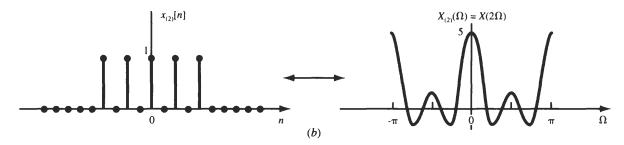
$$x[n] = \begin{cases} 1 & |n| \le 2 \\ 0 & \text{otherwise} \end{cases}$$

- (a) Sketch x[n] and its Fourier transform  $X(\Omega)$ .
- (b) Sketch the time-scaled sequence  $x_{(2)}[n]$  and its Fourier transform  $X_{(2)}(\Omega)$ .
- (c) Sketch the time-scaled sequence  $x_{(3)}[n]$  and its Fourier transform  $X_{(3)}(\Omega)$ .
- (a) Setting  $N_1 = 2$  in Eq. (6.133), we have

$$X(\Omega) = \frac{\sin(2.5\Omega)}{\sin(0.5\Omega)} \tag{6.138}$$

The sequence x[n] and its Fourier transform  $X(\Omega)$  are sketched in Fig. 6-16(a).





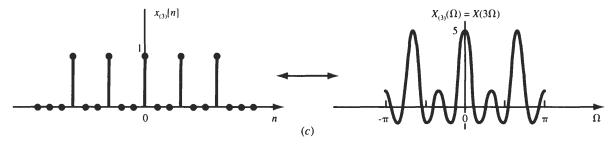


Fig. 6-16

(b) From Eqs. (6.49) and (6.138) we have

$$X_{(2)}(\Omega) = X(2\Omega) = \frac{\sin(5\Omega)}{\sin(\Omega)}$$

The time-scaled sequence  $x_{(2)}[n]$  and its Fourier transform  $X_{(2)}(\Omega)$  are sketched in Fig. 6-16(b).

(c) In a similar manner we get

$$X_{(3)}(\Omega) = X(3\Omega) = \frac{\sin(7.5\Omega)}{\sin(1.5\Omega)}$$

The time-scaled sequence  $x_{(3)}[n]$  and its Fourier transform  $X_{(3)}(\Omega)$  are sketched in Fig. 6-16(c).

**6.23.** Verify the differentiation in frequency property (6.55), that is,

$$nx[n] \longleftrightarrow j \frac{dX(\Omega)}{d\Omega}$$

From definition (6.27)

$$X(\Omega) = \sum_{n=-\infty}^{\infty} x[n] e^{-j\Omega n}$$

Differentiating both sides of the above expression with respect to  $\Omega$  and interchanging the order of differentiation and summation, we obtain

$$\frac{dX(\Omega)}{d\Omega} = \frac{d}{d\Omega} \left( \sum_{n = -\infty}^{\infty} x[n] e^{-j\Omega n} \right) = \sum_{n = -\infty}^{\infty} x[n] \frac{d}{d\Omega} (e^{-j\Omega n})$$
$$= -j \sum_{n = -\infty}^{\infty} nx[n] e^{-j\Omega n}$$

Multiplying both sides by j, we see that

$$\mathscr{F}\{nx[n]\} = \sum_{n=-\infty}^{\infty} nx[n] e^{-j\Omega n} = j \frac{dX(\Omega)}{d\Omega}$$

Hence,

$$nx[n] \longleftrightarrow j \frac{dX(\Omega)}{d\Omega}$$

**6.24.** Verify the convolution theorem (6.58), that is,

$$x_1[n] * x_2[n] \longleftrightarrow X_1(\Omega)X_2(\Omega)$$

By definitions (2.35) and (6.27), we have

$$\mathcal{F}\lbrace x_1[n] * x_2[n] \rbrace = \sum_{n=-\infty}^{\infty} \left( \sum_{k=-\infty}^{\infty} x_1[k] x_2[n-k] \right) e^{-j\Omega n}$$

Changing the order of summation, we get

$$\mathscr{F}\left\{x_1[n] * x_2[n]\right\} = \sum_{k=-\infty}^{\infty} x_1[k] \left(\sum_{n=-\infty}^{\infty} x_2[n-k] e^{-j\Omega n}\right)$$

By the time-shifting property Eq. (6.43)

$$\sum_{n=-\infty}^{\infty} x_2[n-k] e^{-j\Omega n} = e^{-j\Omega k} X_2(\Omega)$$

Thus, we have

$$\mathcal{F}\{x_{1}[n] * x_{2}[n]\} = \sum_{k=-\infty}^{\infty} x_{1}[k] e^{-j\Omega k} X_{2}(\Omega) 
= \left(\sum_{k=-\infty}^{\infty} x_{1}[k] e^{-j\Omega k}\right) X_{2}(\Omega) = X_{1}(\Omega) X_{2}(\Omega)$$

Hence,

$$x_1[n] * x_2[n] \longleftrightarrow X_1(\Omega) X_2(\Omega)$$

**6.25.** Using the convolution theorem (6.58), find the inverse Fourier transform x[n] of

$$X(\Omega) = \frac{1}{\left(1 - ae^{-j\Omega}\right)^2} \qquad |a| < 1$$

From Eq. (6.37) we have

 $a^{n}u[n] \longleftrightarrow \frac{1}{1 - ae^{-j\Omega}} \qquad |a| < 1$   $X(\Omega) = \frac{1}{(1 - ae^{-j\Omega})^{2}} = \left(\frac{1}{1 - ae^{-j\Omega}}\right) \left(\frac{1}{1 - ae^{-j\Omega}}\right)$ 

Now

Thus, by the convolution theorem Eq. (6.58) we get

$$x[n] = a^{n}u[n] * a^{n}u[n] = \sum_{k=-\infty}^{\infty} a^{k}u[k]a^{n-k}u[n-k]$$
$$= a^{n}\sum_{k=0}^{n} 1 = (n+1)a^{n}u[n]$$

Hence,

$$(n+1)a^n u[n] \longleftrightarrow \frac{1}{\left(1 - ae^{-j\Omega}\right)^2} \qquad |a| < 1 \tag{6.139}$$

**6.26.** Verify the multiplication property (6.59), that is,

$$x_1[n]x_2[n] \longleftrightarrow \frac{1}{2\pi}X_1(\Omega) \otimes X_2(\Omega)$$

Let  $x[n] = x_1[n]x_2[n]$ . Then by definition (6.27)

$$X(\Omega) = \sum_{n=-\infty}^{\infty} x_1[n] x_2[n] e^{-j\Omega n}$$

By Eq. (6.28)

$$x_1[n] = \frac{1}{2\pi} \int_{2\pi} X_1(\theta) e^{j\theta n} d\theta$$

Then

$$X(\Omega) = \sum_{n=-\infty}^{\infty} \left[ \frac{1}{2\pi} \int_{2\pi} X_1(\theta) e^{j\theta n} d\theta \right] x_2[n] e^{-j\Omega n}$$

Interchanging the order of summation and integration, we get

$$X(\Omega) = \frac{1}{2\pi} \int_{2\pi} X_1(\theta) \left( \sum_{n=-\infty}^{\infty} X_2[n] e^{-j(\Omega-\theta)n} \right) d\theta$$
$$= \frac{1}{2\pi} \int_{2\pi} X_1(\theta) X_2(\Omega-\theta) d\theta = \frac{1}{2\pi} X_1(\Omega) \otimes X_2(\Omega)$$

Hence,

$$x_1[n]x_2[n] \longleftrightarrow \frac{1}{2\pi}X_1(\Omega) \otimes X_2(\Omega)$$

**6.27.** Verify the properties (6.62), (6.63a), and (6.63b); that is, if x[n] is real and

$$x[n] = x_{e}[n] + x_{o}[n] \longleftrightarrow X(\Omega) = A(\Omega) + jB(\Omega) \tag{6.140}$$

where  $x_e[n]$  and  $x_o[n]$  are the even and odd components of x[n], respectively, then

$$X(-\Omega) = X^*(\Omega)$$

$$x_e[n] \longleftrightarrow \text{Re}\{X(\Omega)\} = A(\Omega)$$

$$x_o[n] \longleftrightarrow j \text{Im}\{X(\Omega)\} = jB(\Omega)$$

If x[n] is real, then  $x^*[n] = x[n]$ , and by Eq. (6.45) we have

$$x^*[n] \longleftrightarrow X^*(-\Omega)$$

from which we get

$$X(\Omega) = X^*(-\Omega)$$
 or  $X(-\Omega) = X^*(\Omega)$ 

Next, using Eq. (6.46) and Eqs. (1.2) and (1.3), we have

$$x[-n] = x_{\mathfrak{o}}[n] - x_{\mathfrak{o}}[n] \longleftrightarrow X(-\Omega) = X^*(\Omega) = A(\Omega) - jB(\Omega) \tag{6.141}$$

Adding (subtracting) Eq. (6.141) to (from) Eq. (6.140), we obtain

$$x_e[n] \longleftrightarrow A(\Omega) = \text{Re}\{X(\Omega)\}\$$
  
 $x_o[n] \longleftrightarrow jB(\Omega) = j \text{Im}\{X(\Omega)\}\$ 

#### 6.28. Show that

$$u[n] \longleftrightarrow \pi \delta(\Omega) + \frac{1}{1 - e^{-j\Omega}} \qquad |\Omega| \le \pi$$
 (6.142)

Let

$$u[n] \longleftrightarrow X(\Omega)$$

Now, note that

$$\delta[n] = u[n] - u[n-1]$$

Taking the Fourier transform of both sides of the above expression and by Eqs. (6.36) and (6.43), we have

$$1 = (1 - e^{-j\Omega}) X(\Omega)$$

Noting that  $(1 - e^{-j\Omega}) = 0$  for  $\Omega = 0$ ,  $X(\Omega)$  must be of the form

$$X(\Omega) = A \delta(\Omega) + \frac{1}{1 - e^{-j\Omega}} \qquad |\Omega| \le \pi$$

where A is a constant. To determine A we proceed as follows. From Eq. (1.5) the even component of u[n] is given by

$$u_e[n] = \frac{1}{2} + \frac{1}{2}\delta[n]$$

Then the odd component of u[n] is given by

$$u_o[n] = u[n] - u_e[n] = u[n] - \frac{1}{2} - \frac{1}{2}\delta[n]$$

and

$$\mathcal{F}\{u_o[n]\} = A\,\delta(\Omega) + \frac{1}{1 - e^{-j\Omega}} - \pi\delta(\Omega) - \frac{1}{2}$$

From Eq. (6.63b) the Fourier transform of an odd real sequence must be purely imaginary. Thus, we must have  $A = \pi$ , and

$$u[n] \longleftrightarrow \pi \delta(\Omega) + \frac{1}{1 - e^{-j\Omega}} \qquad |\Omega| \le \pi$$

**6.29.** Verify the accumulation property (6.57), that is,

$$\sum_{k=-\infty}^{n} x[k] \longleftrightarrow \pi X(0) \,\delta(\Omega) + \frac{1}{1 - e^{-j\Omega}} X(\Omega) \qquad |\Omega| \le \pi$$

From Eq. (2.132)

$$\sum_{k=-\infty}^{n} x[k] = x[n] * u[n]$$

Thus, by the convolution theorem (6.58) and Eq. (6.142) we get

$$\sum_{k=-\infty}^{n} x[k] \longleftrightarrow X(\Omega) \left[ \pi \delta(\Omega) + \frac{1}{1 - e^{-j\Omega}} \right] \qquad |\Omega| \le \pi$$
$$= \pi X(0) \delta(\Omega) + \frac{1}{1 - e^{-j\Omega}} X(\Omega)$$

since  $X(\Omega) \delta(\Omega) = X(0) \delta(\Omega)$  by Eq. (1.25).

**6.30.** Using the accumulation property (6.57) and Eq. (1.50), find the Fourier transform of u[n].

From Eq. (1.50)

$$u[n] = \sum_{k=-\infty}^{n} \delta[k]$$

Now, from Eq. (6.36) we have

$$\delta[n] \longleftrightarrow 1$$

Setting  $x[k] = \delta[k]$  in Eq. (6.57), we have

$$x[n] = \delta[n] \longleftrightarrow X(\Omega) = 1$$
 and  $X(0) = 1$ 

and

$$u[n] = \sum_{k=-\infty}^{n} \delta[k] \longleftrightarrow \pi \, \delta(\Omega) + \frac{1}{1 - e^{-j\Omega}} \qquad |\Omega| \le \pi$$

## FREQUENCY RESPONSE

**6.31.** A causal discrete-time LTI system is described by

$$y[n] - \frac{3}{4}y[n-1] + \frac{1}{8}y[n-2] = x[n]$$
 (6.143)

where x[n] and y[n] are the input and output of the system, respectively (Prob. 4.32).

- (a) Determine the frequency response  $H(\Omega)$  of the system.
- (b) Find the impulse response h[n] of the system.
- (a) Taking the Fourier transform of Eq. (6.143), we obtain

$$Y(\Omega) - \frac{3}{4}e^{-j\Omega}Y(\Omega) + \frac{1}{8}e^{-j2\Omega}Y(\Omega) = X(\Omega)$$

or

$$(1 - \frac{3}{4}e^{-j\Omega} + \frac{1}{8}e^{-j2\Omega})Y(\Omega) = X(\Omega)$$

Thus,

$$H(\Omega) = \frac{Y(\Omega)}{X(\Omega)} = \frac{1}{1 - \frac{3}{4}e^{-j\Omega} + \frac{1}{8}e^{-j2\Omega}} = \frac{1}{\left(1 - \frac{1}{2}e^{-j\Omega}\right)\left(1 - \frac{1}{4}e^{-j\Omega}\right)}$$

(b) Using partial-fraction expansions, we have

$$H(\Omega) = \frac{1}{\left(1 - \frac{1}{2}e^{-j\Omega}\right)\left(1 - \frac{1}{4}e^{-j\Omega}\right)} = \frac{2}{1 - \frac{1}{2}e^{-j\Omega}} - \frac{1}{1 - \frac{1}{4}e^{-j\Omega}}$$

Taking the inverse Fourier transform of  $H(\Omega)$ , we obtain

$$h[n] = \left[2\left(\frac{1}{2}\right)^n - \left(\frac{1}{4}\right)^n\right]u[n]$$

which is the same result obtained in Prob. 4.32(b).

**6.32.** Consider a discrete-time LTI system described by

$$y[n] - \frac{1}{2}y[n-1] = x[n] + \frac{1}{2}x[n-1]$$
 (6.144)

- (a) Determine the frequency response  $H(\Omega)$  of the system.
- (b) Find the impulse response h[n] of the system.
- (c) Determine its response y[n] to the input

$$x[n] = \cos\frac{\pi}{2}n$$

(a) Taking the Fourier transform of Eq. (6.144), we obtain

$$Y(\Omega) - \frac{1}{2}e^{-j\Omega}Y(\Omega) = X(\Omega) + \frac{1}{2}e^{-j\Omega}X(\Omega)$$

Thus,

(b)

$$H(\Omega) = \frac{Y(\Omega)}{X(\Omega)} = \frac{1 + \frac{1}{2}e^{-j\Omega}}{1 - \frac{1}{2}e^{-j\Omega}}$$

$$H(\Omega) = \frac{1}{1 - \frac{1}{2}e^{-j\Omega}} + \frac{1}{2}\frac{e^{-j\Omega}}{1 - \frac{1}{2}e^{-j\Omega}}$$

Taking the inverse Fourier transform of  $H(\Omega)$ , we obtain

$$h[n] = \left(\frac{1}{2}\right)^n u[n] + \frac{1}{2} \left(\frac{1}{2}\right)^{n-1} u[n-1] = \begin{cases} 1 & n=0\\ \left(\frac{1}{2}\right)^{n-1} & n \ge 1 \end{cases}$$

(c) From Eq. (6.137)

$$X(\Omega) = \pi \left[ \delta \left( \Omega - \frac{\pi}{2} \right) + \delta \left( \Omega + \frac{\pi}{2} \right) \right] \qquad |\Omega| \le \pi$$

Then

$$Y(\Omega) = X(\Omega)H(\Omega) = \pi \left[\delta\left(\Omega - \frac{\pi}{2}\right) + \delta\left(\Omega + \frac{\pi}{2}\right)\right] \frac{1 + \frac{1}{2}e^{-j\Omega}}{1 - \frac{1}{2}e^{-j\Omega}}$$

$$= \pi \left(\frac{1 + \frac{1}{2}e^{-j\pi/2}}{1 - \frac{1}{2}e^{-j\pi/2}}\right)\delta\left(\Omega - \frac{\pi}{2}\right) + \pi \left(\frac{1 + \frac{1}{2}e^{-j\pi/2}}{1 - \frac{1}{2}e^{-j\pi/2}}\right)\delta\left(\Omega + \frac{\pi}{2}\right)$$

$$= \pi \left(\frac{1 - j\frac{1}{2}}{1 + j\frac{1}{2}}\right)\delta\left(\Omega - \frac{\pi}{2}\right) + \pi \left(\frac{1 + j\frac{1}{2}}{1 - j\frac{1}{2}}\right)\delta\left(\Omega + \frac{\pi}{2}\right)$$

$$= \pi \delta\left(\Omega - \frac{\pi}{2}\right)e^{-j2\tan^{-1}(1/2)} + \pi \delta\left(\Omega + \frac{\pi}{2}\right)e^{j2\tan^{-1}(1/2)}$$

Taking the inverse Fourier transform of  $Y(\Omega)$  and using Eq. (6.135), we get

$$y[n] = \frac{1}{2}e^{j(\pi/2)n}e^{-j2\tan^{-1}(1/2)} + \frac{1}{2}e^{-j(\pi/2)}e^{j2\tan^{-1}(1/2)}$$
$$= \cos\left(\frac{\pi}{2}n - 2\tan^{-1}\frac{1}{2}\right)$$

6.33. Consider a discrete-time LTI system with impulse response

$$h[n] = \frac{\sin(\pi n/4)}{\pi n}$$

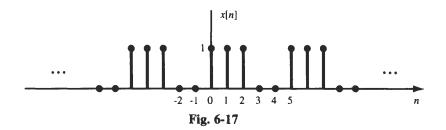
Find the output y[n] if the input x[n] is a periodic sequence with fundamental period  $N_0 = 5$  as shown in Fig. 6-17.

From Eq. (6.134) we have

$$H(\Omega) = \begin{cases} 1 & |\Omega| \le \pi/4 \\ 0 & \pi/4 < |\Omega| \le \pi \end{cases}$$

Since  $\Omega_0 = 2\pi/N_0 = 2\pi/5$  and the filter passes only frequencies in the range  $|\Omega| \le \pi/4$ , only the dc term is passed through. From Fig. 6-17 and Eq. (6.11)

$$c_0 = \frac{1}{5} \sum_{n=0}^{4} x[n] = \frac{3}{5}$$



Thus, the output y[n] is given by

$$y[n] = \frac{3}{5} \qquad \text{all } n$$

- **6.34.** Consider the discrete-time LTI system shown in Fig. 6-18.
  - (a) Find the frequency response  $H(\Omega)$  of the system.
  - (b) Find the impulse response h[n] of the system.
  - (c) Sketch the magnitude response  $|H(\Omega)|$  and the phase response  $\theta(\Omega)$ .
  - (d) Find the 3-dB bandwidth of the system.
  - (a) From Fig. 6-18 we have

$$y[n] = x[n] + x[n-1]$$
 (6.145)

Taking the Fourier transform of Eq. (6.145) and by Eq. (6.77), we have

$$H(\Omega) = \frac{Y(\Omega)}{X(\Omega)} = 1 + e^{-j\Omega} = e^{-j\Omega/2} \left( e^{j\Omega/2} + e^{-j\Omega/2} \right)$$
$$= 2e^{-j\Omega/2} \cos\left(\frac{\Omega}{2}\right) \qquad |\Omega| \le \pi$$
 (6.146)

(b) By the definition of h[n] [Eq. (2.30)] and Eq. (6.145) we obtain

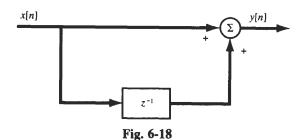
$$h[n] = \delta[n] + \delta[n-1]$$

or

$$h[n] = \begin{cases} 1 & 0 \le n \le 1 \\ 0 & \text{otherwise} \end{cases}$$

(c) From Eq. (6.146)

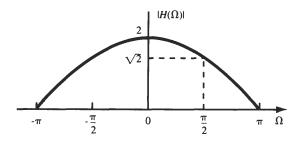
$$|H(\Omega)| = 2\cos\left(\frac{\Omega}{2}\right)$$
  $|\Omega| \le \pi$ 

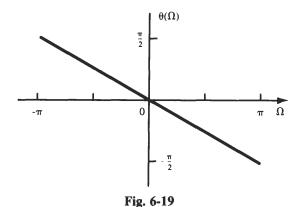


and

$$\theta(\Omega) = -\frac{\Omega}{2}$$
  $|\Omega| \le \pi$ 

which are sketched in Fig. 6-19.





(d) Let  $\Omega_{3 \text{ db}}$  be the 3-dB bandwidth of the system. Then by definition (Sec. 5.7)

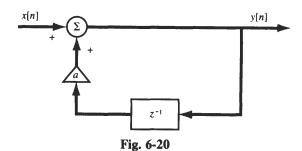
$$|H(\Omega_{3 \text{ dB}})| = \frac{1}{\sqrt{2}} |H(\Omega)|_{\text{max}}$$

we obtain

$$\cos\left(\frac{\Omega_{3 \text{ dB}}}{2}\right) = \frac{1}{\sqrt{2}}$$
 and  $\Omega_{3 \text{ dB}} = \frac{\pi}{2}$ 

We see that the system is a discrete-time wideband low-pass finite impulse response (FIR) filter (Sec. 2.9C).

**6.35.** Consider the discrete-time LTI system shown in Fig. 6-20, where a is a constant and 0 < a < 1.



- (a) Find the frequency response  $H(\Omega)$  of the system.
- (b) Find the impulse response h[n] of the system.
- (c) Sketch the magnitude response  $|H(\Omega)|$  of the system for a = 0.9 and a = 0.5.
- (a) From Fig. 6-20 we have

$$y[n] - ay[n-1] = x[n]$$
 (6.147)

Taking the Fourier transform of Eq. (6.147) and by Eq. (6.77), we have

$$H(\Omega) = \frac{1}{1 - ae^{-j\Omega}}$$
  $|a| < 1$  (6.148)

(b) Using Eq. (6.37), we obtain

$$h[n] = a^n u[n]$$

(c) From Eq. (6.148)

$$H(\Omega) = \frac{1}{1 - ae^{-j\Omega}} = \frac{1}{1 - a\cos\Omega + ja\sin\Omega}$$

and

$$|H(\Omega)| = \frac{1}{\left[ (1 - a\cos\Omega)^2 + (a\sin\Omega)^2 \right]^{1/2}} = \frac{1}{\left( 1 + a^2 - 2a\cos\Omega \right)^{1/2}} \quad (6.149)$$

which is sketched in Fig. 6-21 for a = 0.9 and a = 0.5.

We see that the system is a discrete-time low-pass infinite impulse response (IIR) filter (Sec. 2.9C).

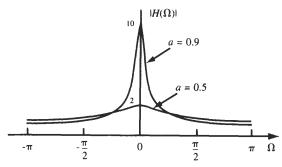


Fig. 6-21

**6.36.** Let  $h_{LPF}[n]$  be the impulse response of a discrete-time low-pass filter with frequency response  $H_{LPF}(\Omega)$ . Show that a discrete-time filter whose impulse response h[n] is given by

$$h[n] = (-1)^n h_{LPF}[n]$$
 (6.150)

is a high-pass filter with the frequency response

$$H(\Omega) = H_{\text{LPF}}(\Omega - \pi) \tag{6.151}$$

Since  $-1 = e^{j\pi}$ , we can write

$$h[n] = (-1)^n h_{LPF}[n] = e^{j\pi n} h_{LPF}[n]$$
 (6.152)

Taking the Fourier transform of Eq. (6.152) and using the frequency-shifting property (6.44), we obtain

$$H(\Omega) = H_{LPF}(\Omega - \pi)$$

which represents the frequency response of a high-pass filter. This is illustrated in Fig. 6-22.

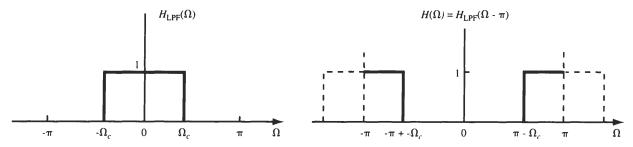


Fig. 6-22 Transformation of a low-pass filter to a high-pass filter.

### **6.37.** Show that if a discrete-time low-pass filter is described by the difference equation

$$y[n] = -\sum_{k=1}^{N} a_k y[n-k] + \sum_{k=0}^{M} b_k x[n-k]$$
 (6.153)

then the discrete-time filter described by

$$y[n] = -\sum_{k=1}^{N} (-1)^k a_k y[n-k] + \sum_{k=0}^{M} (-1)^k b_k x[n-k]$$
 (6.154)

is a high-pass filter.

Taking the Fourier transform of Eq. (6.153), we obtain the frequency response  $H_{LPF}(\Omega)$  of the low-pass filter as

$$H_{LPF}(\Omega) = \frac{Y(\Omega)}{X(\Omega)} = \frac{\sum_{k=0}^{M} b_k e^{-jk\Omega}}{1 + \sum_{k=1}^{N} a_k e^{-jk\Omega}}$$
(6.155)

If we replace  $\Omega$  by  $(\Omega - \pi)$  in Eq. (6.155), then we have

$$H_{HPF}(\Omega) = H_{LPF}(\Omega - \pi) = \frac{\sum_{k=0}^{M} b_k e^{-jk(\Omega - \pi)}}{1 + \sum_{k=1}^{N} a_k e^{-jk(\Omega - \pi)}} = \frac{\sum_{k=0}^{M} b_k (-1)^k e^{-jk\Omega}}{1 + \sum_{k=1}^{N} (-1)^k a_k e^{-jk\Omega}}$$
(6.156)

which corresponds to the difference equation

$$y[n] = -\sum_{k=1}^{N} (-1)^{k} a_{k} y[n-k] + \sum_{k=0}^{M} (-1)^{k} b_{k} x[n-k]$$

**6.38.** Convert the discrete-time low-pass filter shown in Fig. 6-18 (Prob. 6.34) to a high-pass filter.

From Prob. 6.34 the discrete-time low-pass filter shown in Fig. 6-18 is described by [Eq. (6.145)]

$$y[n] = x[n] + x[n-1]$$

Using Eq. (6.154), the converted high-pass filter is described by

$$y[n] = x[n] - x[n-1]$$
 (6.157)

which leads to the circuit diagram in Fig. 6-23. Taking the Fourier transform of Eq. (6.157) and by Eq. (6.77), we have

$$H(\Omega) = 1 - e^{-j\Omega} = e^{-j\Omega/2} \left( e^{j\Omega/2} - e^{-j\Omega/2} \right)$$

$$= j2e^{-j\Omega/2} \sin\frac{\Omega}{2} = 2e^{j(\pi - \Omega)/2} \sin\frac{\Omega}{2} \qquad |\Omega| \le \pi$$
(6.158)

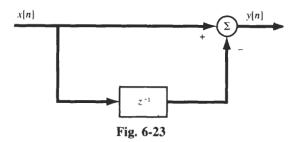
From Eq. (6.158)

$$|H(\Omega)| = 2 \left| \sin\left(\frac{\Omega}{2}\right) \right| \qquad |\Omega| \le \pi$$

and

$$\theta(\Omega) = \begin{cases} (\pi - \Omega)/2 & 0 < \Omega < \pi \\ (-\pi - \Omega)/2 & -\pi \le \Omega < 0 \end{cases}$$

which are sketched in Fig. 6-24. We see that the system is a discrete-time high-pass FIR filter.



**6.39.** The system function H(z) of a causal discrete-time LTI system is given by

$$H(z) = \frac{b + z^{-1}}{1 - az^{-1}} \tag{6.159}$$

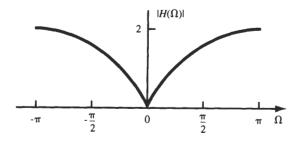
where a is real and |a| < 1. Find the value of b so that the frequency response  $H(\Omega)$  of the system satisfies the condition

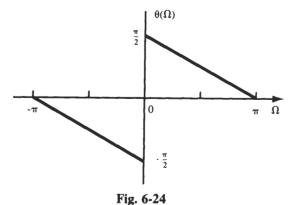
$$|H(\Omega)| = 1 \qquad \text{all } \Omega \tag{6.160}$$

Such a system is called an all-pass filter.

By Eq. (6.34) the frequency response of the system is

$$H(\Omega) = H(z)|_{z=e^{j\Omega}} = \frac{b + e^{-j\Omega}}{1 - ae^{-j\Omega}}$$
 (6.161)





Then, by Eq. (6.160)

$$|H(\Omega)| = \left| \frac{b + e^{-j\Omega}}{1 - ae^{-j\Omega}} \right| = 1$$

which leads to

$$|b + e^{-j\Omega}| = |1 - ae^{-j\Omega}|$$
or
$$|b + \cos \Omega - j \sin \Omega| = |1 - a \cos \Omega + ja \sin \Omega|$$
or
$$1 + b^2 + 2b \cos \Omega = 1 + a^2 - 2a \cos \Omega$$
(6.162)

and we see that if b = -a, Eq. (6.162) holds for all  $\Omega$  and Eq. (6.160) is satisfied.

**6.40.** Let h[n] be the impulse response of an FIR filter so that

$$h[n] = 0 \qquad n < 0, n \ge N$$

Assume that h[n] is real and let the frequency response  $H(\Omega)$  be expressed as

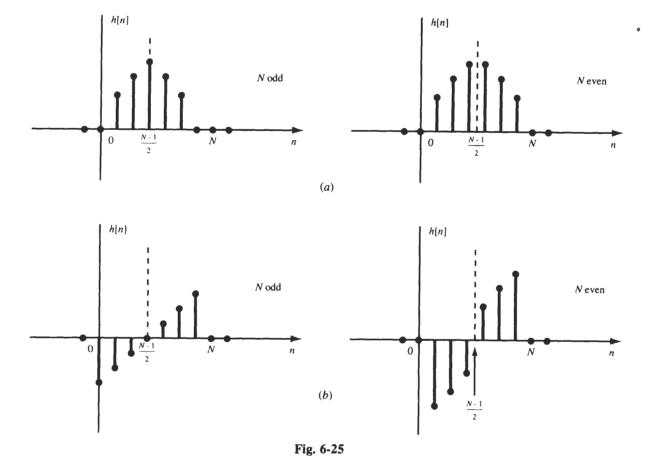
$$H(\Omega) = |H(\Omega)|e^{j\theta(\Omega)}$$

(a) Find the phase response  $\theta(\Omega)$  when h[n] satisfies the condition [Fig. 6-25(a)]

$$h[n] = h[N - 1 - n] \tag{6.163}$$

(b) Find the phase response  $\theta(\Omega)$  when h[n] satisfies the condition [Fig. 6-25(b)]

$$h[n] = -h[N-1-n] (6.164)$$



(a) Taking the Fourier transform of Eq. (6.163) and using Eqs. (6.43), (6.46), and (6.62), we obtain

$$H(\Omega) = H^*(\Omega) e^{-j(N-1)\Omega}$$
 or 
$$|H(\Omega)|e^{j\theta(\Omega)} = |H(\Omega)|e^{-j\theta(\Omega)} e^{-j(N-1)\Omega}$$

Thus,

$$\theta(\Omega) = -\theta(\Omega) - (N-1)\Omega$$
 and 
$$\theta(\Omega) = -\frac{1}{2}(N-1)\Omega \tag{6.165}$$

which indicates that the phase response is linear.

(b) Similarly, taking the Fourier transform of Eq. (6.164), we get

$$H(\Omega) = -H^*(\Omega) e^{-j(N-1)\Omega}$$
 or 
$$|H(\Omega)|e^{j\theta(\Omega)} = |H(\Omega)|e^{j\pi} e^{-j\theta(\Omega)} e^{-j(N-1)\Omega}$$

Thus,

$$\theta(\Omega) = \pi - \theta(\Omega) - (N-1)\Omega$$

$$\theta(\Omega) = \frac{\pi}{2} - \frac{1}{2}(N-1)\Omega$$
(6.166)

and

which indicates that the phase response is also linear.

**6.41.** Consider a three-point moving-average discrete-time filter described by the difference equation

$$y[n] = \frac{1}{3} \{x[n] + x[n-1] + x[n-2]\}$$
 (6.167)

- (a) Find and sketch the impulse response h[n] of the filter.
- (b) Find the frequency response  $H(\Omega)$  of the filter.
- (c) Sketch the magnitude response  $|H(\Omega)|$  and the phase response  $\theta(\Omega)$  of the filter.
- (a) By the definition of h[n] [Eq. (2.30)] we have

$$h[n] = \frac{1}{3} \{ \delta[n] + \delta[n-1] + \delta[n-2] \}$$
 (6.168)

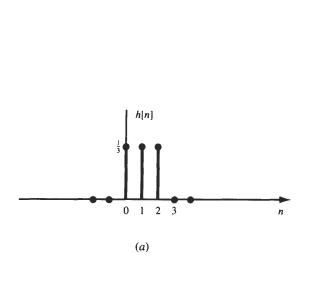
or

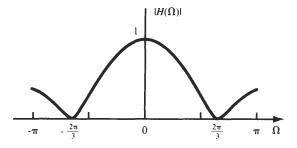
$$h[n] = \begin{cases} \frac{1}{3} & 0 \le n \le 2\\ 0 & \text{otherwise} \end{cases}$$

which is sketched in Fig. 6-26(a). Note that h[n] satisfies the condition (6.163) with N=3.

(b) Taking the Fourier transform of Eq. (6.168), we have

$$H(\Omega) = \frac{1}{3} \{ 1 + e^{-j\Omega} + e^{-2j\Omega} \}$$





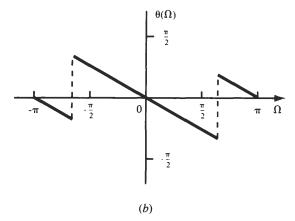


Fig. 6-26

By Eq. (1.90), with  $\alpha = e^{-j\Omega}$ , we get

$$H(\Omega) = \frac{1}{3} \frac{1 - e^{-j3\Omega}}{1 - e^{-j\Omega}} = \frac{1}{3} \frac{e^{-j3\Omega/2} (e^{j3\Omega/2} - e^{-j3\Omega/2})}{e^{-j\Omega/2} (e^{j\Omega/2} - e^{-j\Omega/2})}$$
$$= \frac{1}{3} e^{-j\Omega} \frac{\sin(3\Omega/2)}{\sin(\Omega/2)} = H_r(\Omega) e^{-j\Omega}$$
(6.169)

where

$$H_r(\Omega) = \frac{1}{3} \frac{\sin(3\Omega/2)}{\sin(\Omega/2)} \tag{6.170}$$

(c) From Eq. (6.169)

$$|H(\Omega)| = |H_r(\Omega)| = \frac{1}{3} \left| \frac{\sin(3\Omega/2)}{\sin(\Omega/2)} \right|$$

and

$$\theta(\Omega) = \begin{cases} -\Omega & \text{when } H_r(\Omega) > 0 \\ -\Omega + \pi & \text{when } H_r(\Omega) < 0 \end{cases}$$

which are sketched in Fig. 6-26(b). We see that the system is a low-pass FIR filter with linear phase.

6.42. Consider a causal discrete-time FIR filter described by the impulse response

$$h[n] = \{2, 2, -2, -2\}$$

- (a) Sketch the impulse response h[n] of the filter.
- (b) Find the frequency response  $H(\Omega)$  of the filter.
- (c) Sketch the magnitude response  $|H(\Omega)|$  and the phase response  $\theta(\Omega)$  of the filter.
- (a) The impulse response h[n] is sketched in Fig. 6-27(a). Note that h[n] satisfies the condition (6.164) with N = 4.
- (b) By definition (6.27)

$$H(\Omega) = \sum_{n=-\infty}^{\infty} h[n] e^{-j\Omega n} = 2 + 2e^{-j\Omega} - 2e^{-j2\Omega} - 2e^{-j3\Omega}$$

$$= 2(1 - e^{-j3\Omega}) + 2(e^{-j\Omega} - e^{-j2\Omega})$$

$$= 2e^{-j3\Omega/2} (e^{j3\Omega/2} - e^{-j3\Omega/2}) + 2e^{-j3\Omega/2} (e^{j\Omega/2} - e^{-j\Omega/2})$$

$$= j e^{-j3\Omega/2} \left( \sin \frac{\Omega}{2} + \sin \frac{3\Omega}{2} \right) = H_r(\Omega) e^{j[(\pi/2) - (3\Omega/2)]}$$

$$H_r(\Omega) = \sin\left(\frac{\Omega}{2}\right) + \sin\left(\frac{3\Omega}{2}\right)$$
(6.171)

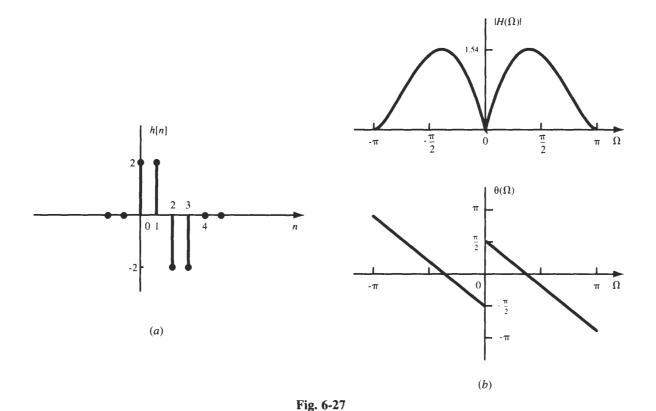
where

(c) From Eq. (6.171)

$$|H(\Omega)| = |H_r(\Omega)| = \left| \sin\left(\frac{\Omega}{2}\right) + \sin\left(\frac{3\Omega}{2}\right) \right|$$

$$\theta(\Omega) = \begin{cases} \pi/2 - \frac{3}{2}\Omega & H_r(\Omega) > 0\\ -\pi/2 - \frac{3}{2}\Omega & H_r(\Omega) < 0 \end{cases}$$

which are sketched in Fig. 6-27(b). We see that the system is a bandpass FIR filter with linear phase.



# **SIMULATION**

- **6.43.** Consider the RC low-pass filter shown in Fig. 6-28(a) with RC = 1.
  - (a) Construct a discrete-time filter such that

$$h_d[n] = h_c(t)|_{t=nT_s} = h_c(nT_s)$$
 (6.172)

where  $h_c(t)$  is the impulse response of the RC filter,  $h_d[n]$  is the impulse response of the discrete-time filter, and  $T_s$  is a positive number to be chosen as part of the design procedures.

- (b) Plot the magnitude response  $|H_c(\omega)|$  of the RC filter and the magnitude response  $|H_d(\omega T_s)|$  of the discrete-time filter for  $T_s = 1$  and  $T_s = 0.1$ .
- (a) The system function  $H_c(s)$  of the RC filter is given by (Prob. 3.23)

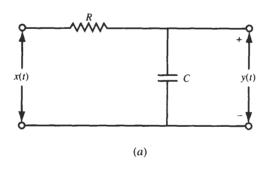
$$H_c(s) = \frac{1}{s+1} \tag{6.173}$$

and the impulse response  $h_c(t)$  is

$$h_c(t) = e^{-t}u(t)$$
 (6.174)

By Eq. (6.172) the corresponding  $h_d[n]$  is given by

$$h_d[n] = e^{-nT_s}u[n] = (e^{-T_s})^n u[n]$$
 (6.175)



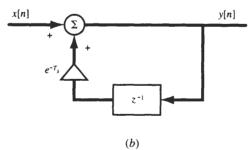


Fig. 6-28 Simulation of an RC filter by the impulse invariance method.

Then, taking the z-transform of Eq. (6.175), the system function  $H_d(z)$  of the discrete-time filter is given by

$$H_d(z) = \frac{1}{1 - e^{-T_s} z^{-1}}$$

from which we obtain the difference equation describing the discrete-time filter as

$$y[n] - e^{-T_s}y[n-1] = x[n]$$
 (6.176)

from which the discrete-time filter that simulates the RC filter is shown in Fig. 6-28(b). (b) By Eq. (5.40)

$$H_c(\omega) = H_c(s)|_{s=j\omega} = \frac{1}{j\omega+1}$$

Then

$$|H_c(\omega)| = \frac{1}{\left(1 + \omega^2\right)^{1/2}}$$

By Eqs. (6.34) and (6.81)

$$H_d(\omega T_s) = H_d(z)|_{z=e^{j\omega T_s}} = \frac{1}{1 - e^{-T_s}e^{-j\omega T_s}}$$

From Eq. (6.149)

$$|H_d(\omega T_s)| = \frac{1}{\left[1 + e^{-2T_s} - 2e^{-T_s}\cos(\omega T_s)\right]^{1/2}}$$

From  $T_s = 1$ ,

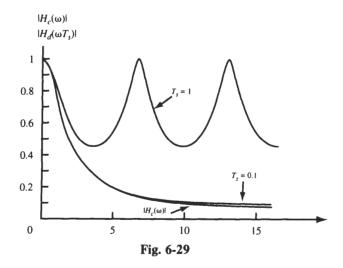
$$|H_d(\omega T_s)| = \frac{1}{\left[1 + e^{-2} - 2e^{-1}\cos(\omega)\right]^{1/2}}$$

For  $T_s = 0.1$ ,

$$|H_d(\omega T_s)| = \frac{1}{\left[1 + e^{-0.2} - 2e^{-0.1}\cos(0.1\omega)\right]^{1/2}}$$

The magnitude response  $|H_c(\omega)|$  of the RC filter and the magnitude response  $|H_d(\omega T_s)|$  of the discrete-time filter for  $T_s = 1$  and  $T_s = 0.1$  are plotted in Fig. 6-29. Note that the plots are scaled such that the magnitudes at  $\omega = 0$  are normalized to 1.

The method utilized in this problem to construct a discrete-time system to simulate the continuous-time system is known as the *impulse-invariance* method.



**6.44.** By applying the impulse-invariance method, determine the frequency response  $H_d(\Omega)$  of the discrete-time system to simulate the continuous-time LTI system with the system function

$$H_c(s) = \frac{1}{(s+1)(s+2)}$$

Using the partial-fraction expansion, we have

$$H_c(s) = \frac{1}{s+1} - \frac{1}{s+2}$$

Thus, by Table 3-1 the impulse response of the continuous-time system is

$$h_c(t) = (e^{-t} - e^{-2t})u(t)$$
 (6.177)

Let  $h_d[n]$  be the impulse response of the discrete-time system. Then, by Eq. (6.177)

$$h_d[n] = h_c(nT_s) = (e^{-nT_s} - e^{-2nT_s})u[n]$$

and the system function of the discrete-time system is given by

$$H_d(z) = \frac{1}{1 - e^{-nT_s}z^{-1}} - \frac{1}{1 - e^{-2nT_s}z^{-1}}$$
 (6.178)

Thus, the frequency response  $H_d(\Omega)$  of the discrete-time system is

$$H_d(\Omega) = H_d(z)|_{z=e^{j\Omega}} = \frac{1}{1 - e^{-nT_s} e^{-j\Omega}} - \frac{1}{1 - e^{-2nT_s} e^{-j\Omega}}$$
(6.179)

Note that if the system function of a continuous-time LTI system is given by

$$H_c(s) = \sum_{k=1}^{N} \frac{A_k}{s + \alpha_k}$$
 (6.180)

then the impulse-invariance method yields the corresponding discrete-time system with the system function  $H_d(z)$  given by

$$H_d(z) = \sum_{k=1}^{N} \frac{A_k}{1 - e^{-\alpha_k n T_s} z^{-1}}$$
 (6.181)

**6.45.** A differentiator is a continuous-time LTI system with the system function [Eq. (3.20)]

$$H_c(s) = s \tag{6.182}$$

A discrete-time LTI system is constructed by replacing s in  $H_c(s)$  by the following transformation known as the bilinear transformation:

$$s = \frac{2}{T_s} \frac{1 - z^{-1}}{1 + z^{-1}} \tag{6.183}$$

to simulate the differentiator. Again  $T_s$  in Eq. (6.183) is a positive number to be chosen as part of the design procedure.

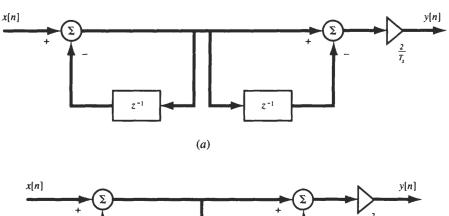
- (a) Draw a diagram for the discrete-time system.
- (b) Find the frequency response  $H_d(\Omega)$  of the discrete-time system and plot its magnitude and phase responses.
- (a) Let  $H_d(z)$  be the system function of the discrete-time system. Then, from Eqs. (6.182) and (6.183) we have

$$H_d(z) = \frac{2}{T_c} \frac{1 - z^{-1}}{1 + z^{-1}} \tag{6.184}$$

Writing  $H_d(z)$  as

$$H_d(z) = \frac{2}{T_s} \left( \frac{1}{1+z^{-1}} \right) (1-z^{-1})$$

then, from Probs. (6.35) and (6.38) the discrete-time system can be constructed as a cascade connection of two systems as shown in Fig. 6-30(a). From Fig. 6-30(a) it is seen that we can replace two unit-delay elements by one unit-delay element as shown in Fig. 6-30(b).



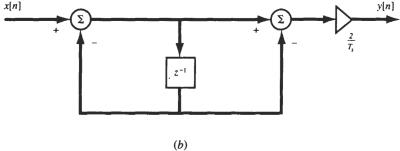


Fig. 6-30 Simulation of a differentiator.

(b) By Eq. (6.184) the frequency response  $H_d(\Omega)$  of the discrete-time system is given by

$$H_d(\Omega) = \frac{2}{T_s} \frac{1 - e^{-j\Omega}}{1 + e^{-j\Omega}} = \frac{2}{T_s} \frac{e^{-j\Omega/2} \left( e^{j\Omega/2} - e^{-j\Omega/2} \right)}{e^{-j\Omega/2} \left( e^{j\Omega/2} + e^{-j\Omega/2} \right)}$$
$$= j \frac{2}{T_s} \frac{\sin \Omega/2}{\cos \Omega/2} = j \frac{2}{T_s} \tan \frac{\Omega}{2} = \frac{2}{T_s} \tan \frac{\Omega}{2} e^{j\pi/2}$$
(6.185)

Note that when  $\Omega \ll 1$ , we have

$$H_d(\Omega) = j\frac{2}{T_s} \tan \frac{\Omega}{2} \approx j\frac{\Omega}{T_s} = j\omega$$
 (6.186)

if  $\Omega = \omega T_s$  (Fig. 6-31).

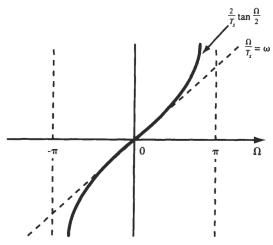


Fig. 6-31

**6.46.** Consider designing a discrete-time LTI system with system function  $H_d(z)$  obtained by applying the bilinear transformation to a continuous-time LTI system with rational system function  $H_c(s)$ . That is,

$$H_d(z) = H_c(s)|_{s = (2/T, (1-z^{-1})/(1+z^{-1})}$$
(6.187)

Show that a stable, causal continuous-time system will always lead to a stable, causal discrete-time system.

Consider the bilinear transformation of Eq. (6.183)

$$s = \frac{2}{T_c} \frac{1 - z^{-1}}{1 + z^{-1}} \tag{6.188}$$

Solving Eq. (6.188) for z, we obtain

$$z = \frac{1 + (T_s/2)s}{1 - (T_v/2)s} \tag{6.189}$$

Setting  $s = j\omega$  in Eq. (6.189), we get

$$|z| = \left| \frac{1 + j\omega(T_s/2)}{1 - j\omega(T_s/2)} \right| = 1 \tag{6.190}$$

Thus, we see that the  $j\omega$ -axis of the s-plane is transformed into the unit circle of the z-plane. Let

$$z = re^{j\Omega}$$
 and  $s = \sigma + j\omega$ 

Then from Eq. (6.188)

$$s = \frac{2}{T_s} \frac{z - 1}{z + 1} = \frac{2}{T_s} \frac{re^{j\Omega} - 1}{re^{j\Omega} + 1}$$
$$= \frac{2}{T_s} \left( \frac{r^2 - 1}{1 + r^2 + 2r\cos\Omega} + j\frac{2r\sin\Omega}{1 + r^2 + 2r\cos\Omega} \right)$$

Hence,

$$\sigma = \frac{2}{T_c} \frac{r^2 - 1}{1 + r^2 + 2r\cos\Omega}$$
 (6.191a)

$$\omega = \frac{2}{T_s} \frac{2r \sin \Omega}{1 + r^2 + 2r \cos \Omega} \tag{6.191b}$$

From Eq. (6.191a) we see that if r < 1, then  $\sigma < 0$ , and if r > 1, then  $\sigma > 0$ . Consequently, the left-hand plane (LHP) in s maps into the inside of the unit circle in the z-plane, and the right-hand plane (RHP) in s maps into the outside of the unit circle (Fig. 6-32). Thus, we conclude that a stable, causal continuous-time system will lead to a stable, causal discrete-time system with a bilinear transformation (see Sec. 3.6B and Sec. 4.6B). When r = 1, then  $\sigma = 0$  and

$$\omega = \frac{2}{T_s} \frac{\sin \Omega}{1 + \cos \Omega} = \frac{2}{T_s} \tan \frac{\Omega}{2}$$
 (6.192)

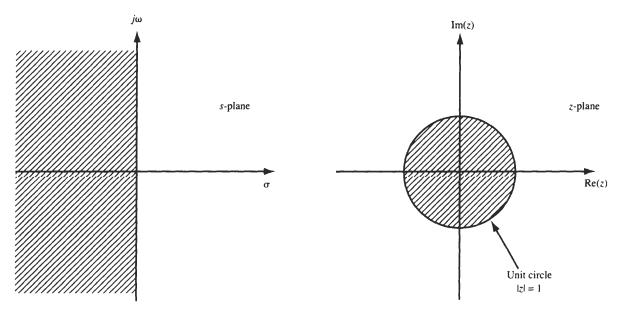


Fig. 6-32 Bilinear transformation.

or 
$$\Omega = 2 \tan^{-1} \frac{\omega T_s}{2} \tag{6.193}$$

From Eq. (6.193) we see that the entire range  $-\infty < \omega < \infty$  is mapped only into the range  $-\pi \le \Omega \le \pi$ .

**6.47.** Consider the low-pass RC filter in Fig. 6-28(a). Design a low-pass discrete-time filter by the bilinear transformation method such that its 3-dB bandwidth is  $\pi/4$ .

Using Eq. (6.192),  $\Omega_{3 \text{ dB}} = \pi/4$  corresponds to

$$\omega_{3 dB} = \frac{2}{T_s} \tan \frac{\Omega_{3 dB}}{2} = \frac{2}{T_s} \tan \frac{\pi}{8} = \frac{0.828}{T_s}$$
 (6.194)

From Prob. 5.55(a),  $\omega_{3 \text{ dB}} = 1/RC$ . Thus, the system function  $H_c(s)$  of the RC filter is given by

$$H_c(s) = \frac{0.828/T_s}{s + 0.828/T_s} \tag{6.195}$$

Let  $H_d(z)$  be the system function of the desired discrete-time filter. Applying the bilinear transformation (6.183) to Eq. (6.195), we get

$$H_d(z) = \frac{0.828/T_s}{\frac{2}{T_s} \frac{1-z^{-1}}{1+z^{-1}} + \frac{0.828}{T_s}} = \frac{0.293(1+z^{-1})}{1-0.414z^{-1}}$$
(6.196)

from which the system in Fig. 6-33 results. The frequency response of the discrete-time filter is

$$H_d(\Omega) = \frac{0.293(1 + e^{-j\Omega})}{1 - 0.414e^{-j\Omega}}$$
(6.197)

At  $\Omega = 0$ ,  $H_d(0) = 1$ , and at  $\Omega = \pi/4$ ,  $|H_d(\pi/4)| = 0.707 = 1/\sqrt{2}$ , which is the desired response.

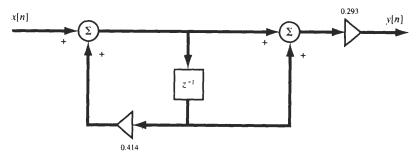


Fig. 6-33 Simulation of an RC filter by the bilinear transformation method.

**6.48.** Let h[n] denote the impulse response of a desired IIR filter with frequency response  $H(\Omega)$  and let  $h_o[n]$  denote the impulse response of an FIR filter of length N with frequency response  $H_o(\Omega)$ . Show that when

$$h_o[n] = \begin{cases} h[n] & 0 \le n \le N - 1 \\ 0 & \text{otherwise} \end{cases}$$
 (6.198)

the mean-square error  $\varepsilon^2$  defined by

$$\varepsilon^2 = \frac{1}{2\pi} \int_{-\pi}^{\pi} |H(\Omega) - H_o(\Omega)|^2 d\Omega \qquad (6.199)$$

is minimized.

By definition (6.27)

$$H(\Omega) = \sum_{n=-\infty}^{\infty} h[n] e^{-j\Omega n}$$
 and  $H_o(\Omega) = \sum_{n=-\infty}^{\infty} h_o[n] e^{-j\Omega n}$ 

Let

$$E(\Omega) = H(\Omega) - H_o(\Omega) = \sum_{n = -\infty}^{\infty} (h[n] - h_o[n]) e^{-j\Omega n}$$

$$= \sum_{n = -\infty}^{\infty} e[n] e^{-j\Omega n}$$
(6.200)

where  $e[n] = h[n] - h_o[n]$ . By Parseval's theorem (6.66) we have

$$\varepsilon^{2} = \frac{1}{2\pi} \int_{-\pi}^{\pi} |E(\Omega)|^{2} d\Omega = \sum_{n=-\infty}^{\infty} |e[n]|^{2} = \sum_{n=-\infty}^{\infty} |h[n] - h_{o}[n]|^{2}$$

$$= \sum_{n=0}^{N-1} |h[n] - h_{o}[n]|^{2} + \sum_{n=-\infty}^{-1} |h[n]|^{2} + \sum_{n=N}^{\infty} |h[n]|^{2}$$
(6.201)

The last two terms in Eq. (6.201) are two positive constants. Thus,  $\varepsilon^2$  is minimized when

$$h[n] - h_o[n] = 0 \qquad 0 \le n \le N - 1$$

that is,

$$h[n] = h_o[n] \qquad 0 \le n \le N - 1$$

Note that Eq. (6.198) can be expressed as

$$h_o[n] = h[n]w[n]$$
 (6.202)

where w[n] is known as a rectangular window function given by

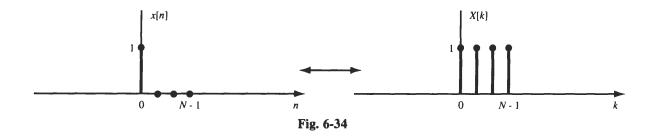
$$w[n] = \begin{cases} 1 & 0 \le n \le N - 1 \\ 0 & \text{otherwise} \end{cases}$$
 (6.203)

### DISCRETE FOURIER TRANSFORM

- **6.49.** Find the N-point DFT of the following sequences x[n]:
  - (a)  $x[n] = \delta[n]$
  - (b) x[n] = u[n] u[n N]
  - (a) From definitions (6.92) and (1.45), we have

$$X[k] = \sum_{n=0}^{N-1} \delta[n] w_N^{kn} = 1$$
  $k = 0, 1, ..., N-1$ 

Figure 6-34 shows x[n] and its N-point DFT X[k].



(b) Again from definitions (6.92) and (1.44) and using Eq. (1.90), we obtain

$$X[k] = \sum_{n=0}^{N-1} W_N^{kn} = \frac{1 - W_N^{kN}}{1 - W_N^k} = 0 \qquad k \neq 0$$

since  $W_N^{kN} = e^{-j(2\pi/N)kN} = e^{-jk2\pi} = 1$ .

$$X[0] = \sum_{n=0}^{N-1} W_N^0 = \sum_{n=0}^{N-1} 1 = N$$

Figure 6-35 shows x[n] and its N-point DFT X[k].

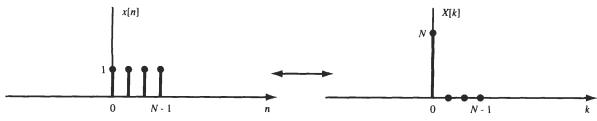


Fig. 6-35

**6.50.** Consider two sequences x[n] and h[n] of length 4 given by

$$x[n] = \cos\left(\frac{\pi}{2}n\right)$$
  $n = 0, 1, 2, 3$   
 $h[n] = \left(\frac{1}{2}\right)^n$   $n = 0, 1, 2, 3$ 

- (a) Calculate  $y[n] = x[n] \otimes h[n]$  by doing the circular convolution directly.
- (b) Calculate y[n] by DFT.
- (a) The sequences x[n] and h[n] can be expressed as

$$x[n] = \{1, 0, -1, 0\}$$
 and  $h[n] = \{1, \frac{1}{2}, \frac{1}{4}, \frac{1}{8}\}$ 

By Eq. (6.108)

$$y[n] = x[n] \otimes h[n] = \sum_{i=0}^{3} x[i]h[n-i]_{\text{mod }4}$$

The sequences x[i] and  $h[n-i]_{\text{mod }4}$  for n=0,1,2,3 are plotted in Fig. 6-36(a). Thus, by Eq. (6.108) we get

$$n = 0 y[0] = 1(1) + (-1)(\frac{1}{4}) = \frac{3}{4}$$

$$n = 1 y[1] = 1(\frac{1}{2}) + (-1)(\frac{1}{8}) = \frac{3}{8}$$

$$n = 2 y[2] = 1(\frac{1}{4}) + (-1)(1) = -\frac{3}{4}$$

$$n = 3 y[3] = 1(\frac{1}{8}) + (-1)(\frac{1}{2}) = -\frac{3}{8}$$

$$y[n] = {\frac{3}{4}, \frac{3}{8}, -\frac{3}{4}, -\frac{3}{8}}$$

and

which is plotted in Fig. 6-36(b).

(b) By Eq. (6.92)

$$X[k] = \sum_{n=0}^{3} x[n]W_4^{kn} = 1 - W_4^{2k} \qquad k = 0, 1, 2, 3$$

$$H[k] = \sum_{n=0}^{3} h[n]W_4^{kn} = 1 + \frac{1}{2}W_4^k + \frac{1}{4}W_4^{2k} + \frac{1}{8}W_4^{3k} \qquad k = 0, 1, 2, 3$$

Then by Eq. (6.107) the DFT of y[n] is

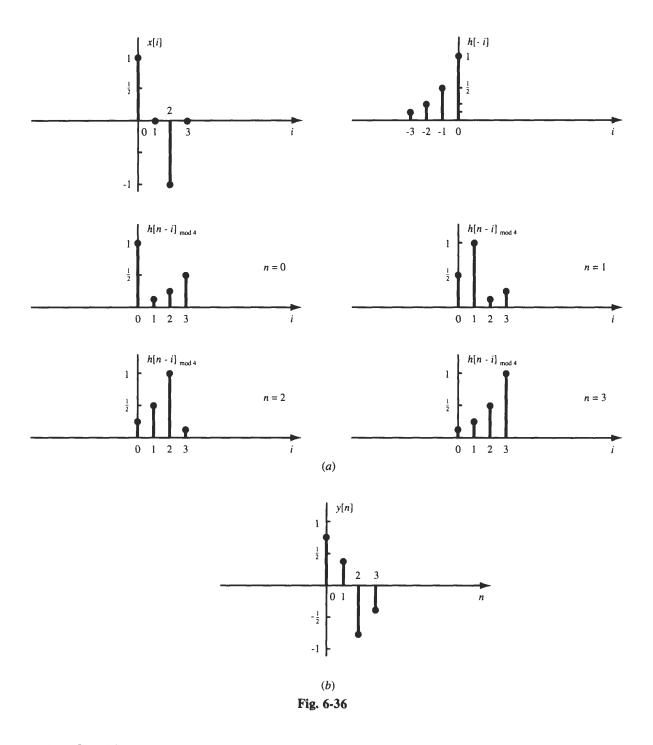
$$Y[k] = X[k]H[k] = (1 - W_4^{2k})(1 + \frac{1}{2}W_4^k + \frac{1}{4}W_4^{2k} + \frac{1}{8}W_4^{3k})$$
$$= 1 + \frac{1}{2}W_4^k - \frac{3}{4}W_4^{2k} - \frac{3}{8}W_4^{3k} - \frac{1}{4}W_4^{4k} - \frac{1}{8}W_4^{5k}$$

Since  $W_4^{4k} = (W_4^4)^k = 1^k$  and  $W_4^{5k} = W_4^{(4+1)k} = W_4^k$ , we obtain

$$Y[k] = \frac{3}{4} + \frac{3}{8}W_4^k - \frac{3}{4}W_4^{2k} - \frac{3}{8}W_4^{3k}$$
  $k = 0, 1, 2, 3$ 

Thus, by the definition of DFT [Eq. (6.92)] we get

$$y[n] = \left\{\frac{3}{4}, \frac{3}{8}, -\frac{3}{4}, -\frac{3}{8}\right\}$$



6.51. Consider the finite-length complex exponential sequence

$$x[n] = \begin{cases} e^{j\Omega_0 n} & 0 \le n \le N - 1 \\ 0 & \text{otherwise} \end{cases}$$

- (a) Find the Fourier transform  $X(\Omega)$  of x[n].
- (b) Find the N-point DFT X[k] of x[n].

(a) From Eq. (6.27) and using Eq. (1.90), we have

$$X(\Omega) = \sum_{n = -\infty}^{\infty} x[n] e^{-j\Omega n} = \sum_{n = 0}^{N-1} e^{j\Omega_0 n} e^{-j\Omega n} = \sum_{n = 0}^{N-1} e^{-j(\Omega - \Omega_0)n}$$

$$= \frac{1 - e^{-j(\Omega - \Omega_0)N}}{1 - e^{-j(\Omega - \Omega_0)}} = \frac{e^{-j(\Omega - \Omega_0)N/2} (e^{j(\Omega - \Omega_0)N/2} - e^{-j(\Omega - \Omega_0)N/2})}{e^{-j(\Omega - \Omega_0)/2} (e^{j(\Omega - \Omega_0)/2} - e^{-j(\Omega - \Omega_0)/2})}$$

$$= e^{j(\Omega - \Omega_0)(N-1)/2} \frac{\sin[(\Omega - \Omega_0)N/2]}{\sin[(\Omega - \Omega_0)/2]}$$

(b) Note from Eq. (6.98) that

$$X[k] = X(\Omega)|_{\Omega = k2\pi/N} = X\left(\frac{k2\pi}{N}\right)$$

we obtain

$$X[k] = e^{j[(2\pi/N)k - \Omega_0](N-1)/2]} \frac{\sin\left[\left(\frac{2\pi}{N}k - \Omega_0\right)\frac{N}{2}\right]}{\sin\left[\left(\frac{2\pi}{N}k - \Omega_0\right)\frac{1}{2}\right]}$$

**6.52.** Show that if x[n] is real, then its DFT X[k] satisfies the relation

$$X[N-k] = X^*[k] (6.204)$$

where \* denotes the complex conjugate.

From Eq. (6.92)

$$X[N-k] = \sum_{n=0}^{N-1} x[n] W_N^{(N-k)n} = \sum_{n=0}^{N-1} x[n] e^{-j(2\pi/N)(N-k)n}$$

Now

$$\rho^{-j(2\pi/N)(N-k)n} = \rho^{-j2\pi n} \rho^{j(2\pi/N)kn} = \rho^{j(2\pi/N)kn}$$

Hence, if x[n] is real, then  $x^*[n] = x[n]$  and

$$X[N-k] = \sum_{n=0}^{N-1} x[n] e^{j(2\pi/N)kn} = \left[ \sum_{n=0}^{N-1} x[n] e^{-j(2\pi/N)kn} \right]^* = X^*[k]$$

6.53. Show that

$$x[n] = IDFT\{X[k]\} = \frac{1}{N}[DFT\{X^*[k]\}]^*$$
 (6.205)

where \* denotes the complex conjugate and

$$X[k] = DFT\{x[n]\}$$

We can write Eq. (6.94) as

$$x[n] = \frac{1}{N} \left[ \sum_{n=0}^{N-1} X[k] e^{j(2\pi/N)kn} \right] = \frac{1}{N} \left[ \sum_{n=0}^{N-1} X^*[k] e^{-j(2\pi/N)nk} \right]^*$$

Noting that the term in brackets in the last term is the DFT of  $X^*[k]$ , we get

$$x[n] = IDFT\{X[k]\} = \frac{1}{N}[DFT\{X^*[k]\}]^*$$

which shows that the same algorithm used to evaluate the DFT can be used to evaluate the IDFT.

**6.54.** The DFT definition in Eq. (6.92) can be expressed in a matrix operation form as

$$\mathbf{X} = \mathbf{W}_{N} \mathbf{x} \tag{6.206}$$

where

$$\mathbf{x} = \begin{bmatrix} x[0] \\ x[1] \\ \vdots \\ x[N-1] \end{bmatrix} \qquad \mathbf{X} = \begin{bmatrix} X[0] \\ X[1] \\ \vdots \\ X[N-1] \end{bmatrix}$$

$$\mathbf{W}_{N} = \begin{bmatrix} 1 & 1 & 1 & \cdots & 1 \\ 1 & W_{N} & W_{N}^{2} & \cdots & W_{N}^{N-1} \\ 1 & W_{N}^{2} & W_{N}^{4} & \cdots & W_{N}^{2(N-1)} \\ \vdots & \vdots & \vdots & \ddots & \vdots \\ 1 & W_{N}^{N-1} & W_{N}^{2(N-1)} & \cdots & W_{N}^{(N-1)(N-1)} \end{bmatrix}$$
(6.207)

The  $N \times N$  matrix  $\mathbf{W}_N$  is known as the DFT matrix. Note that  $\mathbf{W}_N$  is symmetric; that is,  $\mathbf{W}_N^T = \mathbf{W}_N$ , where  $\mathbf{W}_N^T$  is the transpose of  $\mathbf{W}_N$ .

(a) Show that

$$\mathbf{W}_{N}^{-1} = \frac{1}{N} \mathbf{W}_{N}^{*} \tag{6.208}$$

where  $\mathbf{W}_{N}^{-1}$  is the inverse of  $\mathbf{W}_{N}$  and  $\mathbf{W}_{N}^{*}$  is the complex conjugate of  $\mathbf{W}_{N}$ .

- (b) Find  $\mathbf{W}_4$  and  $\mathbf{W}_4^{-1}$  explicitly.
- (a) If we assume that the inverse of  $W_N$  exists, then multiplying both sides of Eq. (6.206) by  $W_N^{-1}$ , we obtain

$$\mathbf{x} = \mathbf{W}_N^{-1} \mathbf{X} \tag{6.209}$$

which is just an expression for the IDFT. The IDFT as given by Eq. (6.94) can be expressed in matrix form as

$$\mathbf{x} = \frac{1}{N} \mathbf{W}_N^* \mathbf{X} \tag{6.210}$$

Comparing Eq. (6.210) with Eq. (6.209), we conclude that

$$\mathbf{W}_{N}^{-1} = \frac{1}{N} \mathbf{W}_{N}^{*}$$

(b) Let  $W_{n+1,k+1}$  denote the entry in the (n+1)st row and (k+1)st column of the  $W_4$  matrix. Then, from Eq. (6.207)

$$W_{n+1,k+1} = W_4^{nk} = e^{-j(2\pi/4)nk} = e^{-j(\pi/2)nk} = (-j)^{nk}$$
 (6.211)

and we have

$$\mathbf{W}_{4} = \begin{bmatrix} 1 & 1 & 1 & 1 \\ 1 & -j & -1 & j \\ 1 & -1 & 1 & -1 \\ 1 & j & -1 & -j \end{bmatrix} \qquad \mathbf{W}_{4}^{-1} = \frac{1}{4} \begin{bmatrix} 1 & 1 & 1 & 1 \\ 1 & j & -1 & -j \\ 1 & -1 & 1 & -1 \\ 1 & -j & -1 & j \end{bmatrix}$$

$$(6.212)$$

- **6.55.** (a) Find the DFT X[k] of  $x[n] = \{0, 1, 2, 3\}$ .
  - (b) Find the IDFT x[n] from X[k] obtained in part (a).
  - (a) Using Eqs. (6.206) and (6.212), the DFT X[k] of x[n] is given by

$$\begin{bmatrix} X[0] \\ X[1] \\ X[2] \\ X[3] \end{bmatrix} = \begin{bmatrix} 1 & 1 & 1 & 1 \\ 1 & -j & -1 & j \\ 1 & -1 & 1 & -1 \\ 1 & j & -1 & -j \end{bmatrix} \begin{bmatrix} 0 \\ 1 \\ 2 \\ 3 \end{bmatrix} = \begin{bmatrix} 6 \\ -2+j2 \\ -2 \\ -2-j2 \end{bmatrix}$$

(b) Using Eqs. (6.209) and (6.212), the IDFT x[n] of X[k] is given by

$$\begin{bmatrix} x[0] \\ x[1] \\ x[2] \\ x[3] \end{bmatrix} = \frac{1}{4} \begin{bmatrix} 1 & 1 & 1 & 1 \\ 1 & j & -1 & -j \\ 1 & -1 & 1 & -1 \\ 1 & -j & -1 & j \end{bmatrix} \begin{bmatrix} 6 \\ -2+j2 \\ -2 \\ -2-j2 \end{bmatrix} = \frac{1}{4} \begin{bmatrix} 0 \\ 4 \\ 8 \\ 12 \end{bmatrix} = \begin{bmatrix} 0 \\ 1 \\ 2 \\ 3 \end{bmatrix}$$

**6.56.** Let x[n] be a sequence of finite length N such that

$$x[n] = 0$$
  $n < 0, n \ge N$  (6.213)

Let the N-point DFT X[k] of x[n] be given by [Eq. (6.92)]

$$X[k] = \sum_{n=0}^{N-1} x[n] W_N^{kn} \qquad W_N = e^{-j(2\pi/N)} \qquad k = 0, 1, \dots, N-1 \quad (6.214)$$

Suppose N is even and let

$$f[n] = x[2n] \tag{6.215a}$$

$$g[n] = x[2n+1]$$
 (6.215b)

The sequences f[n] and g[n] represent the even-numbered and odd-numbered samples of x[n], respectively.

(a) Show that

$$f[n] = g[n] = 0$$
 outside  $0 \le n \le \frac{N}{2} - 1$  (6.216)

(b) Show that the N-point DFT X[k] of x[n] can be expressed as

$$X[k] = F[k] + W_N^k G[k]$$
  $k = 0, 1, ..., \frac{N}{2} - 1$  (6.217a)

$$X\left[k + \frac{N}{2}\right] = F[k] - W_N^k G[k] \qquad k = 0, 1, \dots, \frac{N}{2} - 1 \qquad (6.217b)$$

where

$$F[k] = \sum_{n=0}^{(N/2)-1} f[n] W_{N/2}^{kn} \qquad k = 0, 1, \dots, \frac{N}{2} - 1 \qquad (6.218a)$$

$$G[k] = \sum_{n=0}^{(N/2)-1} g[n] W_{N/2}^{kn} \qquad k = 0, 1, \dots, \frac{N}{2} - 1 \qquad (6.218b)$$

- (c) Draw a flow graph to illustrate the evaluation of X[k] from Eqs. (6.217a) and (6.217b) with N = 8.
- (d) Assume that x[n] is complex and  $W_N^{nk}$  have been precomputed. Determine the numbers of complex multiplications required to evaluate X[k] from Eq. (6.214) and from Eqs. (6.217a) and (6.217b) and compare the results for  $N = 2^{10} = 1024$ .
- (a) From Eq. (6.213)

$$f[n] = x[2n] = 0, n < 0$$
 and  $f\left[\frac{N}{2}\right] = x[N] = 0$ 

Thus

$$f[n] = 0 \qquad n < 0, n \ge \frac{N}{2}$$

Similarly

$$g[n] = x[2n+1] = 0, n < 0$$
 and  $g\left[\frac{N}{2}\right] = x[N+1] = 0$   
 $g[n] = 0$   $n < 0, n \ge \frac{N}{2}$ 

Thus,

(b) We rewrite Eq. (6.214) as

$$X[k] = \sum_{n \text{ even}} x[n]W_N^{kn} + \sum_{n \text{ odd}} x[n]W_N^{kn}$$

$$= \sum_{m=0}^{(N/2)-1} x[2m]W_N^{2mk} + \sum_{m=0}^{(N/2)-1} x[2m+1]W_N^{(2m+1)k}$$
(6.219)

But

$$W_N^2 = \left(e^{-j(2\pi/N)}\right)^2 = e^{-j(4\pi/N)} = e^{-j(2\pi/N/2)} = W_{N/2} \tag{6.220}$$

With this substitution Eq. (6.219) can be expressed as

$$X[k] = \sum_{m=0}^{(N/2)-1} f[m]W_{N/2}^{mk} + W_N^k \sum_{m=0}^{(N/2)-1} g[m]W_{N/2}^{mk}$$
$$= F[k] + W_N^k G[k] \qquad k = 0, 1, ..., N-1$$
 (6.221)

$$F[k] = \sum_{n=0}^{(N/2)-1} f[n]W_{N/2}^{kn} \qquad k = 0, 1, \dots, \frac{N}{2} - 1$$

$$G[k] = \sum_{n=0}^{(N/2)-1} g[n]W_{N/2}^{kn} \qquad k = 0, 1, \dots, \frac{N}{2} - 1$$

Note that F[k] and G[k] are the (N/2)-point DFTs of f[n] and g[n], respectively. Now

$$W_N^{k+N/2} = W_N^k W_N^{N/2} = -W_N^k (6.222)$$

since

$$W_N^{N/2} = (e^{-j(2\pi/N)})^{(N/2)} = e^{-j\pi} = -1$$
 (6.223)

Hence, Eq. (6.221) can be expressed as

$$X[k] = F[k] + W_N^k G[k] \qquad k = 0, 1, \dots, \frac{N}{2} - 1$$
$$X[k + \frac{N}{2}] = F[k] - W_N^k G[k] \qquad k = 0, 1, \dots, \frac{N}{2} - 1$$

- (c) The flow graph illustrating the steps involved in determining X[k] by Eqs. (6.217a) and (6.217b) is shown in Fig. 6-37.
- (d) To evaluate a value of X[k] from Eq. (6.214) requires N complex multiplications. Thus, the total number of complex multiplications based on Eq. (6.214) is  $N^2$ . The number of complex multiplications in evaluating F[k] or G[k] is  $(N/2)^2$ . In addition there are N multiplications involved in the evaluation of  $W_N^k G[k]$ . Thus, the total number of complex multiplications based on Eqs. (6.217a) and (6.217b) is  $2(N/2)^2 + N = N^2/2 + N$ . For  $N = 2^{10} = 1024$  the total number of complex multiplications based on Eq. (6.214) is  $2^{20} \approx 10^6$  and is  $10^6/2 + 1024 \approx 10^6/2$  based on Eqs. (6.217a) and (6.217b). So we see that the number of multiplications is reduced approximately by a factor of 2 based on Eqs. (6.217a) and (6.217b).

The method of evaluating X[k] based on Eqs. (6.217a) and (6.217b) is known as the decimation-in-time fast Fourier transform (FFT) algorithm. Note that since N/2 is even, using the same procedure, F[k] and G[k] can be found by first determining the (N/4)-point DFTs of appropriately chosen sequences and combining them.

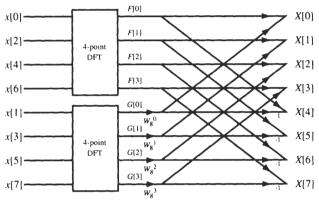


Fig. 6-37 Flow graph for an 8-point decimation-in-time FFT algorithm.

## **6.57.** Consider a sequence

$$x[n] = \{1, 1, -1, -1, -1, 1, 1, -1\}$$

Determine the DFT X[k] of x[n] using the decimation-in-time FFT algorithm.

From Figs. 6-38(a) and (b), the phase factors  $W_4^k$  and  $W_8^k$  are easily found as follows:

$$W_4^0 = 1 \qquad W_4^1 = -j \qquad W_4^2 = -1 \qquad W_4^3 = j$$
 and 
$$W_8^0 = 1 \qquad W_8^1 = \frac{1}{\sqrt{2}} - j\frac{1}{\sqrt{2}} \qquad W_8^2 = -j \qquad W_8^3 = -\frac{1}{\sqrt{2}} - j\frac{1}{\sqrt{2}}$$
 
$$W_8^4 = -1 \qquad W_8^5 = -\frac{1}{\sqrt{2}} + j\frac{1}{\sqrt{2}} \qquad W_8^6 = j \qquad W_8^7 = \frac{1}{\sqrt{2}} + j\frac{1}{\sqrt{2}}$$

Next, from Eqs. (6.215a) and (6.215b)

$$f[n] = x[2n] = \{x[0], x[2], x[4], x[6]\} = \{1, -1, -1, 1\}$$
  
$$g[n] = x[2n+1] = \{x[1], x[3], x[5], x[7]\} = \{1, -1, 1, -1\}$$

Then, using Eqs. (6.206) and (6.212), we have

$$\begin{bmatrix} F[0] \\ F[1] \\ F[2] \\ F[3] \end{bmatrix} = \begin{bmatrix} 1 & 1 & 1 & 1 \\ 1 & -j & -1 & j \\ 1 & -1 & 1 & -1 \\ 1 & j & -1 & -j \end{bmatrix} \begin{bmatrix} 1 \\ -1 \\ -1 \\ 1 \end{bmatrix} = \begin{bmatrix} 0 \\ 2+j2 \\ 0 \\ 2-j2 \end{bmatrix}$$
$$\begin{bmatrix} G[0] \\ G[1] \\ G[2] \\ G[3] \end{bmatrix} = \begin{bmatrix} 1 & 1 & 1 & 1 \\ 1 & -j & -1 & j \\ 1 & -1 & 1 & -1 \\ 1 & j & -1 & -j \end{bmatrix} \begin{bmatrix} 1 \\ -1 \\ 1 \\ 1 \end{bmatrix} = \begin{bmatrix} 0 \\ 0 \\ 4 \\ 0 \end{bmatrix}$$

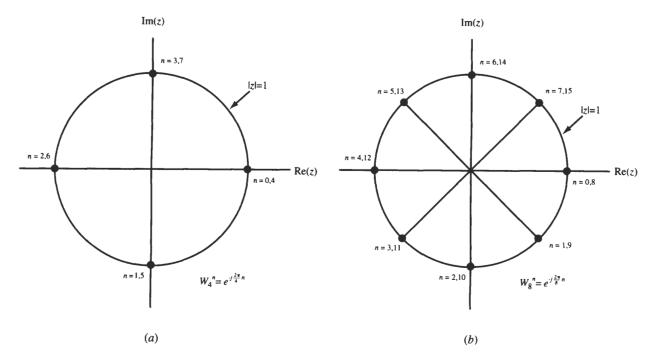


Fig. 6-38 Phase factors  $W_4^n$  and  $W_8^n$ .

and by Eqs. (6.217a) and (6.217b) we obtain

$$X[0] = F[0] + W_8^0 G[0] = 0 X[4] = F[0] - W_8^0 G[0] = 0$$

$$X[1] = F[1] + W_8^1 G[1] = 2 + j2 X[5] = F[1] - W_8^1 G[1] = 2 + j2$$

$$X[2] = F[2] + W_8^2 G[2] = -j4 X[6] = F[2] - W_8^2 G[2] = j4$$

$$X[3] = F[3] + W_8^3 G[3] = 2 - j2 X[7] = F[3] - W_8^3 G[3] = 2 - j2$$

Noting that since x[n] is real and using Eq. (6.204), X[7], X[6], and X[5] can be easily obtained by taking the conjugates of X[1], X[2], and X[3], respectively.

**6.58.** Let x[n] be a sequence of finite length N such that

$$x[n] = 0 \qquad n < 0, n \ge N$$

Let the N-point DFT X[k] of x[n] be given by [Eq. (6.92)]

$$X[k] = \sum_{n=0}^{N-1} x[n] W_N^{kn} \qquad W_N = e^{-j(2\pi/N)} \qquad k = 0, 1, \dots, N-1 \quad (6.224)$$

Suppose N is even and let

$$p[n] = x[n] + x \left[ n + \frac{N}{2} \right] \qquad 0 \le n < \frac{N}{2}$$
 (6.225a)

$$q[n] = \left(x[n] - x\left[n + \frac{N}{2}\right]\right)W_N^n \qquad 0 \le n < \frac{N}{2} \qquad (6.225b)$$

(a) Show that the N-point DFT X[k] of x[n] can be expressed as

$$X[2k] = P[k]$$
  $k = 0, 1, ..., \frac{N}{2} - 1$  (6.226a)

$$X[2k+1] = Q[k]$$
  $k = 0, 1, ..., \frac{N}{2} - 1$  (6.226b)

where

$$P[k] = \sum_{n=0}^{(N/2)-1} p[n] W_{N/2}^{kn} \qquad k = 0, 1, \dots, \frac{N}{2} - 1 \qquad (6.227a)$$

$$Q[k] = \sum_{n=0}^{(N/2)-1} q[n] W_{N/2}^{kn} \qquad k = 0, 1, \dots, \frac{N}{2} - 1 \qquad (6.227b)$$

- (b) Draw a flow graph to illustrate the evaluation of X[k] from Eqs. (6.226a) and (6.226b) with N = 8.
- (a) We rewrite Eq. (6.224) as

$$X[k] = \sum_{n=0}^{(N/2)-1} x[n]W_N^{kn} + \sum_{n=N/2}^{N-1} x[n]W_N^{kn}$$
 (6.228)

Changing the variable n = m + N/2 in the second term of Eq. (6.228), we have

$$X[k] = \sum_{n=0}^{(N/2)-1} x[n]W_N^{kn} + W_N^{(N/2)k} \sum_{m=0}^{(N/2)-1} x\left[m + \frac{N}{2}\right]W_N^{km}$$
 (6.229)

Noting that [Eq. (6.223)]

$$W_N^{(N/2)k} = (-1)^k$$

Eq. (6.229) can be expressed as

$$X[k] = \sum_{n=0}^{(N/2)-1} \left\{ x[n] + (-1)^k x \left[ n + \frac{N}{2} \right] \right\} W_N^{kn}$$
 (6.230)

For k even, setting k = 2r in Eq. (6.230), we have

$$X[2r] = \sum_{m=0}^{(N/2)-1} p[n] W_N^{2rn} = \sum_{n=0}^{(N/2)-1} p[n] W_{N/2}^{rn} \qquad r = 0, 1, \dots, \frac{N}{2} - 1 \quad (6.231)$$

where the relation in Eq. (6.220) has been used. Similarly, for k odd, setting k = 2r + 1 in Eq. (6.230), we get

$$X[2r+1] = \sum_{m=0}^{(N/2)-1} q[n]W_N^{2rn} = \sum_{n=0}^{(N/2)-1} q[n]W_{N/2}^{rn} \qquad r = 0, 1, \dots, \frac{N}{2} - 1 \quad (6.232)$$

Equations (6.231) and (6.232) represent the (N/2)-point DFT of p[n] and q[n], respectively. Thus, Eqs. (6.231) and (6.232) can be rewritten as

$$X[2k] = P[k] k = 0, 1, ..., \frac{N}{2} - 1$$

$$X[2k+1] = Q[k] k = 0, 1, ..., \frac{N}{2} - 1$$
where 
$$P[k] = \sum_{n=0}^{(N/2)-1} p[n] W_{N/2}^{kn} k = 0, 1, ..., \frac{N}{2} - 1$$

$$Q[k] = \sum_{n=0}^{(N/2)-1} q[n] W_{N/2}^{kn} k = 0, 1, ..., \frac{N}{2} - 1$$

(b) The flow graph illustrating the steps involved in determining X[k] by Eqs. (6.227a) and (6.227b) is shown in Fig. 6-39.

The method of evaluating X[k] based on Eqs. (6.227a) and (6.227b) is known as the decimation-in-frequency fast Fourier transform (FFT) algorithm.

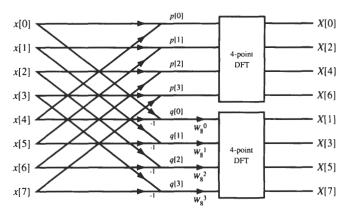


Fig. 6-39 Flow graph for an 8-point decimation-in-frequency FFT algorithm.

**6.59.** Using the decimation-in-frequency FFT technique, redo Prob. 6.57.

From Prob. 6.57

$$x[n] = \{1, 1, -1, -1, -1, 1, 1, -1\}$$

By Eqs. (6.225a) and (6.225b) and using the values of  $W_8^n$  obtained in Prob. 6.57, we have

$$p[n] = x[n] + x \left[ n + \frac{N}{2} \right]$$

$$= \left\{ (1-1), (1+1), (-1+1), (-1-1) \right\} = \left\{ 0, 2, 0, 2 \right\}$$

$$q[n] = \left( x[n] - x \left[ n + \frac{N}{2} \right] \right) W_8^n$$

$$= \left\{ (1+1)W_8^0, (1-1)W_8^1, (-1-1)w_8^2, (-1+1)W_8^3 \right\}$$

$$= \left\{ 2, 0, j2, 0 \right\}$$

Then using Eqs. (6.206) and (6.212), we have

$$\begin{bmatrix} P[0] \\ P[1] \\ P[2] \\ P[3] \end{bmatrix} = \begin{bmatrix} 1 & 1 & 1 & 1 \\ 1 & -j & -1 & j \\ 1 & -1 & 1 & -1 \\ 1 & j & -1 & -j \end{bmatrix} \begin{bmatrix} 0 \\ 2 \\ 0 \\ -2 \end{bmatrix} = \begin{bmatrix} 0 \\ -j4 \\ 0 \\ j4 \end{bmatrix}$$

$$\begin{bmatrix} Q[0] \\ Q[1] \\ Q[2] \\ Q[3] \end{bmatrix} = \begin{bmatrix} 1 & 1 & 1 & 1 \\ 1 & -j & -1 & j \\ 1 & -1 & 1 & -1 \\ 1 & j & -1 & -j \end{bmatrix} \begin{bmatrix} 2 \\ 0 \\ j2 \\ 0 \end{bmatrix} = \begin{bmatrix} 2 + j2 \\ 2 - j2 \\ 2 + j2 \\ 2 - j2 \end{bmatrix}$$

and by Eqs. (6.226a) and (6.226b) we get

$$X[0] = P[0] = 0$$
  $X[4] = P[2] = 0$   
 $X[1] = Q[0] = 2 + j2$   $X[5] = Q[2] = 2 + j2$   
 $X[2] = P[1] = -j4$   $X[6] = P[3] = j4$   
 $X[3] = Q[1] = 2 - j2$   $X[7] = Q[3] = 2 - j2$ 

which are the same results obtained in Prob. 6.57.

**6.60.** Consider a causal continuous-time band-limited signal x(t) with the Fourier transform  $X(\omega)$ . Let

$$x[n] = T_s x(nT_s) \tag{6.233}$$

where  $T_s$  is the sampling interval in the time domain. Let

$$X[k] = X(k \Delta \omega) \tag{6.234}$$

where  $\Delta \omega$  is the sampling interval in the frequency domain known as the *frequency* resolution. Let  $T_1$  be the record length of x(t) and let  $\omega_M$  be the highest frequency of x(t). Show that x[n] and X[k] form an N-point DFT pair if

$$\frac{T_1}{T_c} = \frac{2\omega_M}{\Delta\omega} = N$$
 and  $N \ge \frac{\omega_M T_1}{\pi}$  (6.235)

Since x(t) = 0 for t < 0, the Fourier transform  $X(\omega)$  of x(t) is given by [Eq. (5.31)]

$$X(\omega) = \int_{-\infty}^{\infty} x(t) e^{-j\omega t} dt = \int_{0}^{\infty} x(t) e^{-j\omega t} dt$$
 (6.236)

Let  $T_1$  be the total recording time of x(t) required to evaluate  $X(\omega)$ . Then the above integral can be approximated by a finite series as

$$X(\omega) = \Delta t \sum_{n=0}^{N-1} x(t_n) e^{-j\omega t_n}$$

where  $t_n = n \Delta t$  and  $T_1 = N \Delta t$ . Setting  $\omega = \omega_k$  in the above expression, we have

$$X(\omega_k) = \Delta t \sum_{n=0}^{N-1} x(t_n) e^{-j\omega_k t_n}$$
 (6.237)

Next, since the highest frequency of x(t) is  $\omega_M$ , the inverse Fourier transform of  $X(\omega)$  is given by [Eq. (5.32)]

$$x(t) = \frac{1}{2\pi} \int_{-\infty}^{\infty} X(\omega) e^{j\omega t} d\omega = \frac{1}{2\pi} \int_{-\omega_M}^{\omega_M} X(\omega) e^{j\omega t} d\omega \qquad (6.238)$$

Dividing the frequency range  $-\omega_M \le \omega \le \omega_M$  into N (even) intervals of length  $\Delta \omega$ , the above integral can be approximated by

$$x(t) = \frac{\Delta\omega}{2\pi} \sum_{k=-N/2}^{(N/2)-1} X(\omega_k) e^{j\omega_k t}$$

where  $2\omega_M = N\Delta\omega$ . Setting  $t = t_n$  in the above expression, we have

$$x(t_n) = \frac{\Delta\omega}{2\pi} \sum_{k=-N/2}^{(N/2)-1} X(\omega_k) e^{j\omega_k t_n}$$
 (6.239)

Since the highest frequency in x(t) is  $\omega_M$ , then from the sampling theorem (Prob. 5.59) we should sample x(t) so that

$$\frac{2\pi}{T_s} \ge 2\omega_M$$

where  $T_s$  is the sampling interval. Since  $T_s = \Delta t$ , selecting the largest value of  $\Delta t$  (the Nyquist interval), we have

$$\Delta t = \frac{\pi}{\omega_M}$$

and

$$\omega_M = \frac{\pi}{\Delta t} = \frac{\pi N}{T_1} \tag{6.240}$$

Thus, N is a suitable even integer for which

$$\frac{T_1}{T_s} = \frac{2\omega_M}{\Delta\omega} = N$$
 and  $N \ge \frac{\omega_M T_1}{\pi}$  (6.241)

From Eq. (6.240) the frequency resolution  $\Delta \omega$  is given by

$$\Delta\omega = \frac{2\omega_M}{N} = \frac{2\pi N}{NT_1} = \frac{2\pi}{T_1} \tag{6.242}$$

Let  $t_n = n \Delta t$  and  $\omega_k = k \Delta \omega$ . Then

$$t_n \omega_k = (n \Delta t)(k \Delta \omega) = nk \frac{T_1}{N} \frac{2\pi}{T_1} = \frac{2\pi}{N} nk$$
 (6.243)

Substituting Eq. (6.243) into Eqs. (6.237) and (6.239), we get

$$X(k \Delta \omega) = \sum_{n=0}^{N-1} \Delta t x(n \Delta t) e^{-j(2\pi/N)nk}$$
(6.244)

and

$$x(n \Delta t) = \frac{\Delta \omega}{2\pi} \sum_{k=-N/2}^{(N/2)-1} X(k \Delta \omega) e^{(2\pi/N)nk}$$
 (6.245)

Rewrite Eq. (6.245) as

$$X(n \Delta t) = \frac{\Delta \omega}{2\pi} \left[ \sum_{k=0}^{(N/2)-1} X(k \Delta \omega) e^{j(2\pi/N)nk} + \sum_{k=-N/2}^{-1} X(k \Delta \omega) e^{j(2\pi/N)nk} \right]$$

Then from Eq. (6.244) we note that  $X(k \Delta \omega)$  is periodic in k with period N. Thus, changing the variable k = m - N in the second sum in the above expression, we get

$$x(n \Delta t) = \frac{\Delta \omega}{2\pi} \left[ \sum_{k=0}^{(N/2)-1} X(k \Delta \omega) e^{j(2\pi/N)nk} + \sum_{m=N/2}^{N-1} X(m \Delta \omega) e^{j(2\pi/N)nm} \right]$$
$$= \frac{\Delta \omega}{2\pi} \sum_{k=0}^{N-1} X(k \Delta \omega) e^{j(2\pi/N)nk}$$
(6.246)

Multiplying both sides of Eq. (6.246) by  $\Delta t$  and noting that  $\Delta \omega \Delta t = 2\pi/N$ , we have

$$x(n \Delta t) \Delta t = \frac{1}{N} \sum_{k=0}^{N-1} X(k \Delta \omega) e^{j(2\pi/N)nk}$$
 (6.247)

Now if we define

$$x[n] = \Delta t x(n \Delta t) = T_s x(nT_s)$$
 (6.248)

$$X[k] = X(k\Delta\omega) \tag{6.249}$$

then Eqs. (6.244) and (6.247) reduce to the DFT pair, that is,

$$X[k] = \sum_{n=0}^{N-1} x[n] W_N^{kn} \qquad k = 0, 1, \dots, N-1$$
$$x[n] = \frac{1}{N} \sum_{n=0}^{N-1} X[k] W_N^{-kn} \qquad n = 0, 1, \dots, N-1$$

**6.61.** (a) Using the DFT, estimate the Fourier spectrum  $X(\omega)$  of the continuous-time signal

$$x(t) = e^{-t}u(t)$$

Assume that the total recording time of x(t) is  $T_1 = 10$  s and the highest frequency of x(t) is  $\omega_M = 100$  rad/s.

(b) Let X[k] be the DFT of the sampled sequence of x(t). Compare the values of X[0], X[1], and X[10] with the values of X(0),  $X(\Delta\omega)$ , and  $X(10\Delta\omega)$ .

(a) From Eq. (6.241)

$$N \ge \frac{\omega_M T_1}{\pi} = \frac{100(10)}{\pi} = 318.3$$

Thus, choosing N = 320, we obtain

$$\Delta \omega = \frac{200}{320} = \frac{5}{8} = 0.625 \text{ rad}$$

$$\Delta t = \frac{10}{320} = \frac{1}{32} = 0.031 \text{ s}$$

and

$$W_N = W_{320} = e^{-J(2\pi/230)}$$

Then from Eqs. (6.244), (6.249), and (1.92), we have

$$X[k] = \sum_{n=0}^{N-1} \Delta t x(n \Delta t) e^{-j(2\pi/N)nk}$$

$$= \frac{1}{32} \sum_{n=0}^{319} e^{-n(0.031)} e^{-j(2\pi/320)nk} = \frac{1}{32} \frac{1 - e^{320(0.031)}}{1 - e^{-0.031} e^{-j(2\pi/320)k}}$$

$$= \frac{0.031}{[1 - 0.969 \cos(k\pi/160)] + j0.969 \sin(k\pi/160)}$$
(6.250)

which is the estimate of  $X(k \Delta \omega)$ .

(b) Setting k = 0, k = 1, and k = 10 in Eq. (6.250), we have

$$X[0] = \frac{0.031}{1 - 0.969} = 1$$

$$X[1] = \frac{0.031}{0.0312 + j0.019} = 0.855e^{-j0.547}$$

$$X[10] = \frac{0.031}{0.0496 - j0.189} = 0.159e^{-j1.314}$$

From Table 5-2

$$x(t) = e^{-t}u(t) \longleftrightarrow X(\omega) = \frac{1}{j\omega + 1}$$

and

$$X(0) = 1$$

$$X(\Delta\omega) = X(0.625) = \frac{1}{1 + j0.625} = 0.848e^{-j0.559}$$

$$X(10 \Delta \omega) = X(6.25) = \frac{1}{1 + i6.25} = 0.158e^{-i1.412}$$

Even though x(t) is not band-limited, we see that X[k] offers a quite good approximation to  $X(\omega)$  for the frequency range we specified.

## **Supplementary Problems**

- **6.62.** Find the discrete Fourier series for each of the following periodic sequences:
  - $(a) \quad x[n] = \cos(0.1\pi n)$
  - (b)  $x[n] = \sin(0.1\pi n)$
  - (c)  $x[n] = 2\cos(1.6\pi n) + \sin(2.4\pi n)$

Ans. (a) 
$$x[n] = \frac{1}{2}e^{j\Omega_0 n} + \frac{1}{2}e^{j19\Omega_0 n}, \Omega_0 = 0.1\pi$$

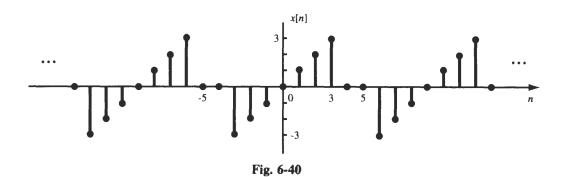
(b) 
$$x[n] = \frac{1}{2j}e^{j\Omega_0 n} - \frac{1}{2j}e^{j19\Omega_0 n}, \Omega_0 = 0.1\pi$$

(c) 
$$x[n] = (1 - j0.5) e^{j\Omega_0 n} + (1 + j0.5) e^{j4\Omega_0 n}, \Omega_0 = 0.4\pi$$

**6.63.** Find the discrete Fourier series for the sequence x[n] shown in Fig. 6-40.

Ans. 
$$x[n] = \sum_{k=0}^{8} c_k e^{j\Omega_0 k n}, \Omega_0 = \frac{2\pi}{9}$$

$$c_k = -j\frac{2}{9} \left[ \sin\left(\frac{2\pi}{9}\right) k + 2\sin\left(\frac{4\pi}{9}\right) k + 3\sin\left(\frac{6\pi}{9}\right) k \right]$$



**6.64.** Find the trigonometric form of the discrete Fourier series for the periodic sequence x[n] shown in Fig. 6-7 in Prob. 6.3.

Ans. 
$$x[n] = \frac{3}{2} - \cos \frac{\pi}{2} n - \sin \frac{\pi}{2} n - \frac{1}{2} \cos \pi n$$

- **6.65.** Find the Fourier transform of each of the following sequences:
  - (a)  $x[n] = a^{|n|}, |a| < 1$
  - (b)  $x[n] = \sin(\Omega_0 n), |\Omega_0| < \pi$
  - (c) x[n] = u[-n-1]

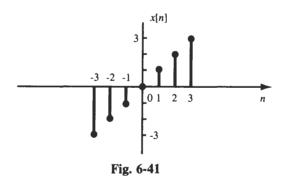
Ans. (a) 
$$X(\Omega) = \frac{1-a^2}{1-2a\cos\Omega+a^2}$$

$$(b) \quad X(\Omega) = -j\pi[\delta(\Omega-\Omega_0) - \delta(\Omega-\Omega_0)], |\Omega|, |\Omega_0| \leq \pi$$

(c) 
$$X(\Omega) = \pi \delta(\Omega) - \frac{1}{1 - e^{-j\Omega}}, |\Omega| \le \pi$$

**6.66.** Find the Fourier transform of the sequence x[n] shown in Fig. 6-41.

Ans. 
$$X(\Omega) = j2(\sin \Omega + 2\sin 2\Omega + 3\sin 3\Omega)$$



6.67. Find the inverse Fourier transform of each of the following Fourier transforms:

(a) 
$$X(\Omega) = \cos(2\Omega)$$

(b) 
$$X(\Omega) = j\Omega$$

Ans. (a) 
$$x[n] = \frac{1}{2}\delta[n-2] + \frac{1}{2}\delta[n+2]$$
  
(b)  $x[n] = \begin{cases} (-1)^n/n & n \neq 0\\ 0 & n = 0 \end{cases}$ 

**6.68.** Consider the sequence y[n] given by

$$y[n] = \begin{cases} x[n] & n \text{ even} \\ 0 & n \text{ odd} \end{cases}$$

Express  $y(\Omega)$  in terms of  $X(\Omega)$ .

Ans. 
$$Y(\Omega) = \frac{1}{2}X(\Omega) + \frac{1}{2}X(\Omega - \pi)$$

6.69. Let

$$x[n] = \begin{cases} 1 & |n| \le 2 \\ 0 & |n| > 2 \end{cases}$$

- (a) Find y[n] = x[n] \* x[n].
- (b) Find the Fourier transform  $Y(\Omega)$  of y[n].

Ans. (a) 
$$y[n] = \begin{cases} 5(1-|n|/5) & |n| \le 5\\ 0 & |n| > 5 \end{cases}$$
  
(b)  $Y(\Omega) = \left(\frac{\sin(2.5\Omega)}{\sin(0.5\Omega)}\right)^2$ 

**6.70.** Verify Parseval's theorem [Eq. (6.66)] for the discrete-time Fourier transform, that is,

$$\sum_{n=-\infty}^{\infty} |x[n]|^2 = \frac{1}{2\pi} \int_{2\pi} |X(\Omega)|^2 d\Omega$$

Hint: Proceed in a manner similar to that for solving Prob. 5.38.

**6.71.** A causal discrete-time LTI system is described by

$$y[n] - \frac{3}{4}y[n-1] + \frac{1}{8}y[n-2] = x[n]$$

where x[n] and y[n] are the input and output of the system, respectively.

- (a) Determine the frequency response  $H(\Omega)$  of the system.
- (b) Find the impulse response h[n] of the system.
- (c) Find y[n] if  $x[n] = (\frac{1}{2})^n u[n]$ .

Ans. (a) 
$$H(\Omega) = \frac{1}{1 - \frac{3}{4}e^{-j\Omega} + \frac{1}{8}e^{-2j\Omega}}$$

(b) 
$$h[n] = [2(\frac{1}{2})^n - (\frac{1}{4})^n]u[n]$$

(c) 
$$y[n] = [(\frac{1}{4})^n + n(\frac{1}{2})^{n-1}]u[n]$$

6.72. Consider a causal discrete-time LTI system with frequency response

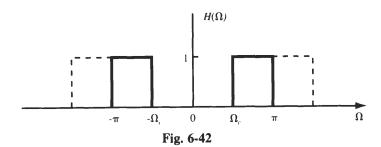
$$H(\Omega) = \text{Re}\{H(\Omega)\} + j \text{Im}\{H(\Omega)\} = A(\Omega) + jB(\Omega)$$

- (a) Show that the impulse response h[n] of the system can be obtained in terms of  $A(\Omega)$  or  $B(\Omega)$  alone.
- (b) Find  $H(\Omega)$  and h[n] if

$$Re{H(\Omega)} = A(\Omega) = 1 + \cos \Omega$$

- (a) Hint: Process in a manner similar to that for Prob. 5.49.
- (b) Ans.  $H(\Omega) = 1 + e^{-j\Omega}$ ,  $h[n] = \delta[n] + \delta[n-1]$
- **6.73.** Find the impulse response h[n] of the ideal discrete-time HPF with cutoff frequency  $\Omega_c$   $(0 < \Omega_c < \pi)$  shown in Fig. 6-42.

Ans. 
$$h[n] = \delta[n] - \frac{\sin \Omega_c n}{\pi n}$$



**6.74.** Show that if  $H_{LPF}(z)$  is the system function of a discrete-time low-pass filter, then the discrete-time system whose system function H(z) is given by  $H(z) = H_{LPF}(-z)$  is a high-pass filter.

Hint: Use Eq. (6.156) in Prob. 6.37.

6.75. Consider a continuous-time LTI system with the system function

$$H_c(s) = \frac{1}{\left(s+1\right)^2}$$

Determine the frequency response  $H_d(\Omega)$  of the discrete-time system designed from this system based on the impulse invariance method.

Ans. 
$$H(\Omega) = T_s e^{-T_s} \frac{e^{-j\Omega}}{(1 - e^{-T_s} e^{-j\Omega})^2}$$
, where  $T_s$  is the sampling interval of  $h_c(t)$ .

6.76. Consider a continuous-time LTI system with the system function

$$H_c(s) = \frac{1}{s+1}$$

Determine the frequency response  $H_d(\Omega)$  of the discrete-time system designed from this system based on the step response invariance, that is,

$$s_d[n] = s_c(nT_s)$$

where  $s_c(t)$  and  $s_d[n]$  are the step response of the continuous-time and the discrete-time systems, respectively.

Hint: 
$$h_d[n] = s_d[n] - s_d[n-1]$$
.

Ans. 
$$H_d(\Omega) = \frac{(1 - e^{-T_s}) e^{-j\Omega}}{1 - e^{-T_s} e^{-j\Omega}}$$

- **6.77.** Let  $H_p(z)$  be the system function of a discrete-time prototype low-pass filter. Consider a new discrete-time low-pass filter whose system function H(z) is obtained by replacing z in  $H_p(z)$  with  $(z \alpha)/(1 \alpha z)$ , where  $\alpha$  is real.
  - (a) Show that

$$H_p(z)|_{z=1+j_0} = H(z)|_{z=1+j_0}$$

$$H_p(z)|_{z=-1+j_0} = H(z)|_{z=-1+j_0}$$

(b) Let  $\Omega_{p1}$  and  $\Omega_1$  be the specified frequencies ( $<\pi$ ) of the prototype low-pass filter and the new low-pass filter, respectively. Then show that

$$\alpha = \frac{\sin[(\Omega_{p1} - \Omega_1)/2]}{\sin[(\Omega_{p1} + \Omega_1)/2]}$$

Hint: Set 
$$e^{j\Omega_{p1}} = \frac{e^{j\Omega_1} - \alpha}{1 - \alpha e^{j\Omega_1}}$$
 and solve for  $\alpha$ .

6.78. Consider a discrete-time prototype low-pass filter with system function

$$H_p(z) = 0.5(1+z^{-1})$$

- (a) Find the 3-dB bandwidth of the prototype filter.
- (b) Design a discrete-time low-pass filter from this prototype filter so that the 3-dB bandwidth of the new filter is  $2\pi/3$ .

Hint: Use the result from Prob. 6.77.

Ans. (a) 
$$\Omega_{3 \text{ db}} = \frac{\pi}{2}$$
  
(b)  $H(z) = 0.634 \frac{1 + z^{-1}}{1 + 0.268 z^{-1}}$ 

6.79. Determine the DFT of the sequence

$$x[n] = a^{n} 0 \le n \le N - 1$$
Ans.  $X[k] = \frac{1 - a^{N}}{1 - ae^{-j(2\pi/N)k}} k = 0.1, ..., N - 1$ 

**6.80.** Evaluate the circular convolution

$$y[n] = x[n] \otimes h[n]$$
where
$$x[n] = u[n] - u[n-4]$$

$$h[n] = u[n] - u[n-3]$$

- (a) Assuming N = 4.
- (b) Assuming N = 8.

Ans. (a) 
$$y[n] = \{3, 3, 3, 3\}$$
  
(b)  $y[n] = \{1, 2, 3, 3, 2, 1, 0, 0\}$ 

- **6.81.** Consider the sequences x[n] and h[n] in Prob. 6.80.
  - (a) Find the 4-point DFT of x[n], h[n], and y[n].
  - (b) Find y[n] by taking the IDFT of Y[k].

Ans. (a) 
$$[X[0], X[1], X[2], X[3]] = [4, 0, 0, 0]$$
  
 $[H[0], H[1], H[2], H[3]] = [3, -j, 1, j]$   
 $[Y[0], Y[1], Y[2], Y[3]] = [12, 0, 0, 0]$   
(b)  $y[n] = \{3, 3, 3, 3\}$ 

**6.82.** Consider a continuous-time signal x(t) that has been prefiltered by a low-pass filter with a cutoff frequency of 10 kHz. The spectrum of x(t) is estimated by use of the N-point DFT. The desired frequency resolution is 0.1 Hz. Determine the required value of N (assuming a power of 2) and the necessary data length  $T_1$ .

Ans. 
$$N = 2^{18}$$
 and  $T_1 = 13.1072$  s

# **State Space Analysis**

## 7.1 INTRODUCTION

So far we have studied linear time-invariant systems based on their input-output relationships, which are known as the external descriptions of the systems. In this chapter we discuss the method of *state space* representations of systems, which are known as the internal descriptions of the systems. The representation of systems in this form has many advantages:

- 1. It provides an insight into the behavior of the system.
- 2. It allows us to handle systems with multiple inputs and outputs in a unified way.
- 3. It can be extended to nonlinear and time-varying systems.

Since the state space representation is given in terms of matrix equations, the reader should have some familiarity with matrix or linear algebra. A brief review is given in App. A.

#### 7.2 THE CONCEPT OF STATE

#### A. Definition:

The *state* of a system at time  $t_0$  (or  $n_0$ ) is defined as the minimal information that is sufficient to determine the state and the output of the system for all times  $t \ge t_0$  (or  $n \ge n_0$ ) when the input to the system is also known for all times  $t \ge t_0$  (or  $n \ge n_0$ ). The variables that contain this information are called the *state variables*. Note that this definition of the state of the system applies only to causal systems.

Consider a single-input single-output LTI electric network whose structure is known. Then the complete knowledge of the input x(t) over the time interval  $-\infty$  to t is sufficient to determine the output y(t) over the same time interval. However, if the input x(t) is known over only the time interval  $t_0$  to t, then the current through the inductors and the voltage across the capacitors at some time  $t_0$  must be known in order to determine the output y(t) over the time interval  $t_0$  to t. These currents and voltages constitute the "state" of the network at time  $t_0$ . In this sense, the state of the network is related to the memory of the network.

#### **B.** Selection of State Variables:

Since the state variables of a system can be interpreted as the "memory elements" of the system, for discrete-time systems which are formed by unit-delay elements, amplifiers, and adders, we choose the outputs of the unit-delay elements as the state variables of the system (Prob. 7.1). For continuous-time systems which are formed by integrators, amplifiers, and adders, we choose the outputs of the integrators as the state variables of the system (Prob. 7.3). For a continuous-time system containing physical energy-storing ele-

ments, the outputs of these memory elements can be chosen to be the state variables of the system (Probs. 7.4 and 7.5). If the system is described by the difference or differential equation, the state variables can be chosen as shown in the following sections.

Note that the choice of state variables of a system is not unique. There are infinitely many choices for any given system.

#### 7.3 STATE SPACE REPRESENTATION OF DISCRETE-TIME LTI SYSTEMS

## A. Systems Described by Difference Equations:

Suppose that a single-input single-output discrete-time LTI system is described by an Nth-order difference equation

$$y[n] + a_1 y[n-1] + \dots + a_N y[n-N] = x[n]$$
 (7.1)

We know from previous discussion that if x[n] is given for  $n \ge 0$ , Eq. (7.1) requires N initial conditions  $y[-1], y[-2], \ldots, y[-N]$  to uniquely determine the complete solution for n > 0. That is, N values are required to specify the state of the system at any time.

Let us define N state variables  $q_1[n], q_2[n], \dots, q_N[n]$  as

$$q_{1}[n] = y[n - N]$$

$$q_{2}[n] = y[n - (N - 1)] = y[n - N + 1]$$

$$\vdots$$

$$q_{N}[n] = y[n - 1]$$
(7.2)

Then from Eqs. (7.2) and (7.1) we have

$$q_1[n+1] = q_2[n]$$
  
 $q_2[n+1] = q_3[n]$   
:

$$q_N[n+1] = -a_N q_1[n] - a_{N-1} q_2[n] - \cdots - a_1 q_N[n] + x[n]$$
 (7.3a)

and

$$y[n] = -a_N q_1[n] - a_{N-1} q_2[n] - \dots - a_1 q_N[n] + x[n]$$
 (7.3b)

In matrix form Eqs. (7.3a) and (7.3b) can be expressed as

$$\begin{bmatrix} q_{1}[n+1] \\ q_{2}[n+1] \\ \vdots \\ q_{N}[n+1] \end{bmatrix} = \begin{bmatrix} 0 & 1 & 0 & \cdots & 0 \\ 0 & 0 & 1 & \cdots & 0 \\ \vdots & \vdots & \vdots & \ddots & \vdots \\ -a_{N} & -a_{N-1} & -a_{N-2} & \cdots & -a_{1} \end{bmatrix} \begin{bmatrix} q_{1}[n] \\ q_{2}[n] \\ \vdots \\ q_{N}[n] \end{bmatrix} + \begin{bmatrix} 0 \\ 0 \\ \vdots \\ 1 \end{bmatrix} x[n] \quad (7.4a)$$

$$y[n] = \begin{bmatrix} -a_{N} & -a_{N-1} & \cdots & -a_{1} \end{bmatrix} \begin{bmatrix} q_{1}[n] \\ q_{2}[n] \\ \vdots \\ q_{N}[n] \end{bmatrix} + [1]x[n]$$
 (7.4b)

Now we define an  $N \times 1$  matrix (or N-dimensional vector)  $\mathbf{q}[n]$  which we call the state

vector:

$$\mathbf{q}[n] = \begin{bmatrix} q_1[n] \\ q_2[n] \\ \vdots \\ q_N[n] \end{bmatrix}$$
(7.5)

Then Eqs. (7.4a) and (7.4b) can be rewritten compactly as

$$\mathbf{q}[n+1] = \mathbf{A}\mathbf{q}[n] + \mathbf{b}x[n] \tag{7.6a}$$

$$y[n] = \mathbf{cq}[n] + dx[n] \tag{7.6b}$$

where

$$\mathbf{A} = \begin{bmatrix} 0 & 1 & 0 & \cdots & 0 \\ 0 & 0 & 1 & \cdots & 0 \\ \vdots & \vdots & \vdots & \ddots & \vdots \\ -a_{N} & -a_{N-1} & -a_{N-2} & \cdots & -a_{1} \end{bmatrix} \qquad \mathbf{b} = \begin{bmatrix} 0 \\ 0 \\ \vdots \\ 1 \end{bmatrix}$$
$$\mathbf{c} = \begin{bmatrix} -a_{N} & -a_{N-1} & \cdots & -a_{1} \end{bmatrix} \qquad d = 1$$

Equations (7.6a) and (7.6b) are called an N-dimensional state space representation (or state equations) of the system, and the  $N \times N$  matrix A is termed the system matrix. The solution of Eqs. (7.6a) and (7.6b) for a given initial state is discussed in Sec. 7.5.

#### **B.** Similarity Transformation:

As mentioned before, the choice of state variables is not unique and there are infinitely many choices of the state variables for any given system. Let **T** be any  $N \times N$  nonsingular matrix (App. A) and define a new state vector

$$\mathbf{v}[n] = \mathbf{Tq}[n] \tag{7.7}$$

where  $\mathbf{q}[n]$  is the old state vector which satisfies Eqs. (7.6a) and (7.6b). Since **T** is nonsingular, that is,  $\mathbf{T}^{-1}$  exists, and we have

$$\mathbf{q}[n] = \mathbf{T}^{-1}\mathbf{v}[n] \tag{7.8}$$

Now

$$\mathbf{v}[n+1] = \mathbf{T}\mathbf{q}[n+1] = \mathbf{T}(\mathbf{A}\mathbf{q}[n] + \mathbf{b}x[n])$$

$$= \mathbf{T}\mathbf{A}\mathbf{q}[n] + \mathbf{T}\mathbf{b}x[n] = \mathbf{T}\mathbf{A}\mathbf{T}^{-1}\mathbf{v}[n] + \mathbf{T}\mathbf{b}x[n]$$
(7.9a)

$$y[n] = \mathbf{cq}[n] + dx[n] = \mathbf{cT}^{-1}\mathbf{v}[n] + dx[n]$$
 (7.9b)

Thus, if we let

$$\hat{\mathbf{A}} = \mathbf{T}\mathbf{A}\mathbf{T}^{-1} \tag{7.10a}$$

$$\hat{\mathbf{b}} = \mathbf{T}\mathbf{b} \qquad \hat{\mathbf{c}} = \mathbf{c}\mathbf{T}^{-1} \qquad \hat{d} = d \qquad (7.10b)$$

then Eqs. (7.9a) and (7.9b) become

$$\mathbf{v}[n+1] = \mathbf{\hat{A}}\mathbf{v}[n] + \mathbf{\hat{b}}x[n] \tag{7.11a}$$

$$y[n] = \hat{\mathbf{c}}\mathbf{v}[n] + \hat{dx}[n] \tag{7.11b}$$

Equations (7.11a) and (7.11b) yield the same output y[n] for a given input x[n] with different state equations. In matrix algebra Eq. (7.10a) is known as the *similarity transformation* and matrices A and are called *similar matrices* (App. A).

## C. Multiple-Input Multiple-Output Systems:

If a discrete-time LTI system has m inputs and p outputs and N state variables, then a state space representation of the system can be expressed as

$$\mathbf{q}[n+1] = \mathbf{A}\mathbf{q}[n] + \mathbf{B}\mathbf{x}[n] \tag{7.12a}$$

$$\mathbf{y}[n] = \mathbf{Cq}[n] + \mathbf{Dx}[n] \tag{7.12b}$$

where

$$\mathbf{q}[n] = \begin{bmatrix} q_1[n] \\ q_2[n] \\ \vdots \\ q_N[n] \end{bmatrix} \qquad \mathbf{x}[n] = \begin{bmatrix} x_1[n] \\ x_2[n] \\ \vdots \\ x_m[n] \end{bmatrix} \qquad \mathbf{y}[n] = \begin{bmatrix} y_1[n] \\ y_2[n] \\ \vdots \\ y_p[n] \end{bmatrix}$$

and

$$\mathbf{A} = \begin{bmatrix} a_{11} & a_{12} & \cdots & a_{1N} \\ a_{21} & a_{22} & \cdots & a_{2N} \\ \vdots & \vdots & \ddots & \vdots \\ a_{N1} & a_{N2} & \cdots & a_{NN} \end{bmatrix}_{N \times N} \qquad \mathbf{B} = \begin{bmatrix} b_{11} & b_{12} & \cdots & b_{1m} \\ b_{21} & b_{22} & \cdots & b_{2m} \\ \vdots & \vdots & \ddots & \vdots \\ b_{N1} & b_{N2} & \cdots & b_{Nm} \end{bmatrix}_{N \times m}$$

$$\mathbf{C} = \begin{bmatrix} c_{11} & c_{12} & \cdots & c_{1N} \\ c_{21} & c_{22} & \cdots & c_{2N} \\ \vdots & \vdots & \ddots & \vdots \\ c_{p1} & a_{p2} & \cdots & c_{pN} \end{bmatrix}_{p \times N} \qquad \mathbf{D} = \begin{bmatrix} d_{11} & d_{12} & \cdots & d_{1m} \\ d_{21} & d_{22} & \cdots & d_{2m} \\ \vdots & \vdots & \ddots & \vdots \\ d_{p1} & d_{p2} & \cdots & d_{pm} \end{bmatrix}_{p \times m}$$

## 7.4 STATE SPACE REPRESENTATION OF CONTINUOUS-TIME LTI SYSTEMS

#### A. Systems Described by Differential Equations:

Suppose that a single-input single-output continuous-time LTI system is described by an Nth-order differential equation

$$\frac{d^{N}y(t)}{dt^{N}} + a_{1}\frac{d^{N-1}y(t)}{dt^{N-1}} + \dots + a_{N}y(t) = x(t)$$
 (7.13)

One possible set of initial conditions is  $y(0), y^{(1)}(0), \dots, y^{(N-1)}(0)$ , where  $y^{(k)}(t) = d^k y(t)/dt^k$ . Thus, let us define N state variables  $q_1(t), q_2(t), \dots, q_N(t)$  as

$$q_1(t) = y(t)$$
  
 $q_2(t) = y^{(1)}(t)$   
 $\vdots$   
 $q_N(t) = y^{(N-1)}(t)$  (7.14)

(7.15b)

Then from Eqs. (7.14) and (7.13) we have

$$\dot{q}_{1}(t) = q_{2}(t)$$

$$\dot{q}_{2}(t) = q_{3}(t)$$

$$\vdots$$

$$\dot{q}_{N}(t) = -a_{N}q_{1}(t) - a_{N-1}q_{2}(t) - \dots - a_{1}q_{N}(t) + x(t)$$
(7.15a)

and

where  $\dot{q}_k(t) = dq_k(t)/dt$ .

In matrix form Eqs. (7.15a) and (7.15b) can be expressed as

$$\begin{bmatrix} \dot{q}_{1}(t) \\ \dot{q}_{2}(t) \\ \vdots \\ \dot{q}_{N}(t) \end{bmatrix} = \begin{bmatrix} 0 & 1 & 0 & \cdots & 0 \\ 0 & 0 & 1 & \cdots & 0 \\ \vdots & \vdots & \vdots & \ddots & \vdots \\ -a_{N} & -a_{N-1} & -a_{N-2} & \cdots & -a_{1} \end{bmatrix} \begin{bmatrix} q_{1}(t) \\ q_{2}(t) \\ \vdots \\ q_{N}(t) \end{bmatrix} + \begin{bmatrix} 0 \\ 0 \\ \vdots \\ 1 \end{bmatrix} x(t) \quad (7.16a)$$

 $y(t) = q_1(t)$ 

$$y(t) = \begin{bmatrix} 1 & 0 & \cdots & 0 \end{bmatrix} \begin{bmatrix} q_1(t) \\ q_2(t) \\ \vdots \\ q_N(t) \end{bmatrix}$$

$$(7.16b)$$

Now we define an  $N \times 1$  matrix (or N-dimensional vector)  $\mathbf{q}(t)$  which we call the state vector:

$$\mathbf{q}(t) = \begin{bmatrix} q_1(t) \\ q_2(t) \\ \vdots \\ q_N(t) \end{bmatrix}$$
 (7.17)

The derivative of a matrix is obtained by taking the derivative of each element of the matrix. Thus

$$\frac{d\mathbf{q}(t)}{dt} = \dot{\mathbf{q}}(t) = \begin{bmatrix} \dot{q}_1(t) \\ \dot{q}_2(t) \\ \vdots \\ \dot{q}_N(t) \end{bmatrix}$$
(7.18)

Then Eqs. (7.16a) and (7.16b) can be rewritten compactly as

$$\dot{\mathbf{q}}(t) = \mathbf{A}\mathbf{q}(t) + \mathbf{b}x(t) \tag{7.19a}$$

$$y(t) = \mathbf{cq}(t) \tag{7.19b}$$

where

$$\mathbf{A} = \begin{bmatrix} 0 & 1 & 0 & \cdots & 0 \\ 0 & 0 & 1 & \cdots & 0 \\ \vdots & \vdots & \vdots & \ddots & \vdots \\ -a_{N} & -a_{N-1} & -a_{N-2} & \cdots & -a_{1} \end{bmatrix} \qquad \mathbf{b} = \begin{bmatrix} 0 \\ 0 \\ \vdots \\ 1 \end{bmatrix} \qquad \mathbf{c} = \begin{bmatrix} 1 & 0 & \cdots & 0 \end{bmatrix}$$

As in the discrete-time case, Eqs. (7.19a) and (7.19b) are called an N-dimensional state space representation (or state equations) of the system, and the  $N \times N$  matrix A is termed the system matrix. In general, state equations of a single-input single-output continuous-time LTI system are given by

$$\dot{\mathbf{q}}(t) = \mathbf{A}\mathbf{q}(t) + \mathbf{b}x(t) \tag{7.20a}$$

$$y(t) = \mathbf{cq}(t) + dx(t) \tag{7.20b}$$

As in the discrete-time case, there are infinitely many choices of state variables for any given system. The solution of Eqs. (7.20a) and (7.20b) for a given initial state are discussed in Sec. 7.6.

## B. Multiple-Input Multiple-Output Systems:

If a continuous-time LTI system has m inputs, p outputs, and N state variables, then a state space representation of the system can be expressed as

$$\dot{\mathbf{q}}(t) = \mathbf{A}\mathbf{q}(t) + \mathbf{B}\mathbf{x}(t) \tag{7.21a}$$

$$\mathbf{y}(t) = \mathbf{C}\mathbf{q}(t) + \mathbf{D}\mathbf{x}(t) \tag{7.21b}$$

where

$$\mathbf{q}(t) = \begin{bmatrix} q_1(t) \\ q_2(t) \\ \vdots \\ q_N(t) \end{bmatrix} \qquad \mathbf{x}(t) = \begin{bmatrix} x_1(t) \\ x_2(t) \\ \vdots \\ x_m(t) \end{bmatrix} \qquad \mathbf{y}(t) = \begin{bmatrix} y_1(t) \\ y_2(t) \\ \vdots \\ y_p(t) \end{bmatrix}$$

and

$$\mathbf{A} = \begin{bmatrix} a_{11} & a_{12} & \cdots & a_{1N} \\ a_{21} & a_{22} & \cdots & a_{2N} \\ \vdots & \vdots & \ddots & \vdots \\ a_{N1} & a_{N2} & \cdots & a_{NN} \end{bmatrix}_{N \times N} \qquad \mathbf{B} = \begin{bmatrix} b_{11} & b_{12} & \cdots & b_{1m} \\ b_{21} & b_{22} & \cdots & b_{2m} \\ \vdots & \vdots & \ddots & \vdots \\ b_{N1} & b_{N2} & \cdots & b_{Nm} \end{bmatrix}_{N \times m}$$

$$\mathbf{C} = \begin{bmatrix} c_{11} & c_{12} & \cdots & c_{1N} \\ c_{21} & c_{22} & \cdots & c_{2N} \\ \vdots & \vdots & \ddots & \vdots \\ c_{p1} & a_{p2} & \cdots & c_{pN} \end{bmatrix}_{p \times N} \qquad \mathbf{D} = \begin{bmatrix} d_{11} & d_{12} & \cdots & d_{1m} \\ d_{21} & d_{22} & \cdots & d_{2m} \\ \vdots & \vdots & \ddots & \vdots \\ d_{p1} & d_{p2} & \cdots & d_{pm} \end{bmatrix}_{p \times m}$$

## 7.5 SOLUTIONS OF STATE EQUATIONS FOR DISCRETE-TIME LTI SYSTEMS

#### A. Solution in the Time Domain:

Consider an N-dimensional state representation

$$\mathbf{q}[n+1] = \mathbf{A}\mathbf{q}[n] + \mathbf{b}x[n] \tag{7.22a}$$

$$y[n] = \mathbf{cq}[n] + dx[n] \tag{7.22b}$$

where A, b, c, and d are  $N \times N$ ,  $N \times 1$ ,  $1 \times N$ , and  $1 \times 1$  matrices, respectively. One method of finding  $\mathbf{q}[n]$ , given the initial state  $\mathbf{q}[0]$ , is to solve Eq. (7.22a) iteratively. Thus,

$$\mathbf{q}[1] = \mathbf{A}\mathbf{q}[0] + \mathbf{b}x[0]$$

$$\mathbf{q}[2] = \mathbf{A}\mathbf{q}[1] + \mathbf{b}x[1] = \mathbf{A}\{\mathbf{A}\mathbf{q}[0] + \mathbf{b}x[0]\} + \mathbf{b}x[1]$$

$$= \mathbf{A}^2\mathbf{q}[0] + \mathbf{A}\mathbf{b}x[0] + \mathbf{b}x[1]$$

By continuing this process, we obtain

$$\mathbf{q}[n] = \mathbf{A}^{n} \mathbf{q}[0] + \mathbf{A}^{n-1} \mathbf{b} x[0] + \dots + \mathbf{b} x[n-1]$$

$$= \mathbf{A}^{n} \mathbf{q}[0] + \sum_{k=0}^{n-1} \mathbf{A}^{n-1-k} \mathbf{b} x[k] \qquad n > 0$$
(7.23)

If the initial state is  $\mathbf{q}[n_0]$  and x[n] is defined for  $n \ge n_0$ , then, proceeding in a similar manner, we obtain

$$\mathbf{q}[n] = \mathbf{A}^{n-n_0} \mathbf{q}[n_0] + \sum_{k=0}^{n-1} \mathbf{A}^{n-1-k} \mathbf{b} x[n_0 + k] \qquad n > n_0$$
 (7.24)

The matrix  $A^n$  is the *n*-fold product

$$\mathbf{A}^n = \underbrace{\mathbf{A}\mathbf{A}\cdots\mathbf{A}}_{n}$$

and is known as the *state-transition* matrix of the discrete-time system. Substituting Eq. (7.23) into Eq. (7.22b), we obtain

$$y[n] = \mathbf{c} \mathbf{A}^{n} \mathbf{q}[0] + \sum_{k=0}^{n-1} \mathbf{c} \mathbf{A}^{n-1-k} \mathbf{b} x[k] + dx[n] \qquad n > 0$$
 (7.25)

The first term  $\mathbf{c}\mathbf{A}^n\mathbf{q}[0]$  is the zero-input response, and the second and third terms together form the zero-state response.

#### B. Determination of $A^n$ :

**Method 1:** Let A be an  $N \times N$  matrix. The *characteristic equation* of A is defined to be (App. A)

$$c(\lambda) = |\lambda \mathbf{I} - \mathbf{A}| = 0 \tag{7.26}$$

where  $|\lambda \mathbf{I} - \mathbf{A}|$  means the determinant of  $\lambda \mathbf{I} - \mathbf{A}$  and  $\mathbf{I}$  is the *identity matrix* (or *unit matrix*) of Nth order. The roots of  $c(\lambda) = 0, \lambda_k$  (k = 1, 2, ..., N), are known as the *eigenvalues* of  $\mathbf{A}$ . By the *Cayley-Hamilton theorem*  $\mathbf{A}^n$  can be expressed as [App. A, Eq. (A.57)]

$$\mathbf{A}^{n} = b_{0}\mathbf{I} + b_{1}\mathbf{A} + \dots + b_{N-1}\mathbf{A}^{N-1}$$
 (7.27)

When the eigenvalues  $\lambda_k$  are all distinct, the coefficients  $b_0, b_1, \dots, b_{N-1}$  can be found

from the conditions

$$b_0 + b_1 \lambda_k + \dots + b_{N-1} \lambda_k^{N-1} = \lambda_k^n \qquad k = 1, 2, \dots, N$$
 (7.28)

For the case of repeated eigenvalues, see Prob. 7.25.

**Method 2:** The second method of finding  $A^n$  is based on the *diagonalization* of a matrix A. If eigenvalues  $\lambda_k$  of A are all distinct, then  $A^n$  can be expressed as [App. A, Eq. (A.53)]

$$\mathbf{A}^{n} = \mathbf{P} \begin{bmatrix} \lambda_{1}^{n} & 0 & \cdots & 0 \\ 0 & \lambda_{2}^{n} & \cdots & 0 \\ \vdots & \vdots & \ddots & \vdots \\ 0 & 0 & \cdots & \lambda_{N}^{n} \end{bmatrix} \mathbf{P}^{-1}$$

$$(7.29)$$

where matrix P is known as the diagonalization matrix and is given by [App. A, Eq. (A.36)]

$$\mathbf{P} = \begin{bmatrix} \mathbf{x}_1 & \mathbf{x}_2 & \cdots & \mathbf{x}_N \end{bmatrix} \tag{7.30}$$

and  $\mathbf{x}_k$  (k = 1, 2, ..., N) are the eigenvectors of A defined by

$$\mathbf{A}\mathbf{x}_{k} = \lambda_{k}\mathbf{x}_{k} \qquad k = 1, 2, \dots, N \tag{7.31}$$

**Method 3:** The third method of finding  $A^n$  is based on the *spectral decomposition* of a matrix A. When all eigenvalues of A are distinct, then A can be expressed as

$$\mathbf{A} = \lambda_1 \mathbf{E}_1 + \lambda_2 \mathbf{E}_2 + \dots + \lambda_N \mathbf{E}_N = \sum_{k=1}^N \lambda_k \mathbf{E}_k$$
 (7.32)

where  $\lambda_k$  (k = 1, 2, ..., N) are the distinct eigenvalues of A and  $E_k$  (k = 1, 2, ..., N) are called *constituent matrices* which can be evaluated as [App. A, Eq. (A.67)]

$$\mathbf{E}_{k} = \frac{\prod_{\substack{m=1\\m\neq k}}^{N} (\mathbf{A} - \lambda_{m}\mathbf{I})}{\prod_{\substack{m=1\\m\neq k}}^{N} (\lambda_{k} - \lambda_{m})}$$
(7.33)

Then we have

$$\mathbf{A}^n = \lambda_1^n \mathbf{E}_1 + \lambda_2^n \mathbf{E}_2 + \dots + \lambda_N^n \mathbf{E}_N \tag{7.34}$$

**Method 4:** The fourth method of finding  $A^n$  is based on the z-transform.

$$\mathbf{A}^{n} = \Im_{I}^{-1} \{ (z\mathbf{I} - \mathbf{A})^{-1} z \}$$
 (7.35)

which is derived in the following section [Eq. (7.41)].

#### C. The z-Transform Solution:

Taking the unilateral z-transform of Eqs. (7.22a) and (7.22b) and using Eq. (4.51), we get

$$z\mathbf{Q}(z) - z\mathbf{q}(0) = \mathbf{A}\mathbf{Q}(z) + \mathbf{b}X(z) \tag{7.36a}$$

$$Y(z) = \mathbf{cQ}(z) + dX(z) \tag{7.36b}$$

where  $X(z) = \Im_{I}\{x[n]\}, Y(z) = \Im_{I}\{y[n]\}, \text{ and }$ 

$$\mathbf{Q}(z) = \Im_{I}\{\mathbf{q}[n]\} = \begin{bmatrix} Q_{1}(z) \\ Q_{2}(z) \\ \vdots \\ Q_{N}(z) \end{bmatrix} \quad \text{where } Q_{k}(z) = \Im_{I}\{q_{k}[n]\}$$

Rearranging Eq. (7.36a), we have

$$(z\mathbf{I} - \mathbf{A})\mathbf{Q}(z) = z\mathbf{q}(0) + \mathbf{b}X(z) \tag{7.37}$$

Premultiplying both sides of Eq. (7.37) by  $(z\mathbf{I} - \mathbf{A})^{-1}$  yields

$$\mathbf{Q}(z) = (z\mathbf{I} - \mathbf{A})^{-1}z\mathbf{q}(0) + (z\mathbf{I} - \mathbf{A})^{-1}\mathbf{b}X(z)$$
 (7.38)

Hence, taking the inverse unilateral z-transform of Eq. (7.38), we get

$$\mathbf{q}[n] = \Im_{I}^{-1} \{ (z\mathbf{I} - \mathbf{A})^{-1} z \} \mathbf{q}(0) + \Im_{I}^{-1} \{ (z\mathbf{I} - \mathbf{A})^{-1} \mathbf{b} X(z) \}$$
 (7.39)

Substituting Eq. (7.39) into Eq. (7.22b), we get

$$y[n] = c \Im_{I}^{-1} \{ (z\mathbf{I} - \mathbf{A})^{-1} z \} \mathbf{q}(0) + c \Im_{I}^{-1} \{ (z\mathbf{I} - \mathbf{A})^{-1} \mathbf{b} X(z) \} + dx[n]$$
 (7.40)

A comparison of Eq. (7.39) with Eq. (7.23) shows that

$$\mathbf{A}^{n} = \mathcal{Z}_{I}^{-1} \left\{ (z\mathbf{I} - \mathbf{A})^{-1} z \right\} \tag{7.41}$$

## **D.** System Function H(z):

In Sec. 4.6 the system function H(z) of a discrete-time LTI system is defined by H(z) = Y(z)/X(z) with zero initial conditions. Thus, setting  $\mathbf{q}[0] = \mathbf{0}$  in Eq. (7.38), we have

$$\mathbf{O}(z) = (z\mathbf{I} - \mathbf{A})^{-1}\mathbf{b}X(z) \tag{7.42}$$

The substitution of Eq. (7.42) into Eq. (7.36b) yields

$$Y(z) = \left[ \mathbf{c}(z\mathbf{I} - \mathbf{A})^{-1}\mathbf{b} + d \right] X(z)$$
 (7.43)

Thus,

$$H(z) = \left[ \mathbf{c}(z\mathbf{I} - \mathbf{A})^{-1}\mathbf{b} + d \right] \tag{7.44}$$

## E. Stability:

From Eqs. (7.25) and (7.29) or (7.34) we see that if the magnitudes of all eigenvalues  $\lambda_k$  of the system matrix **A** are less than unity, that is,

$$|\lambda_k| < 1 \qquad \text{all } k \tag{7.45}$$

then the system is said to be asymptotically stable; that is, if, undriven, its state tends to zero from any finite initial state  $\mathbf{q}_0$ . It can be shown that if all eigenvalues of  $\mathbf{A}$  are distinct and satisfy the condition (7.45), then the system is also BIBO stable.

## 7.6 SOLUTIONS OF STATE EQUATIONS FOR CONTINUOUS-TIME LTI SYSTEMS

## A. Laplace Transform Method:

Consider an N-dimensional state space representation

$$\dot{\mathbf{q}}(t) = \mathbf{A}\mathbf{q}(t) + \mathbf{b}x(t) \tag{7.46a}$$

$$y(t) = \mathbf{cq}(t) + dx(t) \tag{7.46b}$$

where A, b, c, and d are  $N \times N$ ,  $N \times 1$ ,  $1 \times N$ , and  $1 \times 1$  matrices, respectively. In the following we solve Eqs. (7.46a) and (7.46b) with some initial state  $\mathbf{q}(0)$  by using the unilateral Laplace transform. Taking the unilateral Laplace transform of Eqs. (7.46a) and (7.46b) and using Eq. (3.44), we get

$$s\mathbf{Q}(s) - \mathbf{q}(0) = \mathbf{A}\mathbf{Q}(s) + \mathbf{b}X(s) \tag{7.47a}$$

$$Y(s) = \mathbf{cQ}(s) + dX(s) \tag{7.47b}$$

where  $X(s) = \mathcal{L}_I\{x(t)\}, Y(s) = \mathcal{L}_I\{y(t)\},$  and

$$\mathbf{Q}(s) = \mathcal{L}_{I}\{\mathbf{q}(t)\} = \begin{bmatrix} Q_{1}(s) \\ Q_{2}(s) \\ \vdots \\ Q_{N}(s) \end{bmatrix} \quad \text{where } Q_{k}(s) = \mathcal{L}_{I}\{q_{k}(t)\}$$

Rearranging Eq. (7.47a), we have

$$(s\mathbf{I} - \mathbf{A})\mathbf{Q}(s) = \mathbf{q}(0) + \mathbf{b}X(s) \tag{7.48}$$

Premultiplying both sides of Eq. (7.48) by  $(sI - A)^{-1}$  yields

$$\mathbf{Q}(s) = (s\mathbf{I} - \mathbf{A})^{-1}\mathbf{q}(0) + (s\mathbf{I} - \mathbf{A})^{-1}\mathbf{b}X(s)$$
 (7.49)

Substituting Eq. (7.49) into Eq. (7.47b), we get

$$Y(s) = \mathbf{c}(s\mathbf{I} - \mathbf{A})^{-1}\mathbf{q}(0) + \left[\mathbf{c}(s\mathbf{I} - \mathbf{A})^{-1}\mathbf{b} + d\right]X(s)$$
 (7.50)

Taking the inverse Laplace transform of Eq. (7.50), we obtain the output y(t). Note that  $\mathbf{c}(s\mathbf{I} - \mathbf{A})^{-1}\mathbf{q}(0)$  corresponds to the zero-input response and that the second term corresponds to the zero-state response.

#### **B.** System Function H(s):

As in the discrete-time case, the system function H(s) of a continuous-time LTI system is defined by H(s) = Y(s)/X(s) with zero initial conditions. Thus, setting  $\mathbf{q}(0) = \mathbf{0}$  in Eq. (7.50), we have

$$Y(s) = \left[ \mathbf{c}(s\mathbf{I} - \mathbf{A})^{-1}\mathbf{b} + d \right] X(s)$$
 (7.51)

Thus,

$$H(s) = \mathbf{c}(s\mathbf{I} - \mathbf{A})^{-1}\mathbf{b} + d \tag{7.52}$$

#### C. Solution in the Time Domain:

**Following** 

$$e^{at} = 1 + at + \frac{a^2}{2!}t^2 + \dots + \frac{a^k}{k!}t^k + \dots$$

we define

$$e^{\mathbf{A}t} = \mathbf{I} + \mathbf{A}t + \frac{\mathbf{A}^2}{2!}t^2 + \dots + \frac{\mathbf{A}^k}{k!}t^k + \dots$$
 (7.53)

where  $k! = k(k-1) \cdot \cdot \cdot \cdot 2 \cdot 1$ . If t = 0, then Eq. (7.53) reduces to

$$e^0 = I \tag{7.54}$$

where **0** is an  $N \times N$  zero matrix whose entries are all zeros. As in  $e^{a(t-\tau)} = e^{at}e^{-a\tau} = e^{-a\tau}e^{at}$ , we can show that

$$e^{\mathbf{A}(t-\tau)} = e^{\mathbf{A}t}e^{-\mathbf{A}\tau} = e^{-\mathbf{A}\tau}e^{\mathbf{A}t} \tag{7.55}$$

Setting  $\tau = t$  in Eq. (7.55), we have

$$e^{\mathbf{A}t}e^{-\mathbf{A}t} = e^{-\mathbf{A}t}e^{\mathbf{A}t} = e^{\mathbf{0}} = \mathbf{I}$$
 (7.56)

Thus,

$$e^{-\mathbf{A}t} = (e^{\mathbf{A}t})^{-1} \tag{7.57}$$

which indicates that  $e^{-At}$  is the inverse of  $e^{At}$ .

The differentiation of Eq. (7.53) with respect to t yields

$$\frac{d}{dt}e^{\mathbf{A}t} = \mathbf{0} + \mathbf{A} + \frac{\mathbf{A}^2}{2!}2t + \dots + \frac{\mathbf{A}^k}{k!}kt^{k-1} + \dots$$

$$= \mathbf{A}\left[\mathbf{I} + \mathbf{A}t + \frac{\mathbf{A}^2}{2!}t^2 + \dots\right]$$

$$= \left[\mathbf{I} + \mathbf{A}t + \frac{\mathbf{A}^2}{2!}t^2 + \dots\right]\mathbf{A}$$

which implies

$$\frac{d}{dt}e^{\mathbf{A}t} = \mathbf{A}e^{\mathbf{A}t} = e^{\mathbf{A}t}\mathbf{A} \tag{7.58}$$

Now using the relationship [App. A, Eq. (A.70)]

$$\frac{d}{dt}(\mathbf{A}\mathbf{B}) = \frac{d\mathbf{A}}{dt}\mathbf{B} + \mathbf{A}\frac{d\mathbf{B}}{dt}$$

and Eq. (7.58), we have

$$\frac{d}{dt} \left[ e^{-\mathbf{A}t} \mathbf{q}(t) \right] = \left[ \frac{d}{dt} e^{-\mathbf{A}t} \right] \mathbf{q}(t) + e^{-\mathbf{A}t} \dot{\mathbf{q}}(t)$$

$$= -e^{-\mathbf{A}t} \mathbf{A} \mathbf{q}(t) + e^{-\mathbf{A}t} \dot{\mathbf{q}}(t) \tag{7.59}$$

Now premultiplying both sides of Eq. (7.46a) by  $e^{-At}$ , we obtain

$$e^{-\mathbf{A}t}\dot{\mathbf{q}}(t) = e^{-\mathbf{A}t}\mathbf{A}\mathbf{q}(t) + e^{-\mathbf{A}t}\mathbf{b}x(t)$$

or

$$e^{-\mathbf{A}t}\dot{\mathbf{q}}(t) - e^{-\mathbf{A}t}\mathbf{q}(t) = e^{-\mathbf{A}t}\mathbf{b}x(t)$$
 (7.60)

From Eq. (7.59) Eq. (7.60) can be rewritten as

$$\frac{d}{dt}\left[e^{-\mathbf{A}t}\mathbf{q}(t)\right] = e^{-\mathbf{A}t}\mathbf{b}x(t) \tag{7.61}$$

Integrating both sides of Eq. (7.61) from 0 to t, we get

$$e^{-\mathbf{A}t}\mathbf{q}(t)\big|_0^t = \int_0^t e^{-\mathbf{A}\tau}\mathbf{b}x(\tau) d\tau$$

or

$$e^{-\mathbf{A}t}\mathbf{q}(t) - \mathbf{q}(0) = \int_0^t e^{-\mathbf{A}\tau}\mathbf{b}x(\tau) d\tau$$

Hence

$$e^{-\mathbf{A}t}\mathbf{q}(t) = \mathbf{q}(0) + \int_0^t e^{-\mathbf{A}\tau} \mathbf{b}x(\tau) d\tau$$
 (7.62)

Premultiplying both sides of Eq. (7.62) by  $e^{At}$  and using Eqs. (7.55) and (7.56), we obtain

$$\mathbf{q}(t) = e^{\mathbf{A}t}\mathbf{q}(0) + \int_0^t e^{\mathbf{A}(t-\tau)}\mathbf{b}x(\tau) d\tau$$
 (7.63)

If the initial state is  $\mathbf{q}(t_0)$  and we have x(t) for  $t \ge t_0$ , then

$$\mathbf{q}(t) = e^{\mathbf{A}(t-t_0)}\mathbf{q}(t_0) + \int_{t_0}^{t} e^{\mathbf{A}(t-\tau)}\mathbf{b}x(\tau) d\tau$$
 (7.64)

which is obtained easily by integrating both sides of Eq. (7.61) from  $t_0$  to t. The matrix function  $e^{\mathbf{A}t}$  is known as the state-transition matrix of the continuous-time system. Substituting Eq. (7.63) into Eq. (7.46b), we obtain

$$y(t) = ce^{At}q(0) + \int_0^t ce^{A(t-\tau)}bx(\tau) d\tau + dx(t)$$
 (7.65)

#### **D.** Evaluation of $e^{\mathbf{A}t}$ :

**Method 1:** As in the evaluation of  $A^n$ , by the Cayley-Hamilton theorem we have

$$e^{\mathbf{A}t} = b_0 \mathbf{I} + b_1 \mathbf{A} + \dots + b_{N-1} \mathbf{A}^{N-1}$$
 (7.66)

When the eigenvalues  $\lambda_k$  of **A** are all distinct, the coefficients  $b_0, b_1, \dots, b_{N-1}$  can be found from the conditions

$$b_0 + b_1 \lambda_k + \dots + b_{N-1} \lambda_k^{N-1} = e^{\lambda_k t}$$
  $k = 1, 2, \dots, N$  (7.67)

For the case of repeated eigenvalues see Prob. 7.45.

**Method 2:** Again, as in the evaluation of  $A^n$  we can also evaluate  $e^{At}$  based on the diagonalization of **A**. If all eigenvalues  $\lambda_k$  of **A** are distinct, we have

$$e^{\mathbf{A}t} = \mathbf{P} \begin{bmatrix} e^{\lambda_1 t} & 0 & \cdots & 0 \\ 0 & e^{\lambda_2 t} & \cdots & 0 \\ \vdots & \vdots & \ddots & \vdots \\ 0 & 0 & \cdots & e^{\lambda_N t} \end{bmatrix} \mathbf{P}^{-1}$$
 (7.68)

where **P** is given by Eq. (7.30).

**Method 3:** We could also evaluate  $e^{\mathbf{A}t}$  using the spectral decomposition of  $\mathbf{A}$ , that is, find constituent matrices  $\mathbf{E}_k$  (k = 1, 2, ..., N) for which

$$\mathbf{A} = \lambda_1 \mathbf{E}_1 + \lambda_2 \mathbf{E}_2 + \dots + \lambda_N \mathbf{E}_N \tag{7.69}$$

where  $\lambda_k$  (k = 1, 2, ..., N) are the distinct eigenvalues of A. Then, when eigenvalues  $\lambda_k$  of A are all distinct, we have

$$e^{\mathbf{A}t} = e^{\lambda_1 t} \mathbf{E}_1 + e^{\lambda_2 t} \mathbf{E}_2 + \dots + e^{\lambda_N t} \mathbf{E}_N$$
 (7.70)

**Method 4:** Using the Laplace transform, we can calculate  $e^{At}$ . Comparing Eqs. (7.63) and (7.49), we see that

$$e^{\mathbf{A}t} = \mathcal{L}_{t}^{-1} \{ (s\mathbf{I} - \mathbf{A})^{-1} \}$$
 (7.71)

## E. Stability:

From Eqs. (7.63) and (7.68) or (7.70), we see that if all eigenvalues  $\lambda_k$  of the system matrix **A** have negative real parts, that is,

$$\operatorname{Re}\{\lambda_k\} < 0 \qquad \text{all } k \tag{7.72}$$

then the system is said to be *asymptotically stable*. As in the discrete-time case, if all eigenvalues of **A** are distinct and satisfy the condition (7.72), then the system is also BIBO stable.

## **Solved Problems**

#### STATE SPACE REPRESENTATION

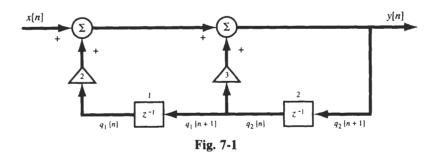
7.1. Consider the discrete-time LTI system shown in Fig. 7-1. Find the state space representation of the system by choosing the outputs of unit-delay elements 1 and 2 as state variables  $q_1[n]$  and  $q_2[n]$ , respectively.

From Fig. 7-1 we have

$$q_{1}[n+1] = q_{2}[n]$$

$$q_{2}[n+1] = 2q_{1}[n] + 3q_{2}[n] + x[n]$$

$$y[n] = 2q_{1}[n] + 3q_{2}[n] + x[n]$$



In matrix form

$$\begin{bmatrix} q_1[n+1] \\ q_2[n+1] \end{bmatrix} = \begin{bmatrix} 0 & 1 \\ 2 & 3 \end{bmatrix} \begin{bmatrix} q_1[n] \\ q_2[n] \end{bmatrix} + \begin{bmatrix} 0 \\ 1 \end{bmatrix} x[n]$$
$$y[n] = \begin{bmatrix} 2 & 3 \end{bmatrix} \begin{bmatrix} q_1[n] \\ q_2[n] \end{bmatrix} + x[n] \tag{7.73a}$$

or

$$\mathbf{q}[n+1] = \mathbf{A}\mathbf{q}[n] + \mathbf{b}x[n]$$

$$y[n] = \mathbf{c}\mathbf{q}[n] + dx[n]$$
(7.73b)

where

$$\mathbf{q}[n] = \begin{bmatrix} q_1[n] \\ q_2[n] \end{bmatrix} \qquad \mathbf{A} = \begin{bmatrix} 0 & 1 \\ 2 & 3 \end{bmatrix} \qquad \mathbf{b} = \begin{bmatrix} 0 \\ 1 \end{bmatrix} \qquad \mathbf{c} = \begin{bmatrix} 2 & 3 \end{bmatrix} \qquad d = 1$$

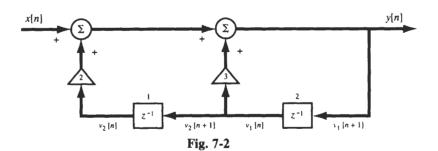
7.2. Redo Prob. 7.1 by choosing the outputs of unit-delay elements 2 and 1 as state variables  $v_1[n]$  and  $v_2[n]$ , respectively, and verify the relationships in Eqs. (7.10a) and (7.10b).

We redraw Fig. 7-1 with the new state variables as shown in Fig. 7-2. From Fig. 7-2 we have

$$v_1[n+1] = 3v_1[n] + 2v_2[n] + x[n]$$

$$v_2[n+1] = v_1[n]$$

$$y[n] = 3v_1[n] + 2v_2[n] + x[n]$$



In matrix form

$$\begin{bmatrix} v_1[n+1] \\ v_2[n+1] \end{bmatrix} = \begin{bmatrix} 3 & 2 \\ 1 & 0 \end{bmatrix} \begin{bmatrix} v_1[n] \\ v_2[n] \end{bmatrix} + \begin{bmatrix} 1 \\ 0 \end{bmatrix} x[n]$$
$$y[n] = \begin{bmatrix} 3 & 2 \end{bmatrix} \begin{bmatrix} v_1[n] \\ v_2[n] \end{bmatrix} + x[n] \tag{7.74a}$$

or

$$\mathbf{v}[n+1] = \mathbf{\hat{A}}\mathbf{v}[n] + \mathbf{\hat{b}}x[n]$$

$$y[n] = \mathbf{\hat{c}}\mathbf{v}[n] + \mathbf{\hat{d}}x[n]$$
(7.74b)

where

$$\mathbf{v}[n] = \begin{bmatrix} v_1[n] \\ v_2[n] \end{bmatrix} \qquad \hat{\mathbf{A}} = \begin{bmatrix} 3 & 2 \\ 1 & 0 \end{bmatrix} \qquad \hat{\mathbf{b}} = \begin{bmatrix} 1 \\ 0 \end{bmatrix} \qquad \hat{\mathbf{c}} = \begin{bmatrix} 3 & 2 \end{bmatrix} \qquad \hat{d} = 1$$

Note that  $v_1[n] = q_2[n]$  and  $v_2[n] = q_1[n]$ . Thus, we have

$$\mathbf{v}[n] = \begin{bmatrix} 0 & 1 \\ 1 & 0 \end{bmatrix} \mathbf{q}[n] = \mathbf{T}\mathbf{q}[n]$$

Now using the results from Prob. 7.1, we have

$$\mathbf{TAT}^{-1} = \begin{bmatrix} 0 & 1 \\ 1 & 0 \end{bmatrix} \begin{bmatrix} 0 & 1 \\ 2 & 3 \end{bmatrix} \begin{bmatrix} 0 & 1 \\ 1 & 0 \end{bmatrix}^{-1} = \begin{bmatrix} 0 & 1 \\ 1 & 0 \end{bmatrix} \begin{bmatrix} 0 & 1 \\ 2 & 3 \end{bmatrix} \begin{bmatrix} 0 & 1 \\ 1 & 0 \end{bmatrix} = \begin{bmatrix} 3 & 2 \\ 1 & 0 \end{bmatrix} = \hat{\mathbf{A}}$$

$$\mathbf{Tb} = \begin{bmatrix} 0 & 1 \\ 1 & 0 \end{bmatrix} \begin{bmatrix} 0 \\ 1 \end{bmatrix} = \begin{bmatrix} 1 \\ 0 \end{bmatrix} = \hat{\mathbf{b}}$$

$$\mathbf{cT}^{-1} = \begin{bmatrix} 2 & 3 \end{bmatrix} \begin{bmatrix} 0 & 1 \\ 1 & 0 \end{bmatrix} = \begin{bmatrix} 3 & 2 \end{bmatrix} = \hat{\mathbf{c}} \qquad d = 1 = \hat{d}$$

which are the relationships in Eqs. (7.10a) and (7.10b).

7.3. Consider the continuous-time LTI system shown in Fig. 7-3. Find a state space representation of the system.

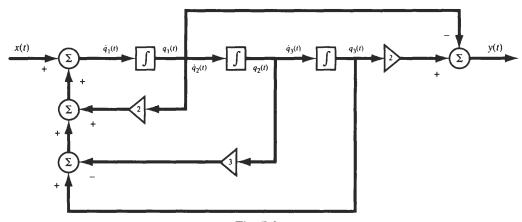


Fig. 7-3

We choose the outputs of integrators as the state variables  $q_1(t)$ ,  $q_2(t)$ , and  $q_3(t)$  as shown in Fig. 7-3. Then from Fig. 7-3 we obtain

$$\dot{q}_1(t) = 2q_1(t) - 3q_2(t) + q_3(t) + x(t)$$

$$\dot{q}_2(t) = q_1(t)$$

$$\dot{q}_3(t) = q_2(t)$$

$$y(t) = -q_1(t) + 2q_3(t)$$

In matrix form

$$\dot{\mathbf{q}}(t) = \begin{bmatrix} 2 & -3 & 1 \\ 1 & 0 & 0 \\ 0 & 1 & 0 \end{bmatrix} \mathbf{q}(t) + \begin{bmatrix} 1 \\ 0 \\ 0 \end{bmatrix} x(t)$$

$$y(t) = \begin{bmatrix} -1 & 0 & 2 \end{bmatrix} \mathbf{q}(t)$$
(7.75)

7.4. Consider the mechanical system shown in Fig. 7-4. It consists of a block with mass m connected to a wall by a spring. Let  $k_1$  be the spring constant and  $k_2$  be the viscous friction coefficient. Let the output y(t) be the displacement of the block and the input x(t) be the applied force. Find a state space representation of the system.

By Newton's law we have

$$m\ddot{y}(t) = -k_1 y(t) - k_2 \dot{y}(t) + x(t)$$
  
$$m\ddot{y}(t) + k_2 \dot{y}(t) + k_1 y(t) = x(t)$$

or

The potential energy and kinetic energy of a mass are stored in its position and velocity. Thus, we select the state variables  $q_1(t)$  and  $q_2(t)$  as

$$q_1(t) = y(t)$$
$$q_2(t) = \dot{y}(t)$$

Then we have

$$\dot{q}_1(t) = q_2(t)$$

$$\dot{q}_2(t) = -\frac{k_1}{m}q_1(t) - \frac{k_2}{m}q_2(t) + \frac{1}{m}x(t)$$

$$y(t) = q_1(t)$$

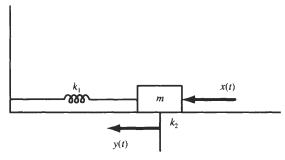


Fig. 7-4 Mechanical system.

In matrix form

$$\dot{\mathbf{q}}(t) = \begin{bmatrix} 0 & 1 \\ -\frac{k_1}{m} & -\frac{k_2}{m} \end{bmatrix} \mathbf{q}(t) + \begin{bmatrix} 0 \\ \frac{1}{m} \end{bmatrix} x(t)$$

$$y(t) = \begin{bmatrix} 1 & 0 \end{bmatrix} \mathbf{q}(t)$$
(7.76)

7.5. Consider the *RLC* circuit shown in Fig. 7-5. Let the output y(t) be the loop current. Find a state space representation of the circuit.

We choose the state variables  $q_1(t) = i_L(t)$  and  $q_2(t) = v_c(t)$ . Then by Kirchhoff's law we get

$$L\dot{q}_{1}(t) + Rq_{1}(t) + q_{2}(t) = x(t)$$
  
 $C\dot{q}_{2}(t) = q_{1}(t)$   
 $y(t) = q_{1}(t)$ 

Rearranging and writing in matrix form, we get

$$\dot{\mathbf{q}}(t) = \begin{bmatrix} -\frac{R}{L} & -\frac{1}{L} \\ \frac{1}{C} & 0 \end{bmatrix} \mathbf{q}(t) + \begin{bmatrix} \frac{1}{L} \\ 0 \end{bmatrix} x(t)$$

$$y(t) = \begin{bmatrix} 1 & 0 \end{bmatrix} \mathbf{q}(t)$$
(7.77)

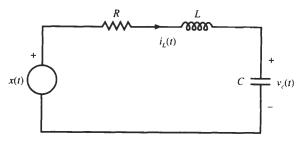


Fig. 7-5 RLC circuit.

**7.6.** Find a state space representation of the circuit shown in Fig. 7-6, assuming that the outputs are the currents flowing in  $R_1$  and  $R_2$ .

We choose the state variables  $q_1(t) = i_L(t)$  and  $q_2(t) = v_c(t)$ . There are two voltage sources and let  $x_1(t) = v_1(t)$  and  $x_2(t) = v_2(t)$ . Let  $y_1(t) = i_1(t)$  and  $y_2(t) = i_2(t)$ . Applying Kirchhoff's law to each loop, we obtain

$$L\dot{q}_1(t) + R_1q_1(t) + q_2(t) = x_1(t)$$

$$q_2(t) - [q_1(t) - C\dot{q}_2(t)]R_2 = x_2(t)$$

$$y_1(t) = q_1(t)$$

$$y_2(t) = \frac{1}{R_2}[q_2(t) - x_2(t)]$$

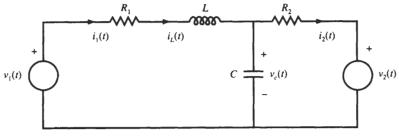


Fig. 7-6

Rearranging and writing in matrix form, we get

$$\dot{\mathbf{q}}(t) = \begin{bmatrix} -\frac{R_1}{L} & -\frac{1}{L} \\ \frac{1}{C} & -\frac{1}{R_2C} \end{bmatrix} \mathbf{q}(t) + \begin{bmatrix} \frac{1}{L} & 0 \\ 0 & \frac{1}{R_2C} \end{bmatrix} \mathbf{x}(t)$$

$$\mathbf{y}(t) = \begin{bmatrix} 1 & 0 \\ 0 & \frac{1}{R_2} \end{bmatrix} \mathbf{q}(t) + \begin{bmatrix} 0 & 0 \\ 0 & -\frac{1}{R_2} \end{bmatrix} \mathbf{x}(t)$$

$$\mathbf{q}(t) = \begin{bmatrix} q_1(t) \\ q_2(t) \end{bmatrix} \qquad \mathbf{x}(t) = \begin{bmatrix} x_1(t) \\ x_2(t) \end{bmatrix} \qquad \mathbf{y}(t) = \begin{bmatrix} y_1(t) \\ y_2(t) \end{bmatrix}$$
(7.78)

where

## STATE EQUATIONS OF DISCRETE-TIME LTI SYSTEMS DESCRIBED BY DIFFERENCE EQUATIONS

7.7. Find state equations of a discrete-time system described by

$$y[n] - \frac{3}{4}y[n-1] + \frac{1}{8}y[n-2] = x[n]$$
 (7.79)

Choose the state variables  $q_1[n]$  and  $q_2[n]$  as

$$q_1[n] = y[n-2] q_2[n] = y[n-1]$$
 (7.80)

Then from Eqs.(7.79) and (7.80) we have

$$q_{1}[n+1] = q_{2}[n]$$

$$q_{2}[n+1] = -\frac{1}{8}q_{1}[n] + \frac{3}{4}q_{2}[n] + x[n]$$

$$y[n] = -\frac{1}{8}q_{1}[n] + \frac{3}{4}q_{2}[n] + x[n]$$

In matrix form

$$\mathbf{q}[n+1] = \begin{bmatrix} 0 & 1 \\ -\frac{1}{8} & \frac{3}{4} \end{bmatrix} \mathbf{q}[n] + \begin{bmatrix} 0 \\ 1 \end{bmatrix} x[n]$$

$$y[n] = \begin{bmatrix} -\frac{1}{8} & \frac{3}{4} \end{bmatrix} \mathbf{q}[n] + x[n]$$
(7.81)

7.8. Find state equations of a discrete-time system described by

$$y[n] - \frac{3}{4}y[n-1] + \frac{1}{8}y[n-2] = x[n] + \frac{1}{2}x[n-1]$$
 (7.82)

Because of the existence of the term  $\frac{1}{2}x[n-1]$  on the right-hand side of Eq. (7.82), the selection of y[n-2] and y[n-1] as state variables will not yield the desired state equations of the system. Thus, in order to find suitable state variables we construct a simulation diagram of Eq. (7.82) using unit-delay elements, amplifiers, and adders. Taking the z-transforms of both sides of Eq. (7.82) and rearranging, we obtain

$$Y(z) = \frac{3}{4}z^{-1}Y(z) - \frac{1}{8}z^{-2}Y(z) + X(z) + \frac{1}{2}z^{-1}X(z)$$

from which (noting that  $z^{-k}$  corresponds to k unit time delays) the simulation diagram in Fig. 7-7 can be drawn. Choosing the outputs of unit-delay elements as state variables as shown in Fig. 7-7, we get

$$y[n] = q_1[n] + x[n]$$

$$q_1[n+1] = q_2[n] + \frac{3}{4}y[n] + \frac{1}{2}x[n]$$

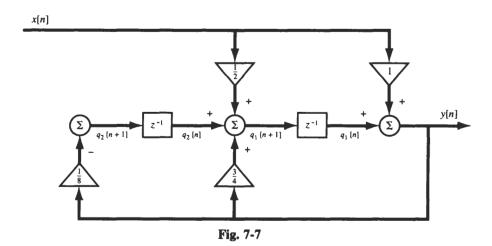
$$= \frac{3}{4}q_1[n] + q_2[n] + \frac{5}{4}x[n]$$

$$q_2[n+1] = -\frac{1}{8}y[n] = -\frac{1}{8}q_1[n] - \frac{1}{8}x[n]$$

In matrix form

$$\mathbf{q}[n+1] = \begin{bmatrix} \frac{3}{4} & 1\\ -\frac{1}{8} & 0 \end{bmatrix} \mathbf{q}[n] + \begin{bmatrix} \frac{5}{4}\\ -\frac{1}{8} \end{bmatrix} x[n]$$

$$y[n] = \begin{bmatrix} 1 & 0 \end{bmatrix} \mathbf{q}[n] + x[n]$$
(7.83)



7.9. Find state equations of a discrete-time LTI system with system function

$$H(z) = \frac{b_0 + b_1 z^{-1} + b_2 z^{-2}}{1 + a_1 z^{-1} + a_2 z^{-2}}$$
(7.84)

From the definition of the system function [Eq. (4.41)]

$$H(z) = \frac{Y(z)}{X(z)} = \frac{b_0 + b_1 z^{-1} + b_2 z^{-2}}{1 + a_1 z^{-1} + a_2 z^{-2}}$$

we have

$$(1 + a_1 z^{-1} + a_2 z^{-2})Y(z) = (b_0 + b_1 z^{-1} + b_2 z^{-2})X(z)$$

Rearranging the above equation, we get

$$Y(z) = -a_1 z^{-1} Y(z) - a_2 z^{-2} Y(z) + b_0 X(z) + b_1 z^{-1} X(z) + b_2 z^{-2} X(z)$$

from which the simulation diagram in Fig. 7-8 can be drawn. Choosing the outputs of unit-delay elements as state variables as shown in Fig. 7-8, we get

$$y[n] = q_1[n] + b_0 x[n]$$

$$q_1[n+1] = -a_1 y[n] + q_2[n] + b_1 x[n]$$

$$= -a_1 q_1[n] + q_2[n] + (b_1 - a_1 b_0) x[n]$$

$$q_2[n+1] = -a_2 y[n] + b_2 x[n]$$

$$= -a_2 q_1[n] + (b_2 - a_2 b_0) x[n]$$

In matrix form

$$\mathbf{q}[n+1] = \begin{bmatrix} -a_1 & 1 \\ -a_2 & 0 \end{bmatrix} \mathbf{q}[n] + \begin{bmatrix} b_1 - a_1 b_0 \\ b_2 - a_2 b_0 \end{bmatrix} x[n]$$

$$y[n] = \begin{bmatrix} 1 & 0 \end{bmatrix} \mathbf{q}[n] + b_0 x[n]$$
(7.85)

Note that in the simulation diagram in Fig. 7-8 the number of unit-delay elements is 2 (the order of the system) and is the minimum number required. Thus, Fig. 7-8 is known as the canonical simulation of the first form and Eq. (7.85) is known as the canonical state representation of the first form.

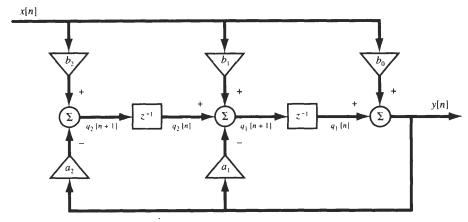


Fig. 7-8 Canonical simulation of the first form.

**7.10.** Redo Prob. 7.9 by expressing H(z) as

$$H(z) = H_1(z)H_2(z)$$

where

$$H_1(z) = \frac{1}{1 + a_1 z^{-1} + a_2 z^{-2}} \qquad H_2(z) = b_0 + b_1 z^{-1} + b_2 z^{-2}$$

Let

$$H_1(z) = \frac{W(z)}{X(z)} = \frac{1}{1 + a_1 z^{-1} + a_2 z^{-2}}$$
 (7.86)

$$H_2(z) = \frac{Y(z)}{W(z)} = b_0 + b_1 z^{-1} + b_2 z^{-2}$$
 (7.87)

Then we have

$$W(z) + a_1 z^{-1} W(z) + a_2 z^{-2} W(z) = X(z)$$
(7.88)

$$Y(z) = b_0 W(z) + b_1 z^{-1} W(z) + b_2 z^{-2} W(z)$$
(7.89)

Rearranging Eq. (7.88), we get

$$W(z) = -a_1 z^{-1} W(z) - a_2 z^{-2} W(z) + X(z)$$
(7.90)

From Eqs. (7.89) and (7.90) the simulation diagram in Fig. 7-9 can be drawn. Choosing the outputs of unit-delay elements as state variables as shown in Fig. 7-9, we have

$$v_{1}[n+1] = v_{2}[n]$$

$$v_{2}[n+1] = -a_{2}v_{1}[n] - a_{1}v_{2}[n] + x[n]$$

$$y[n] = b_{2}v_{1}[n] + b_{1}v_{2}[n] + b_{0}v_{2}[n+1]$$

$$= (b_{2} - b_{0}a_{2})v_{1}[n] + (b_{1} - b_{0}a_{1})v_{2}[n] + b_{0}x[n]$$

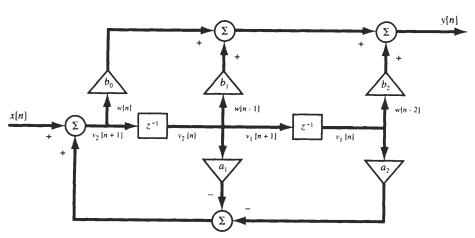


Fig. 7-9 Canonical simulation of the second form.

In matrix form

$$\mathbf{v}[n+1] = \begin{bmatrix} 0 & 1 \\ -a_2 & -a_1 \end{bmatrix} \mathbf{v}[n] + \begin{bmatrix} 0 \\ 1 \end{bmatrix} x[n]$$

$$y[n] = \begin{bmatrix} b_2 - b_0 a_2 & b_1 - b_0 a_1 \end{bmatrix} \mathbf{v}[n] + b_0 x[n]$$
(7.91)

The simulation in Fig. 7-9 is known as the canonical simulation of the second form, and Eq. (7.91) is known as the canonical state representation of the second form.

#### 7.11. Consider a discrete-time LTI system with system function

$$H(z) = \frac{z}{2z^2 - 3z + 1} \tag{7.92}$$

Find a state representation of the system.

Rewriting H(z) as

$$H(z) = \frac{z}{2z^2(1 - \frac{3}{2}z^{-1} + \frac{1}{2}z^{-2})} = \frac{\frac{1}{2}z^{-1}}{1 - \frac{3}{2}z^{-1} + \frac{1}{2}z^{-2}}$$
(7.93)

Comparing Eq. (7.93) with Eq. (7.84) in Prob. 7.9, we see that

$$a_1 = -\frac{3}{2}$$
  $a_2 = \frac{1}{2}$   $b_0 = 0$   $b_1 = \frac{1}{2}$   $b_2 = 0$ 

Substituting these values into Eq. (7.85) in Prob. 7.9, we get

$$\mathbf{q}[n+1] = \begin{bmatrix} \frac{3}{2} & 1\\ -\frac{1}{2} & 0 \end{bmatrix} \mathbf{q}[n] + \begin{bmatrix} \frac{1}{2}\\ 0 \end{bmatrix} x[n]$$

$$y[n] = \begin{bmatrix} 1 & 0 \end{bmatrix} \mathbf{q}[n]$$
(7.94)

## 7.12. Consider a discrete-time LTI system with system function

$$H(z) = \frac{z}{2z^2 - 3z + 1} = \frac{z}{2(z - 1)(z - \frac{1}{2})}$$
 (7.95)

Find a state representation of the system such that its system matrix A is diagonal.

First we expand H(z) in partial fractions as

$$H(z) = \frac{z}{2(z-1)(z-\frac{1}{2})} = \frac{z}{z-1} - \frac{z}{z-\frac{1}{2}}$$

$$= \frac{1}{1-z^{-1}} - \frac{1}{1-\frac{1}{2}z^{-1}} = H_1(z) + H_2(z)$$

$$H_1(z) = \frac{1}{1-z^{-1}} \qquad H_2(z) = \frac{-1}{1-\frac{1}{2}z^{-1}}$$

$$H_k(z) = \frac{\alpha_k}{1-p_k z^{-1}} = \frac{Y_k(z)}{X(z)}$$

$$(1-p_k z^{-1})Y_k(z) = \alpha_k X(z)$$

$$(7.96)$$

Let

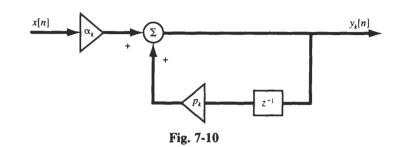
where

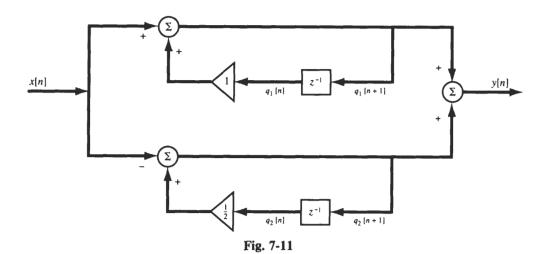
Then

or

 $Y_k(z) = p_k z^{-1} Y_k(z) + \alpha_k X(z)$ 

from which the simulation diagram in Fig. 7-10 can be drawn. Thus,  $H(z) = H_1(z) + H_2(z)$  can





be simulated by the diagram in Fig. 7-11 obtained by parallel connection of two systems. Choosing the outputs of unit-delay elements as state variables as shown in Fig. 7-11, we have

$$q_{1}[n+1] = q_{1}[n] + x[n]$$

$$q_{2}[n+1] = \frac{1}{2}q_{2}[n] - x[n]$$

$$y[n] = q_{1}[n+1] + q_{2}[n+1] = q_{1}[n] + \frac{1}{2}q_{2}[n]$$

In matrix form

$$\mathbf{q}[n+1] = \begin{bmatrix} 1 & 0 \\ 0 & \frac{1}{2} \end{bmatrix} \mathbf{q}[n] + \begin{bmatrix} 1 \\ -1 \end{bmatrix} x[n]$$

$$y[n] = \begin{bmatrix} 1 & \frac{1}{2} \end{bmatrix} \mathbf{q}[n] \tag{7.97}$$

Note that the system matrix A is a diagonal matrix whose diagonal elements consist of the poles of H(z).

7.13. Sketch a block diagram of a discrete-time system with the state representation

$$\mathbf{q}[n+1] = \begin{bmatrix} 0 & 1 \\ \frac{1}{2} & \frac{2}{3} \end{bmatrix} \mathbf{q}[n] + \begin{bmatrix} 0 \\ 1 \end{bmatrix} x[n]$$

$$y[n] = \begin{bmatrix} 3 & -2 \end{bmatrix} \mathbf{q}[n] \tag{7.98}$$

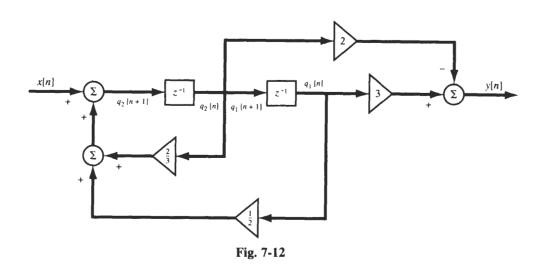
We rewrite Eq. (7.98) as

$$q_{1}[n+1] = q_{2}[n]$$

$$q_{2}[n+1] = \frac{1}{2}q_{1}[n] + \frac{2}{3}q_{2}[n] + x[n]$$

$$y[n] = 3q_{1}[n] - 2q_{2}[n]$$
(7.99)

from which we can draw the block diagram in Fig. 7-12.



# STATE EQUATIONS OF CONTINUOUS-TIME LTI SYSTEMS DESCRIBED BY DIFFERENTIAL EQUATIONS

7.14. Find state equations of a continuous-time LTI system described by

$$\ddot{y}(t) + 3\dot{y}(t) + 2y(t) = x(t) \tag{7.100}$$

Choose the state variables as

$$q_1(t) = y(t)$$
  
 $q_2(t) = \dot{y}(t)$  (7.101)

Then from Eqs. (7.100) and (7.101) we have

$$\dot{q}_1(t) = q_2(t)$$

$$\dot{q}_2(t) = -2q_1(t) - 3q_2(t) + x(t)$$

$$y(t) = q_1(t)$$

In matrix form

$$\dot{\mathbf{q}}(t) = \begin{bmatrix} 0 & 1 \\ -2 & -3 \end{bmatrix} \mathbf{q}(t) + \begin{bmatrix} 0 \\ 1 \end{bmatrix} x(t)$$

$$y(t) = \begin{bmatrix} 1 & 0 \end{bmatrix} \mathbf{q}(t)$$
(7.102)

#### 7.15. Find state equations of a continuous-time LTI system described by

$$\ddot{y}(t) + 3\dot{y}(t) + 2y(t) = 4\dot{x}(t) + x(t) \tag{7.103}$$

Because of the existence of the term  $4\dot{x}(t)$  on the right-hand side of Eq. (7.103), the selection of y(t) and  $\dot{y}(t)$  as state variables will not yield the desired state equations of the system. Thus, in order to find suitable state variables we construct a simulation diagram of Eq. (7.103) using integrators, amplifiers, and adders. Taking the Laplace transforms of both sides of Eq. (7.103), we obtain

$$s^{2}Y(s) + 3sY(s) + 2Y(s) = 4sX(s) + X(s)$$

Dividing both sides of the above expression by  $s^2$  and rearranging, we get

$$Y(s) = -3s^{-1}Y(s) - 2s^{-2}Y(s) + 4s^{-1}X(s) + s^{-2}X(s)$$

from which (noting that  $s^{-k}$  corresponds to integration of k times) the simulation diagram in Fig. 7-13 can be drawn. Choosing the outputs of integrators as state variables as shown in Fig. 7-13, we get

$$\dot{q}_1(t) = -3q_1(t) + q_2(t) + 4x(t)$$

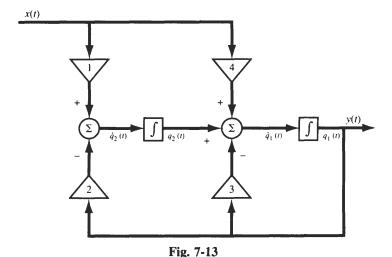
$$\dot{q}_2(t) = -2q_1(t) + x(t)$$

$$y(t) = q_1(t)$$

In matrix form

$$\dot{\mathbf{q}}(t) = \begin{bmatrix} -3 & 1 \\ -2 & 0 \end{bmatrix} + \begin{bmatrix} 4 \\ 1 \end{bmatrix} x(t)$$

$$y(t) = \begin{bmatrix} 1 & 0 \end{bmatrix} \mathbf{q}(t) \tag{7.104}$$



## 7.16. Find state equations of a continuous-time LTI system with system function

$$H(s) = \frac{b_0 s^3 + b_1 s^2 + b_2 s + b_3}{s^3 + a_1 s^2 + a_2 s + a_3}$$
 (7.105)

From the definition of the system function [Eq. (3.37)]

$$H(s) = \frac{Y(s)}{X(s)} = \frac{b_0 s^3 + b_1 s^2 + b_2 s + b_3}{s^3 + a_1 s^2 + a_2 s + a_3}$$

we have

$$(s^3 + a_1s^2 + a_2s + a_3)Y(s) = (b_0s^3 + b_1s^2 + b_2s + b_3)X(s)$$

Dividing both sides of the above expression by  $s^3$  and rearranging, we get

$$Y(s) = -a_1 s^{-1} Y(s) - a_2 s^{-2} Y(s) - a_3 s^{-3} Y(s)$$
  
+  $b_0 X(s) + b_1 s^{-1} X(s) + b_2 s^{-2} X(s) + b_3 s^{-3} X(s)$ 

from which (noting that  $s^{-k}$  corresponds to integration of k times) the simulation diagram in Fig. 7-14 can be drawn. Choosing the outputs of integrators as state variables as shown in Fig. 7-14, we get

$$y(t) = q_1(t) + b_0 x(t)$$

$$\dot{q}_1(t) = -a_1 y(t) + q_2(t) + b_1 x(t)$$

$$= -a_1 q_1(t) + q_2(t) + (b_1 - a_1 b_0) x(t)$$

$$\dot{q}_2(t) = -a_2 y(t) + q_3(t) + b_2 x(t)$$

$$= -a_2 q_1(t) + q_3(t) + (b_2 - a_2 b_0) x(t)$$

$$\dot{q}_3(t) = -a_3 y(t) + b_3 x(t)$$

$$= -a_3 q_1(t) + (b_3 - a_3 b_0) x(t)$$

In matrix form

$$\dot{\mathbf{q}}(t) = \begin{bmatrix} -a_1 & 1 & 0 \\ -a_2 & 0 & 1 \\ -a_3 & 0 & 0 \end{bmatrix} \mathbf{q}(t) + \begin{bmatrix} b_1 - a_1 b_0 \\ b_2 - a_2 b_0 \\ b_3 - a_3 b_0 \end{bmatrix} x(t)$$

$$y(t) = \begin{bmatrix} 1 & 0 & 0 \end{bmatrix} \mathbf{q}(t) + b_0 x(t) \tag{7.106}$$

As in the discrete-time case, the simulation of H(s) shown in Fig. 7-14 is known as the canonical simulation of the first form, and Eq. (7.106) is known as the canonical state representation of the first form.

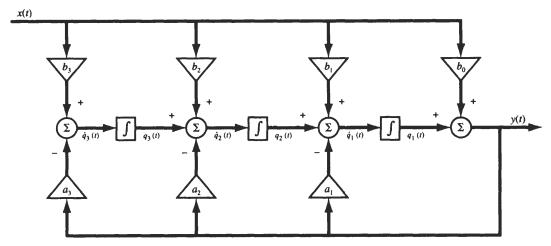


Fig. 7-14 Canonical simulation of the first form.

### **7.17.** Redo Prob. 7.16 by expressing H(s) as

where 
$$H(s) = H_1(s)H_2(s)$$

$$H_1(s) = \frac{1}{s^3 + a_1s^2 + a_2s + a_3}$$

$$H_2(s) = b_0s^3 + b_1s^2 + b_2s + b_3$$

Let

$$H_1(s) = \frac{W(s)}{X(s)} = \frac{1}{s^3 + a_1 s^2 + a_2 s + a_3}$$

$$H_2(s) = \frac{Y(s)}{W(s)} = b_0 s^3 + b_1 s^2 + b_2 s + b_3$$
(7.107)

Then we have

$$(s^3 + a_1 s^2 + a_2 s + a_3) W(s) = X(s)$$
$$Y(s) = (b_0 s^3 + b_1 s^2 + b_2 s + b_3) W(s)$$

Rearranging the above equations, we get

$$s^{3}W(s) = -a_{1}s^{2}W(s) - a_{2}sW(s) - a_{3}W(s) + X(s)$$
$$Y(s) = b_{0}s^{3}W(s) + b_{1}s^{2}W(s) + b_{2}sW(s) + b_{3}W(s)$$

from which, noting the relation shown in Fig. 7-15, the simulation diagram in Fig. 7-16 can be

$$\begin{array}{c|c}
\hline
s W(s) \\
\hline
\dot{w}(t)
\end{array}$$
Fig. 7-15

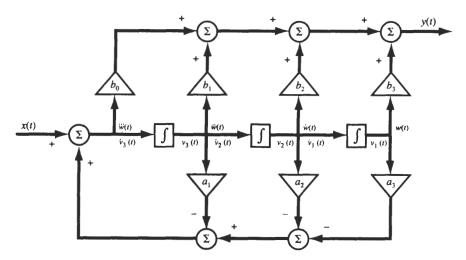


Fig. 7-16 Canonical simulation of the second form.

drawn. Choosing the outputs of integrators as state variables as shown in Fig. 7-16, we have

$$\dot{v}_{1}(t) = v_{2}(t)$$

$$\dot{v}_{2}(t) = v_{3}(t)$$

$$\dot{v}_{3}(t) = -a_{3}v_{1}(t) - a_{2}v_{2}(t) - a_{1}v_{3}(t) + x(t)$$

$$y(t) = b_{3}v_{1}(t) + b_{2}v_{2}(t) + b_{1}v_{3}(t) + b_{0}\dot{v}_{3}(t)$$

$$= (b_{3} - a_{3}b_{0})v_{1}(t) + (b_{2} - a_{2}b_{0})v_{2}(t)$$

$$+ (b_{1} - a_{1}b_{0})v_{3}(t) + b_{0}x(t)$$
(7.108)

In matrix form

$$\dot{\mathbf{v}}(t) = \begin{bmatrix} 0 & 1 & 0 \\ 0 & 0 & 1 \\ -a_3 & -a_2 & -a_1 \end{bmatrix} \mathbf{v}(t) + \begin{bmatrix} 0 \\ 0 \\ 1 \end{bmatrix} \mathbf{x}(t)$$

$$y(t) = \begin{bmatrix} b_3 - a_3 b_0 & b_2 - a_2 b_0 & b_1 - a_1 b_0 \end{bmatrix} \mathbf{v}(t) + b_0 \mathbf{x}(t)$$
(7.109)

As in the discrete-time case, the simulation of H(s) shown in Fig. 7-16 is known as the canonical simulation of the second form, and Eq. (7.109) is known as the canonical state representation of the second form.

#### 7.18. Consider a continuous-time LTI system with system function

$$H(s) = \frac{3s+7}{(s+1)(s+2)(s+5)} \tag{7.110}$$

Find a state representation of the system.

Rewrite H(s) as

$$H(s) = \frac{3s+7}{(s+1)(s+2)(s+5)} = \frac{3s+7}{s^3+8s^2+17s+10}$$
(7.111)

Comparing Eq. (7.111) with Eq. (7.105) in Prob. 7.16, we see that

$$a_1 = 8$$
  $a_2 = 17$   $a_3 = 10$   $b_0 = b_1 = 0$   $b_2 = 3$   $b_3 = 7$ 

Substituting these values into Eq. (7.106) in Prob. 7.16, we get

$$\dot{\mathbf{q}}(t) = \begin{bmatrix} -8 & 1 & 0 \\ -17 & 0 & 1 \\ -10 & 0 & 0 \end{bmatrix} \mathbf{q}(t) + \begin{bmatrix} 0 \\ 3 \\ 7 \end{bmatrix} x(t)$$

$$y(t) = \begin{bmatrix} 1 & 0 & 0 \end{bmatrix} \mathbf{q}(t)$$
(7.112)

#### 7.19. Consider a continuous-time LTI system with system function

$$H(s) = \frac{3s+7}{(s+1)(s+2)(s+5)} \tag{7.113}$$

Find a state representation of the system such that its system matrix A is diagonal.

First we expand H(s) in partial fractions as

$$H(s) = \frac{3s+7}{(s+1)(s+2)(s+5)} = \frac{1}{s+1} - \frac{\frac{1}{3}}{s+2} - \frac{\frac{2}{3}}{s+5}$$

$$= H_1(s) + H_2(s) + H_3(s)$$
where
$$H_1(s) = \frac{1}{s+1} \qquad H_2(s) = -\frac{\frac{1}{3}}{s+2} \qquad H_3(s) = -\frac{\frac{2}{3}}{s+5}$$
Let
$$H_k(s) = \frac{\alpha_k}{s-p_k} = \frac{Y_k(s)}{X(s)}$$

$$(7.114)$$
Then
$$(s-p_k)Y_k(s) = \alpha_k X(s)$$
or
$$Y_k(s) = p_k s^{-1} Y_k(s) + \alpha_k s^{-1} X(s)$$

from which the simulation diagram in Fig. 7-17 can be drawn. Thus,  $H(s) = H_1(s) + H_2(s) + H_3(s)$  can be simulated by the diagram in Fig. 7-18 obtained by parallel connection of three systems. Choosing the outputs of integrators as state variables as shown in Fig. 7-18, we get

$$\dot{q}_1(t) = -q_1(t) + x(t)$$

$$\dot{q}_2(t) = -2q_2(t) - \frac{1}{3}x(t)$$

$$\dot{q}_3(t) = -5q_3(t) - \frac{2}{3}x(t)$$

$$y(t) = q_1(t) + q_2(t) + q_3(t)$$

In matrix form

$$\dot{\mathbf{q}}(t) = \begin{bmatrix} -1 & 0 & 0 \\ 0 & -2 & 0 \\ 0 & 0 & -5 \end{bmatrix} \mathbf{q}(t) + \begin{bmatrix} 1 \\ -\frac{1}{3} \\ -\frac{2}{3} \end{bmatrix} x(t)$$

$$y(t) = \begin{bmatrix} 1 & 1 & 1 \end{bmatrix} \mathbf{q}(t)$$
(7.115)

Note that the system matrix A is a diagonal matrix whose diagonal elements consist of the poles of H(s).

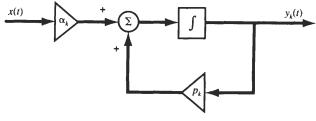
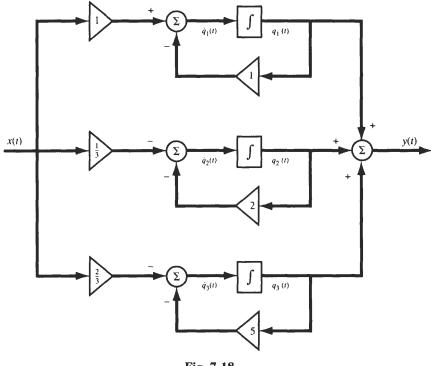


Fig. 7-17



## Fig. 7-18

## SOLUTIONS OF STATE EQUATIONS FOR DISCRETE-TIME LTI SYSTEMS

#### **7.20.** Find $A^n$ for

$$\mathbf{A} = \begin{bmatrix} 0 & 1 \\ -\frac{1}{8} & \frac{3}{4} \end{bmatrix}$$

by the Cayley-Hamilton theorem method.

First, we find the characteristic polynomial  $c(\lambda)$  of A.

$$c(\lambda) = |\lambda \mathbf{I} - \mathbf{A}| = \begin{vmatrix} \lambda & -1 \\ \frac{1}{8} & \lambda - \frac{3}{4} \end{vmatrix}$$
$$= \lambda^2 - \frac{3}{4}\lambda + \frac{1}{8} = (\lambda - \frac{1}{2})(\lambda - \frac{1}{4})$$

Thus, the eigenvalues of A are  $\lambda_1 = \frac{1}{2}$  and  $\lambda_2 = \frac{1}{4}$ . Hence, by Eqs. (7.27) and (7.28) we have

$$\mathbf{A}^{n} = b_{0}\mathbf{I} + b_{1}\mathbf{A} = \begin{bmatrix} b_{0} & b_{1} \\ -\frac{1}{8}b_{1} & b_{0} + \frac{3}{4}b_{1} \end{bmatrix}$$

and  $b_0$  and  $b_1$  are the solutions of

$$b_0 + b_1 \left(\frac{1}{2}\right) = \left(\frac{1}{2}\right)^n$$

$$b_0 + b_1\left(\frac{1}{4}\right) = \left(\frac{1}{4}\right)^n$$

from which we get

$$b_0 = -\left(\frac{1}{2}\right)^n + 2\left(\frac{1}{4}\right)^n$$
  $b_1 = 4\left(\frac{1}{2}\right)^n - 4\left(\frac{1}{4}\right)^n$ 

Hence,

$$\mathbf{A}^{n} = \begin{bmatrix} -\left(\frac{1}{2}\right)^{n} + 2\left(\frac{1}{4}\right)^{n} & 4\left(\frac{1}{2}\right)^{n} - 4\left(\frac{1}{4}\right)^{n} \\ -\frac{1}{2}\left(\frac{1}{2}\right)^{n} + \frac{1}{2}\left(\frac{1}{4}\right)^{n} & 2\left(\frac{1}{2}\right)^{n} - \left(\frac{1}{4}\right)^{n} \end{bmatrix}$$
$$= \left(\frac{1}{2}\right)^{n} \begin{bmatrix} -1 & 4 \\ -\frac{1}{2} & 2 \end{bmatrix} + \left(\frac{1}{4}\right)^{n} \begin{bmatrix} 2 & -4 \\ \frac{1}{2} & -1 \end{bmatrix}$$

#### 7.21. Repeat Prob. 7.20 using the diagonalization method.

Let x be an eigenvector of A associated with  $\lambda$ . Then

$$[\lambda \mathbf{I} - \mathbf{A}]\mathbf{x} = 0$$

For  $\lambda = \lambda_1 = \frac{1}{2}$  we have

$$\begin{bmatrix} \frac{1}{2} & -1 \\ \frac{1}{8} & -\frac{1}{4} \end{bmatrix} \begin{bmatrix} x_1 \\ x_2 \end{bmatrix} = \begin{bmatrix} 0 \\ 0 \end{bmatrix}$$

The solutions of this system are given by  $x_1 = 2x_2$ . Thus, the eigenvectors associated with  $\lambda_1$  are those vectors of the form

$$\mathbf{x}_1 = \alpha \begin{bmatrix} 2 \\ 1 \end{bmatrix} \qquad \alpha \neq 0$$

For  $\lambda = \lambda_2 = \frac{1}{4}$  we have

$$\begin{bmatrix} \frac{1}{4} & -1 \\ \frac{1}{8} & -\frac{1}{2} \end{bmatrix} \begin{bmatrix} x_1 \\ x_2 \end{bmatrix} = \begin{bmatrix} 0 \\ 0 \end{bmatrix}$$

The solutions of this system are given by  $x_1 = 4x_2$ . Thus, the eigenvectors associated with  $\lambda_2$  are those vectors of the form

$$\mathbf{x}_2 = \boldsymbol{\beta} \begin{bmatrix} 4 \\ 1 \end{bmatrix} \qquad \boldsymbol{\beta} \neq 0$$

Let  $\alpha = \beta = 1$  in the above expressions and let

$$\mathbf{P} = \begin{bmatrix} \mathbf{x}_1 & \mathbf{x}_2 \end{bmatrix} = \begin{bmatrix} 2 & 4 \\ 1 & 1 \end{bmatrix}$$

$$\mathbf{P}^{-1} = -\frac{1}{2} \begin{bmatrix} 1 & -4 \\ -1 & 2 \end{bmatrix} = \begin{bmatrix} -\frac{1}{2} & 2 \\ \frac{1}{2} & -1 \end{bmatrix}$$

Then

and by Eq. (7.29) we obtain

$$\mathbf{A}^{n} = \mathbf{P}\Lambda^{n}\mathbf{P}^{-1} = \mathbf{P} \begin{bmatrix} \left(\frac{1}{2}\right)^{n} & 0\\ 0 & \left(\frac{1}{4}\right)^{n} \end{bmatrix} \mathbf{P}^{-1} = \begin{bmatrix} 2 & 4\\ 1 & 1 \end{bmatrix} \begin{bmatrix} \left(\frac{1}{2}\right)^{n} & 0\\ 0 & \left(\frac{1}{4}\right)^{n} \end{bmatrix} \begin{bmatrix} -\frac{1}{2} & 2\\ \frac{1}{2} & -1 \end{bmatrix}$$

$$= \begin{bmatrix} -\left(\frac{1}{2}\right)^{n} + 2\left(\frac{1}{4}\right)^{n} & 4\left(\frac{1}{2}\right)^{n} - 4\left(\frac{1}{4}\right)^{n}\\ -\frac{1}{2}\left(\frac{1}{2}\right)^{n} + \frac{1}{2}\left(\frac{1}{4}\right)^{n} & 2\left(\frac{1}{2}\right)^{n} - \left(\frac{1}{4}\right)^{n} \end{bmatrix}$$

$$= \left(\frac{1}{2}\right)^{n} \begin{bmatrix} -1 & 4\\ -\frac{1}{2} & 2 \end{bmatrix} + \left(\frac{1}{4}\right)^{n} \begin{bmatrix} 2 & -4\\ \frac{1}{2} & -1 \end{bmatrix}$$

**7.22.** Repeat Prob. 7.20 using the spectral decomposition method.

Since all eigenvalues of A are distinct, by Eq. (7.33) we have

$$\mathbf{E}_{1} = \frac{1}{\lambda_{1} - \lambda_{2}} (\mathbf{A} - \lambda_{2} \mathbf{I}) = \frac{1}{\frac{1}{2} - \frac{1}{4}} (\mathbf{A} - \frac{1}{4} \mathbf{I}) = 4 \begin{bmatrix} -\frac{1}{4} & 1\\ -\frac{1}{8} & \frac{1}{2} \end{bmatrix} = \begin{bmatrix} -1 & 4\\ -\frac{1}{2} & 2 \end{bmatrix}$$

$$\mathbf{E}_{2} = \frac{1}{\lambda_{2} - \lambda_{1}} (\mathbf{A} - \lambda_{1} \mathbf{I}) = \frac{1}{\frac{1}{4} - \frac{1}{2}} (\mathbf{A} - \frac{1}{2} \mathbf{I}) = -4 \begin{bmatrix} -\frac{1}{2} & 1\\ -\frac{1}{8} & \frac{1}{4} \end{bmatrix} = \begin{bmatrix} 2 & -4\\ \frac{1}{2} & -1 \end{bmatrix}$$

Then, by Eq. (7.34) we obtain

$$\mathbf{A}^{n} = \left(\frac{1}{2}\right)^{n} \mathbf{E}_{1} + \left(\frac{1}{4}\right)^{n} \mathbf{E}_{2} = \left(\frac{1}{2}\right)^{n} \begin{bmatrix} -1 & 4\\ -\frac{1}{2} & 2 \end{bmatrix} + \left(\frac{1}{4}\right)^{n} \begin{bmatrix} 2 & -4\\ \frac{1}{2} & -1 \end{bmatrix}$$
$$= \begin{bmatrix} -\left(\frac{1}{2}\right)^{n} + 2\left(\frac{1}{4}\right)^{n} & 4\left(\frac{1}{2}\right)^{n} - 4\left(\frac{1}{4}\right)^{n}\\ -\frac{1}{2}\left(\frac{1}{2}\right)^{n} + \frac{1}{2}\left(\frac{1}{4}\right)^{n} & 2\left(\frac{1}{2}\right)^{n} - \left(\frac{1}{4}\right)^{n} \end{bmatrix}$$

**7.23.** Repeat Prob. 7.20 using the z-transform method.

First, we must find  $(z\mathbf{I} - \mathbf{A})^{-1}$ .

$$(z\mathbf{I} - \mathbf{A})^{-1} = \begin{bmatrix} z & -1\\ \frac{1}{8} & z - \frac{3}{4} \end{bmatrix}^{-1} = \frac{1}{(z - \frac{1}{2})(z - \frac{1}{4})} \begin{bmatrix} z - \frac{3}{4} & 1\\ -\frac{1}{8} & z \end{bmatrix}$$

$$= \begin{bmatrix} \frac{z - \frac{3}{4}}{(z - \frac{1}{2})(z - \frac{1}{4})} & \frac{1}{(z - \frac{1}{2})(z - \frac{1}{4})} \\ -\frac{1}{8} & z \end{bmatrix}$$

$$= \begin{bmatrix} \frac{-\frac{1}{8}}{(z - \frac{1}{2})(z - \frac{1}{4})} & \frac{z}{(z - \frac{1}{2})(z - \frac{1}{4})} \end{bmatrix}$$

$$= \begin{bmatrix} -\frac{1}{z - \frac{1}{2}} + 2\frac{1}{z - \frac{1}{4}} & 4\frac{1}{z - \frac{1}{2}} - 4\frac{1}{z - \frac{1}{4}} \\ -\frac{1}{2}\frac{1}{z - \frac{1}{2}} + \frac{1}{2}\frac{1}{z - \frac{1}{4}} & 2\frac{1}{z - \frac{1}{2}} - \frac{1}{z - \frac{1}{4}} \end{bmatrix}$$

Then by Eq. (7.35) we obtain

$$\mathbf{A}^{n} = 3_{I}^{-1} \left\{ \left( z \mathbf{I} - \mathbf{A} \right)^{-1} z \right\}$$

$$= 3_{I}^{-1} \begin{bmatrix} -\frac{z}{z - \frac{1}{2}} + 2\frac{z}{z - \frac{1}{4}} & 4\frac{z}{z - \frac{1}{2}} - 4\frac{z}{z - \frac{1}{4}} \\ -\frac{1}{2} \frac{z}{z - \frac{1}{2}} + \frac{1}{2} \frac{z}{z - \frac{1}{4}} & 2\frac{z}{z - \frac{1}{2}} - \frac{z}{z - \frac{1}{4}} \end{bmatrix}$$

$$= \begin{bmatrix} -\left(\frac{1}{2}\right)^{n} + 2\left(\frac{1}{4}\right)^{n} & 4\left(\frac{1}{2}\right)^{n} - 4\left(\frac{1}{4}\right)^{n} \\ -\frac{1}{2}\left(\frac{1}{2}\right)^{n} + \frac{1}{2}\left(\frac{1}{4}\right)^{n} & 2\left(\frac{1}{2}\right)^{n} - \left(\frac{1}{4}\right)^{n} \end{bmatrix}$$

$$= \left(\frac{1}{2}\right)^{n} \begin{bmatrix} -1 & 4 \\ -\frac{1}{2} & 2 \end{bmatrix} + \left(\frac{1}{4}\right)^{n} \begin{bmatrix} 2 & -4 \\ \frac{1}{2} & -1 \end{bmatrix}$$

From the above results we note that when the eigenvalues of A are all distinct, the spectral decomposition method is computationally the most efficient method of evaluating  $A^n$ .

#### 7.24. Find $A^n$ for

$$\mathbf{A} = \begin{bmatrix} 0 & 1 \\ -\frac{1}{3} & \frac{4}{3} \end{bmatrix}$$

The characteristic polynomial  $c(\lambda)$  of A is

$$c(\lambda) = |\lambda \mathbf{I} - \mathbf{A}| = \begin{vmatrix} \lambda & -1 \\ \frac{1}{3} & \lambda - \frac{4}{3} \end{vmatrix}$$
$$= \lambda^2 - \frac{4}{3}\lambda + \frac{1}{3} = (\lambda - 1)(\lambda - \frac{1}{3})$$

Thus, the eigenvalues of A are  $\lambda_1 = 1$  and  $\lambda_2 = \frac{1}{3}$ , and by Eq. (7.33) we have

$$\mathbf{E}_{1} = \frac{1}{\lambda_{1} - \lambda_{2}} (\mathbf{A} - \lambda_{2} \mathbf{I}) = \frac{1}{1 - \frac{1}{3}} (\mathbf{A} - \frac{1}{3} \mathbf{I}) = \frac{3}{2} \begin{bmatrix} -\frac{1}{3} & 1\\ -\frac{1}{3} & 1 \end{bmatrix} = \begin{bmatrix} -\frac{1}{2} & \frac{3}{2}\\ -\frac{1}{2} & \frac{3}{2} \end{bmatrix}$$

$$\mathbf{E}_{2} = \frac{1}{\lambda_{2} - \lambda_{1}} (\mathbf{A} - \lambda_{1} \mathbf{I}) = \frac{1}{\frac{1}{3} - 1} (\mathbf{A} - \mathbf{I}) = -\frac{3}{2} \begin{bmatrix} -1 & 1\\ -\frac{1}{3} & \frac{1}{3} \end{bmatrix} = \begin{bmatrix} \frac{3}{2} & -\frac{3}{2}\\ \frac{1}{2} & -\frac{1}{2} \end{bmatrix}$$

Thus, by Eq. (7.34) we obtain

$$\mathbf{A}^{n} = (1)^{n} \mathbf{E}_{1} + \left(\frac{1}{3}\right)^{n} \mathbf{E}_{2} = \begin{bmatrix} -\frac{1}{2} & \frac{3}{2} \\ -\frac{1}{2} & \frac{3}{2} \end{bmatrix} + \left(\frac{1}{3}\right)^{n} \begin{bmatrix} \frac{3}{2} & -\frac{3}{2} \\ \frac{1}{2} & -\frac{1}{2} \end{bmatrix}$$
$$= \begin{bmatrix} -\frac{1}{2} + \frac{3}{2} \left(\frac{1}{3}\right)^{n} & \frac{3}{2} - \frac{3}{2} \left(\frac{1}{3}\right)^{n} \\ -\frac{1}{2} + \frac{1}{2} \left(\frac{1}{3}\right)^{n} & \frac{3}{2} - \frac{1}{2} \left(\frac{1}{3}\right)^{n} \end{bmatrix}$$

#### 7.25. Find $A^n$ for

$$\mathbf{A} = \begin{bmatrix} 2 & 1 \\ 0 & 2 \end{bmatrix}$$

The characteristic polynomial  $c(\lambda)$  of A is

$$c(\lambda) = |\lambda \mathbf{I} - \mathbf{A}| = \begin{vmatrix} \lambda - 2 & 1 \\ 0 & \lambda - 2 \end{vmatrix} = (\lambda - 2)^2$$

Thus, the eigenvalues of A are  $\lambda_1 = \lambda_2 = 2$ . We use the Cayley-Hamilton theorem to evaluate A<sup>n</sup>. By Eq. (7.27) we have

$$\mathbf{A}^{n} = b_{0}\mathbf{I} + b_{1}\mathbf{A} = \begin{bmatrix} b_{0} + 2b_{1} & b_{1} \\ 0 & b_{0} + 2b_{1} \end{bmatrix}$$

where  $b_0$  and  $b_1$  are determined by setting  $\lambda = 2$  in the following equations [App. A, Eqs. (A.59) and (A.60)]:

$$b_0 + b_1 \lambda = \lambda^n$$
$$b_1 = n\lambda^{n-1}$$

Thus,

$$b_0 + 2b_1 = 2^n$$
$$b_1 = n2^{n-1}$$

from which we get

 $b_0 = (1 - n)2^n \qquad b_1 = n2^{n-1}$  $\mathbf{A}^n = \begin{bmatrix} 2^n & n2^{n-1} \\ 0 & 2^n \end{bmatrix}$ 

and

7.26. Consider the matrix A in Prob. 7.25. Let A be decomposed as

$$\mathbf{A} = \begin{bmatrix} 2 & 1 \\ 0 & 2 \end{bmatrix} = \begin{bmatrix} 2 & 0 \\ 0 & 2 \end{bmatrix} + \begin{bmatrix} 0 & 1 \\ 0 & 0 \end{bmatrix} = \mathbf{D} + \mathbf{N}$$

$$\mathbf{D} = \begin{bmatrix} 2 & 0 \\ 0 & 2 \end{bmatrix} \quad \text{and} \quad \mathbf{N} = \begin{bmatrix} 0 & 1 \\ 0 & 0 \end{bmatrix}$$

where

- (a) Show that  $N^2 = 0$ .
- (b) Show that **D** and **N** commute, that is, DN = ND.
- (c) Using the results from parts (a) and (b), find  $A^n$ .
- (a) By simple multiplication we see that

$$\mathbf{N}^2 = \begin{bmatrix} 0 & 1 \\ 0 & 0 \end{bmatrix} \begin{bmatrix} 0 & 1 \\ 0 & 0 \end{bmatrix} = \begin{bmatrix} 0 & 0 \\ 0 & 0 \end{bmatrix} = \mathbf{0}$$

(b) Since the diagonal matrix **D** can be expressed as 21, we have

$$DN = 2IN = 2N = 2NI = N(2I) = ND$$

that is, D and N commute.

(c) Using the binomial expansion and the result from part (b), we can write

$$(\mathbf{D} + \mathbf{N})^n = \mathbf{D}^n + n\mathbf{D}^{n-1}\mathbf{N} + \frac{n(n-1)}{2!}\mathbf{D}^{n-2}\mathbf{N}^2 + \cdots + \mathbf{N}^n$$

Since  $N^2 = 0$ , then  $N^k = 0$  for  $k \ge 2$ , and we have

$$\mathbf{A}^n = (\mathbf{D} + \mathbf{N})^n = \mathbf{D}^n + n\mathbf{D}^{n-1}\mathbf{N}$$

Thus [see App. A, Eq. (A.43)],

$$\mathbf{A}^{n} = \begin{bmatrix} 2 & 0 \\ 0 & 2 \end{bmatrix}^{n} + n \begin{bmatrix} 2 & 0 \\ 0 & 2 \end{bmatrix}^{n-1} \begin{bmatrix} 0 & 1 \\ 0 & 0 \end{bmatrix}$$

$$= \begin{bmatrix} 2^{n} & 0 \\ 0 & 2^{n} \end{bmatrix} + n \begin{bmatrix} 2^{n-1} & 0 \\ 0 & 2^{n-1} \end{bmatrix} \begin{bmatrix} 0 & 1 \\ 0 & 0 \end{bmatrix}$$

$$= \begin{bmatrix} 2^{n} & 0 \\ 0 & 2^{n} \end{bmatrix} + n \begin{bmatrix} 0 & 2^{n-1} \\ 0 & 0 \end{bmatrix} = \begin{bmatrix} 2^{n} & n2^{n-1} \\ 0 & 2^{n} \end{bmatrix}$$

which is the same result obtained in Prob. 7.25.

Note that a square matrix N is called nilpotent of index r if  $N^{r-1} \neq 0$  and  $N^r = 0$ .

7.27. The minimal polynomial  $m(\lambda)$  of A is the polynomial of lowest order having 1 as its leading coefficient such that m(A) = 0. Consider the matrix

$$\mathbf{A} = \begin{bmatrix} 2 & 0 & 0 \\ 0 & -2 & 1 \\ 0 & 4 & 1 \end{bmatrix}$$

- (a) Find the minimal polynomial  $m(\lambda)$  of A.
- (b) Using the result from part (a), find  $A^n$ .
- (a) The characteristic polynomial  $c(\lambda)$  of A is

$$c(\lambda) = |\lambda \mathbf{I} - \mathbf{A}| = \begin{vmatrix} \lambda - 2 & 0 & 0 \\ 0 & \lambda + 2 & -1 \\ 0 & -4 & \lambda - 1 \end{vmatrix} = (\lambda + 3)(\lambda - 2)^2$$

Thus, the eigenvalues of A are  $\lambda_1 = -3$  and  $\lambda_2 = \lambda_3 = 2$ . Consider

$$m(\lambda) = (\lambda + 3)(\lambda - 2) = \lambda^2 + \lambda - 6$$

Now

$$m(\mathbf{A}) = \mathbf{A}^2 + \mathbf{A} - 6\mathbf{I} = \begin{bmatrix} 2 & 0 & 0 \\ 0 & -2 & 1 \\ 0 & 4 & 1 \end{bmatrix}^2 + \begin{bmatrix} 2 & 0 & 0 \\ 0 & -2 & 1 \\ 0 & 4 & 1 \end{bmatrix} - 6 \begin{bmatrix} 1 & 0 & 0 \\ 0 & 1 & 0 \\ 0 & 0 & 1 \end{bmatrix}$$
$$= \begin{bmatrix} 4 & 0 & 0 \\ 0 & 8 & -1 \\ 0 & -4 & 5 \end{bmatrix} + \begin{bmatrix} 2 & 0 & 0 \\ 0 & -2 & 1 \\ 0 & 4 & 1 \end{bmatrix} - \begin{bmatrix} 6 & 0 & 0 \\ 0 & 6 & 0 \\ 0 & 0 & 6 \end{bmatrix} = \begin{bmatrix} 0 & 0 & 0 \\ 0 & 0 & 0 \\ 0 & 0 & 0 \end{bmatrix} = \mathbf{0}$$

Thus, the minimal polynomial of A is

$$m(\lambda) = (\lambda + 3)(\lambda - 2) = \lambda^2 + \lambda - 6$$

(b) From the result from part (a) we see that  $A^n$  can be expressed as a linear combination of I and A only, even though the order of A is 3. Thus, similar to the result from the

Cayley-Hamilton theorem, we have

$$\mathbf{A}^{n} = b_{0}\mathbf{I} + b_{1}\mathbf{A} = \begin{bmatrix} b_{0} & b_{1} \\ -\frac{1}{8}b_{1} & b_{0} + \frac{3}{4}b_{1} \end{bmatrix}$$

where  $b_0$  and  $b_1$  are determined by setting  $\lambda = -3$  and  $\lambda = 2$  in the equation

$$b_0 + b_1 \lambda = \lambda^n$$

Thus,

$$b_0 - 3b_1 = (-3)^n$$
$$b_0 + 2b_1 = 2^n$$

from which we get

$$b_0 = \frac{2}{5}(-3)^n + \frac{3}{5}(2)^n$$
  $b_1 = -\frac{1}{5}(-3)^n + \frac{1}{5}(2)^n$ 

and

$$\mathbf{A}^{n} = \begin{bmatrix} (2)^{n} & 0 & 0 \\ 0 & \frac{4}{5}(-3)^{n} + \frac{1}{5}(2)^{n} & -\frac{1}{5}(-3)^{n} + \frac{1}{5}(2)^{n} \\ 0 & -\frac{4}{5}(-3)^{n} + \frac{4}{5}(2)^{n} & \frac{1}{5}(-3)^{n} + \frac{4}{5}(2)^{n} \end{bmatrix}$$

$$= (-3)^{n} \begin{bmatrix} 0 & 0 & 0 \\ 0 & \frac{4}{5} & -\frac{1}{5} \\ 0 & -\frac{4}{5} & \frac{1}{5} \end{bmatrix} + (2)^{n} \begin{bmatrix} 1 & 0 & 0 \\ 0 & \frac{1}{5} & \frac{1}{5} \\ 0 & \frac{4}{5} & \frac{4}{5} \end{bmatrix}$$

7.28. Using the spectral decomposition method, evaluate  $A^n$  for matrix A in Prob. 7.27.

Since the minimal polynomial of A is

$$m(\lambda) = (\lambda + 3)(\lambda - 2) = (\lambda - \lambda_1)(\lambda - \lambda_2)$$

which contains only simple factors, we can apply the spectral decomposition method to evaluate  $A^n$ . Thus, by Eq. (7.33) we have

$$\mathbf{E}_{1} = \frac{1}{\lambda_{1} - \lambda_{2}} (\mathbf{A} - \lambda_{2} \mathbf{I}) = \frac{1}{-3 - 2} (\mathbf{A} - 2\mathbf{I})$$

$$= -\frac{1}{5} \begin{bmatrix} 0 & 0 & 0 \\ 0 & -4 & 1 \\ 0 & 4 & -1 \end{bmatrix} = \begin{bmatrix} 0 & 0 & 0 \\ 0 & \frac{4}{5} & -\frac{1}{5} \\ 0 & -\frac{4}{5} & \frac{1}{5} \end{bmatrix}$$

$$\mathbf{E}_{2} = \frac{1}{\lambda_{2} - \lambda_{1}} (\mathbf{A} - \lambda_{1} \mathbf{I}) = \frac{1}{2 - (-3)} (\mathbf{A} + 3\mathbf{I})$$

$$= \frac{1}{5} \begin{bmatrix} 5 & 0 & 0 \\ 0 & 1 & 1 \\ 0 & 4 & 4 \end{bmatrix} = \begin{bmatrix} 1 & 0 & 0 \\ 0 & \frac{1}{5} & \frac{1}{5} \\ 0 & \frac{4}{5} & \frac{4}{5} \end{bmatrix}$$

Thus, by Eq. (7.34) we get

$$\mathbf{A}^{n} = (-3)^{n} \mathbf{E}_{1} + (2)^{n} \mathbf{E}_{2}$$

$$= (-3)^{n} \begin{bmatrix} 0 & 0 & 0 \\ 0 & \frac{4}{5} & -\frac{1}{5} \\ 0 & -\frac{4}{5} & \frac{1}{5} \end{bmatrix} + (2)^{n} \begin{bmatrix} 1 & 0 & 0 \\ 0 & \frac{1}{5} & \frac{1}{5} \\ 0 & \frac{4}{5} & \frac{4}{5} \end{bmatrix}$$

$$= \begin{bmatrix} (2)^{n} & 0 & 0 \\ 0 & \frac{4}{5}(-3)^{n} + \frac{1}{5}(2)^{n} & -\frac{1}{5}(-3)^{n} + \frac{1}{5}(2)^{n} \\ 0 & -\frac{4}{5}(-3)^{n} + \frac{4}{5}(2)^{n} & \frac{1}{5}(-3)^{n} + \frac{4}{5}(2)^{n} \end{bmatrix}$$

which is the same result obtained in Prob. 7.27(b).

- **7.29.** Consider the discrete-time system in Prob. 7.7. Assume that the system is initially relaxed.
  - (a) Using the state space representation, find the unit step response of the system.
  - (b) Find the system function H(z).
  - (a) From the result from Prob. 7.7 we have

$$\mathbf{q}[n+1] = \mathbf{A}\mathbf{q}[n] + \mathbf{b}x[n]$$

$$y[n] = \mathbf{c}\mathbf{q}[n] + dx[n]$$
where  $\mathbf{A} = \begin{bmatrix} 0 & 1 \\ -\frac{1}{8} & \frac{3}{4} \end{bmatrix}$   $\mathbf{b} = \begin{bmatrix} 0 \\ 1 \end{bmatrix}$   $\mathbf{c} = \begin{bmatrix} -\frac{1}{8} & \frac{3}{4} \end{bmatrix}$   $d = 1$ 

Setting  $\mathbf{q}[0] = \mathbf{0}$  and x[n] = u[n] in Eq. (7.25), the unit step response s[n] is given by

$$s[n] = \sum_{k=0}^{n-1} \mathbf{c} \mathbf{A}^{n-1-k} \mathbf{b} u[k] + du[n]$$
 (7.116)

Now, from Prob. 7.20 we have

$$\mathbf{A}^{n} = \left(\frac{1}{2}\right)^{n} \begin{bmatrix} -1 & 4 \\ -\frac{1}{2} & 2 \end{bmatrix} + \left(\frac{1}{4}\right)^{n} \begin{bmatrix} 2 & -4 \\ \frac{1}{2} & -1 \end{bmatrix}$$
and 
$$\mathbf{c}\mathbf{A}^{n-1-k}\mathbf{b} = \begin{bmatrix} -\frac{1}{8} & \frac{3}{4} \end{bmatrix} \left\{ \left(\frac{1}{2}\right)^{n-1-k} \begin{bmatrix} -1 & 4 \\ -\frac{1}{2} & 2 \end{bmatrix} + \left(\frac{1}{4}\right)^{n-1-k} \begin{bmatrix} 2 & -4 \\ \frac{1}{2} & -1 \end{bmatrix} \right\} \begin{bmatrix} 0 \\ 1 \end{bmatrix}$$

$$= \left(\frac{1}{2}\right)^{n-1-k} \begin{bmatrix} -\frac{1}{8} & \frac{3}{4} \end{bmatrix} \begin{bmatrix} -1 & 4 \\ -\frac{1}{2} & 2 \end{bmatrix} \begin{bmatrix} 0 \\ 1 \end{bmatrix}$$

$$+ \left(\frac{1}{4}\right)^{n-1-k} \begin{bmatrix} -\frac{1}{8} & \frac{3}{4} \end{bmatrix} \begin{bmatrix} 2 & -4 \\ \frac{1}{2} & -1 \end{bmatrix} \begin{bmatrix} 0 \\ 1 \end{bmatrix}$$

$$= \left(\frac{1}{2}\right)^{n-1-k} - \frac{1}{4}\left(\frac{1}{4}\right)^{n-1-k} = 2\left(\frac{1}{2}\right)^{n-k} - \left(\frac{1}{4}\right)^{n-k}$$

Thus,

$$s[n] = \sum_{k=0}^{n-1} \left[ 2\left(\frac{1}{2}\right)^{n-k} - \left(\frac{1}{4}\right)^{n-k} \right] + 1$$

$$= 2\left(\frac{1}{2}\right)^n \sum_{k=0}^{n-1} 2^k - \left(\frac{1}{4}\right)^n \sum_{k=0}^{n-1} 4^k + 1$$

$$= 2\left(\frac{1}{2}\right)^n \left(\frac{1-2^n}{1-2}\right) - \left(\frac{1}{4}\right)^n \left(\frac{1-4^n}{1-4}\right) + 1$$

$$= -2\left(\frac{1}{2}\right)^n + 2 + \frac{1}{3}\left(\frac{1}{4}\right)^n - \frac{1}{3} + 1$$

$$= \frac{8}{3} - 2\left(\frac{1}{2}\right)^n + \frac{1}{3}\left(\frac{1}{4}\right)^n \qquad n \ge 0$$

which is the same result obtained in Prob. 4.32(c).

(b) By Eq. (7.44) the system function H(z) is given by

$$H(z) = \mathbf{c}(z\mathbf{I} - \mathbf{A})^{-1}\mathbf{b} + d$$

$$(z\mathbf{I} - \mathbf{A})^{-1} = \begin{bmatrix} z & -1\\ \frac{1}{8} & z - \frac{3}{4} \end{bmatrix}^{-1} = \frac{1}{(z - \frac{1}{2})(z - \frac{1}{4})} \begin{bmatrix} z - \frac{3}{4} & 1\\ -\frac{1}{8} & z \end{bmatrix}$$

Now

Thus,

$$H(z) = \frac{1}{\left(z - \frac{1}{2}\right)\left(z - \frac{1}{4}\right)} \left[ -\frac{1}{8}, \frac{3}{4} \right] \begin{bmatrix} z - \frac{3}{4} & 1\\ -\frac{1}{8} & z \end{bmatrix} \begin{bmatrix} 0\\ 1 \end{bmatrix} + 1$$
$$= \frac{-\frac{1}{8} + \frac{3}{4}z}{\left(z - \frac{1}{2}\right)\left(z - \frac{1}{4}\right)} + 1 = \frac{z^2}{\left(z - \frac{1}{2}\right)\left(z - \frac{1}{4}\right)}$$

which is the same result obtained in Prob. 4.32(a).

**7.30.** Consider the discrete-time LTI system described by

$$\mathbf{q}[n+1] = \mathbf{A}\mathbf{q}[n] + \mathbf{b}x[n]$$
$$y[n] = \mathbf{c}\mathbf{q}[n] + dx[n]$$

(a) Show that the unit impulse response h[n] of the system is given by

$$h[n] = \begin{cases} d & n = 0\\ \mathbf{c}\mathbf{A}^{n-1}\mathbf{b} & n > 0\\ 0 & n < 0 \end{cases}$$
 (7.117)

- (b) Using Eq. (7.117), find the unit impulse response h[n] of the system in Prob. 7.29.
- (a) By setting  $\mathbf{q}[0] = \mathbf{0}$ ,  $x[k] = \delta[k]$ , and  $x[n] = \delta[n]$  in Eq. (7.25), we obtain

$$h[n] = \sum_{k=0}^{n-1} cA^{n-1-k} b\delta[k] + d\delta[n]$$
 (7.118)

Note that the sum in Eq. (7.118) has no terms for n = 0 and that the first term is  $\mathbf{c}\mathbf{A}^{n-1}\mathbf{b}$  for n > 0. The second term on the right-hand side of Eq. (7.118) is equal to d for n = 0 and zero otherwise. Thus, we conclude that

$$h[n] = \begin{cases} d & n = 0 \\ \mathbf{c} \mathbf{A}^{n-1} \mathbf{b} & n > 0 \\ 0 & n < 0 \end{cases}$$

(b) From the result from Prob. 7.29 we have

$$\mathbf{A} = \begin{bmatrix} 0 & 1 \\ -\frac{1}{8} & \frac{3}{4} \end{bmatrix} \qquad \mathbf{b} = \begin{bmatrix} 0 \\ 1 \end{bmatrix} \qquad \mathbf{c} = \begin{bmatrix} -\frac{1}{8} & \frac{3}{4} \end{bmatrix} \qquad d = 1$$
$$\mathbf{c}\mathbf{A}^{n-1}\mathbf{b} = \left(\frac{1}{2}\right)^{n-1} - \frac{1}{4}\left(\frac{1}{4}\right)^{n-1} \qquad n \ge 1$$

and

Thus, by Eq. (7.117) h[n] is

$$h[n] = \begin{cases} 1 & n = 0\\ \left(\frac{1}{2}\right)^{n-1} - \left(\frac{1}{4}\right)^n & n \ge 1\\ 0 & n < 0 \end{cases}$$

which is the same result obtained in Prob. 4.32(b).

**7.31.** Use the state space method to solve the difference equation [Prob. 4.38(b)]

$$3y[n] - 4y[n-1] + y[n-2] = x[n]$$
 (7.119)

with  $x[n] = (\frac{1}{2})^n u[n]$  and y[-1] = 1, y[-2] = 2.

Rewriting Eq. (7.119), we have

$$y[n] - \frac{4}{3}y[n-1] + \frac{1}{3}y[n-2] = \frac{1}{3}x[n]$$

Let  $q_1[n] = y[n-2]$  and  $q_2[n] = y[n-1]$ . Then

$$q_{1}[n+1] = q_{2}[n]$$

$$q_{2}[n+1] = -\frac{1}{3}q_{1}[n] + \frac{4}{3}q_{2}[n] + \frac{1}{3}x[n]$$

$$y[n] = -\frac{1}{3}q_{1}[n] + \frac{4}{3}q_{2}[n] + \frac{1}{3}x[n]$$

In matrix form

$$\mathbf{q}[n+1] = \mathbf{A}\mathbf{q}[n] + \mathbf{b}x[n]$$

$$y[n] = \mathbf{c}\mathbf{q}[n] + dx[n]$$

$$\mathbf{A} = \begin{bmatrix} 0 & 1 \\ -\frac{1}{3} & \frac{4}{3} \end{bmatrix} \qquad \mathbf{b} = \begin{bmatrix} 0 \\ \frac{1}{3} \end{bmatrix} \qquad \mathbf{c} = \begin{bmatrix} -\frac{1}{3} & \frac{4}{3} \end{bmatrix} \qquad d = \frac{1}{3}$$

$$\mathbf{q}[0] = \begin{bmatrix} q_1[0] \\ q_2[0] \end{bmatrix} = \begin{bmatrix} y[-2] \\ y[-1] \end{bmatrix} = \begin{bmatrix} 2 \\ 1 \end{bmatrix}$$

and

where

Then, by Eq. (7.25)

$$y[n] = cA^{n}q[0] + \sum_{k=0}^{n-1} cA^{n-1-k}bx[k] + dx[n]$$
  $n > 0$ 

Now from the result from Prob. 7.24 we have

$$\mathbf{A}^{n} = \begin{bmatrix} 0 & 1 \\ -\frac{1}{3} & \frac{4}{3} \end{bmatrix}^{n} = \begin{bmatrix} -\frac{1}{2} & \frac{3}{2} \\ -\frac{1}{2} & \frac{3}{2} \end{bmatrix} + \left(\frac{1}{3}\right)^{n} \begin{bmatrix} \frac{3}{2} & -\frac{3}{2} \\ \frac{1}{2} & -\frac{1}{2} \end{bmatrix}$$

$$\mathbf{c}\mathbf{A}^{n}\mathbf{q}[0] = \begin{bmatrix} -\frac{1}{3} & \frac{4}{3} \end{bmatrix} \left\{ \begin{bmatrix} -\frac{1}{2} & \frac{3}{2} \\ -\frac{1}{2} & \frac{3}{2} \end{bmatrix} + \left(\frac{1}{3}\right)^{n} \begin{bmatrix} \frac{3}{2} & -\frac{3}{2} \\ \frac{1}{2} & -\frac{1}{2} \end{bmatrix} \right\} \begin{bmatrix} 2 \\ 1 \end{bmatrix}$$

$$= \frac{1}{2} + \frac{1}{6} \left(\frac{1}{3}\right)^{n}$$

$$\mathbf{c}\mathbf{A}^{n-1-k}\mathbf{b} = \begin{bmatrix} -\frac{1}{3} & \frac{4}{3} \end{bmatrix} \left\{ \begin{bmatrix} -\frac{1}{2} & \frac{3}{2} \\ -\frac{1}{2} & \frac{3}{2} \end{bmatrix} + \left(\frac{1}{3}\right)^{n-1-k} \begin{bmatrix} \frac{3}{2} & -\frac{3}{2} \\ \frac{1}{2} & -\frac{1}{2} \end{bmatrix} \right\} \begin{bmatrix} 0 \\ \frac{1}{3} \end{bmatrix}$$

$$= \frac{1}{2} - \frac{1}{18} \left(\frac{1}{3}\right)^{n-1-k} = \frac{1}{2} - \frac{1}{2} \left(\frac{1}{3}\right)^{n+1-k}$$

Thus.

and

$$y[n] = \frac{1}{2} + \frac{1}{6} \left(\frac{1}{3}\right)^n + \sum_{k=0}^{n-1} \left[\frac{1}{2} - \frac{1}{2} \left(\frac{1}{3}\right)^{n+1-k}\right] \left(\frac{1}{2}\right)^k + \frac{1}{3} \left(\frac{1}{2}\right)^n$$

$$= \frac{1}{2} + \frac{1}{6} \left(\frac{1}{3}\right)^n + \frac{1}{2} \sum_{k=0}^{n-1} \left(\frac{1}{2}\right)^k - \frac{1}{2} \left(\frac{1}{3}\right)^{n+1} \sum_{k=0}^{n-1} \left(\frac{3}{2}\right)^k + \frac{1}{3} \left(\frac{1}{2}\right)^n$$

$$= \frac{1}{2} + \frac{1}{6} \left(\frac{1}{3}\right)^n + \frac{1}{2} \left[\frac{1 - \left(\frac{1}{2}\right)^n}{1 - \frac{1}{2}}\right] - \frac{1}{2} \left(\frac{1}{3}\right)^{n+1} \left[\frac{1 - \left(\frac{3}{2}\right)^n}{1 - \frac{3}{2}}\right] + \frac{1}{3} \left(\frac{1}{2}\right)^n$$

$$= \frac{1}{2} + \frac{1}{6} \left(\frac{1}{3}\right)^n + 1 - \left(\frac{1}{2}\right)^n + \frac{1}{3} \left(\frac{1}{3}\right)^n - \frac{1}{3} \left(\frac{1}{2}\right)^n + \frac{1}{3} \left(\frac{1}{2}\right)^n$$

$$= \frac{3}{2} - \left(\frac{1}{2}\right)^n + \frac{1}{2} \left(\frac{1}{3}\right)^n \qquad n > 0$$

which is the same result obtained in Prob. 4.38(b).

- 7.32. Consider the discrete-time LTI system shown in Fig. 7-19.
  - (a) Is the system asymptotically stable?
  - (b) Find the system function H(z).
  - (c) Is the system BIBO stable?
  - (a) From Fig. 7-19 and choosing the state variables  $q_1[n]$  and  $q_2[n]$  as shown, we obtain

$$q_{1}[n+1] = \frac{3}{2}q_{2}[n] + x[n]$$

$$q_{2}[n+1] = -\frac{1}{2}q_{1}[n] + 2q_{2}[n]$$

$$y[n] = q_{1}[n] - q_{2}[n]$$

In matrix form

$$\mathbf{q}[n+1] = \mathbf{A}\mathbf{q}[n] + \mathbf{b}x[n]$$
$$y[n] = \mathbf{c}\mathbf{q}[n]$$

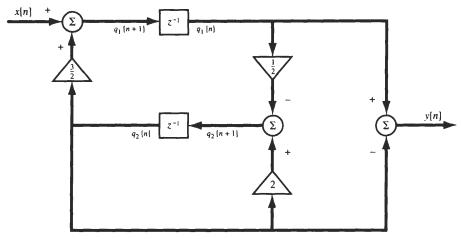


Fig. 7-19

where 
$$\mathbf{A} = \begin{bmatrix} 0 & \frac{3}{2} \\ -\frac{1}{2} & 2 \end{bmatrix} \qquad \mathbf{b} = \begin{bmatrix} 1 \\ 0 \end{bmatrix} \qquad \mathbf{c} = \begin{bmatrix} 1 & -1 \end{bmatrix}$$
Now 
$$c(\lambda) = |\lambda \mathbf{I} - \mathbf{A}| = \begin{vmatrix} \lambda & -\frac{3}{2} \\ \frac{1}{2} & \lambda - 2 \end{vmatrix} = \lambda(\lambda - 2) + \frac{3}{4} = \left(\lambda - \frac{1}{2}\right) \left(\lambda - \frac{3}{2}\right)$$

Thus, the eigenvalues of **A** are  $\lambda_1 = \frac{1}{2}$  and  $\lambda_2 = \frac{3}{2}$ . Since  $|\lambda_2| > 1$ , the system is not asymptotically stable.

(b) By Eq. (7.44) the system function H(z) is given by

$$H(z) = \mathbf{c}(z\mathbf{I} - \mathbf{A})^{-1}\mathbf{b} = \begin{bmatrix} 1 & -1 \end{bmatrix} \begin{bmatrix} z & -\frac{3}{2} \\ \frac{1}{2} & z - 2 \end{bmatrix}^{-1} \begin{bmatrix} 1 \\ 0 \end{bmatrix}$$
$$= \frac{1}{(z - \frac{1}{2})(z - \frac{3}{2})} \begin{bmatrix} 1 & -1 \end{bmatrix} \begin{bmatrix} z - 2 & \frac{3}{2} \\ -\frac{1}{2} & z \end{bmatrix} \begin{bmatrix} 1 \\ 0 \end{bmatrix}$$
$$= \frac{z - \frac{3}{2}}{(z - \frac{1}{2})(z - \frac{3}{2})} = \frac{1}{z - \frac{1}{2}}$$

(c) Note that there is pole-zero cancellation in H(z) at  $z = \frac{3}{2}$ . Thus, the only pole of H(z) is  $\frac{1}{2}$  which lies inside the unit circle of the z-plane. Hence, the system is BIBO stable. Note that even though the system is BIBO stable, it is essentially unstable if it is not initially relaxed.

7.33. Consider an Nth-order discrete-time LTI system with the state equation

$$\mathbf{q}[n+1] = \mathbf{A}\mathbf{q}[n] + \mathbf{b}x[n]$$

The system is said to be *controllable* if it is possible to find a sequence of N input samples  $x[n_0], x[n_0+1], \ldots, x[n_0+N-1]$  such that it will drive the system from  $\mathbf{q}[n_0] = \mathbf{q}_0$  to  $\mathbf{q}[n_0+N] = \mathbf{q}_1$  and  $\mathbf{q}_0$  and  $\mathbf{q}_1$  are any finite states. Show that the system

is controllable if the controllability matrix defined by

$$\mathbf{M}_{c} = \begin{bmatrix} \mathbf{b} & \mathbf{A}\mathbf{b} & \cdots & \mathbf{A}^{N-1}\mathbf{b} \end{bmatrix} \tag{7.120}$$

has rank N.

We assume that  $n_0 = 0$  and  $\mathbf{q}[0] = \mathbf{0}$ . Then, by Eq. (7.23) we have

$$\mathbf{q}[N] = \sum_{k=0}^{N-1} \mathbf{A}^{N-1-k} \mathbf{b} x[k]$$
 (7.121)

which can be rewritten as

$$\mathbf{q}[N] = \begin{bmatrix} \mathbf{b} & \mathbf{A}\mathbf{b} & \cdots & \mathbf{A}^{N-1}\mathbf{b} \end{bmatrix} \begin{bmatrix} x[N-1] \\ x[N-2] \\ \vdots \\ x[0] \end{bmatrix}$$
(7.122)

Thus, if q[N] is to be an arbitrary N-dimensional vector and also to have a nonzero input sequence, as required for controllability, the coefficient matrix in Eq. (7.122) must be nonsingular, that is, the matrix

$$\mathbf{M}_{c} = \begin{bmatrix} \mathbf{b} & \mathbf{A}\mathbf{b} & \cdots & \mathbf{A}^{N-1}\mathbf{b} \end{bmatrix}$$

must have rank N.

7.34. Consider an Nth-order discrete-time LTI system with state space representation

$$\mathbf{q}[n+1] = \mathbf{A}\mathbf{q}[n] + \mathbf{b}x[n]$$
$$y[n] = \mathbf{c}\mathbf{q}[n]$$

The system is said to be *observable* if, starting at an arbitrary time index  $n_0$ , it is possible to determine the state  $\mathbf{q}[n_0] = \mathbf{q}_0$  from the output sequence  $y[n_0], y[n_0 + 1], \dots, y[n_0 + N - 1]$ . Show that the system is observable if the *observability matrix* defined by

$$\mathbf{M}_{o} = \begin{bmatrix} \mathbf{c} \\ \mathbf{c} \mathbf{A} \\ \vdots \\ \mathbf{c} \mathbf{A}^{N-1} \end{bmatrix}$$
 (7.123)

has rank N.

We assume that  $n_0 = 0$  and x[n] = 0. Then, by Eq. (7.25) the output y[n] for n = 0, 1, ..., N-1, with x[n] = 0, is given by

$$y[n] = cA^{n}q[0]$$
  $n = 0, 1, ..., N-1$  (7.124)  
 $y[0] = cq[0]$ 

or

$$y[1] = \mathbf{cAq}[0] \tag{7.125}$$

$$y[N-1] = \mathbf{c}\mathbf{A}^{N-1}\mathbf{q}[0]$$

Rewriting Eq. (7.125) as a matrix equation, we get

$$\begin{bmatrix} y[0] \\ y[1] \\ \vdots \\ y[N-1] \end{bmatrix} = \begin{bmatrix} \mathbf{c} \\ \mathbf{c} \mathbf{A} \\ \vdots \\ \mathbf{c} \mathbf{A}^{N-1} \end{bmatrix} \mathbf{q}[0]$$
 (7.126)

Thus, to find a unique solution for q[0], the coefficient matrix of Eq. (7.126) must be nonsingular; that is, the matrix

$$\mathbf{M}_o = \begin{bmatrix} \mathbf{c} \\ \mathbf{c} \mathbf{A} \\ \vdots \\ \mathbf{c} \mathbf{A}^{N-1} \end{bmatrix}$$

must have rank N.

- 7.35. Consider the system in Prob. 7.7.
  - (a) Is the system controllable?
  - (b) Is the system observable?
  - (c) Find the system function H(z).
  - (a) From the result from Prob. 7.7 we have

$$\mathbf{A} = \begin{bmatrix} 0 & 1 \\ -\frac{1}{8} & \frac{3}{4} \end{bmatrix} \qquad \mathbf{b} = \begin{bmatrix} 0 \\ 1 \end{bmatrix} \qquad \mathbf{c} = \begin{bmatrix} -\frac{1}{8} & \frac{3}{4} \end{bmatrix} \qquad d = 1$$

$$\mathbf{A}\mathbf{b} = \begin{bmatrix} 0 & 1 \\ -\frac{1}{8} & \frac{3}{4} \end{bmatrix} \begin{bmatrix} 0 \\ 1 \end{bmatrix} = \begin{bmatrix} 1 \\ \frac{3}{4} \end{bmatrix}$$

Now

and by Eq. (7.120) the controllability matrix is

$$\mathbf{M}_c = \begin{bmatrix} \mathbf{b} & \mathbf{A}\mathbf{b} \end{bmatrix} = \begin{bmatrix} 0 & 1 \\ 1 & \frac{3}{4} \end{bmatrix}$$

and  $|\mathbf{M}_c| = -1 \neq 0$ . Thus, its rank is 2 and hence the system is controllable.

(b) Similarly,

$$\mathbf{cA} = \begin{bmatrix} -\frac{1}{8} & \frac{3}{4} \end{bmatrix} \begin{bmatrix} 0 & 1\\ -\frac{1}{8} & \frac{3}{4} \end{bmatrix} = \begin{bmatrix} -\frac{3}{32} & \frac{7}{16} \end{bmatrix}$$

and by Eq. (7.123) the observability matrix is

$$\mathbf{M}_o = \begin{bmatrix} \mathbf{c} \\ \mathbf{c} \mathbf{A} \end{bmatrix} = \begin{bmatrix} -\frac{1}{8} & \frac{3}{4} \\ -\frac{3}{32} & \frac{7}{16} \end{bmatrix}$$

and  $|\mathbf{M}_o| = -\frac{1}{64} \neq 0$ . Thus, its rank is 2 and hence the system is observable.

(c) By Eq. (7.44) the system function H(z) is given by

$$H(z) = \mathbf{c}(z\mathbf{I} - \mathbf{A})^{-1}\mathbf{b} + d = \begin{bmatrix} -\frac{1}{8} & \frac{3}{4} \end{bmatrix} \begin{bmatrix} z & -1 \\ \frac{1}{8} & z - \frac{3}{4} \end{bmatrix}^{-1} \begin{bmatrix} 0 \\ 1 \end{bmatrix} + 1$$

$$= \frac{1}{(z - \frac{1}{2})(z - \frac{1}{4})} \begin{bmatrix} -\frac{1}{8} & \frac{3}{4} \end{bmatrix} \begin{bmatrix} z - \frac{3}{4} & 1 \\ -\frac{1}{8} & z \end{bmatrix} \begin{bmatrix} 0 \\ 1 \end{bmatrix} + 1$$

$$= \frac{\frac{3}{4}z - \frac{1}{8}}{(z - \frac{1}{2})(z - \frac{1}{4})} + 1 = \frac{z^2}{(z - \frac{1}{2})(z - \frac{1}{4})}$$

$$= \frac{1}{1 - \frac{3}{4}z^{-1} + \frac{1}{8}z^{-2}}$$

**7.36.** Consider the system in Prob. 7.7. Assume that

$$\mathbf{q}[0] = \begin{bmatrix} 0 \\ 1 \end{bmatrix}$$

Find x[0] and x[1] such that q[2] = 0.

From Eq. (7.23) we have

$$\mathbf{q}[2] = \mathbf{A}^2 \mathbf{q}[0] + \mathbf{A} \mathbf{b} x[0] + \mathbf{b} x[1] = \mathbf{A}^2 \mathbf{q}[0] + [\mathbf{b} \quad \mathbf{A} \mathbf{b}] \begin{bmatrix} x[1] \\ x[0] \end{bmatrix}$$

Thus,

$$\begin{bmatrix} 0 \\ 0 \end{bmatrix} = \begin{bmatrix} 0 & 1 \\ -\frac{1}{8} & \frac{3}{4} \end{bmatrix}^2 \begin{bmatrix} 0 \\ 1 \end{bmatrix} + \begin{bmatrix} 0 & 1 \\ 1 & \frac{3}{4} \end{bmatrix} \begin{bmatrix} x[1] \\ x[0] \end{bmatrix}$$
$$= \begin{bmatrix} \frac{3}{4} \\ \frac{7}{16} \end{bmatrix} + \begin{bmatrix} x[0] \\ x[1] + \frac{3}{4}x[0] \end{bmatrix}$$

from which we obtain  $x[0] = -\frac{3}{4}$  and  $x[1] = \frac{1}{8}$ .

7.37. Consider the system in Prob. 7.7. We observe y[0] = 1 and y[1] = 0 with x[0] = x[1] = 0. Find the initial state q[0].

Using Eq. (7.125), we have

$$\begin{bmatrix} y[0] \\ y[1] \end{bmatrix} = \begin{bmatrix} \mathbf{c} \\ \mathbf{c} \mathbf{A} \end{bmatrix} \mathbf{q}[0]$$

Thus,

$$\begin{bmatrix} 1 \\ 0 \end{bmatrix} = \begin{bmatrix} -\frac{1}{8} & \frac{3}{4} \\ -\frac{3}{32} & \frac{7}{16} \end{bmatrix} \begin{bmatrix} q_1[0] \\ q_2[0] \end{bmatrix}$$

Solving for  $q_1[0]$  and  $q_2[0]$ , we obtain

$$\mathbf{q}[0] = \begin{bmatrix} q_1[0] \\ q_2[0] \end{bmatrix} = \begin{bmatrix} -\frac{1}{8} & \frac{3}{4} \\ -\frac{3}{32} & \frac{7}{16} \end{bmatrix}^{-1} \begin{bmatrix} 1 \\ 0 \end{bmatrix} = \begin{bmatrix} 28 \\ 6 \end{bmatrix}$$

- 7.38. Consider the system in Prob. 7.32.
  - (a) Is the system controllable?
  - (b) Is the system observable?
  - (a) From the result from Prob. 7.32 we have

$$\mathbf{A} = \begin{bmatrix} 0 & \frac{3}{2} \\ -\frac{1}{2} & 2 \end{bmatrix} \qquad \mathbf{b} = \begin{bmatrix} 1 \\ 0 \end{bmatrix} \qquad \mathbf{c} = \begin{bmatrix} 1 & -1 \end{bmatrix}$$
$$\mathbf{A}\mathbf{b} = \begin{bmatrix} 0 & \frac{3}{2} \\ -\frac{1}{2} & 2 \end{bmatrix} \begin{bmatrix} 1 \\ 0 \end{bmatrix} = \begin{bmatrix} 0 \\ -\frac{1}{2} \end{bmatrix}$$

Now

and by Eq. (7.120) the controllability matrix is

$$\mathbf{M}_c = \begin{bmatrix} \mathbf{b} & \mathbf{A}\mathbf{b} \end{bmatrix} = \begin{bmatrix} 1 & 0 \\ 0 & -\frac{1}{2} \end{bmatrix}$$

and  $|\mathbf{M}_c| = -\frac{1}{2} \neq 0$ . Thus, its rank is 2 and hence the system is controllable.

(b) Similarly,

$$\mathbf{cA} = \begin{bmatrix} 1 & -1 \end{bmatrix} \begin{bmatrix} 0 & \frac{3}{2} \\ -\frac{1}{2} & 2 \end{bmatrix} = \begin{bmatrix} \frac{1}{2} & -\frac{1}{2} \end{bmatrix}$$

and by Eq. (7.123) the observability matrix is

$$\mathbf{M}_o = \begin{bmatrix} \mathbf{c} \\ \mathbf{c} \mathbf{A} \end{bmatrix} = \begin{bmatrix} 1 & -1 \\ \frac{1}{2} & -\frac{1}{2} \end{bmatrix}$$

and  $|\mathbf{M}_o| = 0$ . Thus, its rank is less than 2 and hence the system is not observable.

Note from the result from Prob. 7.32(b) that the system function H(z) has pole-zero cancellation. If H(z) has pole-zero cancellation, then the system cannot be both controllable and observable.

#### SOLUTIONS OF STATE EQUATIONS FOR CONTINUOUS-TIME LTI SYSTEMS

#### 7.39. Find $e^{\mathbf{A}t}$ for

$$\mathbf{A} = \begin{bmatrix} 0 & 1 \\ -6 & -5 \end{bmatrix}$$

using the Cayley-Hamilton theorem method.

First, we find the characteristic polynomial  $c(\lambda)$  of A.

$$c(\lambda) = |\lambda \mathbf{I} - \mathbf{A}| = \begin{vmatrix} \lambda & -1 \\ 6 & \lambda + 5 \end{vmatrix}$$
$$= \lambda^2 + 5\lambda + 6 = (\lambda + 2)(\lambda + 3)$$

Thus, the eigenvalues of A are  $\lambda_1 = -2$  and  $\lambda_2 = -3$ . Hence, by Eqs. (7.66) and (7.67) we have

$$e^{\mathbf{A}t} = b_0 \mathbf{I} + b_1 \mathbf{A} = \begin{bmatrix} b_0 & b_1 \\ -6b_1 & b_0 - 5b_1 \end{bmatrix}$$

and  $b_0$  and  $b_1$  are the solutions of

$$b_0 - 2b_1 = e^{-2t}$$
$$b_0 - 3b_1 = e^{-3t}$$

from which we get

$$b_0 = 3e^{-2t} - 2e^{-3t}$$
  $b_1 = e^{-2t} - e^{-3t}$ 

Hence,

$$e^{\mathbf{A}t} = \begin{bmatrix} 3e^{-2t} - 2e^{-3t} & e^{-2t} - e^{-3t} \\ -6e^{-2t} + 6e^{-3t} & -2e^{-2t} + 3e^{-3t} \end{bmatrix}$$
$$= e^{-2t} \begin{bmatrix} 3 & 1 \\ -6 & -2 \end{bmatrix} + e^{-3t} \begin{bmatrix} -2 & -1 \\ 6 & 3 \end{bmatrix}$$

#### 7.40. Repeat Prob. 7.39 using the diagonalization method.

Let x be an eigenvector of A associated with  $\lambda$ . Then

$$[\lambda \mathbf{I} - \mathbf{A}]\mathbf{x} = \mathbf{0}$$

For  $\lambda = \lambda_1 = -2$  we have

$$\begin{bmatrix} -2 & -1 \\ 6 & 3 \end{bmatrix} \begin{bmatrix} x_1 \\ x_2 \end{bmatrix} = \begin{bmatrix} 0 \\ 0 \end{bmatrix}$$

The solutions of this system are given by  $x_2 = -2x_1$ . Thus, the eigenvectors associated with  $\lambda_1$  are those vectors of the form

$$\mathbf{x}_1 = \alpha \begin{bmatrix} 1 \\ -2 \end{bmatrix}$$
 with  $\alpha \neq 0$ 

For  $\lambda = \lambda_2 = -3$  we have

$$\begin{bmatrix} -3 & -1 \\ 6 & 2 \end{bmatrix} \begin{bmatrix} x_1 \\ x_2 \end{bmatrix} = \begin{bmatrix} 0 \\ 0 \end{bmatrix}$$

The solutions of this system are given by  $x_2 = -3x_1$ . Thus, the eigenvectors associated with  $\lambda_2$  are those vectors of the form

$$\mathbf{x}_2 = \beta \begin{bmatrix} 1 \\ -3 \end{bmatrix}$$
 with  $\beta \neq 0$ 

Let  $\alpha = \beta = 1$  in the above expressions and let

$$\mathbf{P} = \begin{bmatrix} \mathbf{x}_1 & \mathbf{x}_2 \end{bmatrix} = \begin{bmatrix} 1 & 1 \\ -2 & -3 \end{bmatrix}$$
$$\mathbf{P}^{-1} = -\begin{bmatrix} -3 & -1 \\ 2 & 1 \end{bmatrix} = \begin{bmatrix} 3 & 1 \\ -2 & -1 \end{bmatrix}$$

Then

and by Eq. (7.68) we obtain

$$e^{\mathbf{A}t} = \begin{bmatrix} 1 & 1 \\ -2 & -3 \end{bmatrix} \begin{bmatrix} e^{-2t} & 0 \\ 0 & e^{-3t} \end{bmatrix} \begin{bmatrix} 3 & 1 \\ -2 & -1 \end{bmatrix} = \begin{bmatrix} 3e^{-2t} - 2e^{-3t} & e^{-2t} - e^{-3t} \\ -6e^{-2t} + 6e^{-3t} & -2e^{-2t} + 3e^{-3t} \end{bmatrix}$$
$$= e^{-2t} \begin{bmatrix} 3 & 1 \\ -6 & -2 \end{bmatrix} + e^{-3t} \begin{bmatrix} -2 & -1 \\ 6 & 3 \end{bmatrix}$$

7.41. Repeat Prob. 7.39 using the spectral decomposition method.

Since all eigenvalues of A are distinct, by Eq. (7.33) we have

$$\mathbf{E}_{1} = \frac{1}{\lambda_{1} - \lambda_{2}} (\mathbf{A} - \lambda_{2} \mathbf{I}) = \mathbf{A} + 3\mathbf{I} = \begin{bmatrix} 3 & 1 \\ -6 & -2 \end{bmatrix}$$

$$\mathbf{E}_{2} = \frac{1}{\lambda_{2} - \lambda_{1}} (\mathbf{A} - \lambda_{1} \mathbf{I}) = -(\mathbf{A} + 2\mathbf{I}) = \begin{bmatrix} -2 & -1 \\ 6 & 3 \end{bmatrix}$$

Then by Eq. (7.70) we obtain

$$e^{\mathbf{A}t} = e^{-2t} \mathbf{E}_1 + e^{-3t} \mathbf{E}_2 = e^{-2t} \begin{bmatrix} 3 & 1 \\ -6 & -2 \end{bmatrix} + e^{-3t} \begin{bmatrix} -2 & -1 \\ 6 & 3 \end{bmatrix}$$
$$= \begin{bmatrix} 3e^{-2t} - 2e^{-3t} & e^{-2t} - e^{-3t} \\ -6e^{-2t} + 6e^{-3t} & -2e^{-2t} + 3e^{-3t} \end{bmatrix}$$

7.42. Repeat Prob. 7.39 using the Laplace transform method.

First, we must find  $(s\mathbf{I} - \mathbf{A})^{-1}$ .

$$(s\mathbf{I} - \mathbf{A})^{-1} = \begin{bmatrix} s & -1 \\ 6 & s+5 \end{bmatrix}^{-1} = \frac{1}{(s+2)(s+3)} \begin{bmatrix} s+5 & 1 \\ -6 & s \end{bmatrix}$$

$$= \begin{bmatrix} \frac{s+5}{(s+2)(s+3)} & \frac{1}{(s+2)(s+3)} \\ -\frac{6}{(s+2)(s+3)} & \frac{s}{(s+2)(s+3)} \end{bmatrix}$$

$$= \begin{bmatrix} \frac{3}{s+2} - \frac{2}{s+3} & \frac{1}{s+2} - \frac{1}{s+3} \\ -\frac{6}{s+2} + \frac{6}{s+3} & -\frac{2}{s+2} + \frac{3}{s+3} \end{bmatrix}$$

Then, by Eq. (7.71) we obtain

$$e^{\mathbf{A}t} = \mathcal{L}^{-1} \left\{ (s\mathbf{I} - \mathbf{A})^{-1} \right\} = \begin{bmatrix} 3e^{-2t} - 2e^{-3t} & e^{-2t} - e^{-3t} \\ -6e^{-2t} + 6e^{-3t} & -2e^{-2t} + 3e^{-3t} \end{bmatrix}$$

Again we note that when the eigenvalues of A are all distinct, the spectral decomposition method is computationally the most efficient method of evaluating  $e^{At}$ .

7.43. Find  $e^{\mathbf{A}t}$  for

$$\mathbf{A} = \begin{bmatrix} -2 & 1\\ 1 & -2 \end{bmatrix}$$

The characteristic polynomial  $c(\lambda)$  of **A** is

$$c(\lambda) = |\lambda \mathbf{I} - \mathbf{A}| = \begin{vmatrix} \lambda + 2 & -1 \\ -1 & \lambda + 2 \end{vmatrix}$$
$$= \lambda^2 + 4\lambda + 3 = (\lambda + 1)(\lambda + 3)$$

Thus, the eigenvalues of A are  $\lambda_1 = -1$  and  $\lambda_2 = -3$ . Since all eigenvalues of A are distinct, by

Eq. (7.33) we have

$$\mathbf{E}_{1} = \frac{1}{2}(\mathbf{A} + 3\mathbf{I}) = \frac{1}{2} \begin{bmatrix} 1 & 1 \\ 1 & 1 \end{bmatrix} = \begin{bmatrix} \frac{1}{2} & \frac{1}{2} \\ \frac{1}{2} & \frac{1}{2} \end{bmatrix}$$

$$\mathbf{E}_{2} = -\frac{1}{2}(\mathbf{A} + \mathbf{I}) = -\frac{1}{2} \begin{bmatrix} -1 & 1 \\ 1 & -1 \end{bmatrix} = \begin{bmatrix} \frac{1}{2} & -\frac{1}{2} \\ -\frac{1}{2} & \frac{1}{2} \end{bmatrix}$$

Then, by Eq. (7.70) we obtain

$$e^{\mathbf{A}t} = e^{-t} \begin{bmatrix} \frac{1}{2} & \frac{1}{2} \\ \frac{1}{2} & \frac{1}{2} \end{bmatrix} + e^{-3t} \begin{bmatrix} \frac{1}{2} & -\frac{1}{2} \\ -\frac{1}{2} & \frac{1}{2} \end{bmatrix}$$
$$= \begin{bmatrix} \frac{1}{2}e^{-t} + \frac{1}{2}e^{-3t} & \frac{1}{2}e^{-t} - \frac{1}{2}e^{-3t} \\ \frac{1}{2}e^{-t} - \frac{1}{2}e^{-3t} & \frac{1}{2}e^{-t} + \frac{1}{2}e^{-3t} \end{bmatrix}$$

#### 7.44. Given matrix

$$\mathbf{A} = \begin{bmatrix} 0 & -2 & 1 \\ 0 & 0 & 3 \\ 0 & 0 & 0 \end{bmatrix}$$

- (a) Show that A is nilpotent of index 3.
- (b) Using the result from part (a) find  $e^{At}$ .
- (a) By direct multiplication we have

$$\mathbf{A}^{2} = \mathbf{A}\mathbf{A} = \begin{bmatrix} 0 & -2 & 1 \\ 0 & 0 & 3 \\ 0 & 0 & 0 \end{bmatrix} \begin{bmatrix} 0 & -2 & 1 \\ 0 & 0 & 3 \\ 0 & 0 & 0 \end{bmatrix} = \begin{bmatrix} 0 & 0 & -6 \\ 0 & 0 & 0 \\ 0 & 0 & 0 \end{bmatrix}$$
$$\mathbf{A}^{3} = \mathbf{A}^{2}\mathbf{A} = \begin{bmatrix} 0 & 0 & -6 \\ 0 & 0 & 0 \\ 0 & 0 & 0 \end{bmatrix} \begin{bmatrix} 0 & -2 & 1 \\ 0 & 0 & 3 \\ 0 & 0 & 0 \end{bmatrix} = \begin{bmatrix} 0 & 0 & 0 \\ 0 & 0 & 0 \\ 0 & 0 & 0 \end{bmatrix}$$

Thus, A is nilpotent of index 3.

(b) By definition (7.53) and the result from part (a)

$$e^{\mathbf{A}t} = \mathbf{I} + t\mathbf{A} + \frac{t^2}{2!}\mathbf{A}^2 + \frac{t^3}{3!}\mathbf{A}^3 + \dots = \mathbf{I} + t\mathbf{A} + \frac{t^2}{2}\mathbf{A}^2$$

$$= \begin{bmatrix} 1 & 0 & 0 \\ 0 & 1 & 0 \\ 0 & 0 & 1 \end{bmatrix} + t \begin{bmatrix} 0 & -2 & 1 \\ 0 & 0 & 3 \\ 0 & 0 & 0 \end{bmatrix} + \frac{t^2}{2} \begin{bmatrix} 0 & 0 & -6 \\ 0 & 0 & 0 \\ 0 & 0 & 0 \end{bmatrix} = \begin{bmatrix} 1 & -2t & t - 3t^2 \\ 0 & 1 & 3t \\ 0 & 0 & 1 \end{bmatrix}$$

7.45. Find  $e^{\mathbf{A}t}$  for matrix A in Prob. 7.44 using the Cayley-Hamilton theorem method.

First, we find the characteristic polynomial  $c(\lambda)$  of A.

$$c(\lambda) = |\lambda \mathbf{I} - \mathbf{A}| = \begin{vmatrix} \lambda & 2 & -1 \\ 0 & \lambda & -3 \\ 0 & 0 & \lambda \end{vmatrix} = \lambda^3$$

Thus,  $\lambda = 0$  is the eigenvalues of A with multiplicity 3. By Eq. (7.66) we have

$$e^{\mathbf{A}t} = b_0 \mathbf{I} + b_1 \mathbf{A} + b_2 \mathbf{A}^2$$

where  $b_0$ ,  $b_1$ , and  $b_2$  are determined by setting  $\lambda = 0$  in the following equations [App. A, Eqs. (A.59) and (A.60)]:

$$b_0 + b_1 \lambda + b_2 \lambda^2 = e^{\lambda t}$$
$$b_1 + 2b_2 \lambda = t e^{\lambda t}$$
$$2b_2 = t^2 e^{\lambda t}$$

Thus,

$$b_0 = 1$$
  $b_1 = t$   $b_2 = \frac{t^2}{2}$ 

Hence,

$$e^{\mathbf{A}t} = \mathbf{I} + t\mathbf{A} + \frac{t^2}{2}\mathbf{A}^2$$

which is the same result obtained in Prob. 7.44(b).

#### **7.46.** Show that

$$e^{A+B} = e^A e^B$$

provided A and B commute, that is, AB = BA.

By Eq. (7.53)

$$e^{\mathbf{A}}e^{\mathbf{B}} = \left(\sum_{k=0}^{\infty} \frac{1}{k!} \mathbf{A}^{k}\right) \left(\sum_{m=0}^{\infty} \frac{1}{m!} \mathbf{B}^{m}\right)$$

$$= \left(\mathbf{I} + \mathbf{A} + \frac{1}{2!} \mathbf{A}^{2} + \cdots\right) \left(\mathbf{I} + \mathbf{B} + \frac{1}{2!} \mathbf{B}^{2} + \cdots\right)$$

$$= \mathbf{I} + \mathbf{A} + \mathbf{B} + \frac{1}{2!} \mathbf{A}^{2} + \mathbf{A} \mathbf{B} + \frac{1}{2!} \mathbf{B}^{2} + \cdots$$

$$e^{\mathbf{A} + \mathbf{B}} = \mathbf{I} + (\mathbf{A} + \mathbf{B}) + \frac{1}{2!} (\mathbf{A} + \mathbf{B})^{2} + \cdots$$

$$= \mathbf{I} + \mathbf{A} + \mathbf{B} + \frac{1}{2!} \mathbf{A}^{2} + \frac{1}{2} \mathbf{A} \mathbf{B} + \frac{1}{2} \mathbf{B} \mathbf{A} + \frac{1}{2!} \mathbf{B}^{2} + \cdots$$

$$e^{\mathbf{A}}e^{\mathbf{B}} - e^{\mathbf{A} + \mathbf{B}} = \frac{1}{2} (\mathbf{A} \mathbf{B} - \mathbf{B} \mathbf{A}) + \cdots$$

and

Thus, if AB = BA, then

$$\rho^{A+B} = \rho^A \rho^B$$

#### 7.47. Consider the matrix

$$\mathbf{A} = \begin{bmatrix} 2 & 1 & 0 \\ 0 & 2 & 1 \\ 0 & 0 & 2 \end{bmatrix}$$

Now we decompose A as

$$A = \Lambda + N$$

where

$$\mathbf{\Lambda} = \begin{bmatrix} 2 & 0 & 0 \\ 0 & 2 & 0 \\ 0 & 0 & 2 \end{bmatrix} \quad \text{and} \quad \mathbf{N} = \begin{bmatrix} 0 & 1 & 0 \\ 0 & 0 & 1 \\ 0 & 0 & 0 \end{bmatrix}$$

- (a) Show that the matrix N is nilpotent of index 3.
- (b) Show that  $\Lambda$  and N commute, that is,  $\Lambda N = N\Lambda$ .
- (c) Using the results from parts (a) and (b), find  $e^{At}$ .
- (a) By direct multiplication we have

$$\mathbf{N}^2 = \mathbf{N}\mathbf{N} = \begin{bmatrix} 0 & 1 & 0 \\ 0 & 0 & 1 \\ 0 & 0 & 0 \end{bmatrix} \begin{bmatrix} 0 & 1 & 0 \\ 0 & 0 & 1 \\ 0 & 0 & 0 \end{bmatrix} = \begin{bmatrix} 0 & 0 & 1 \\ 0 & 0 & 0 \\ 0 & 0 & 0 \end{bmatrix}$$

$$\mathbf{N}^3 = \mathbf{N}^2 \mathbf{N} = \begin{bmatrix} 0 & 0 & 1 \\ 0 & 0 & 0 \\ 0 & 0 & 0 \end{bmatrix} \begin{bmatrix} 0 & 1 & 0 \\ 0 & 0 & 1 \\ 0 & 0 & 0 \end{bmatrix} = \begin{bmatrix} 0 & 0 & 0 \\ 0 & 0 & 0 \\ 0 & 0 & 0 \end{bmatrix}$$

Thus, N is nilpotent of index 3.

(b) Since the diagonal matrix  $\Lambda$  can be expressed as 21, we have

$$\Lambda N = 2IN = 2N = 2NI = N(2I) = N\Lambda$$

that is,  $\Lambda$  and N commute.

(c) Since  $\Lambda$  and N commute, then, by the result from Prob. 7.46

$$e^{\mathbf{A}t} = e^{(\mathbf{\Lambda} + \mathbf{N})t} = e^{\mathbf{\Lambda}t}e^{\mathbf{N}t}$$

Now [see App. A, Eq. (A.49)]

$$e^{\mathbf{A}t} = \begin{bmatrix} e^{2t} & 0 & 0 \\ 0 & e^{2t} & 0 \\ 0 & 0 & e^{2t} \end{bmatrix} = e^{2t} \begin{bmatrix} 1 & 0 & 0 \\ 0 & 1 & 0 \\ 0 & 0 & 1 \end{bmatrix} = e^{2t} \mathbf{I}$$

and using similar justification as in Prob. 7.44(b), we have

$$e^{\mathbf{N}t} = \mathbf{I} + t\mathbf{N} + \frac{t^2}{2!}\mathbf{N}^2$$

$$= \begin{bmatrix} 1 & 0 & 0 \\ 0 & 1 & 0 \\ 0 & 0 & 1 \end{bmatrix} + \begin{bmatrix} 0 & t & 0 \\ 0 & 0 & t \\ 0 & 0 & 0 \end{bmatrix} + \begin{bmatrix} 0 & 0 & \frac{t^2}{2} \\ 0 & 0 & 0 \\ 0 & 0 & 0 \end{bmatrix} = \begin{bmatrix} 1 & t & \frac{t^2}{2} \\ 0 & 1 & t \\ 0 & 0 & 1 \end{bmatrix}$$

Thus,

$$e^{\mathbf{A}t} = e^{\mathbf{A}t}e^{\mathbf{N}t} = e^{2t}\mathbf{I}e^{\mathbf{N}t} = e^{2t}e^{\mathbf{N}t} = e^{2t}\begin{bmatrix} 1 & t & \frac{t^2}{2} \\ 0 & 1 & t \\ 0 & 0 & 1 \end{bmatrix}$$

7.48. Using the state variables method, solve the second-order linear differential equation

$$y''(t) + 5y'(t) + 6y(t) = x(t)$$
(7.127)

with the initial conditions y(0) = 2, y'(0) = 1, and  $x(t) = e^{-t}u(t)$  (Prob. 3.38).

Let the state variables  $q_1(t)$  and  $q_2(t)$  be

$$q_1(t) = y(t) \qquad q_2(t) = y'(t)$$

Then the state space representation of Eq. (7.127) is given by [Eq. (7.19)]

$$\dot{\mathbf{q}}(t) = \mathbf{A}\mathbf{q}(t) + \mathbf{b}x(t)$$

$$y(t) = cq(t)$$

$$\mathbf{A} = \begin{bmatrix} 0 & 1 \\ -6 & -5 \end{bmatrix}$$

$$=\begin{bmatrix}0\\1\end{bmatrix}$$
  $\mathbf{c}=\begin{bmatrix}$ 

$$\mathbf{A} = \begin{bmatrix} 0 & 1 \\ -6 & -5 \end{bmatrix} \qquad \mathbf{b} = \begin{bmatrix} 0 \\ 1 \end{bmatrix} \qquad \mathbf{c} = \begin{bmatrix} 1 & 0 \end{bmatrix} \qquad \mathbf{q} \begin{bmatrix} 0 \end{bmatrix} = \begin{bmatrix} q_1(0) \\ q_2(0) \end{bmatrix} = \begin{bmatrix} 2 \\ 1 \end{bmatrix}$$

Thus, by Eq. (7.65)

$$y(t) = \mathbf{c}e^{\mathbf{A}t}\mathbf{q}(0) + \int_0^t \mathbf{c}e^{\mathbf{A}(t-\tau)}\mathbf{b}x(\tau) d\tau$$

with d = 0. Now, from the result from Prob. 7.39

 $e^{\mathbf{A}t} = e^{-2t} \begin{bmatrix} 3 & 1 \\ -6 & -2 \end{bmatrix} + e^{-3t} \begin{bmatrix} -2 & -1 \\ 6 & 3 \end{bmatrix}$ 

and

$$\mathbf{c}e^{\mathbf{A}t}\mathbf{q}(0) = \begin{bmatrix} 1 & 0 \end{bmatrix} \left\{ e^{-2t} \begin{bmatrix} 3 & 1 \\ -6 & -2 \end{bmatrix} + e^{-3t} \begin{bmatrix} -2 & -1 \\ 6 & 3 \end{bmatrix} \right\} \begin{bmatrix} 2 \\ 1 \end{bmatrix}$$
$$= 7e^{-2t} - 5e^{-3t}$$

$$\mathbf{c}e^{\mathbf{A}(t-\tau)}\mathbf{b} = \begin{bmatrix} 1 & 0 \end{bmatrix} \left\{ e^{-2(t-\tau)} \begin{bmatrix} 3 & 1 \\ -6 & -2 \end{bmatrix} + e^{-3(t-\tau)} \begin{bmatrix} -2 & -1 \\ 6 & 3 \end{bmatrix} \right\} \begin{bmatrix} 0 \\ 1 \end{bmatrix}$$

 $=e^{-2(t-\tau)}-e^{-3(t-\tau)}$ 

Thus,

$$y(t) = 7e^{-2t} - 5e^{-3t} + \int_0^t (e^{-2(t-\tau)} - e^{-3(t-\tau)})e^{-\tau} d\tau$$

$$= 7e^{-2t} - 5e^{-3t} + e^{-2t} \int_0^t e^{\tau} d\tau - e^{-3t} \int_0^t e^{2\tau} d\tau$$

$$= \frac{1}{2}e^{-t} + 6e^{-2t} - \frac{9}{2}e^{-3t} \qquad t > 0$$

which is the same result obtained in Prob. 3.38.

**7.49.** Consider the network shown in Fig. 7-20. The initial voltages across the capacitors  $C_1$ and  $C_2$  are  $\frac{1}{2}$  V and 1 V, respectively. Using the state variable method, find the voltages across these capacitors for t > 0. Assume that  $R_1 = R_2 = R_3 = 1$   $\Omega$  and  $C_1 = C_2 = 1 \text{ F}.$ 

Let the state variables  $q_1(t)$  and  $q_2(t)$  be

$$q_1(t) = v_{C_1}(t)$$
  $q_2(t) = v_{C_2}(t)$ 

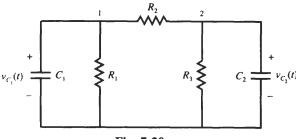


Fig. 7-20

Applying Kirchhoff's current law at nodes 1 and 2, we get

$$C_1 \dot{q}_1(t) + \frac{q_1(t)}{R_1} + \frac{q_1(t) - q_2(t)}{R_2} = 0$$

$$C_2 \dot{q}_2(t) + \frac{q_2(t)}{R_3} + \frac{q_2(t) - q_1(t)}{R_2} = 0$$

Substituting the values of  $R_1$ ,  $R_2$ ,  $R_3$ ,  $C_1$ , and  $C_2$  and rearranging, we obtain

$$\dot{q}_1(t) = -2q_1(t) + q_2(t)$$

$$\dot{q}_2(t) = q_1(t) - 2q_2(t)$$

In matrix form

 $\mathbf{q}(t) = \mathbf{A}\mathbf{q}(t)$   $\mathbf{A} = \begin{bmatrix} -2 & 1\\ 1 & -2 \end{bmatrix} \quad \text{and} \quad \mathbf{q}(0) = \begin{bmatrix} \frac{1}{2}\\ 1 \end{bmatrix}$ 

with

Then, by Eq. (7.63) with x(t) = 0 and using the result from Prob. 7.43, we get

$$\mathbf{q}(t) = e^{\mathbf{A}t}\mathbf{q}(0) = \left\{e^{-t} \begin{bmatrix} \frac{1}{2} & \frac{1}{2} \\ \frac{1}{2} & \frac{1}{2} \end{bmatrix} + e^{-3t} \begin{bmatrix} \frac{1}{2} & -\frac{1}{2} \\ -\frac{1}{2} & \frac{1}{2} \end{bmatrix}\right\} \begin{bmatrix} \frac{1}{2} \\ 1 \end{bmatrix}$$
$$= \begin{bmatrix} \frac{3}{4}e^{-t} - \frac{1}{4}e^{-3t} \\ \frac{3}{4}e^{-t} + \frac{1}{4}e^{-3t} \end{bmatrix}$$

Thus,

$$v_{C_1}(t) = \frac{3}{4}e^{-t} - \frac{1}{4}e^{-3t}$$
 and  $v_{C_2}(t) = \frac{3}{4}e^{-t} + \frac{1}{4}e^{-3t}$ 

- **7.50.** Consider the continuous-time LTI system shown in Fig. 7-21.
  - (a) Is the system asymptotically stable?
  - (b) Find the system function H(s).
  - (c) Is the system BIBO stable?
  - (a) From Fig. 7-21 and choosing the state variables  $q_1(t)$  and  $q_2(t)$  as shown, we obtain

$$\dot{q}_1(t) = q_2(t) + x(t)$$

$$\dot{q}_2(t) = 2q_1(t) + q_2(t) - x(t)$$

$$y(t) = q_1(t) - q_2(t)$$

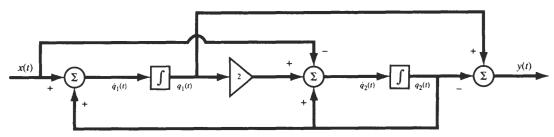


Fig. 7-21

In matrix form

$$\dot{\mathbf{q}}(t) = \mathbf{A}\mathbf{q}(t) + \mathbf{b}x(t)$$

$$y(t) = \mathbf{c}\mathbf{q}(t)$$
where
$$\mathbf{A} = \begin{bmatrix} 0 & 1 \\ 2 & 1 \end{bmatrix} \qquad \mathbf{b} = \begin{bmatrix} 1 \\ -1 \end{bmatrix} \qquad \mathbf{c} = \begin{bmatrix} 1 & -1 \end{bmatrix}$$
Now
$$c(\lambda) = |\lambda \mathbf{I} - \mathbf{A}| = \begin{vmatrix} \lambda & -1 \\ -2 & \lambda - 1 \end{vmatrix} = \lambda^2 - \lambda - 2 = (\lambda + 1)(\lambda - 2)$$

Thus, the eigenvalues of A are  $\lambda_1 = -1$  and  $\lambda_2 = 2$ . Since Re $\{\lambda_2\} > 0$ , the system is not asymptotically stable.

(b) By Eq. (7.52) the system function H(s) is given by

$$H(s) = \mathbf{c}(s\mathbf{I} - \mathbf{A})^{-1}\mathbf{b} = \begin{bmatrix} 1 & -1 \end{bmatrix} \begin{bmatrix} s & -1 \\ -2 & s - 1 \end{bmatrix}^{-1} \begin{bmatrix} 1 \\ -1 \end{bmatrix}$$
$$= \frac{1}{(s+1)(s-2)} \begin{bmatrix} 1 & -1 \end{bmatrix} \begin{bmatrix} s-1 & 1 \\ 2 & s \end{bmatrix} \begin{bmatrix} 1 \\ -1 \end{bmatrix}$$
$$= \frac{2(s-2)}{(s+1)(s-2)} = \frac{2}{s+1}$$

(c) Note that there is pole-zero cancellation in H(s) at s = 2. Thus, the only pole of H(s) is -1 which is located in the left-hand side of the s-plane. Hence, the system is BIBO stable.

Again it is noted that the system is essentially unstable if the system is not initially relaxed.

7.51. Consider an Nth-order continuous-time LTI system with state equation

$$\dot{\mathbf{q}}(t) = \mathbf{A}\mathbf{q}(t) + \mathbf{b}x(t)$$

The system is said to be *controllable* if it is possible to find an input x(t) which will drive the system from  $\mathbf{q}(t_0) = \mathbf{q}_0$  to  $\mathbf{q}(t_1) = \mathbf{q}_1$  in a specified finite time and  $\mathbf{q}_0$  and  $\mathbf{q}_1$  are any finite state vectors. Show that the system is controllable if the *controllability* matrix defined by

$$\mathbf{M}_c = \begin{bmatrix} \mathbf{b} & \mathbf{A}\mathbf{b} & \cdots & \mathbf{A}^{N-1}\mathbf{b} \end{bmatrix} \tag{7.128}$$

has rank N.

We assume that  $t_0 = 0$  and  $\mathbf{q}[0] = \mathbf{0}$ . Then, by Eq. (7.63) we have

$$\mathbf{q}_1 = \mathbf{q}(t_1) = e^{\mathbf{A}t_1} \int_0^{t_1} e^{-\mathbf{A}\tau} \mathbf{b} x(\tau) d\tau$$
 (7.129)

Now, by the Cayley-Hamilton theorem we can express  $e^{-A\tau}$  as

$$e^{-\mathbf{A}\tau} = \sum_{k=0}^{N-1} \alpha_k(\tau) \mathbf{A}^k$$
 (7.130)

Substituting Eq. (7.130) into Eq. (7.129) and rearranging, we get

$$\mathbf{q}_{1} = e^{\mathbf{A}t_{1}} \left[ \sum_{k=0}^{N-1} \mathbf{A}^{k} \mathbf{b} \int_{0}^{t_{1}} \alpha_{k}(\tau) x(\tau) d\tau \right]$$
 (7.131)

Let

$$\int_0^{t_1} \alpha_k(\tau) x(\tau) d\tau = \beta_k$$

Then Eq. (7.131) can be rewritten as

$$e^{-\mathbf{A}t_1}\mathbf{q}_1 = \sum_{k=0}^{N-1} \mathbf{A}^k \mathbf{b} \boldsymbol{\beta}_k$$

or

$$e^{-\mathbf{A}t_1}\mathbf{q}_1 = \begin{bmatrix} \mathbf{b} & \mathbf{A}\mathbf{b} & \cdots & \mathbf{A}^{N-1}\mathbf{b} \end{bmatrix} \begin{bmatrix} \boldsymbol{\beta}_0 \\ \boldsymbol{\beta}_1 \\ \vdots \\ \boldsymbol{\beta}_{N-1} \end{bmatrix}$$
(7.132)

For any given state  $\mathbf{q}_1$  we can determine from Eq. (7.132) unique  $\beta_k$ 's (k = 0, 1, ..., N - 1), and hence x(t), if the coefficients matrix of Eq. (7.132) is nonsingular, that is, the matrix

$$\mathbf{M}_c = \begin{bmatrix} \mathbf{b} & \mathbf{A}\mathbf{b} & \cdots & \mathbf{A}^{N-1}\mathbf{b} \end{bmatrix}$$

has rank N.

7.52. Consider an Nth-order continuous-time LTI system with state space representation

$$\dot{\mathbf{q}}(t) = \mathbf{A}\mathbf{q}(t) + \mathbf{b}x(t)$$
$$y(t) = \mathbf{c}\mathbf{q}(t)$$

The system is said to be *observable* if any initial state  $\mathbf{q}(t_0)$  can be determined by examining the system output y(t) over some finite period of time from  $t_0$  to  $t_1$ . Show that the system is observable if the *observability matrix* defined by

$$\mathbf{M}_{o} = \begin{bmatrix} \mathbf{c} \\ \mathbf{c} \mathbf{A} \\ \vdots \\ \mathbf{c} \mathbf{A}^{N-1} \end{bmatrix}$$
 (7.133)

has rank N.

We prove this by contradiction. Suppose that the rank of  $\mathbf{M}_o$  is less than N. Then there exists an initial state  $\mathbf{q}[0] = \mathbf{q}_0 \neq \mathbf{0}$  such that

$$\mathbf{M}_{o}\mathbf{q}_{0} = \mathbf{0}$$

$$\mathbf{c}\mathbf{q}_{0} = \mathbf{c}\mathbf{A}\mathbf{q}_{0} = \cdots = \mathbf{c}\mathbf{A}^{N-1}\mathbf{q}_{0} = 0$$
(7.134)

Now from Eq. (7.65), for x(t) = 0 and  $t_0 = 0$ ,

$$y(t) = \mathbf{c}e^{\mathbf{A}t}\mathbf{q}_0 \tag{7.135}$$

However, by the Cayley-Hamilton theorem  $e^{\mathbf{A}t}$  can be expressed as

$$e^{\mathbf{A}t} = \sum_{k=0}^{N-1} \alpha_k(t) \mathbf{A}^k$$
 (7.136)

Substituting Eq. (7.136) into Eq. (7.135), we get

$$y(t) = \sum_{k=0}^{N-1} \alpha_k(t) \mathbf{c} \mathbf{A}^k \mathbf{q}_0 = 0$$
 (7.137)

in view of Eq. (7.134). Thus,  $\mathbf{q}_0$  is indistinguishable from the zero state and hence the system is not observable. Therefore, if the system is to be observable, then  $\mathbf{M}_o$  must have rank N.

- **7.53.** Consider the system in Prob. 7.50.
  - (a) Is the system controllable?
  - (b) Is the system observable?
  - (a) From the result from Prob. 7.50 we have

$$\mathbf{A} = \begin{bmatrix} 0 & 1 \\ 2 & 1 \end{bmatrix} \qquad \mathbf{b} = \begin{bmatrix} 1 \\ -1 \end{bmatrix} \qquad \mathbf{c} = \begin{bmatrix} 1 & -1 \end{bmatrix}$$
$$\mathbf{A}\mathbf{b} = \begin{bmatrix} 0 & 1 \\ 2 & 1 \end{bmatrix} \begin{bmatrix} 1 \\ -1 \end{bmatrix} = \begin{bmatrix} -1 \\ 1 \end{bmatrix}$$

Now

and by Eq. (7.128) the controllability matrix is

$$\mathbf{M}_c = \begin{bmatrix} \mathbf{b} & \mathbf{A}\mathbf{b} \end{bmatrix} = \begin{bmatrix} 1 & -1 \\ -1 & 1 \end{bmatrix}$$

and  $|\mathbf{M}_c| = 0$ . Thus, it has a rank less than 2 and hence the system is not controllable.

(b) Similarly,

$$\mathbf{cA} = \begin{bmatrix} 1 & -1 \end{bmatrix} \begin{bmatrix} 0 & 1 \\ 2 & 1 \end{bmatrix} = \begin{bmatrix} -2 & 0 \end{bmatrix}$$

and by Eq. (7.133) the observability matrix is

$$\mathbf{M}_o = \begin{bmatrix} \mathbf{c} \\ \mathbf{c} \mathbf{A} \end{bmatrix} = \begin{bmatrix} 1 & -1 \\ -2 & 0 \end{bmatrix}$$

and  $|\mathbf{M}_o| = -2 \neq 0$ . Thus, its rank is 2 and hence the system is observable.

Note from the result from Prob. 7.50(b) that the system function H(s) has pole-zero cancellation. As in the discrete-time case, if H(s) has pole-zero cancellation, then the system cannot be both controllable and observable.

- **7.54.** Consider the system shown in Fig. 7-22.
  - (a) Is the system controllable?
  - (b) Is the system observable?
  - (c) Find the system function H(s).

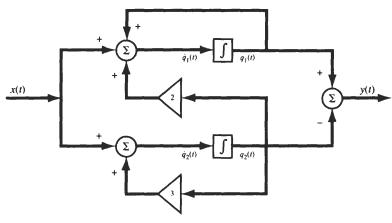


Fig. 7-22

(a) From Fig. 7-22 and choosing the state variables  $q_1(t)$  and  $q_2(t)$  as shown, we have

$$\dot{q}_1(t) = q_1(t) + 2q_2(t) + x(t)$$

$$\dot{q}_2(t) = 3q_2(t) + x(t)$$

$$y(t) = q_1(t) - q_2(t)$$

In matrix form

$$\dot{\mathbf{q}}_{1}(t) = \mathbf{A}\mathbf{q}(t) + \mathbf{b}x(t)$$

$$y(t) = \mathbf{c}\mathbf{q}(t)$$

$$\mathbf{A} = \begin{bmatrix} 1 & 2 \\ 0 & 3 \end{bmatrix} \qquad \mathbf{b} = \begin{bmatrix} 1 \\ 1 \end{bmatrix} \qquad \mathbf{c} = \begin{bmatrix} 1 & -1 \end{bmatrix}$$

$$\mathbf{A}\mathbf{b} = \begin{bmatrix} 1 & 2 \\ 0 & 3 \end{bmatrix} \begin{bmatrix} 1 \\ 1 \end{bmatrix} = \begin{bmatrix} 3 \\ 3 \end{bmatrix}$$

where

Now

and by Eq. (7.128) the controllability matrix is

$$\mathbf{M}_c = \begin{bmatrix} \mathbf{b} & \mathbf{A}\mathbf{b} \end{bmatrix} = \begin{bmatrix} 1 & 3 \\ 1 & 3 \end{bmatrix}$$

and  $|\mathbf{M}_c| = 0$ . Thus, its rank is less than 2 and hence the system is not controllable.

(b) Similarly,

$$\mathbf{cA} = \begin{bmatrix} 1 & -1 \end{bmatrix} \begin{bmatrix} 1 & 2 \\ 0 & 3 \end{bmatrix} = \begin{bmatrix} 1 & -1 \end{bmatrix}$$

and by Eq. (7.133) the observability matrix is

$$\mathbf{M}_o = \begin{bmatrix} \mathbf{c} \\ \mathbf{c} \mathbf{A} \end{bmatrix} = \begin{bmatrix} 1 & -1 \\ 1 & -1 \end{bmatrix}$$

and  $|\mathbf{M}_o| = 0$ . Thus, its rank is less than 2 and hence the system is not observable.

(c) By Eq. (7.52) the system function H(s) is given by

$$H(s) = \mathbf{c}(s\mathbf{I} - \mathbf{A})^{-1}\mathbf{b}$$

$$= \begin{bmatrix} 1 & -1 \end{bmatrix} \begin{bmatrix} s-1 & -2 \\ 0 & s-3 \end{bmatrix}^{-1} \begin{bmatrix} 1 \\ 1 \end{bmatrix}$$

$$= \frac{1}{(s-1)(s-3)} \begin{bmatrix} 1 & -1 \end{bmatrix} \begin{bmatrix} s-3 & 2 \\ 0 & s-1 \end{bmatrix} \begin{bmatrix} 1 \\ 1 \end{bmatrix} = 0$$

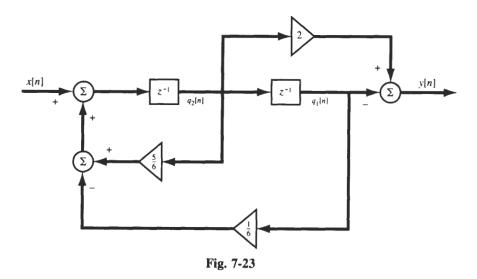
Note that the system is both uncontrollable and unobservable.

## **Supplementary Problems**

**7.55.** Consider the discrete-time LTI system shown in Fig. 7-23. Find the state space representation of the system with the state variables  $q_1[n]$  and  $q_2[n]$  as shown.

Ans.

$$\mathbf{q}[n+1] = \begin{bmatrix} 0 & 1 \\ -\frac{1}{6} & \frac{5}{6} \end{bmatrix} \mathbf{q}[n] + \begin{bmatrix} 0 \\ 1 \end{bmatrix} x[n]$$
$$y[n] = \begin{bmatrix} -1 & 2 \end{bmatrix} \mathbf{q}[n]$$



**7.56.** Consider the discrete-time LTI system shown in Fig. 7-24. Find the state space representation of the system with the state variables  $q_1[n]$  and  $q_2[n]$  as shown.

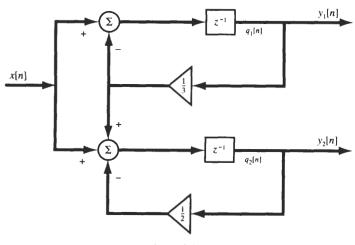


Fig. 7-24

Ans.

$$\mathbf{q}[n+1] = \begin{bmatrix} -\frac{1}{3} & 0\\ \frac{1}{3} & -\frac{1}{2} \end{bmatrix} \mathbf{q}[n] + \begin{bmatrix} 1\\1 \end{bmatrix} x[n]$$
$$y[n] = \begin{bmatrix} 1 & 0\\0 & 1 \end{bmatrix} \mathbf{q}[n]$$

- 7.57. Consider the discrete-time LTI system shown in Fig. 7-25.
  - (a) Find the state space representation of the system with the state variables  $q_1[n]$  and  $q_2[n]$  as shown.
  - (b) Find the system function H(z).
  - (c) Find the difference equation relating x[n] and y[n].

Ans. (a) 
$$\mathbf{q}[n+1] = \begin{bmatrix} 1 & -\frac{1}{2} \\ 1 & 0 \end{bmatrix} \mathbf{q}[n] + \begin{bmatrix} 1 \\ 0 \end{bmatrix} x[n]$$

$$y[n] = \begin{bmatrix} \frac{1}{2} & \frac{1}{4} \end{bmatrix} \mathbf{q}[n] - \frac{1}{6} x[n]$$
(b)  $H(z) = -\frac{1}{6} \frac{z^2 - 4z - 1}{z^2 - z + \frac{1}{2}}$ 

(c) 
$$y[n] - y[n-1] + \frac{1}{2}y[n-2] = -\frac{1}{6}x[n] + \frac{2}{3}x[n-1] + \frac{1}{6}x[n-2]$$

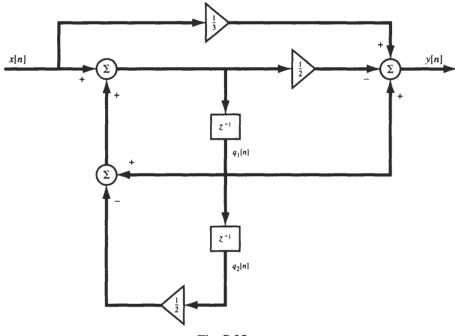


Fig. 7-25

7.58. A discrete-time LTI system is specified by the difference equation

$$y[n] + y[n-1] - 6y[n-2] = 2x[n-1] + x[n-2]$$

Write the two canonical forms of state representation for the system.

Ans. (1) 
$$\mathbf{q}[n+1] = \begin{bmatrix} -1 & 1 \\ 6 & 0 \end{bmatrix} \mathbf{q}[n] + \begin{bmatrix} 2 \\ 1 \end{bmatrix} x[n]$$
$$y[n] = \begin{bmatrix} 1 & 0 \end{bmatrix} \mathbf{q}[n]$$
(2) 
$$\mathbf{v}[n+1] = \begin{bmatrix} 0 & 1 \\ 6 & -1 \end{bmatrix} \mathbf{v}[n] + \begin{bmatrix} 0 \\ 1 \end{bmatrix} x[n]$$
$$y[n] = \begin{bmatrix} 1 & 2 \end{bmatrix} \mathbf{v}[n]$$

7.59. Find  $A^n$  for

$$\mathbf{A} = \begin{bmatrix} 0 & 1 \\ -\frac{1}{6} & \frac{5}{6} \end{bmatrix}$$

- (a) Using the Cayley-Hamilton theorem method.
- (b) Using the diagonalization method.

Ans. 
$$\mathbf{A}^{n} = \begin{bmatrix} -2\left(\frac{1}{2}\right)^{n} + 3\left(\frac{1}{3}\right)^{n} & 6\left(\frac{1}{2}\right)^{n} - 6\left(\frac{1}{3}\right)^{n} \\ -\left(\frac{1}{2}\right)^{n} + \left(\frac{1}{3}\right)^{n} & 3\left(\frac{1}{2}\right)^{n} - 2\left(\frac{1}{3}\right)^{n} \end{bmatrix}$$

**7.60.** Find  $A^n$  for

$$\mathbf{A} = \begin{bmatrix} 3 & 0 & 0 \\ 0 & -2 & 1 \\ 0 & 4 & 1 \end{bmatrix}$$

- (a) Using the spectral decomposition method.
- (b) Using the z-transform method.

Ans. 
$$\mathbf{A}^{n} = \begin{bmatrix} (3)^{n} & 0 & 0 \\ 0 & \frac{1}{5}(2)^{n} + \frac{4}{5}(-3)^{n} & \frac{1}{5}(2)^{n} - \frac{1}{5}(-3)^{n} \\ 0 & \frac{4}{5}(2)^{n} - \frac{4}{5}(-3)^{n} & \frac{4}{5}(2)^{n} - \frac{1}{5}(-3)^{n} \end{bmatrix}$$

7.61. Given a matrix

$$\mathbf{A} = \begin{bmatrix} -1 & 2 & 2 \\ 2 & -1 & 2 \\ 2 & 2 & -1 \end{bmatrix}$$

- (a) Find the minimal polynomial  $m(\lambda)$  of A.
- (b) Using the result from part (a), find  $A^n$ .

Ans. (a) 
$$m(\lambda) = (\lambda - 3)(\lambda + 3) = \lambda^2 - 9$$
  
(b)  $A^n = \frac{1}{3} \begin{bmatrix} 3^n + 2(-3)^n & 3^n - (-3)^n & 3^n - (-3)^n \\ 3^n - (-3)^n & 3^n + 2(-3)^n & 3^n - (-3)^n \\ 3^n - (-3)^n & 3^n - (-3)^n & 3^n + 2(-3)^n \end{bmatrix}$ 

7.62. Consider the discrete-time LTI system with the following state space representation:

$$\mathbf{q}[n+1] = \begin{bmatrix} 0 & 1 & 0 \\ 0 & 0 & 1 \\ 0 & -1 & 2 \end{bmatrix} \mathbf{q}[n] + \begin{bmatrix} 1 \\ 0 \\ 1 \end{bmatrix} x[n]$$
$$y[n] = \begin{bmatrix} 0 & 1 & 0 \end{bmatrix} \mathbf{q}[n]$$

- (a) Find the system function H(z).
- (b) Is the system controllable?
- (c) Is the system observable?

Ans. (a) 
$$H(z) = \frac{1}{(z-1)^2}$$

- (b) The system is controllable.
- (c) The system is not observable.
- **7.63.** Consider the discrete-time LTI system in Prob. 7.55.
  - (a) Is the system asymptotically stable?
  - (b) Is the system BIBO stable?
  - (c) Is the system controllable?
  - (d) Is the system observable?
  - Ans. (a) The system is asymptotically stable.
    - (b) The system is BIBO stable.
    - (c) The system is controllable.
    - (d) The system is not observable.
- 7.64. The controllability and observability of an LTI system may be investigated by diagonalizing the system matrix A. A system with a state space representation

$$\mathbf{v}[n+1] = \mathbf{\Lambda}\mathbf{v}[n] + \hat{\mathbf{b}}x[n]$$
$$y[n] = \hat{\mathbf{c}}\mathbf{v}[n]$$

(where  $\Lambda$  is a diagonal matrix) is controllable if the vector  $\hat{\mathbf{b}}$  has no zero elements, and it is observable if the vector  $\hat{\mathbf{c}}$  has no zero elements. Consider the discrete-time LTI system in Prob. 7.55.

- (a) Let  $\mathbf{v}[n] = \mathbf{Tq}[n]$ . Find the matrix T such that the new state space representation will have a diagonal system matrix.
- (b) Write the new state space representation of the system.
- (c) Using the result from part (b), investigate the controllability and observability of the system.

Ans. (a) 
$$\mathbf{T} = \begin{bmatrix} 1 & -2 \\ -1 & 3 \end{bmatrix}$$
(b) 
$$\mathbf{v}[n+1] = \begin{bmatrix} \frac{1}{3} & 0 \\ 0 & \frac{1}{2} \end{bmatrix} \mathbf{v}[n] + \begin{bmatrix} -2 \\ 3 \end{bmatrix} x[n]$$

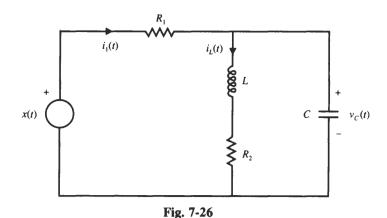
$$y[n] = [-1 \quad 0] \mathbf{v}[n]$$

(c) The system is controllable but not observable.

**7.65.** Consider the network shown in Fig. 7-26. Find a state space representation for the network with the state variables  $q_1(t) = i_L(t)$ ,  $q_2(t) = v_C(t)$  and outputs  $y_1(t) = i_1(t)$ ,  $y_2(t) = v_C(t)$ , assuming  $R_1 = R_2 = 1 \Omega$ , L = 1 H, and C = 1 F.

Ans. 
$$\dot{\mathbf{q}}(t) = \begin{bmatrix} -1 & 1 \\ -1 & -1 \end{bmatrix} \mathbf{q}(t) + \begin{bmatrix} 0 \\ 1 \end{bmatrix} x(t)$$

$$\mathbf{y}(t) = \begin{bmatrix} 0 & -1 \\ 0 & 1 \end{bmatrix} \mathbf{q}(t) + \begin{bmatrix} 1 \\ 0 \end{bmatrix} x(t)$$

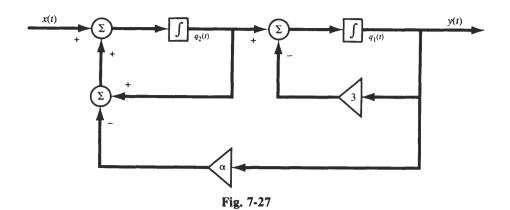


**7.66.** Consider the continuous-time LTI system shown in Fig. 7-27.

- (a) Find the state space representation of the system with the state variables  $q_1(t)$  and  $q_2(t)$  as shown.
- (b) For what values of  $\alpha$  will the system be asymptotically stable?

Ans. (a) 
$$\dot{\mathbf{q}}(t) = \begin{bmatrix} -3 & 1 \\ -\alpha & 1 \end{bmatrix} \mathbf{q}(t) + \begin{bmatrix} 0 \\ 1 \end{bmatrix} x(t)$$

$$y(t) = \begin{bmatrix} 1 & 0 \end{bmatrix} \mathbf{q}(t)$$
(b)  $\alpha \ge 4$ 



7.67. A continuous-time LTI system is described by

$$H(s) = \frac{3s^2 - 1}{s^3 + 3s^2 - s - 2}$$

Write the two canonical forms of state representation for the system.

Ans. (1) 
$$\dot{\mathbf{q}}(t) = \begin{bmatrix} -3 & 1 & 0 \\ 1 & 0 & 1 \\ 2 & 0 & 0 \end{bmatrix} \mathbf{q}(t) + \begin{bmatrix} 3 \\ 0 \\ -1 \end{bmatrix} x(t)$$

$$y(t) = \begin{bmatrix} 1 & 0 & 0 \end{bmatrix} \mathbf{q}(t)$$
(2)  $\dot{\mathbf{v}}(t) = \begin{bmatrix} 0 & 1 & 0 \\ 0 & 0 & 1 \\ 2 & 1 & -3 \end{bmatrix} \mathbf{v}(t) + \begin{bmatrix} 0 \\ 0 \\ 1 \end{bmatrix} x(t)$ 

$$y(t) = \begin{bmatrix} -1 & 0 & 3 \end{bmatrix} \mathbf{v}(t)$$

- **7.68.** Consider the continuous-time LTI system shown in Fig. 7-28.
  - (a) Find the state space representation of the system with the state variables  $q_1(t)$  and  $q_2(t)$  as shown.
  - (b) Is the system asymptotically stable?
  - (c) Find the system function H(s).
  - (d) Is the system BIBO stable?

Ans. (a) 
$$\dot{\mathbf{q}}(t) = \begin{bmatrix} -2 & -3 \\ 0 & 1 \end{bmatrix} \mathbf{q}(t) + \begin{bmatrix} 0 \\ 1 \end{bmatrix} x(t)$$
  
$$y(t) = \begin{bmatrix} 1 & 1 \end{bmatrix} \mathbf{q}(t)$$

- (b) The system is not asymptotically stable.
- $(c) \quad H(s) = \frac{1}{s+2}$
- (d) The system is BIBO stable.

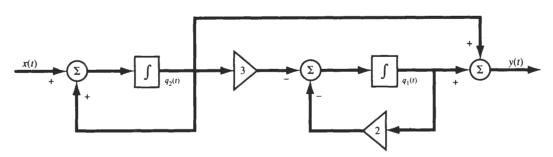


Fig. 7-28

**7.69.** Find  $e^{\mathbf{A}t}$  for

$$\mathbf{A} = \begin{bmatrix} -1 & 1 \\ -1 & -1 \end{bmatrix}$$

(a) Using the Cayley-Hamilton theorem method.

(b) Using the spectral decomposition method.

Ans. 
$$e^{At} = e^{-t} \begin{bmatrix} \cos t & \sin t \\ -\sin t & \cos t \end{bmatrix}$$

**7.70.** Consider the matrix **A** in Prob. 7.69. Find  $e^{-\mathbf{A}t}$  and show that  $e^{-\mathbf{A}t} = [e^{\mathbf{A}t}]^{-1}$ .

Ans. 
$$e^{-At} = e^{t} \begin{bmatrix} \cos t & -\sin t \\ \sin t & \cos t \end{bmatrix}$$

7.71. Find  $e^{\mathbf{A}t}$  for

$$\mathbf{A} = \begin{bmatrix} 0 & 1 \\ -2 & -3 \end{bmatrix}$$

- (a) Using the diagonalization method.
- (b) Using the Laplace transform method.

Ans. 
$$e^{\mathbf{A}t} = \begin{bmatrix} 2e^{-t} - e^{-2t} & e^{-t} - e^{-2t} \\ -2e^{-t} + 2e^{-2t} & -e^{-t} + 2e^{-2t} \end{bmatrix}$$

7.72. Consider the network in Prob. 7.65 (Fig. 7.26). Find  $v_c(t)$  if x(t) = u(t) under an initially relaxed condition.

Ans. 
$$v_C(t) = \frac{1}{2}(1 + e^{-t}\sin t - e^{-t}\cos t), t > 0$$

7.73. Using the state space method, solve the linear differential equation

$$y''(t) + 3y'(t) + 2y(t) = 0$$

with the initial conditions y(0) = 0, y'(0) = 1.

Ans. 
$$y(t) = e^{-t} - e^{-2t}, t > 0$$

7.74. As in the discrete-time case, controllability and observability of a continuous-time LTI system may be investigated by diagonalizing the system matrix A. A system with state space representation

$$\dot{\mathbf{v}}(t) = \mathbf{\Lambda}\mathbf{v}(t) + \hat{\mathbf{b}}x(y)$$
$$y(t) = \hat{\mathbf{c}}\mathbf{v}(t)$$

where  $\Lambda$  is a diagonal matrix, is controllable if the vector  $\hat{\mathbf{b}}$  has no zero elements and is observable if the vector  $\hat{\mathbf{c}}$  has no zero elements. Consider the continuous-time system in Prob. 7.50.

- (a) Find a new state space representation of the system by diagonalizing the system matrix A.
- (b) Is the system controllable?
- (c) Is the system observable?

Ans. (a) 
$$\dot{\mathbf{v}}(t) = \begin{bmatrix} -1 & 0 \\ 0 & 2 \end{bmatrix} \mathbf{v}(t) + \begin{bmatrix} 1 \\ 0 \end{bmatrix} \mathbf{x}(t)$$
  
$$\mathbf{y}(t) = \begin{bmatrix} 2 & -1 \end{bmatrix} \mathbf{v}(t)$$

- (b) The system is not controllable.
- (c) The system is observable.

## Appendix A

## **Review of Matrix Theory**

#### A.1 MATRIX NOTATION AND OPERATIONS

#### A. Definitions:

1. An  $m \times n$  matrix A is a rectangular array of elements having m rows and n columns and is denoted as

$$\mathbf{A} = \begin{bmatrix} a_{11} & a_{12} & \cdots & a_{1n} \\ a_{21} & a_{22} & \cdots & a_{2n} \\ \vdots & \vdots & \ddots & \vdots \\ a_{m1} & a_{m2} & \cdots & a_{mn} \end{bmatrix} = \begin{bmatrix} a_{ij} \end{bmatrix}_{m \times n}$$
(A.1)

When m = n, A is called a square matrix of order n.

2. A  $1 \times n$  matrix is called an *n*-dimensional row vector:

$$\begin{bmatrix} a_{11} & a_{12} & \cdots & a_{1n} \end{bmatrix} \tag{A.2}$$

An  $m \times 1$  matrix is called an m-dimensional column vector:

$$\begin{bmatrix} a_{11} \\ a_{21} \\ \vdots \\ a_{m1} \end{bmatrix} \tag{A.3}$$

- 3. A zero matrix 0 is a matrix having all its elements zero.
- 4. A diagonal matrix **D** is a square matrix in which all elements not on the main diagonal are zero:

$$\mathbf{D} = \begin{bmatrix} d_1 & 0 & \cdots & 0 \\ 0 & d_2 & \cdots & 0 \\ \vdots & \vdots & \ddots & \vdots \\ 0 & 0 & \cdots & d_n \end{bmatrix}$$
 (A.4)

Sometimes the diagonal matrix  $\mathbf{D}$  in Eq. (A.4) is expressed as

$$\mathbf{D} = \operatorname{diag}(d_1 \quad d_2 \quad \cdots \quad d_n) \tag{A.5}$$

5. The *identity* (or *unit*) matrix I is a diagonal matrix with all of its diagonal elements equal to 1.

$$\mathbf{I} = \begin{bmatrix} 1 & 0 & \cdots & 0 \\ 0 & 1 & \cdots & 0 \\ \vdots & \vdots & \ddots & \vdots \\ 0 & 0 & \cdots & 1 \end{bmatrix} \tag{A.6}$$

#### **B.** Operations:

Let  $\mathbf{A} = [a_{ij}]_{m \times n}$ ,  $\mathbf{B} = [b_{ij}]_{m \times n}$ , and  $\mathbf{C} = [c_{ij}]_{m \times n}$ .

a. Equality of Two Matrices:

$$\mathbf{A} = \mathbf{B} \Longrightarrow a_{ii} = b_{ii} \tag{A.7}$$

b. Addition:

$$\mathbf{C} = \mathbf{A} + \mathbf{B} \Longrightarrow c_{ii} = a_{ii} + b_{ii} \tag{A.8}$$

c. Multiplication by a Scalar:

$$\mathbf{B} = \alpha \mathbf{A} \Longrightarrow b_{ij} = \alpha a_{ij} \tag{A.9}$$

If  $\alpha = -1$ , then  $\mathbf{B} = -\mathbf{A}$  is called the *negative* of  $\mathbf{A}$ .

#### **EXAMPLE A.1** Let

$$\mathbf{A} = \begin{bmatrix} 1 & 2 & 3 \\ -1 & 0 & 4 \end{bmatrix} \qquad \mathbf{B} = \begin{bmatrix} 2 & 0 & -1 \\ 4 & 1 & -2 \end{bmatrix}$$

$$\mathbf{A} + \mathbf{B} = \begin{bmatrix} 1+2 & 2+0 & 3-1 \\ -1+4 & 0+1 & 4-2 \end{bmatrix} = \begin{bmatrix} 3 & 2 & 2 \\ 3 & 1 & 2 \end{bmatrix}$$

$$-\mathbf{B} = (-1)\mathbf{B} = \begin{bmatrix} -2 & 0 & 1 \\ -4 & -1 & 2 \end{bmatrix}$$

$$\mathbf{A} - \mathbf{B} = \begin{bmatrix} 1-2 & 2-0 & 3+1 \\ -1-4 & 0-1 & 4+2 \end{bmatrix} = \begin{bmatrix} -1 & 2 & 4 \\ -5 & -1 & 6 \end{bmatrix}$$

Notes:

Then

1. 
$$A = B$$
 and  $B = C \Rightarrow A = C$ 

2. 
$$A + B = B + A$$

3. 
$$(A + B) + C = A + (B + C)$$

4. 
$$A + 0 = 0 + A = A$$
 (A.10)

5. 
$$A - A = A + (-A) = 0$$

6. 
$$(\alpha + \beta)\mathbf{A} = \alpha \mathbf{A} + \alpha \mathbf{B}$$

7. 
$$\alpha(\mathbf{A} + \mathbf{B}) = \alpha \mathbf{A} + \alpha \mathbf{B}$$

8. 
$$\alpha(\beta \mathbf{A}) = (\alpha \beta) \mathbf{A} = \beta(\alpha \mathbf{A})$$

d. Multiplication:

Let  $A = [a_{ij}]_{m \times n}$ ,  $B = [b_{ij}]_{n \times p}$ , and  $C = [c_{ij}]_{m \times p}$ .

$$\mathbf{C} = \mathbf{AB} \Longrightarrow c_{ij} = \sum_{k=1}^{n} a_{ik} b_{kj} \tag{A.11}$$

The matrix product AB is defined only when the number of columns of A is equal to the number of rows of B. In this case A and B are said to be *conformable*.

#### **EXAMPLE A.2** Let

$$\mathbf{A} = \begin{bmatrix} 0 & -1 \\ 1 & 2 \\ 2 & -3 \end{bmatrix} \qquad \mathbf{B} = \begin{bmatrix} 1 & 2 \\ 3 & -1 \end{bmatrix}$$

Then

$$\mathbf{AB} = \begin{bmatrix} 0 & -1 \\ 1 & 2 \\ 2 & -3 \end{bmatrix} \begin{bmatrix} 1 & 2 \\ 3 & -1 \end{bmatrix} = \begin{bmatrix} 0(1) + (-1)3 & 0(2) + (-1)(-1) \\ 1(1) + 2(3) & 1(2) + 2(-1) \\ 2(1) + (-3)3 & 2(2) + (-3)(-1) \end{bmatrix} = \begin{bmatrix} -3 & 1 \\ 7 & 0 \\ -7 & 7 \end{bmatrix}$$

but BA is not defined.

Furthermore, even if both AB and BA are defined, in general

$$\mathbf{AB} \neq \mathbf{BA} \tag{A.12}$$

#### **EXAMPLE A.3** Let

Then

$$\mathbf{A} = \begin{bmatrix} 0 & -1 \\ 1 & 2 \end{bmatrix} \qquad \mathbf{B} = \begin{bmatrix} 1 & 2 \\ 3 & -1 \end{bmatrix}$$

$$\mathbf{AB} = \begin{bmatrix} 0 & -1 \\ 1 & 2 \end{bmatrix} \begin{bmatrix} 1 & 2 \\ 3 & -1 \end{bmatrix} = \begin{bmatrix} -3 & 1 \\ 7 & 0 \end{bmatrix}$$

$$\mathbf{BA} = \begin{bmatrix} 1 & 2 \\ 3 & -1 \end{bmatrix} \begin{bmatrix} 0 & -1 \\ 1 & 2 \end{bmatrix} = \begin{bmatrix} 2 & 3 \\ -1 & -5 \end{bmatrix} \neq \mathbf{AB}$$

An example of the case where AB = BA follows.

#### **EXAMPLE A.4** Let

$$\mathbf{A} = \begin{bmatrix} 1 & 0 \\ 0 & 3 \end{bmatrix} \qquad \mathbf{B} = \begin{bmatrix} 2 & 0 \\ 0 & 4 \end{bmatrix}$$
$$\mathbf{AB} = \mathbf{BA} = \begin{bmatrix} 2 & 0 \\ 0 & 12 \end{bmatrix}$$

Then

Notes:

1. 
$$A0 = 0A = 0$$

$$2. \quad AI = IA = A$$

$$3. \quad (\mathbf{A} + \mathbf{B})\mathbf{C} = \mathbf{A}\mathbf{C} + \mathbf{B}\mathbf{C} \tag{A.13}$$

4. 
$$A(B+C) = AB + AC$$

5. 
$$(AB)C = A(BC) = ABC$$

6. 
$$\alpha(AB) = (\alpha A)B = A(\alpha B)$$

It is important to note that AB = 0 does not necessarily imply A = 0 or B = 0.

#### **EXAMPLE A.5** Let

$$\mathbf{A} = \begin{bmatrix} 2 & 1 \\ 2 & 1 \end{bmatrix} \qquad \mathbf{B} = \begin{bmatrix} 1 & 1 \\ -2 & -2 \end{bmatrix}$$
$$\mathbf{AB} = \begin{bmatrix} 2 & 1 \\ 2 & 1 \end{bmatrix} \begin{bmatrix} 1 & 1 \\ -2 & -2 \end{bmatrix} = \begin{bmatrix} 0 & 0 \\ 0 & 0 \end{bmatrix} = \mathbf{0}$$

Then

#### A.2 TRANSPOSE AND INVERSE

#### A. Transpose:

Let A be an  $n \times m$  matrix. The *transpose* of A, denoted by  $A^T$ , is an  $m \times n$  matrix formed by interchanging the rows and columns of A.

$$\mathbf{B} = \mathbf{A}^T \Longrightarrow b_{ij} = a_{ji} \tag{A.14}$$

#### **EXAMPLE A.6**

$$\mathbf{A} = \begin{bmatrix} 1 & 2 & 3 \\ -1 & 0 & 4 \end{bmatrix} \qquad \mathbf{A}^T = \begin{bmatrix} 1 & 2 & 3 \\ -1 & 0 & 4 \end{bmatrix}^T = \begin{bmatrix} 1 & -1 \\ 2 & 0 \\ 3 & 4 \end{bmatrix}$$

If  $A^T = A$ , then A is said to be symmetric, and if  $A^T = -A$ , then A is said to be skew-symmetric.

#### **EXAMPLE A.7** Let

$$\mathbf{A} = \begin{bmatrix} 1 & 2 & 3 \\ 2 & 4 & -1 \\ 3 & -1 & 5 \end{bmatrix} \qquad \mathbf{B} = \begin{bmatrix} 0 & 1 & -2 \\ -1 & 0 & 3 \\ 2 & -3 & 0 \end{bmatrix}$$

Then A is a symmetric matrix and B is a skew-symmetric matrix.

Note that if a matrix is skew-symmetric, then its diagonal elements are all zero.

Notes:

1. 
$$(\mathbf{A}^T)^T = \mathbf{A}$$
  
2.  $(\mathbf{A} + \mathbf{B})^T = \mathbf{A}^T + \mathbf{B}^T$   
3.  $(\alpha \mathbf{A})^T = \alpha \mathbf{A}^T$   
4.  $(\mathbf{A}\mathbf{B})^T = \mathbf{B}^T \mathbf{A}^T$ 

#### **B.** Inverses:

A matrix A is said to be *invertible* if there exists a matrix B such that

$$\mathbf{B}\mathbf{A} = \mathbf{A}\mathbf{B} = \mathbf{I} \tag{A.16a}$$

The matrix **B** is called the *inverse* of **A** and is denoted by  $A^{-1}$ . Thus,

$$\mathbf{A}^{-1}\mathbf{A} = \mathbf{A}\mathbf{A}^{-1} = \mathbf{I} \tag{A.16b}$$

#### **EXAMPLE A.8**

$$\begin{bmatrix} 2 & 1 \\ 1 & 1 \end{bmatrix} \begin{bmatrix} 1 & -1 \\ -1 & 2 \end{bmatrix} = \begin{bmatrix} 1 & -1 \\ -1 & 2 \end{bmatrix} \begin{bmatrix} 2 & 1 \\ 1 & 1 \end{bmatrix} = \begin{bmatrix} 1 & 0 \\ 0 & 1 \end{bmatrix}$$

Thus,

$$\begin{bmatrix} 2 & 1 \\ 1 & 1 \end{bmatrix}^{-1} = \begin{bmatrix} 1 & -1 \\ -1 & 2 \end{bmatrix}$$

Notes:

1. 
$$(\mathbf{A}^{-1})^{-1} = \mathbf{A}$$
  
2.  $(\mathbf{A}^{-1})^{T} = (\mathbf{A}^{T})^{-1}$   
3.  $(\alpha \mathbf{A})^{-1} = \frac{1}{\alpha} \mathbf{A}^{-1}$   
4.  $(\mathbf{A}\mathbf{B})^{-1} = \mathbf{B}^{-1} \mathbf{A}^{-1}$ 

Note that if A is invertible, then AB = 0 implies that B = 0 since

$$A^{-1}AB = IB = B = A^{-1}0 = 0$$

#### A.3 LINEAR INDEPENDENCE AND RANK

#### A. Linear independence:

Let  $A = [\mathbf{a}_1 \ \mathbf{a}_2 \ \cdots \ \mathbf{a}_n]$ , where  $\mathbf{a}_i$  denotes the *i*th column vector of A. A set of column vectors  $\mathbf{a}_i$  (i = 1, 2, ..., n) is said to be *linearly dependent* if there exist numbers  $\alpha_i$  (i = 1, 2, ..., n) not all zero such that

$$\alpha_1 \mathbf{a}_1 + \alpha_2 \mathbf{a}_2 + \dots + \alpha_n \mathbf{a}_n = \mathbf{0} \tag{A.18}$$

If Eq. (A.18) holds only for all  $\alpha_i = 0$ , then the set is said to be linearly independent.

#### **EXAMPLE A.9** Let

$$\mathbf{a}_1 = \begin{bmatrix} 1 \\ -1 \\ 0 \end{bmatrix} \qquad \mathbf{a}_2 = \begin{bmatrix} 2 \\ 1 \\ -1 \end{bmatrix} \qquad \mathbf{a}_3 = \begin{bmatrix} 4 \\ 5 \\ -3 \end{bmatrix}$$

Since  $2\mathbf{a}_1 + (-3)\mathbf{a}_2 + \mathbf{a}_3 = \mathbf{0}$ ,  $\mathbf{a}_1$ ,  $\mathbf{a}_2$ , and  $\mathbf{a}_3$  are linearly dependent. Let

$$\mathbf{d}_1 = \begin{bmatrix} 1 \\ 0 \\ 0 \end{bmatrix} \qquad \mathbf{d}_2 = \begin{bmatrix} 0 \\ 1 \\ 0 \end{bmatrix} \qquad \mathbf{d}_3 = \begin{bmatrix} 0 \\ 0 \\ 1 \end{bmatrix}$$

Then

$$\alpha_1 \mathbf{d}_1 + \alpha_2 \mathbf{d}_2 + \alpha_3 \mathbf{d}_3 = \begin{bmatrix} \alpha_1 \\ \alpha_2 \\ \alpha_3 \end{bmatrix} = \begin{bmatrix} 0 \\ 0 \\ 0 \end{bmatrix}$$

implies that  $\alpha_1 = \alpha_2 = \alpha_3 = 0$ . Thus,  $\mathbf{d}_1$ ,  $\mathbf{d}_2$ , and  $\mathbf{d}_3$  are linearly independent.

#### B. Rank of a Matrix:

The number of linearly independent column vectors in a matrix **A** is called the *column* rank of **A**, and the number of linearly independent row vectors in a matrix **A** is called the row rank of **A**. It can be shown that

Rank of 
$$A = \text{column rank of } A = \text{row rank of } A$$
 (A.19)

Note:

If the rank of an  $N \times N$  matrix **A** is N, then **A** is invertible and  $\mathbf{A}^{-1}$  exists.

#### A.4 DETERMINANTS

#### A. Definitions:

Let  $A = [a_{ij}]$  be a square matrix of order N. We associate with A a certain number called its *determinant*, denoted by det A or |A|. Let  $M_{ij}$  be the square matrix of order (N-1) obtained from A by deleting the ith row and jth column. The number  $A_{ij}$  defined by

$$A_{ij} = (-1)^{i+j} |\mathbf{M}_{ij}| \tag{A.20}$$

is called the *cofactor* of  $a_{ij}$ . Then det A is obtained by

$$\det \mathbf{A} = |\mathbf{A}| = \sum_{k=1}^{N} a_{ik} A_{ik} \qquad i = 1, 2, ..., N$$
 (A.21a)

or

$$\det \mathbf{A} = |\mathbf{A}| = \sum_{k=1}^{N} a_{kj} A_{kj} \qquad j = 1, 2, ..., N$$
 (A.21b)

Equation (A.21a) is known as the *Laplace expansion* of |A| along the *i*th row, and Eq. (A.21b) the Laplace expansion of |A| along the *j*th column.

#### **EXAMPLE A.10** For a $1 \times 1$ matrix,

$$\mathbf{A} = [a_{11}] \longrightarrow |\mathbf{A}| = a_{11} \tag{A.22}$$

For a  $2 \times 2$  matrix,

$$\mathbf{A} = \begin{bmatrix} a_{11} & a_{12} \\ a_{21} & a_{22} \end{bmatrix} \longrightarrow |\mathbf{A}| = \begin{vmatrix} a_{11} & a_{12} \\ a_{21} & a_{22} \end{vmatrix} = a_{11}a_{22} - a_{12}a_{21}$$
 (A.23)

For a  $3 \times 3$  matrix.

$$\mathbf{A} = \begin{bmatrix} a_{11} & a_{12} & a_{13} \\ a_{21} & a_{22} & a_{23} \\ a_{31} & a_{32} & a_{33} \end{bmatrix}$$

Using Eqs. (A.21a) and (A.23), we obtain

$$|\mathbf{A}| = \begin{vmatrix} a_{11} & a_{12} & a_{13} \\ a_{21} & a_{22} & a_{23} \\ a_{31} & a_{32} & a_{33} \end{vmatrix} = a_{11} \begin{vmatrix} a_{22} & a_{23} \\ a_{32} & a_{33} \end{vmatrix} - a_{12} \begin{vmatrix} a_{21} & a_{23} \\ a_{31} & a_{33} \end{vmatrix} + a_{13} \begin{vmatrix} a_{21} & a_{22} \\ a_{31} & a_{32} \end{vmatrix}$$

$$= a_{11} a_{22} a_{33} + a_{12} a_{23} a_{31} + a_{13} a_{21} a_{32} - a_{11} a_{23} a_{32} - a_{12} a_{21} a_{33} - a_{13} a_{22} a_{31}$$

$$(A.24)$$

#### B. Determinant Rank of a Matrix:

The determinant rank of a matrix A is defined as the order of the largest square submatrix M of A such that det  $M \neq 0$ . It can be shown that the rank of A is equal to the determinant rank of A.

#### **EXAMPLE A.11** Let

$$\mathbf{A} = \begin{bmatrix} 1 & 2 & 4 \\ -1 & 1 & 5 \\ 0 & -1 & -3 \end{bmatrix}$$

Note that |A| = 0. One of the largest submatrices whose determinant is not equal to zero is

$$\begin{bmatrix} 1 & 2 \\ -1 & 1 \end{bmatrix}$$

Hence the rank of the matrix A is 2. (See Example A.9.)

#### C. Inverse of a Matrix:

Using determinants, the inverse of an  $N \times N$  matrix A can be computed as

$$\mathbf{A}^{-1} = \frac{1}{\det \mathbf{A}} \operatorname{adj} \mathbf{A} \tag{A.25}$$

and

$$\operatorname{adj} \mathbf{A} = \begin{bmatrix} A_{11} & A_{21} & \cdots & A_{N1} \\ A_{12} & A_{22} & \cdots & A_{N2} \\ \vdots & \vdots & \ddots & \vdots \\ A_{1N} & A_{2N} & \cdots & A_{NN} \end{bmatrix}$$
 (A.26)

where  $A_{ij}$  is the cofactor of  $a_{ij}$  defined in Eq. (A.20) and "adj" stands for the *adjugate* (or *adjoint*). Formula (A.25) is used mainly for N = 2 and N = 3.

#### **EXAMPLE A.12** Let

$$\mathbf{A} = \begin{bmatrix} 1 & 0 & -3 \\ 1 & 2 & 0 \\ 3 & -1 & -2 \end{bmatrix}$$

Then

$$|\mathbf{A}| = 1 \begin{vmatrix} 2 & 0 \\ -1 & -2 \end{vmatrix} - 3 \begin{vmatrix} 1 & 2 \\ 3 & -1 \end{vmatrix} = -4 - 3(-7) = 17$$

$$\text{adj } \mathbf{A} = \begin{bmatrix} \begin{vmatrix} 2 & 0 \\ -1 & -2 \end{vmatrix} & - \begin{vmatrix} 0 & -3 \\ -1 & -2 \end{vmatrix} & \begin{vmatrix} 0 & -3 \\ 2 & 0 \end{vmatrix} \\ - \begin{vmatrix} 1 & 0 \\ 3 & -2 \end{vmatrix} & \begin{vmatrix} 1 & -3 \\ 3 & -2 \end{vmatrix} & - \begin{vmatrix} 1 & 0 \\ 3 & -1 \end{vmatrix} & \begin{vmatrix} 1 & 0 \\ 3 & -1 \end{vmatrix} \end{bmatrix} = \begin{bmatrix} -4 & 3 & 6 \\ 2 & 7 & -3 \\ -7 & 1 & 2 \end{bmatrix}$$

Thus,

$$\mathbf{A}^{-1} = \frac{1}{17} \begin{bmatrix} -4 & 3 & 6\\ 2 & 7 & -3\\ -7 & 1 & 2 \end{bmatrix}$$

For a  $2 \times 2$  matrix,

$$\begin{bmatrix} a_{11} & a_{12} \\ a_{21} & a_{22} \end{bmatrix}^{-1} = \frac{1}{a_{11}a_{22} - a_{12}a_{21}} \begin{bmatrix} a_{22} & -a_{12} \\ -a_{21} & a_{11} \end{bmatrix}$$
 (A.27)

From Eq. (A.25) we see that if det A = 0, then  $A^{-1}$  does not exist. The matrix A is called *singular* if det A = 0, and *nonsingular* if det  $A \neq 0$ . Thus, if a matrix is nonsingular, then it is invertible and  $A^{-1}$  exists.

#### A.5 EIGENVALUES AND EIGENVECTORS

#### A. Definitions:

Let A be an  $N \times N$  matrix. If

$$\mathbf{A}\mathbf{x} = \lambda \mathbf{x} \tag{A.28}$$

for some scalar  $\lambda$  and nonzero column vector  $\mathbf{x}$ , then  $\lambda$  is called an eigenvalue (or characteristic value) of  $\mathbf{A}$  and  $\mathbf{x}$  is called an eigenvector associated with  $\lambda$ .

## **B.** Characteristic Equation:

Equation (A.28) can be rewritten as

$$(\lambda \mathbf{I} - \mathbf{A})\mathbf{x} = \mathbf{0} \tag{A.29}$$

where I is the identity matrix of Nth order. Equation (A.29) will have a nonzero eigenvector x only if  $\lambda I - A$  is singular, that is,

$$|\lambda \mathbf{I} - \mathbf{A}| = 0 \tag{A.30}$$

which is called the *characteristic equation* of A. The polynomial  $c(\lambda)$  defined by

$$c(\lambda) = |\lambda \mathbf{I} - \mathbf{A}| = \lambda^N + c_{N-1} \lambda^{N-1} + \dots + c_1 \lambda + c_0 \tag{A.31}$$

is called the *characteristic polynomial* of A. Now if  $\lambda_1, \lambda_2, \dots, \lambda_i$  are distinct eigenvalues of A, then we have

$$c(\lambda) = (\lambda - \lambda_1)^{m_1} (\lambda - \lambda_2)^{m_2} \cdots (\lambda - \lambda_i)^{m_i} \tag{A.32}$$

where  $m_1 + m_2 + \cdots + m_i = N$  and  $m_i$  is called the algebraic multiplicity of  $\lambda_i$ .

#### **THEOREM A.1:**

Let  $\lambda_k$  (k = 1, 2, ..., i) be the distinct eigenvalues of A and let  $\mathbf{x}_k$  be the eigenvectors associated with the eigenvalues  $\lambda_k$ . Then the set of eigenvectors  $\mathbf{x}_1, \mathbf{x}_2, ..., \mathbf{x}_i$  are linearly independent.

**Proof.** The proof is by contradiction. Suppose that  $x_1, x_2, ..., x_i$  are linearly dependent. Then there exists  $\alpha_1, \alpha_2, ..., \alpha_i$  not all zero such that

$$\alpha_1 \mathbf{x}_1 + \alpha_2 \mathbf{x}_2 + \dots + \alpha_i \mathbf{x}_i = \sum_{k=1}^i \alpha_k \mathbf{x}_k = \mathbf{0}$$
 (A.33)

Assuming  $\alpha_1 \neq 0$ , then by Eq. (A.33) we have

$$(\lambda_2 \mathbf{I} - \mathbf{A})(\lambda_3 \mathbf{I} - \mathbf{A}) \cdots (\lambda_i \mathbf{I} - \mathbf{A}) \left[ \sum_{k=1}^i \alpha_k \mathbf{x}_k \right] = \mathbf{0}$$
 (A.34)

Now by Eq. (A.28)

$$(\lambda_{j}\mathbf{I} - \mathbf{A})\mathbf{x}_{k} = (\lambda_{j} - \lambda_{k})\mathbf{x}_{k} \qquad j \neq k$$
$$(\lambda_{k}\mathbf{I} - \mathbf{A})\mathbf{x}_{k} = \mathbf{0}$$

and

Then Eq. (A.34) can be written as

$$\alpha_1(\lambda_2 - \lambda_1)(\lambda_3 - \lambda_1) \cdots (\lambda_i - \lambda_1) \mathbf{x}_1 = \mathbf{0} \tag{A.35}$$

Since  $\lambda_k$  (k = 1, 2, ..., i) are distinct, Eq. (A.35) implies that  $\alpha_1 = 0$ , which is a contradiction. Thus, the set of eigenvectors  $\mathbf{x}_1, \mathbf{x}_2, ..., \mathbf{x}_i$  are linearly independent.

#### A.6 DIAGONALIZATION AND SIMILARITY TRANSFORMATION

#### A. Diagonalization:

Suppose that all eigenvalues of an  $N \times N$  matrix A are distinct. Let  $\mathbf{x}_1, \mathbf{x}_2, \dots, \mathbf{x}_N$  be eigenvectors associated with the eigenvalues  $\lambda_1, \lambda_2, \dots, \lambda_N$ . Let

$$\mathbf{P} = \begin{bmatrix} \mathbf{x}_1 & \mathbf{x}_2 & \cdots & \mathbf{x}_N \end{bmatrix} \tag{A.36}$$

Then

$$\mathbf{AP} = \mathbf{A} \begin{bmatrix} \mathbf{x}_1 & \mathbf{x}_2 & \cdots & \mathbf{x}_N \end{bmatrix}$$

$$= \begin{bmatrix} \mathbf{A}\mathbf{x}_1 & \mathbf{A}\mathbf{x}_2 & \cdots & \mathbf{A}\mathbf{x}_N \end{bmatrix}$$

$$= \begin{bmatrix} \lambda_1 \mathbf{x}_1 & \lambda_2 \mathbf{x}_2 & \cdots & \lambda_N \mathbf{x}_N \end{bmatrix}$$

$$= \begin{bmatrix} \mathbf{x}_1 & \mathbf{x}_2 & \cdots & \mathbf{x}_N \end{bmatrix} \begin{bmatrix} \lambda_1 & 0 & \cdots & 0 \\ 0 & \lambda_2 & \cdots & 0 \\ \vdots & \vdots & \ddots & \vdots \\ 0 & 0 & \cdots & \lambda_N \end{bmatrix} = \mathbf{P} \Lambda \tag{A.37}$$

$$\mathbf{\Lambda} = \begin{bmatrix} \lambda_1 & 0 & \cdots & 0 \\ 0 & \lambda_2 & \cdots & 0 \\ \vdots & \vdots & \ddots & \vdots \\ 0 & 0 & \cdots & \lambda_N \end{bmatrix} \tag{A.38}$$

By Theorem A.1, **P** has N linearly independent column vectors. Thus, **P** is nonsingular and  $\mathbf{P}^{-1}$  exists, and hence

$$\mathbf{P}^{-1}\mathbf{A}\mathbf{P} = \mathbf{\Lambda} = \begin{bmatrix} \lambda_1 & 0 & \cdots & 0 \\ 0 & \lambda_2 & \cdots & 0 \\ \vdots & \vdots & \ddots & \vdots \\ 0 & 0 & \cdots & \lambda_N \end{bmatrix}$$
 (A.39)

We call **P** the diagonalization matrix or eigenvector matrix, and  $\Lambda$  the eigenvalue matrix.

#### Notes:

- 1. A sufficient (but not necessary) condition that an  $N \times N$  matrix A be diagonalizable is that A has N distinct eigenvalues.
- 2. If A does not have N independent eigenvectors, then A is not diagonalizable.
- 3. The diagonalization matrix **P** is not unique. Reordering the columns of **P** or multiplying them by nonzero scalars will produce a new diagonalization matrix.

#### **B.** Similarity Transformation:

Let A and B be two square matrices of the same order. If there exists a nonsingular matrix Q such that

$$\mathbf{B} = \mathbf{Q}^{-1} \mathbf{A} \mathbf{Q} \tag{A.40}$$

then we say that **B** is similar to **A** and Eq. (A.40) is called the similarity transformation.

#### Notes:

- 1. If **B** is similar to **A**, then **A** is similar to **B**.
- 2. If A is similar to B and B is similar to C, then A is similar to C.
- 3. If A and B are similar, then A and B have the same eigenvalues.
- 4. An  $N \times N$  matrix **A** is similar to a diagonal matrix **D** if and only if there exist N linearly independent eigenvectors of **A**.

#### A.7 FUNCTIONS OF A MATRIX

#### A. Powers of a Matrix:

We define powers of an  $N \times N$  matrix **A** as

$$\mathbf{A}^n = \underbrace{\mathbf{A}\mathbf{A}\cdots\mathbf{A}}_{n}$$

$$\mathbf{A}^0 = \mathbf{I} \tag{A.41}$$

It can be easily verified by direct multiplication that if

$$\mathbf{D} = \begin{bmatrix} d_1 & 0 & \cdots & 0 \\ 0 & d_2 & \cdots & 0 \\ \vdots & \vdots & \ddots & \vdots \\ 0 & 0 & \cdots & d_N \end{bmatrix}$$
 (A.42)

then

$$\mathbf{D}^{n} = \begin{bmatrix} d_{1}^{n} & 0 & \cdots & 0 \\ 0 & d_{2}^{n} & \cdots & 0 \\ \vdots & \vdots & \ddots & \vdots \\ 0 & 0 & \cdots & d_{N}^{n} \end{bmatrix}$$
 (A.43)

#### Notes:

- 1. If the eigenvalues of **A** are  $\lambda_1, \lambda_2, \ldots, \lambda_i$ , then the eigenvalues of **A**<sup>n</sup> are  $\lambda_1^n, \lambda_2^n, \ldots, \lambda_i^n$ .
- 2. Each eigenvector of A is still an eigenvector of  $A^n$ .
- 3. If P diagonalizes A, that is,

$$\mathbf{P}^{-1}\mathbf{A}\mathbf{P} = \mathbf{\Lambda} = \begin{bmatrix} \lambda_1 & 0 & \cdots & 0 \\ 0 & \lambda_2 & \cdots & 0 \\ \vdots & \vdots & \ddots & \vdots \\ 0 & 0 & \cdots & \lambda_N \end{bmatrix}$$
 (A.44)

then it also diagonalizes  $A^n$ , that is,

$$\mathbf{P}^{-1}\mathbf{A}^{n}\mathbf{P} = \mathbf{\Lambda}^{n} = \begin{bmatrix} \lambda_{1}^{n} & 0 & \cdots & 0 \\ 0 & \lambda_{2}^{n} & \cdots & 0 \\ \vdots & \vdots & \ddots & \vdots \\ 0 & 0 & \cdots & \lambda_{N}^{n} \end{bmatrix}$$

$$(A.45)$$

since

$$(\mathbf{P}^{-1}\mathbf{A}\mathbf{P})(\mathbf{P}^{-1}\mathbf{A}\mathbf{P}) = \mathbf{P}^{-1}\mathbf{A}^{2}\mathbf{P} = \mathbf{\Lambda}^{2}$$

$$(\mathbf{P}^{-1}\mathbf{A}^{2}\mathbf{P})(\mathbf{P}^{-1}\mathbf{A}\mathbf{P}) = \mathbf{P}^{-1}\mathbf{A}^{3}\mathbf{P} = \mathbf{\Lambda}^{3}$$

$$\vdots$$

$$(A.46)$$

#### B. Function of a Matrix:

Consider a function of  $\lambda$  defined by

$$f(\lambda) = a_0 + a_1 \lambda + a_2 \lambda^2 + \dots = \sum_{k=0}^{\infty} a_k \lambda^k$$
 (A.47)

With any such function we can associate a function of an  $N \times N$  matrix A:

$$f(\mathbf{A}) = a_0 \mathbf{I} + a_1 \mathbf{A} + a_2 \mathbf{A}^2 + \dots = \sum_{k=0}^{\infty} a_k \mathbf{A}^k$$
 (A.48)

If A is a diagonal matrix D in Eq. (A.42), then using Eq. (A.43), we have

$$f(\mathbf{D}) = a_0 \mathbf{I} + a_1 \mathbf{D} + a_2 \mathbf{D}^2 + \cdots = \sum_{k=0}^{\infty} a_k \mathbf{D}^k$$

$$= \begin{bmatrix} \sum_{k=0}^{\infty} a_k d_1^k & 0 & \cdots & 0 \\ 0 & \sum_{k=0}^{\infty} a_k d_2^k & \cdots & 0 \\ \vdots & \vdots & \ddots & \vdots \\ 0 & 0 & \cdots & \sum_{k=0}^{\infty} a_k d_N^k \end{bmatrix} = \begin{bmatrix} f(d_1) & 0 & \cdots & 0 \\ 0 & f(d_2) & \cdots & 0 \\ \vdots & \vdots & \ddots & \vdots \\ 0 & 0 & \cdots & f(d_N) \end{bmatrix}$$

If **P** diagonalizes **A**, that is [Eq. (A.44)],

$$P^{-1}AP = \Lambda$$

then we have

$$\mathbf{A} = \mathbf{P} \mathbf{\Lambda} \, \mathbf{P}^{-1} \tag{A.50}$$

and

$$\mathbf{A}^2 = (\mathbf{P} \mathbf{\Lambda} \mathbf{P}^{-1})(\mathbf{P} \mathbf{\Lambda} \mathbf{P}^{-1}) = \mathbf{P} \mathbf{\Lambda}^2 \mathbf{P}^{-1}$$

$$\mathbf{A}^{2} = (\mathbf{P}\Lambda \mathbf{P}^{-1})(\mathbf{P}\Lambda \mathbf{P}^{-1}) = \mathbf{P}\Lambda^{2}\mathbf{P}^{-1}$$

$$\mathbf{A}^{3} = (\mathbf{P}\Lambda^{2}\mathbf{P}^{-1})(\mathbf{P}\Lambda \mathbf{P}^{-1}) = \mathbf{P}\Lambda^{3}\mathbf{P}^{-1}$$

$$\vdots$$
(A.51)

Thus, we obtain

$$f(\mathbf{A}) = \mathbf{P}f(\mathbf{\Lambda})\mathbf{P}^{-1} \tag{A.52}$$

Replacing **D** by  $\Lambda$  in Eq. (A.49), we get

$$f(\mathbf{A}) = \mathbf{P} \begin{bmatrix} f(\lambda_1) & 0 & \cdots & 0 \\ 0 & f(\lambda_2) & \cdots & 0 \\ \vdots & \vdots & \ddots & \vdots \\ 0 & 0 & \cdots & f(\lambda_N) \end{bmatrix} \mathbf{P}^{-1}$$

$$(A.53)$$

where  $\lambda_k$  are the eigenvalues of A.

#### C. The Cayley-Hamilton Theorem:

Let the characteristic polynomial  $c(\lambda)$  of an  $N \times N$  matrix A be given by [Eq. (A.31)]

$$c(\lambda) = |\lambda \mathbf{I} - \mathbf{A}| = \lambda^N + c_{N-1}\lambda^{N-1} + \cdots + c_1\lambda + c_0$$

The Cayley-Hamilton theorem states that the matrix A satisfies its own characteristic equation; that is,

$$c(\mathbf{A}) = \mathbf{A}^{N} + c_{N-1}\mathbf{A}^{N-1} + \dots + c_{1}\mathbf{A} + c_{0}\mathbf{I} = \mathbf{0}$$
 (A.54)

#### **EXAMPLE A.13** Let

$$\mathbf{A} = \begin{bmatrix} 2 & 1 \\ 0 & 3 \end{bmatrix}$$

Then, its characteristic polynomial is

 $c(\lambda) = |\lambda \mathbf{I} - \mathbf{A}| = \begin{vmatrix} \lambda - 2 & -1 \\ 0 & \lambda - 3 \end{vmatrix} = (\lambda - 2)(\lambda - 3) = \lambda^2 - 5\lambda + 6$   $c(\mathbf{A}) = \mathbf{A}^2 - 5\mathbf{A} + 6\mathbf{I} = \begin{bmatrix} 2 & 1 \\ 0 & 3 \end{bmatrix}^2 - 5\begin{bmatrix} 2 & 1 \\ 0 & 3 \end{bmatrix} + 6\begin{bmatrix} 1 & 0 \\ 0 & 1 \end{bmatrix}$   $= \begin{bmatrix} 4 & 5 \\ 0 & 9 \end{bmatrix} - \begin{bmatrix} 10 & 5 \\ 0 & 15 \end{bmatrix} + \begin{bmatrix} 6 & 0 \\ 0 & 6 \end{bmatrix}$   $= \begin{bmatrix} 0 & 0 \\ 0 & 0 \end{bmatrix} = \mathbf{0}$ 

and

Rewriting Eq. (A.54), we have

$$\mathbf{A}^{N} = -c_0 \mathbf{I} - c_1 \mathbf{A} - \dots - c_{N-1} \mathbf{A}^{N-1}$$
 (A.55)

Multiplying through by A and then substituting the expression (A.55) for  $A^N$  on the right and rearranging, we get

$$\mathbf{A}^{N+1} = \alpha_0 \mathbf{I} + \alpha_1 \mathbf{A} + \dots + \alpha_{N-1} \mathbf{A}^{N-1}$$
 (A.56)

By continuing this process, we can express any positive integral power of **A** as a linear combination of  $I, A, ..., A^{N-1}$ . Thus, f(A) defined by Eq. (A.48) can be represented by

$$f(\mathbf{A}) = b_0 \mathbf{I} + b_1 \mathbf{A} + \dots + b_{N-1} \mathbf{A}^{N-1} = \sum_{m=0}^{N-1} b_m \mathbf{A}^m$$
 (A.57)

In a similar manner, if  $\lambda$  is an eigenvalue of A, then  $f(\lambda)$  can also be expressed as

$$f(\lambda) = b_0 + b_1 \lambda + \dots + b_{N-1} \lambda^{N-1} = \sum_{m=0}^{N-1} b_m \lambda^m$$
 (A.58)

Thus, if all eigenvalues of A are distinct, the coefficients  $b_m$  (m = 0, 1, ..., N - 1) can be determined by the following N equations:

$$f(\lambda_k) = b_0 + b_1 \lambda_k + \dots + b_{N-1} \lambda_k^{N-1} \qquad k = 1, 2, \dots, N$$
 (A.59)

If all eigenvalues of A are not distinct, then Eq. (A.59) will not yield N equations. Assume that an eigenvalue  $\lambda_i$  has multiplicity r and all other eigenvalues are distinct. In this case differentiating both sides of Eq. (A.58) r times with respect to  $\lambda$  and setting  $\lambda = \lambda_i$ , we obtain r equations corresponding to  $\lambda_i$ :

$$\left. \frac{d^{n-1}}{d\lambda^{n-1}} f(\lambda) \right|_{\lambda = \lambda_i} = \left. \frac{d^{n-1}}{d\lambda^{n-1}} \left( \sum_{m=0}^{N-1} b_m \lambda^m \right) \right|_{\lambda = \lambda_i} \qquad n = 1, 2, \dots, r$$

$$(A.60)$$

Combining Eqs. (A.59) and (A.60), we can determine all coefficients  $b_m$  in Eq. (A.57).

#### D. Minimal Polynomial of A:

The *minimal* (or *minimum*) polynomial  $m(\lambda)$  of an  $N \times N$  matrix **A** is the polynomial of lowest degree having 1 as its leading coefficient such that  $m(\mathbf{A}) = \mathbf{0}$ . Since **A** satisfies its characteristic equation, the degree of  $m(\lambda)$  is not greater than N.

#### **EXAMPLE A.14** Let

$$\mathbf{A} = \begin{bmatrix} \alpha & 0 \\ 0 & \alpha \end{bmatrix}$$

The characteristic polynomial is

$$c(\lambda) = |\lambda \mathbf{I} - \mathbf{A}| = \begin{vmatrix} \lambda - \alpha & 0 \\ 0 & \lambda - \alpha \end{vmatrix} = (\lambda - \alpha)^2 = \lambda^2 - 2\alpha\lambda + \alpha^2$$

and the minimal polynomial is

$$m(\lambda) = \lambda - \alpha$$

since

$$m(\mathbf{A}) = \mathbf{A} - \alpha \mathbf{I} = \begin{bmatrix} \alpha & 0 \\ 0 & \alpha \end{bmatrix} - \alpha \begin{bmatrix} 1 & 0 \\ 0 & 1 \end{bmatrix} = \begin{bmatrix} 0 & 0 \\ 0 & 0 \end{bmatrix} = \mathbf{0}$$

#### Notes:

- 1. Every eigenvalue of A is a zero of  $m(\lambda)$ .
- 2. If all the eigenvalues of A are distinct, then  $c(\lambda) = m(\lambda)$ .
- 3.  $c(\lambda)$  is divisible by  $m(\lambda)$ .
- 4.  $m(\lambda)$  may be used in the same way as  $c(\lambda)$  for the expression of higher powers of **A** in terms of a limited number of powers of **A**.

It can be shown that  $m(\lambda)$  can be determined by

$$m(\lambda) = \frac{c(\lambda)}{d(\lambda)} \tag{A.61}$$

where  $d(\lambda)$  is the greatest common divisor (gcd) of all elements of  $adj(\lambda I - A)$ .

#### **EXAMPLE A.15** Let

Then

$$\mathbf{A} = \begin{bmatrix} 5 & -6 & -6 \\ -1 & 4 & 2 \\ 3 & -6 & -4 \end{bmatrix}$$

$$c(\lambda) = |\lambda \mathbf{I} - \mathbf{A}| = \begin{bmatrix} \lambda - 5 & 6 & 6 \\ 1 & \lambda - 4 & -2 \\ -3 & 6 & \lambda + 4 \end{bmatrix}$$

$$= \lambda^3 - 5\lambda^2 + 8\lambda - 4 = (\lambda - 1)(\lambda - 2)^2$$

$$\begin{bmatrix} \begin{vmatrix} \lambda - 4 & -2 \\ 6 & \lambda + 4 \end{vmatrix} & -\begin{vmatrix} 6 & 6 \\ 6 & \lambda + 4 \end{vmatrix} & \begin{vmatrix} 6 & 6 \\ \lambda - 4 & -2 \end{vmatrix} \\ -\begin{vmatrix} 1 & -2 \\ -3 & \lambda + 4 \end{vmatrix} & \begin{vmatrix} \lambda - 5 & 6 \\ -3 & \lambda + 4 \end{vmatrix} & -\begin{vmatrix} \lambda - 5 & 6 \\ 1 & -2 \end{vmatrix} \\ \begin{vmatrix} 1 & \lambda - 4 \\ -3 & 6 \end{vmatrix} & -\begin{vmatrix} \lambda - 5 & 6 \\ -3 & 6 \end{vmatrix} & \begin{vmatrix} \lambda - 5 & 6 \\ 1 & \lambda - 4 \end{vmatrix} \end{bmatrix}$$

$$= \begin{bmatrix} (\lambda + 2)(\lambda - 2) & -6(\lambda - 2) & -6(\lambda - 2) \\ -(\lambda - 2) & (\lambda + 1)(\lambda - 2) & 2(\lambda - 2) \\ 3(\lambda - 2) & -6(\lambda - 2) & (\lambda - 2)(\lambda - 7) \end{bmatrix}$$

Thus,  $d(\lambda) = \lambda - 2$  and

$$m(\lambda) = \frac{c(\lambda)}{d(\lambda)} = (\lambda - 1)(\lambda - 2) = \lambda^2 - 3\lambda + 2$$

and

$$m(\mathbf{A}) = (\mathbf{A} - \mathbf{I})(\mathbf{A} - 2\mathbf{I}) = \begin{bmatrix} 4 & -6 & -6 \\ -1 & 3 & 2 \\ 3 & -6 & -5 \end{bmatrix} \begin{bmatrix} 3 & -6 & -6 \\ -1 & 2 & 2 \\ 3 & -6 & -6 \end{bmatrix} = \begin{bmatrix} 0 & 0 & 0 \\ 0 & 0 & 0 \\ 0 & 0 & 0 \end{bmatrix}$$

#### E. Spectral Decomposition:

It can be shown that if the minimal polynomial  $m(\lambda)$  of an  $N \times N$  matrix A has the form

$$m(\lambda) = (\lambda - \lambda_1)(\lambda - \lambda_2) \cdots (\lambda - \lambda_i) \tag{A.62}$$

then A can be represented by

$$\mathbf{A} = \lambda_1 \mathbf{E}_1 + \lambda_2 \mathbf{E}_2 + \dots + \lambda_i \mathbf{E}_i \tag{A.63}$$

where  $\mathbf{E}_i$  (j = 1, 2, ..., i) are called *constituent* matrices and have the following properties:

1. 
$$\mathbf{I} = \mathbf{E}_1 + \mathbf{E}_2 + \cdots + \mathbf{E}_i$$

$$\mathbf{E}_{m}\mathbf{E}_{k}=\mathbf{0},\ m\neq k$$

3. 
$$\mathbf{E}_k^2 = \mathbf{E}_k$$

4. 
$$\mathbf{AE}_k = \mathbf{E}_k \mathbf{A} = \lambda_k \mathbf{E}_k$$

Any matrix **B** for which  $\mathbf{B}^2 = \mathbf{B}$  is called *idempotent*. Thus, the constituent matrices  $\mathbf{E}_j$  are idempotent matrices. The set of eigenvalues of **A** is called the *spectrum* of **A**, and Eq. (A.63) is called the *spectral decomposition* of **A**. Using the properties of Eq. (A.64), we have

 $\mathbf{A}^2 = \lambda_1^2 \mathbf{E}_1 + \lambda_2^2 \mathbf{E}_2 + \cdots + \lambda_i^2 \mathbf{E}_i$ 

$$\mathbf{A}^n = \lambda_1^n \mathbf{E}_1 + \lambda_2^n \mathbf{E}_2 + \dots + \lambda_i^n \mathbf{E}_i$$
 (A.65)

and

$$f(\mathbf{A}) = f(\lambda_1)\mathbf{E}_1 + f(\lambda_2)\mathbf{E}_2 + \dots + f(\lambda_i)\mathbf{E}_i$$
 (A.66)

The constituent matrices  $\mathbf{E}_i$  can be evaluated as follows. The partial-fraction expansion of

$$\frac{1}{m(\lambda)} = \frac{1}{(\lambda - \lambda_1)(\lambda - \lambda_2) \cdots (\lambda - \lambda_i)}$$
$$= \frac{k_1}{\lambda - \lambda_1} + \frac{k_2}{\lambda - \lambda_2} + \cdots + \frac{k_i}{\lambda - \lambda_i}$$

leads to

$$k_{j} = \frac{1}{\prod_{\substack{m=1\\m\neq j}} (\lambda_{j} - \lambda_{m})}$$

Then

$$\frac{1}{m(\lambda)} = \frac{k_1 g_1(\lambda) + k_2 g_2(\lambda) + \cdots + k_i g_i(\lambda)}{(\lambda - \lambda_1)(\lambda - \lambda_2) \cdots (\lambda - \lambda_i)}$$

where

$$g_{j}(\lambda) = \prod_{\substack{m=1\\m\neq j}}^{i} (\lambda - \lambda_{m})$$

Let  $e_j(\lambda) = k_j g_j(\lambda)$ . Then the constituent matrices  $\mathbf{E}_j$  can be evaluated as

$$\mathbf{E}_{j} = e_{j}(\mathbf{A}) = \frac{\prod_{\substack{m=1\\m\neq j}}^{i} (\mathbf{A} - \lambda_{m}\mathbf{I})}{\prod_{\substack{m=1\\m\neq j}}^{i} (\lambda_{j} - \lambda_{m})}$$
(A.67)

**EXAMPLE A.16** Consider the matrix A in Example A.15:

$$\mathbf{A} = \begin{bmatrix} 5 & -6 & -6 \\ -1 & 4 & 2 \\ 3 & -6 & -4 \end{bmatrix}$$

From Example A.15 we have

$$m(\lambda) = (\lambda - 1)(\lambda - 2)$$

Then

$$\frac{1}{m(\lambda)} = \frac{1}{(\lambda-1)(\lambda-2)} = \frac{-1}{\lambda-1} + \frac{1}{\lambda-2}$$

and

$$e_1(\lambda) = -(\lambda - 2)$$
  $e_2(\lambda) = \lambda - 1$ 

Then

$$\mathbf{E}_{1} = e_{1}(\mathbf{A}) = -(\mathbf{A} - 2\mathbf{I}) = \begin{bmatrix} -3 & 6 & 6 \\ 1 & -2 & -2 \\ -3 & 6 & 6 \end{bmatrix}$$

$$\mathbf{E}_2 = e_2(\mathbf{A}) = \mathbf{A} - \mathbf{I} = \begin{bmatrix} 4 & -6 & -6 \\ -1 & 3 & 2 \\ 3 & -6 & -5 \end{bmatrix}$$

$$\mathbf{A} = \lambda_1 \mathbf{E}_1 + \lambda_2 \mathbf{E}_2 = \mathbf{E}_1 + 2\mathbf{E}_2$$

$$= \begin{bmatrix} -3 & 6 & 6 \\ 1 & -2 & -2 \\ -3 & 6 & 6 \end{bmatrix} + 2 \begin{bmatrix} 4 & -6 & -6 \\ -1 & 3 & 2 \\ 3 & -6 & -5 \end{bmatrix} = \begin{bmatrix} 5 & -6 & -6 \\ -1 & 4 & 2 \\ 3 & -6 & -4 \end{bmatrix}$$

#### A.8 DIFFERENTIATION AND INTEGRATION OF MATRICES

#### A. Definitions:

The derivative of an  $m \times n$  matrix A(t) is defined to be the  $m \times n$  matrix, each element of which is the derivative of the corresponding element of A; that is,

$$\frac{d}{dt}\mathbf{A}(t) = \left[\frac{d}{dt}a_{ij}(t)\right]_{m \times n}$$

$$= \begin{bmatrix}
\frac{d}{dt}a_{11}(t) & \frac{d}{dt}a_{12}(t) & \cdots & \frac{d}{dt}a_{1n}(t) \\
\frac{d}{dt}a_{21}(t) & \frac{d}{dt}a_{22}(t) & \cdots & \frac{d}{dt}a_{2n}(t) \\
\vdots & \vdots & \ddots & \vdots \\
\frac{d}{dt}a_{m1}(t) & \frac{d}{dt}a_{m2}(t) & \cdots & \frac{d}{dt}a_{mn}(t)
\end{bmatrix}$$
(A.68)

Similarly, the integral of an  $m \times n$  matrix A(t) is defined to be

$$\int \mathbf{A}(t) dt = \left[ \int a_{ij}(t) dt \right]_{m \times n}$$

$$= \begin{bmatrix} \int a_{11}(t) dt & \int a_{12}(t) dt & \cdots & \int a_{1n}(t) dt \\ \int a_{21}(t) dt & \int a_{22}(t) dt & \cdots & \int a_{2n}(t) dt \\ \vdots & \vdots & \ddots & \vdots \\ \int a_{m1}(t) dt & \int a_{m2}(t) dt & \cdots & \int a_{mn}(t) dt \end{bmatrix}$$
(A.69)

### **EXAMPLE A.17** Let

$$\mathbf{A} = \begin{bmatrix} t & t^2 \\ 1 & t^3 \end{bmatrix}$$

$$\frac{d}{dt} \mathbf{A} = \begin{bmatrix} \frac{d}{dt} t & \frac{d}{dt} t^2 \\ \frac{d}{dt} 1 & \frac{d}{dt} t^3 \end{bmatrix} = \begin{bmatrix} 1 & 2t \\ 0 & 3t^2 \end{bmatrix}$$

$$\int_0^1 \mathbf{A} dt = \begin{bmatrix} \int_0^1 t dt & \int_0^1 t^2 dt \\ \int_0^1 1 dt & \int_0^1 t^3 dt \end{bmatrix} = \begin{bmatrix} \frac{1}{2} & \frac{1}{3} \\ 1 & \frac{1}{4} \end{bmatrix}$$

Then

and

#### B. Differentiation of the Product of Two Matrices:

If the matrices A(t) and B(t) can be differentiated with respect to t, then

$$\frac{d}{dt}[\mathbf{A}(t)\mathbf{B}(t)] = \frac{d\mathbf{A}(t)}{dt}\mathbf{B}(t) + \mathbf{A}(t)\frac{d\mathbf{B}(t)}{dt}$$
(A.70)

# Appendix B

# Properties of Linear Time-Invariant Systems and Various Transforms

#### **B.1 CONTINUOUS-TIME LTI SYSTEMS**

Unit impulse response: h(t)

Convolution: 
$$y(t) = x(t) * h(t) = \int_{-\infty}^{\infty} x(\tau)h(t-\tau) d\tau$$

Causality: h(t) = 0, t < 0

Stability: 
$$\int_{-\infty}^{\infty} |h(t)| dt < \infty$$

## **B.2 THE LAPLACE TRANSFORM**

The Bilateral (or Two-Sided) Laplace Transform

Definition:

$$x(t) \stackrel{\mathscr{L}}{\longleftrightarrow} X(s)$$

$$X(s) = \int_{-\infty}^{\infty} x(t)e^{-st} dt$$

$$x(t) = \frac{1}{2\pi j} \int_{c-j\infty}^{c+j\infty} X(s)e^{st} ds$$

## Properties of the Bilateral Laplace Transform:

Linearity:  $a_1x_1(t) + a_2x_2(t) \longleftrightarrow a_1X_1(s) + a_2X_2(s)$ ,  $R' \supset R_1 \cap R_2$ 

Time shifting:  $x(t-t_0) \longleftrightarrow e^{-st_0}X(s)$ , R' = R

Shifting in s:  $e^{s_0 t} x(t) \longleftrightarrow X(s - s_0)$ ,  $R' = R + \text{Re}(s_0)$ 

Time scaling:  $x(at) \longleftrightarrow \frac{1}{|a|}X(s), R' = aR$ 

Time reversal:  $x(-t) \longleftrightarrow X(-s)$ , R' = -R

Differentiation in  $t: \frac{dx(t)}{dt} \longleftrightarrow sX(s), R' \supset R$ 

Differentiation in s:  $-tx(t) \longleftrightarrow \frac{dX(s)}{ds}$ , R' = R

Integration:  $\int_{-\infty}^{t} x(\tau) d\tau \longleftrightarrow \frac{1}{s} X(s), \ R' \supset R \cap \{ \operatorname{Re}(s) > 0 \}$ 

Convolution:  $x_1(t) * x_2(t) \longleftrightarrow X_1(s) X_2(s), R' \supset R_1 \cap R_2$ 

### Some Laplace Transforms Pairs:

$$\delta(t) \leftrightarrow 1, \text{ all } s$$

$$u(t) \leftrightarrow \frac{1}{s}, \text{ Re}(s) > 0$$

$$-u(-t) \leftrightarrow \frac{1}{s}, \text{ Re}(s) < 0$$

$$tu(t) \leftrightarrow \frac{1}{s^2}, \text{ Re}(s) > 0$$

$$t^k u(t) \leftrightarrow \frac{k!}{s^{k+1}}, \text{ Re}(s) > 0$$

$$e^{-at}u(t) \leftrightarrow \frac{1}{s+a}, \text{ Re}(s) > -\text{Re}(a)$$

$$-e^{-at}u(-t) \leftrightarrow \frac{1}{s+a}, \text{ Re}(s) < -\text{Re}(a)$$

$$te^{-at}u(t) \leftrightarrow \frac{1}{(s+a)^2}, \text{ Re}(s) < -\text{Re}(a)$$

$$-te^{-at}u(-t) \leftrightarrow \frac{1}{(s+a)^2}, \text{ Re}(s) < -\text{Re}(a)$$

$$\cos \omega_0 tu(t) \leftrightarrow \frac{s}{s^2 + \omega_0^2}, \text{ Re}(s) < 0$$

$$\sin \omega_0 tu(t) \leftrightarrow \frac{\omega_0}{s^2 + \omega_0^2}, \text{ Re}(s) > 0$$

$$e^{-at}\cos \omega_0 tu(t) \leftrightarrow \frac{s+a}{(s+a)^2 + \omega_0^2}, \text{ Re}(s) > -\text{Re}(a)$$

$$e^{-at}\sin \omega_0 tu(t) \leftrightarrow \frac{\omega_0}{(s+a)^2 + \omega_0^2}, \text{ Re}(s) > -\text{Re}(a)$$

## The Unilateral (or One-Sided) Laplace Transform

#### Definition:

$$x(t) \stackrel{\mathcal{L}_I}{\longleftrightarrow} X_I(s)$$
$$X_I(s) = \int_0^\infty x(t)e^{-st} dt \qquad 0^- = \lim_{\varepsilon \to 0} (0 - \varepsilon)$$

Some Special Properties:

Differentiation in the Time Domain:

$$\frac{dx(t)}{dt} \longleftrightarrow sX_I(s) - x(0^-)$$

$$\frac{d^2x(t)}{dt^2} \longleftrightarrow s^2X_I(s) - sx(0^-) - x'(0^-)$$

$$\frac{d^nx(t)}{dt^n} \longleftrightarrow s^nX_I(s) - s^{n-1}x(0^-) - s^{n-2}x'(0^-) - \cdots - x^{(n-1)}(0^-)$$

#### Integration in the Time Domain:

$$\int_{0^{-}}^{t} x(\tau) d\tau \longleftrightarrow \frac{1}{s} X_{I}(s)$$

$$\int_{-\infty}^{t} x(\tau) d\tau \longleftrightarrow \frac{1}{s} X_{I}(s) + \frac{1}{s} \int_{-\infty}^{0^{-}} x(\tau) d\tau$$

Initial value theorem:  $x(0^+) = \lim_{s \to \infty} sX_I(s)$ Final value theorem:  $\lim_{t \to \infty} x(t) = \lim_{s \to 0} sX_I(s)$ 

#### **B.3** THE FOURIER TRANSFORM

## Definition:

$$x(t) \stackrel{\mathcal{F}}{\longleftrightarrow} X(\omega)$$

$$X(\omega) = \int_{-\infty}^{\infty} x(t)e^{-j\omega t} dt$$

$$x(t) = \frac{1}{2\pi} \int_{-\infty}^{\infty} X(\omega)e^{j\omega t} d\omega$$

## Properties of the Fourier Transform:

Linearity:  $a_1 x_1(t) + a_2 x_2(t) \longleftrightarrow a_1 X_1(\omega) + a_2 X_2(\omega)$ 

Time shifting:  $x(t-t_0) \longleftrightarrow e^{-j\omega t_0} X(\omega)$ 

Frequency shifting:  $e^{j\omega_0 t}x(t) \longleftrightarrow X(\omega - \omega_0)$ 

Time scaling:  $x(at) \longleftrightarrow \frac{1}{|a|} X\left(\frac{\omega}{a}\right)$ 

Time reversal:  $x(-t) \longleftrightarrow X(-\omega)$ 

Duality:  $X(t) \longleftrightarrow 2\pi x(-\omega)$ 

Time differentiation:  $\frac{dx(t)}{dt} \longleftrightarrow j\omega X(\omega)$ 

Frequency differentiation:  $(-jt)x(t) \longleftrightarrow \frac{dX(\omega)}{d\omega}$ 

Integration:  $\int_{-\infty}^{t} x(\tau) d\tau \longleftrightarrow \pi X(0) \delta(\omega) + \frac{1}{j\omega} X(\omega)$ 

Convolution:  $x_1(t) * x_2(t) \longleftrightarrow X_1(\omega)X_2(\omega)$ 

Multiplication:  $x_1(t)x_2(t) \longleftrightarrow \frac{1}{2\pi}X_1(\omega) * X_2(\omega)$ 

Real signal:  $x(t) = x_e(t) + x_o(t) \longleftrightarrow X(\omega) = A(\omega) + jB(\omega)$  $X(-\omega) = X^*(\omega)$ 

Even component:  $x_e(t) \longleftrightarrow \text{Re}\{X(\omega)\} = A(\omega)$ Odd component:  $x_o(t) \longleftrightarrow j \text{ Im}\{X(\omega)\} = jB(\omega)$ 

#### Parseval's Relations:

$$\int_{-\infty}^{\infty} x_1(\lambda) X_2(\lambda) d\lambda = \int_{-\infty}^{\infty} X_1(\lambda) x_2(\lambda) d\lambda$$
$$\int_{-\infty}^{\infty} x_1(t) x_2(t) dt = \frac{1}{2\pi} \int_{-\infty}^{\infty} X_1(\omega) X_2(-\omega) d\omega$$
$$\int_{-\infty}^{\infty} |x(t)|^2 dt = \frac{1}{2\pi} \int_{-\infty}^{\infty} |X(\omega)|^2 d\omega$$

## Common Fourier Transforms Pairs:

$$\delta(t) \longleftrightarrow 1$$

$$\delta(t - t_0) \longleftrightarrow e^{-j\omega t_0}$$

$$1 \longleftrightarrow 2\pi \delta(\omega)$$

$$e^{j\omega_0 t} \longleftrightarrow 2\pi \delta(\omega - \omega_0)$$

$$\cos \omega_0 t \longleftrightarrow \pi [\delta(\omega - \omega_0) + \delta(\omega + \omega_0)]$$

$$\sin \omega_0 t \longleftrightarrow -j\pi [\delta(\omega - \omega_0) - \delta(\omega + \omega_0)]$$

$$u(t) \longleftrightarrow \pi \delta(\omega) + \frac{1}{j\omega}$$

$$u(-t) \longleftrightarrow \pi \delta(\omega) - \frac{1}{j\omega}$$

$$e^{-at}u(t) \longleftrightarrow \frac{1}{j\omega + a}, \ a > 0$$

$$te^{-at}u(t) \longleftrightarrow \frac{1}{(j\omega + a)^2}, \ a > 0$$

$$e^{-a|t|} \longleftrightarrow \frac{2a}{a^2 + \omega^2}, \ a > 0$$

$$\frac{1}{a^2 + t^2} \longleftrightarrow e^{-a|\omega|}$$

$$e^{-at^2} \longleftrightarrow \sqrt{\frac{\pi}{a}} e^{-\omega^2/4a}, \ a > 0$$

$$p_a(t) = \begin{cases} 1 & |t| < a \\ 0 & |t| > a \end{cases} \Leftrightarrow 2a \frac{\sin \omega a}{\omega a}$$

$$\frac{\sin at}{\pi t} \longleftrightarrow p_a(\omega) = \begin{cases} 1 & |\omega| < a \\ 0 & |\omega| > a \end{cases}$$

$$\operatorname{sgn} t \longleftrightarrow \frac{2}{j\omega}$$

$$\sum_{k=-\infty}^{\infty} \delta(t - kT) \longleftrightarrow \omega_0 \sum_{k=-\infty}^{\infty} \delta(\omega - k\omega_0), \ \omega_0 = \frac{2\pi}{T}$$

#### **B.4 DISCRETE-TIME LTI SYSTEMS**

Unit sample response: h[n]

Convolution: 
$$y[n] = x[n] * h[n] = \sum_{k=-\infty}^{\infty} x[k]h[n-k]$$

Causality: h[n] = 0, n < 0

Stability: 
$$\sum_{n=-\infty}^{\infty} |h[n]| dt < \infty$$

### B.5 THE z-TRANSFORM

The Bilateral (or Two-Sided) z-Transform:

Definition:

$$x[n] \stackrel{\Im}{\longleftrightarrow} X(z)$$

$$X(z) = \sum_{n = -\infty}^{\infty} x[n] z^{-n}$$

$$x[n] = \frac{1}{2\pi j} \oint_{c} X(z) z^{n-1} dz$$

## Properties of the z-Transform:

Linearity:  $a_1 x_1[n] + a_2 x_2[n] \longleftrightarrow a_1 X_1(z) + a_2 X_2(z), R' \supset R_1 \cap R_2$ 

Time shifting: 
$$x[n-n_0] \longleftrightarrow z^{-n_0}X(z), R' \supset R \cap \{0 < |z| < \infty\}$$

Multiplication by 
$$z_0^n$$
:  $z_0^n x[n] \longleftrightarrow X\left(\frac{z}{z_0}\right)$ ,  $R' = |z_0|R$ 

Multiplication by  $e^{j\Omega_0 N}$ :  $e^{j\Omega_0 n}X[n] \longleftrightarrow X(e^{-j\Omega_0}z)$ , R' = R

Time reversal: 
$$x[-n] \longleftrightarrow X\left(\frac{1}{z}\right), R' = \frac{1}{R}$$

Multiplication by 
$$n: nx[n] \longleftrightarrow -z \frac{dX(z)}{dz}, R' = R$$

Accumulation: 
$$\sum_{k=-\infty}^{n} x[n] \longleftrightarrow \frac{1}{1-z^{-1}} X(z), \ R' \supset R \cap \{|z| > 1\}$$

Convolution:  $x_1[n] * x_2[n] \longleftrightarrow X_1(z)X_2(z), R' \supset R_1 \cap R_2$ 

#### Some Common z-Transforms Pairs:

$$\delta[n] \longleftrightarrow 1$$
, all  $z$ 

$$u[n] \longleftrightarrow \frac{1}{1 - z^{-1}} = \frac{z}{z - 1}, |z| > 1$$

$$-u[-n - 1] \longleftrightarrow \frac{1}{1 - z^{-1}} = \frac{z}{z - 1}, |z| < 1$$

$$\delta[n-m] \longleftrightarrow z^{-m}, \text{ all } z \text{ except } 0 \text{ if } m > 0, \text{ or } \infty \text{ if } m < 0$$

$$a^{n}u[n] \longleftrightarrow \frac{1}{1-az^{-1}} = \frac{z}{z-a}, |z| > |a|$$

$$-a^{n}u[-n-1] \longleftrightarrow \frac{1}{1-az^{-1}} = \frac{z}{z-a}, |z| < |a|$$

$$na^{n}u[n] \longleftrightarrow \frac{az^{-1}}{(1-az^{-1})^{2}} = \frac{az}{(z-a)^{2}}, |z| > |a|$$

$$-na^{n}u[-n-1] \longleftrightarrow \frac{az^{-1}}{(1-az^{-1})^{2}} = \frac{az}{(z-a)^{2}}, |z| < |a|$$

$$(n+1)a^{n}u[n] \longleftrightarrow \frac{1}{(1-az^{-1})^{2}} = \left[\frac{z}{z-a}\right]^{2}, |z| > |a|$$

$$(\cos \Omega_{0}n)u[n] \longleftrightarrow \frac{z^{2} - (\cos \Omega_{0})z}{z^{2} - (2\cos \Omega_{0})z + 1}, |z| > 1$$

$$(\sin \Omega_{0}n)u[n] \longleftrightarrow \frac{(\sin \Omega_{0})z}{z^{2} - (2\cos \Omega_{0})z + 1}, |z| > 1$$

$$(r^{n}\cos \Omega_{0}n)u[n] \longleftrightarrow \frac{z^{2} - (r\cos \Omega_{0})z}{z^{2} - (2r\cos \Omega_{0})z + r^{2}}, |z| > r$$

$$(r^{n}\sin \Omega_{0}n)u[n] \longleftrightarrow \frac{(r\sin \Omega_{0})z}{z^{2} - (2r\cos \Omega_{0})z + r^{2}}, |z| > r$$

$$(r^{n}\sin \Omega_{0}n)u[n] \longleftrightarrow \frac{(r\sin \Omega_{0})z}{z^{2} - (2r\cos \Omega_{0})z + r^{2}}, |z| > r$$

$$(a^{n} \quad 0 \le n \le N - 1 \longleftrightarrow \frac{1 - a^{N}z^{-N}}{1 - az^{-1}}, |z| > 0$$

The Unilateral (or One-Sided) z-Transform:

$$x[n] \stackrel{\aleph_I}{\longleftrightarrow} X_I(z)$$
$$X_I(z) = \sum_{n=0}^{\infty} x[n] z^{-n}$$

Some Special Properties:

**Time-Shifting Property:** 

$$x[n-m] \longleftrightarrow z^{-m}X_I(z) + z^{-m+1}x[-1] + z^{-m+2}x[-2] + \cdots + x[-m]$$
$$x[n+m] \longleftrightarrow z^{m}X_I(z) - z^{m}x[0] - z^{m-1}x[1] - \cdots - zx[m-1]$$

Initial value theorem:  $x[0] = \lim_{z \to \infty} X(z)$ 

Final value theorem:  $\lim_{N \to \infty} x[N] = \lim_{z \to 1} (1 - z^{-1}) X(z)$ 

#### **B.6 THE DISCRETE-TIME FOURIER TRANSFORM**

Definition:

$$x[n] \stackrel{\mathcal{F}}{\longleftrightarrow} X(\Omega)$$

$$X(\Omega) = \sum_{n=-\infty}^{\infty} x[n] e^{-j\Omega n}$$

$$x[n] = \frac{1}{2\pi} \int_{2\pi} X(\Omega) e^{j\Omega n} d\Omega$$

## Properties of the Discrete-Time Fourier Transform:

Periodicity:  $x[n] \longleftrightarrow X(\Omega) = X(\Omega + 2\pi)$ 

Linearity:  $a_1x_1[n] + a_2x_2[n] \longleftrightarrow a_1X_1(\Omega) + a_2X_2(\Omega)$ 

Time shifting:  $x[n-n_0] \longleftrightarrow e^{-j\Omega n_0} X(\Omega)$ 

Frequency shifting:  $e^{j\Omega_0 n}x[n] \longleftrightarrow X(\Omega - \Omega_0)$ 

Conjugation:  $x^*[n] \longleftrightarrow X^*(-\Omega)$ 

Time Reversal:  $x[-n] \longleftrightarrow X(-\Omega)$ 

Time Scaling:  $x_{(m)}[n] = \begin{cases} x[n/m] & \text{if } n = km \\ 0 & \text{if } n \neq km \end{cases} \longleftrightarrow X(m\Omega)$ 

Frequency differentiation:  $nx[n] \longleftrightarrow j \frac{dX(\Omega)}{d\Omega}$ 

First difference:  $x[n] - x[n-1] \longleftrightarrow (1 - e^{-j\Omega})X(\Omega)$ 

Accumulation:  $\sum_{k=-\infty}^{n} x[k] \longleftrightarrow \pi X(0) \, \delta(\Omega) + \frac{1}{1 - e^{-j\Omega}} X(\Omega)$ 

Convolution:  $x_1[n] * x_2[n] \longleftrightarrow X_1(\Omega) X_2(\Omega)$ 

Multiplication:  $x_1[n]x_2[n] \longleftrightarrow \frac{1}{2\pi}X_1(\Omega) \otimes X_2(\Omega)$ 

Real sequence:  $x[n] = x_e[n] + x_o[n] \longleftrightarrow X(\Omega) = A(\Omega) + jB(\Omega)$  $X(-\Omega) = X^*(\Omega)$ 

Even component:  $x_e[n] \longleftrightarrow \operatorname{Re}\{X(\Omega)\} = A(\Omega)$ Odd component:  $x_o[n] \longleftrightarrow j \operatorname{Im}\{X(\Omega)\} = jB(\Omega)$ 

#### Parseval's Relations:

$$\sum_{n=-\infty}^{\infty} x_1[n] x_2[n] = \frac{1}{2\pi} \int_{2\pi} X_1(\Omega) X_2(-\Omega) d\Omega$$
$$\sum_{n=-\infty}^{\infty} |x[n]|^2 = \frac{1}{2\pi} \int_{2\pi} |X(\Omega)|^2 d\Omega$$

## Some Common Fourier Transform Pairs:

$$\begin{split} &\delta[n] \longleftrightarrow 1 \\ &\delta[n-n_0] \longleftrightarrow e^{-j\Omega n_0} \\ &x[n] = 1 \longleftrightarrow 2\pi \, \delta(\Omega), |\Omega| \le \pi \\ &e^{j\Omega_0 n} \longleftrightarrow 2\pi \, \delta(\Omega-\Omega_0), |\Omega|, |\Omega_0| \le \pi \\ &\cos \Omega_0 n \longleftrightarrow \pi[\delta(\Omega-\Omega_0)+\delta(\Omega+\Omega_0)], |\Omega|, |\Omega_0| \le \pi \\ &\sin \Omega_0 n \longleftrightarrow -j\pi[\delta(\Omega-\Omega_0)-\delta(\Omega+\Omega_0)], |\Omega|, |\Omega_0| \le \pi \\ &u[n] \longleftrightarrow \pi \, \delta(\Omega) + \frac{1}{1-e^{-j\Omega}}, |\Omega| \le \pi \\ &-u[-n-1] \longleftrightarrow -\pi \, \delta(\Omega) + \frac{1}{1-e^{-j\Omega}}, |\Omega| \le \pi \\ &a^n u[n] \longleftrightarrow \frac{1}{1-ae^{-j\Omega}}, |a| < 1 \\ &-a^n u[-n-1] \longleftrightarrow \frac{1}{1-ae^{-j\Omega}}, |a| < 1 \\ &(n+1)a^n u[n] \longleftrightarrow \frac{1}{(1-ae^{-j\Omega})^2}, |a| < 1 \\ &x[n] = \begin{cases} 1 & |n| \le N_1 \\ 0 & |n| > N_1 \end{cases} \longleftrightarrow \frac{\sin\left[\Omega\left(N_1 + \frac{1}{2}\right)\right]}{\sin(\Omega/2)} \\ &\frac{\sin Wn}{\pi n} (0 < W < \pi) \longleftrightarrow X(\Omega) = \begin{cases} 1 & 0 \le |\Omega| \le W \\ 0 & W < |\Omega| \le \pi \end{cases} \\ &\sum_{k=-\infty}^{\infty} \delta[n-kN_0] \longleftrightarrow \Omega_0 \sum_{k=-\infty}^{\infty} \delta(\Omega-k\Omega_0), \Omega_0 = \frac{2\pi}{N_0} \end{cases} \end{split}$$

#### **B.7 DISCRETE FOURIER TRANSFORM**

#### Definition:

$$x[n] = 0 \qquad \text{outside the range } 0 \le n \le N - 1$$

$$x[n] \stackrel{\text{DFT}}{\longleftrightarrow} X[k]$$

$$X[k] = \sum_{n=0}^{N-1} x[n] W_N^{kn} \qquad k = 0, 1, \dots, N-1 \qquad W_N = e^{-j(2\pi/N)}$$

$$x[n] = \frac{1}{N} \sum_{n=0}^{N-1} X[k] W_N^{-kn} \qquad n = 0, 1, \dots, N-1$$

## Properties of the DFT:

Linearity:  $a_1 x_1[n] + a_2 x_2[n] \longleftrightarrow a_1 X_1[k] + a_2 X_2[k]$ Time shifting:  $x[n - n_0]_{\text{mod } N} \longleftrightarrow W_N^{kn_0} X[k]$ Frequency shifting:  $W_N^{-kn_0} x[n] \longleftrightarrow X[k - k_0]_{\text{mod } N}$  Conjugation:  $x^*[n] \longleftrightarrow X^*[-k]_{\text{mod } N}$ 

Time reversal:  $x[-n]_{\text{mod } N} \longleftrightarrow X[-k]_{\text{mod } N}$ 

Duality:  $X[n] \longleftrightarrow Nx[-k]_{\text{mod } N}$ 

Circular convolution:  $x_1[n] \otimes x_2[n] \longleftrightarrow X_1[k] X_2[k]$ 

Multiplication:  $x_1[n]x_2[n] \longleftrightarrow \frac{1}{N}X_1[k] \otimes X_2[k]$ 

Real sequence:  $x[n] = x_e[n] + x_o[n] \longleftrightarrow X[k] = A[k] + jB[k]$  $X[-k]_{\text{mod } N} = X^*[k]$ 

Even component:  $x_e[n] \longleftrightarrow \operatorname{Re}\{X[k]\} = A[k]$ Odd component:  $x_o[n] \longleftrightarrow j \operatorname{Im}\{X[k]\} = jB[k]$ 

#### Parseval's Relation:

$$\sum_{n=0}^{N-1} |x[n]|^2 = \frac{1}{N} \sum_{n=0}^{N-1} |x[k]|^2$$

Note

$$x_1[n] \otimes x_2[n] = \sum_{i=0}^{N-1} x_1[i] x_2[n-i]_{\text{mod } N}$$

## **B.8 FOURIER SERIES**

$$x(t+T_0) = x(t)$$

Complex Exponential Fourier Series:

$$x(t) = \sum_{k=-\infty}^{\infty} c_k e^{jk\omega_0 t} \qquad \omega_0 = \frac{2\pi}{T_0}$$
$$c_k = \frac{1}{T_0} \int_{-T_0/2}^{T_0/2} x(t) e^{-jk\omega_0 t} dt$$

Trigonometric Fourier Series:

$$x(t) = \frac{a_0}{2} + \sum_{k=1}^{\infty} (a_k \cos k\omega_0 t + b_k \sin k\omega_0 t)$$

$$a_k = \frac{2}{T_0} \int_{-T_0/2}^{T_0/2} x(t) \cos k\omega_0 t dt$$

$$b_k = \frac{2}{T_0} \int_{-T_0/2}^{T_0/2} x(t) \sin k\omega_0 t dt$$

Harmonic Form Fourier Series:

$$x(t) = C_0 + \sum_{k=1}^{\infty} C_k \cos(k\omega_0 t - \theta_k) \qquad \omega_0 = \frac{2\pi}{T_0}$$

Relations among Various Fourier Coefficients:

$$\frac{a_0}{2} = c_0 \qquad a_k = c_k + c_{-k} \qquad b_k = j(c_k - c_{-k})$$

$$c_k = \frac{1}{2}(a_k - jb_k) \qquad c_{-k} = \frac{1}{2}(a_k + jb_k)$$

$$C_0 = \frac{a_0}{2} \qquad C_k = \sqrt{a_k^2 + b_k^2} \qquad \theta_k = \tan^{-1}\frac{b_k}{a_k}$$

Parseval's Theorem for Fourier Series:

$$\frac{1}{T_0} \int_{T_0} |x(t)|^2 dt = \sum_{k=-\infty}^{\infty} |c_k|^2$$

#### **B.9 DISCRETE FOURIER SERIES**

$$x[n + N_0] = x[n]$$

$$x[n] = \sum_{k=0}^{N_0 - 1} c_k e^{jk\Omega_0 n} \qquad \Omega_0 = \frac{2\pi}{N_0}$$

$$c_k = \frac{1}{N_0} \sum_{n=0}^{N_0 - 1} x[n] e^{-jk\Omega_0 n}$$

Parseval's Theorem for Discrete Fourier Series:

$$\frac{1}{N_0} \sum_{n=0}^{N_0-1} |x[n]|^2 = \sum_{k=0}^{N_0-1} |c_k|^2$$

# Appendix C

## **Review of Complex Numbers**

#### C.1 REPRESENTATION OF COMPLEX NUMBERS

The complex number z can be expressed in several ways.

Cartesian or rectangular form:

$$z = a + ib \tag{C.1}$$

where  $j = \sqrt{-1}$  and a and b are real numbers referred to the real part and the imaginary part of z. a and b are often expressed as

$$a = \operatorname{Re}\{z\} \qquad b = \operatorname{Im}\{z\} \tag{C.2}$$

where "Re" denotes the "real part of" and "Im" denotes the "imaginary part of."

Polar form:

$$z = re^{j\theta} \tag{C.3}$$

where r > 0 is the magnitude of z and  $\theta$  is the angle or phase of z. These quantities are often written as

$$r = |z| \qquad \theta = \angle z \tag{C.4}$$

Figure C-1 is the graphical representation of z. Using Euler's formula,

$$e^{j\theta} = \cos\theta + j\sin\theta \tag{C.5}$$

or from Fig. C-1 the relationships between the cartesian and polar representations of z are

$$a = r\cos\theta \qquad b = r\sin\theta \qquad (C.6a)$$

$$r = \sqrt{a^2 + b^2} \qquad \theta = \tan^{-1} \frac{b}{a} \qquad (C.6b)$$

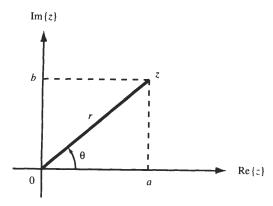


Fig. C-1

### C.2 ADDITION, MULTIPLICATION, AND DIVISION

If  $z_1 = a_1 + jb_1$  and  $z_2 = a_2 + jb_2$ , then

$$z_1 + z_2 = (a_1 + a_2) + j(b_1 + b_2)$$
 (C.7)

$$z_1 z_2 = (a_1 a_2 - b_1 b_2) + j(a_1 b_2 + b_1 a_2)$$
 (C.8)

$$\frac{z_1}{z_2} = \frac{a_1 + jb_1}{a_2 + jb_2} = \frac{(a_1 + jb_1)(a_2 - jb_2)}{(a_2 + jb_2)(a_2 - jb_2)}$$

$$=\frac{(a_1a_2+b_1b_2)+j(-a_1b_2+b_1a_2)}{a_2^2+b_2^2} \tag{C.9}$$

If  $z_1 = r_1 e^{j\theta_1}$  and  $z_2 = r_2 e^{j\theta_2}$ , then

$$z_1 z_2 = (r_1 r_2) e^{j(\theta_1 + \theta_2)} \tag{C.10}$$

$$\frac{z_1}{z_2} = \left(\frac{r_1}{r_2}\right) e^{j(\theta_1 - \theta_2)} \tag{C.11}$$

#### C.3 THE COMPLEX CONJUGATE

The complex conjugate of z is denoted by  $z^*$  and is given by

$$z^* = a - jb = re^{-j\theta} \tag{C.12}$$

Useful relationships:

$$1. \quad zz^* = r^2$$

$$2. \quad \frac{z}{z^*} = e^{j2\theta}$$

3. 
$$z + z^* = 2 \operatorname{Re}\{z\}$$

4. 
$$z - z^* = j2 \text{ Im}\{z\}$$

5. 
$$(z_1 + z_2)^* = z_1^* + z_2^*$$

6. 
$$(z_1 z_2)^* = z_1^* z_2^*$$

$$7. \quad \left(\frac{z_1}{z_2}\right)^* = \frac{z_1^*}{z_2^*}$$

## C.4 POWERS AND ROOTS OF COMPLEX NUMBERS

The *n*th power of the complex number  $z = re^{j\theta}$  is

$$z^{n} = r^{n}e^{jn\theta} = r^{n}(\cos n\theta + j\sin n\theta)$$
 (C.13)

from which we have DeMoivre's relation

$$(\cos\theta + j\sin\theta)^{n} = \cos n\theta + j\sin n\theta \qquad (C.14)$$

The nth root of a complex z is the number w such that

$$w^n = z = re^{j\theta} \tag{C.15}$$

Thus, to find the nth root of a complex number z we must solve

$$w^n - re^{j\theta} = 0 (C.16)$$

which is an equation of degree n and hence has n roots. These roots are given by

$$w_k = r^{1/n} e^{i[\theta + 2(k-1)\pi]/n}$$
  $k = 1, 2, ..., n$  (C.17)

# Appendix D

## **Useful Mathematical Formulas**

#### **D.1 SUMMATION FORMULAS**

$$\sum_{n=0}^{N-1} \alpha^n = \begin{cases} \frac{1-\alpha^N}{1-\alpha} & \alpha \neq 1 \\ N & \alpha = 1 \end{cases}$$

$$\sum_{n=0}^{\infty} \alpha^n = \frac{1}{1-\alpha} & |\alpha| < 1$$

$$\sum_{n=k}^{\infty} \alpha^n = \frac{\alpha^k}{1-\alpha} & |\alpha| < 1$$

$$\sum_{n=0}^{\infty} n\alpha^n = \frac{\alpha}{(1-\alpha)^2} & |\alpha| < 1$$

$$\sum_{n=0}^{\infty} n^2 \alpha^n = \frac{\alpha^2 + \alpha}{(1-\alpha)^3} & |\alpha| < 1$$

#### D.2 EULER'S FORMULAS

$$e^{\pm j\theta} = \cos\theta \pm j\sin\theta$$
$$\cos\theta = \frac{1}{2} (e^{j\theta} + e^{-j\theta})$$
$$\sin\theta = \frac{1}{2j} (e^{j\theta} - e^{-j\theta})$$

#### **D.3 TRIGONOMETRIC IDENTITIES**

$$\sin^2 \theta + \cos^2 \theta = 1$$

$$\sin^2 \theta = \frac{1}{2}(1 - \cos 2\theta)$$

$$\cos^2 \theta = \frac{1}{2}(1 + \cos 2\theta)$$

$$\sin 2\theta = 2\sin \theta \cos \theta$$

$$\cos 2\theta = \cos^2 \theta - \sin^2 \theta = 1 - 2\cos^2 \theta$$

$$\sin(\alpha \pm \beta) = \sin \alpha \cos \beta \pm \cos \alpha \sin \beta$$

$$\cos(\alpha \pm \beta) = \cos \alpha \cos \beta \mp \cos \alpha \cos \beta$$

$$\sin \alpha \sin \beta = \frac{1}{2} [\cos(\alpha - \beta) - \cos(\alpha + \beta)]$$

$$\cos \alpha \cos \beta = \frac{1}{2} [\cos(\alpha - \beta) + \cos(\alpha + \beta)]$$

$$\sin \alpha \cos \beta = \frac{1}{2} [\sin(\alpha - \beta) + \sin(\alpha + \beta)]$$

$$\sin \alpha + \sin \beta = 2 \sin \frac{\alpha + \beta}{2} \cos \frac{\alpha - \beta}{2}$$

$$\cos \alpha + \cos \beta = 2 \cos \frac{\alpha + \beta}{2} \cos \frac{\alpha - \beta}{2}$$

$$a \cos \alpha + b \sin \alpha = \sqrt{a^2 + b^2} \cos \left(\alpha - \tan^{-1} \frac{b}{a}\right)$$

#### **D.4 POWER SERIES EXPANSIONS**

$$e^{\alpha} = \sum_{k=0}^{\infty} \frac{\alpha^{k}}{k!} = 1 + \alpha + \frac{1}{2!} \alpha^{2} + \frac{1}{3!} \alpha^{3} + \cdots$$

$$(1 + \alpha)^{n} = 1 + n\alpha + \frac{n(n-1)}{2!} \alpha^{2} + \cdots + \binom{n}{k} \alpha^{k} + \cdots + \alpha^{n}$$

$$\ln(1 + \alpha) = \alpha - \frac{1}{2} \alpha^{2} + \frac{1}{3} \alpha^{3} - \cdots + \frac{(-1)^{k+1}}{k} \alpha^{k} + \cdots + |\alpha| < 1$$

#### D.5 EXPONENTIAL AND LOGARITHMIC FUNCTIONS

$$e^{\alpha}e^{\beta} = e^{\alpha + \beta}$$

$$\frac{e^{\alpha}}{e^{\beta}} = e^{\alpha - \beta}$$

$$\ln(\alpha\beta) = \ln\alpha + \ln\beta$$

$$\ln\frac{\alpha}{\beta} = \ln\alpha - \ln\beta$$

$$\ln\alpha^{\beta} = \beta\ln\alpha$$

$$\log_b N = \log_a N \log_b a = \frac{\log_a N}{\log_a b}$$

## D.6 SOME DEFINITE INTEGRALS

$$\int_0^\infty x^n e^{-ax} \, dx = \frac{n!}{a^{n+1}} \qquad a > 0$$

$$\int_0^\infty e^{-ax^2} \, dx = \frac{1}{2} \sqrt{\frac{\pi}{a}} \qquad a > 0$$

$$\int_0^\infty x e^{-ax^2} \, dx = \frac{1}{2a} \qquad a > 0$$

```
A
Absolute bandwidth, 230
Accumulation, 172
Additivity, 18
Adjoint (or adjugate) matrix, 434
Advance, unit, 171
Aliasing, 280
All-pass filter, 332
Amplitude distortion, 225
Analog signals, 2
Analytic signal, 286
Anticausal sequence, 64
Anticausal signals, 59
Aperiodic sequences (see Nonperiodic sequences)
Aperiodic signals (see Nonperiodic signals)
Asymptotically stable systems, 373, 377
Auxiliary conditions
      difference equations, 65
      differential equations, 60
Average power, 5
      normalized, 5
Band-limited signal, 231, 278
Bandpass signal, 231
Bandwidth
      absolute, 230
      energy containment, 277
      equivalent, 275
      filter (or system), 230
      signal, 231
Bilateral (or two-sided) Laplace transform, 110
Bilateral (or two-sided) z-transform, 165
Bilinear transformation, 340
Bode plots, 265
Bounded-input / bounded-output (BIBO) stability, 19, 59, 64, 79, 99, 122, 145, 199
\mathbf{C}
Canonical simulation
      the first form, 384
      the second form, 386
Canonical State representation
      the first form, 384, 390
      the second form, 386, 392
Causal signal, 59, 64
```

```
Causality, 50, 58, 61, 64, 98, 122, 176
Cayley-Hamilton theorem, 371, 376, 439
Characteristic equation, 371
Characteristic function (see Eigenfunction)
Characteristic polynomial, 435
Characteristic values (see Eigenvalues)
Circular convolution, 307
Circular shift, 306
Cofactor, 433
Complex frequency, 218
Complex numbers, 455
Complex signals, 2
Compressor, 48
Connection between
      the Fourier transform (continuous-time) and the Laplace transform, 217
      the Fourier transform (discrete-time) and the z-transform, 293
Constituent matrix, 372, 377, 442
Continuous-time LTI systems, 56
      causality, 122
      described by differential equations, 60, 226
      eigenfunctions, 59
      frequency response, 223
      impulse response, 56
      properties, 58
      response, 56
      stability, 59
      state space representation, 368
      system (or transfer) function, 121
Continuous-time signals, 1
Continuous-time systems, 17
Controllability matrix, 406, 417
Controllable systems, 405, 417
Convolution
      circular, 307
      continuous-time, 57
      discrete-time, 62
      in frequency, 221
      integral, 57
      periodic, 75, 96
      properties, 57, 62
      sum. 62
Convolution property
      discrete Fourier transform (DFT), 307
      Fourier transform (continuous-time), 220, 225
      Fourier transform (discrete-time), 297, 322
      Laplace transform, 119
      z-transform, 172, 187
Convolution theorem
      frequency, 221, 257
      time, 221, 255
Decimation-in-frequency, 355
Decimation-in-time, 352
```

Degenerative circuits, 159

Delay unit 16
Delay, unit, 46
Determinants, 433
Laplace expansion, 433
Deterministic signals, 3
DFS (see Discrete Fourier series)
DFT (see Discrete Fourier transform)
DFT matrix, 349
Diagonal matrix, 428
Diagonalization matrix, 436
Difference equations, 65
recursive, 60
Differential equations, 60
homogeneous solution, 60
particular solution, 60
Digital signals, 2
Digital simulation of analog signals, 304
Dirac delta function (d-function) (see Unit impulse function)
Dirichlet conditions
for Fourier series, 213
for Fourier transforms, 217
Discrete Fourier series (DFS), 288
properties, 289
Discrete Fourier transform (DFT)
definition, 305
inverse, 305
N-point, 305
properties, 306
Discrete-time LTI systems
causality, 64
described by difference equations, 65
eigenfunctions, 64
finite impulse response (FIR), 66
impulse response, 61
infinite impulse response (IIR), 66
response, 61
stability, 64
state space representation, 366
system function, 175
Discrete-time signals, 1
Discrete-time systems, 17
Distortionless transmission, 225
Duality property
discrete Fourier series, 289
discrete Fourier transform, 307
Fourier transform (continuous-time), 220, 247
Fourier transform (discrete-time), 296
Duration-limited signal, 286
_
E
Eigenfunctions, 51
of continuous-time LTI systems, 59
of discrete-time LTI systems, 64
Eigenvalues (characteristic values), 51, 371
Eigenvectors, 372
Energy containment bandwidth, 277

Energy content, 5
normalized, 5
Energy-density spectrum, 222
Energy signal, 5
Energy theorem, 222
Equivalence property, 38
Equivalent bandwidth, 275
Even signal, 3
Exponential sequences
complex, 13
real, 16
Exponential signals
complex, 9
real, 10
_
F (FIFT)
Fast Fourier transform (FFT)
decimation-in-frequency algorithm, 355
decimation-in-time algorithm, 352
Feedback systems, 19
FFT (see Fast Fourier transform)
Filter
bandwidth, 230
ideal band pass, 228
ideal band stop, 228
ideal low-pass, 227
ideal high-pass, 227
Filtering, 227, 273
Final-value theorem
unilateral Laplace transform, 150
unilateral z-transform, 205
Finite-duration signal, 113
Finite impulse response (FIR), 66
Finite sequence, 169
FIR (see Finite impulse response)
First difference, 297
Fourier series
coefficients, 212
complex exponential, 211
continuous-time, 211
convergence, 213
discrete (DFS), 288
harmonic form, 213
trigonometric, 212
Fourier spectra, 216, 293
Fourier transform (continuous-time), 216
convergence, 217
definition, 216
inverse, 216
properties, 219
tables, 222, 223
Fourier transform (discrete-time), 293
convergence, 293
definition, 293
inverse, 293

Fourier transform (continued) properties, 295
tables, 299, 300 Frequency angular, 211 complex, 218 fundamental, 11, 211 radian, 11
Frequency response continuous-time LTI systems, 223, 262 discrete-time LTI systems, 300, 326 Frequency selective filter, 227
G Gain, 225 Gaussian pulse, 261 Generalized derivatives, 8 Generalized functions, 7, 37
H Harmonic component, 213 Hilbert transform, 271 Homogeneity. 18
I Identity matrix, 371 IIR (see Infinite impulse response) Impulse-invariant method, 339 Impulse response
L Laplace transform bilateral (two-sided), 110 definition, 110 inverse, 119 properties, 114, 132 region of convergence (ROC), 111 tables, 115, 119 unilateral (one-sided), 110, 124, 151 Left-sided signal, 114 Linear-phase filter, 334

Linear system, 18 Linear time-invariant (LTI) system, 18 continuous-time, 56 discrete-time, 61 Linearity, 60, 115
M Magnitude response, 224, 301 Magnitude spectrum, 216, 293 Matrix (or matrices)
N N-dimensional state equations, 367 Nilpotent, 399 Noncausal system, 17 Nonideal frequency-selective filter, 229 Nonlinear system, 17 Nonperiodic (or aperiodic) signals, 5 Nonrecursive equation, 66 Nonsingular matrix, 367 Normalized average power, 5, 32 Normalized energy content, 5 N-point DFT, 305 Nyquist interval, 281 Nyquist sampling rate, 281

### $\mathbf{o}$ Observability matrix, 406, 418 Observable system, 406, 418 Odd signal, 3 Orthogonal sequences, 308 Orthogonal signals, 231 P Parseval's identity (see Parseval's theorem) Parseval's relation discrete Fourier series (DFS), 315 discrete Fourier transform (DFT), 307 Fourier series, 244 Fourier transform (continuous-time), 221, 258 Fourier transform (discrete-time), 298 Parseval's theorem discrete Fourier series (DFS), 290, 315 discrete Fourier transform (DFT), 307 Fourier series, 214 Fourier transform (continuous-time), 222, 258 Fourier transform (discrete-time), 361 Partial fraction expansion, 120, 174 Pass band, 227 Period, 4 fundamental, 4 Periodic convolution continuous-time, 75 discrete-time, 96 Periodic impulse train, 238 Periodic sequences, 288 Periodic signals, 4 Phase distortion, 225 Phase response, 224, 301 Phase shifter, 269 Poles, 112 Power, 5 average, 5 Power series expansion, 174, 188 Power signals, 5 R Random signals, 3 Real signals, 2 Recursive equation, 65 Region of convergence (ROC) Laplace transform, 111 z-transform, 166 Relationship between the DFT and the DFS, 305 the DFT and the Fourier transform (discrete-time), 306 Response frequency, 223, 262, 300, 326 impulse, 56, 61 magnitude, 224, 301

phase, 224, 301

- 8	step, 58, 63 system, 302 zero-input, 60
	zero-state, 60 ided signal, 113 ne, 276
S	
Sample Sample Samplin	ng, 1 interval, 2, 278
1	Nyquist, 281 rate, 281, 303 Nyquist, 281
i	ng theorem in the frequency domain, 286 uniform, 281
Sequen	· · · · · · · · · · · · · · · · · · ·
	complex exponential, 13
(	exponential, 16
i	finite, 169
	nonperiodic, 5
	periodic, 5
	sinusoidal, 16
	rariant, 18
_	bandwidth, 231
Signals	
	analog, 2
	analytical, 286
	anticausal, 59
	band-limited, 231, 278, 280
	bandpass, 231
	causal, 59, 64
	complex, 2
	complex exponential, 9
	continuous-time, 1
	deterministic, 3
	digital, 2 discrete-time, 1
	duration-limited, 286
	energy, 5
	even, 3
	finite-duration, 113
	left-sided, 114
	nonperiodic, 5
	odd, 3
1	periodic, 4
	power, 5
	random, 3
	real, 2
	real exponential, 10
1	right-sided, 113
5	sinusoidal, 11, 27, 29

```
Signals (continued)
      time-limited, 113
      two-sided, 114
Signum function, 254
Similar matrices, 368
Similarity transformation, 367, 436
Simulation, 303, 337
      by bilinear transformation, 340
      canonical, 384, 386
      impulse-invariance method, 339
Singular matrix, 435
Sinusoidal sequences, 16
Sinusoidal signals, 11, 27, 29
Spectral coefficients, 289
Spectral decomposition, 372, 377, 442
Spectrum (or spectra), 216
      amplitude, 214
      discrete frequency, 214
      energy-density, 222
      Fourier, 216
      line, 214
      magnitude, 216
      phase, 214, 216
      s-plane, 111
Stability
      asymptotical, 373, 377
      bounded-input / bounded-output (BIBO), 19, 59, 64, 79, 99, 122, 145, 176, 199
Stable systems, 19
State, 365
State equations
      continuous-time, 374, 388, 409
      discrete-time, 371, 382, 394
State space, 365
State space representation
      continuous-time LTI systems, 368
      discrete-time LTI systems, 366
      canonical
             the first form, 384, 390
             the second form, 386, 392
State-transition matrix, 371, 376
State variables, 365
State vectors, 366, 369
Step response, 58, 63
Stop band, 227
Superposition property, 18
Systems
      causal and noncausal, 17
      continuous-time and discrete-time, 17
      continuous-time LTI, 110
      described by difference equations, 65, 100
      described by differential equations, 60, 83
      discrete-time LTI, 165
      feedback, 19
      invertible, 55
      linear and nonlinear, 18
```

```
Systems (continued)
      linear time-invariant (LTI), 18, 56
      memoryless, 17
      stable, 19
      time-invariant and time-varying, 18
       with and without memory, 17, 58, 63
System function
      continuous-time LTI systems, 121, 143, 374
      discrete-time LTI systems, 175, 194, 373
System representation, 16
System response, 302
T
Testing function, 7
      3-dB bandwidth, 230
Time convolution theorem, 221, 255
Time delay, 225
Time-invariance, 61
Time-invariant systems, 18
Time reversal, 117, 172, 220, 295, 307
Time scaling, 116, 219, 296
Time shifting, 116, 171, 219, 295, 306
Time-varying systems, 18
Transfer function, 121
Transform circuits, 125
Transforms (see Fourier, Laplace, etc.)
Two-sided signal, 114
U
Uniform sampling theorem, 281
Unilateral Laplace transform, 124, 148
Unilateral z-transform, 177, 202
Unit, advance, 171
Unit circle, 167, 176
Unit-delay, 171
Unit-delay element, 46
Unit impulse function, 6
Unit impulse sequence, 12
Unit ramp function, 45
Unit sample response, 61 (See also Impulse response)
Unit sample sequence (see Unit impulse sequence)
Unit step function, 6, 37
Unit step sequence, 12
\mathbf{Z}
z-plane, 166
z-transform
      bilateral (or two-sided), 165
      definition, 165
      inverse, 173
      properties, 171, 184
      region of convergence (ROC), 166
      tables, 170, 173
      unilateral (or one-sided), 177, 202
Zero-input response, 60
```

Zero padding, 305 Zero-state response, 60 Zeros, 112 Master signals and systems with Schaum's—the high-performance study guide. It will help you cut study time, hone problem-solving skills, and achieve your personal best on exams!



OVER 30 MILLION SOLD

Students love Schaum's Outlines because they produce results. Each year, hundreds of thousands of students improve their test scores and final grades with these indispensable study guides.

Get the edge on your classmates. Use Schaum's!

If you don't have a lot of time but want to excel in class, this book helps you:

- · Brush up before tests
- · Find answers fast
- · Study quickly and more effectively
- Get the big picture without spending hours poring over lengthy textbooks

Schaum's Outlines give you the information your teachers expect you to know in a handy and succinct format—without overwhelming you with unnecessary details. You get a complete overview of the subject. Plus, you get plenty of practice exercises to test your skill. Compatible with any classroom text, Schaum's let you study at your own pace and remind you of all the important facts you need to remember—fast! And Schaum's are so complete, they're perfect for preparing for graduate or professional exams.

Inside, you will find:

- . 571 fully solved problems
- · Hundreds of additional practice problems, with answers supplied
- Clear explanations of the math you need to know
- Detailed examples of both continuous-time and discrete time signals and systems

If you want top grades and a thorough understanding of signals and systems, this powerful study tool is the best tutor you can have!

Chapters include: Signals and Systems • Linear Time-Invariant Systems • Laplace Transform and Continuous-Time LTI Systems • The z-Transform and Discrete-Time LTI Systems • Fourier Analysis of Continuous-Time Signals and Systems • Fourier Analysis of Discrete-Time Signals and Systems • State Space Analysis • Appendices: Review of Matrix Theory; Properties of Linear Time-Invariant Systems and Various Transforms; Review of Complex Numbers; Useful Mathematical Formulas

#### McGraw-Hill

A Division of The McGraw Hill Companies



\$15.95 U.S.A.

ISBN 0-07-030641-9





Related Titles in Schaum's Outlines Electronics and Electrical Engineering

Analog and Digital Communications

Basic Circuit Analysis, 2nd Ed.

Basic Electrical Engineering, 2nd. Ed.

Basic Electricity
Digital Principles,
3rd Ed.

Introduction to Digital Systems

Electric Circuits,
 3rd Ed.

Electric Machines and Electromechanics

Electric Power Systems

Electromagnetics,
 2nd Ed.

Electronic Devices and Circuits

 Feedback and Control Systems, 2nd Ed.

A bullet (•) next to a title indicates that a Schaum's Electronic Tutor is also available.